

Understanding Society

Wave 1

Questionnaires

Index

Mainstage

Youth Self-Completion (10-15 yrs)

Adult Self-Completion

Mainstage Questionnaire

UK Household Longitudinal Study Mainstage Questionnaire Wave 1, v04

Household Grid	1
Household Questionnaire	15
Individual Questionnaire	41
Demographics	43
Initial Conditions	48
Family Background	59
Ethnicity and National Identity	69
Language	74
Religion	77
Migration History	81
Partnership History	89
Fertility History	102
Health and Disability	115
Caring	135
Employment Status History	139
Current Employment	143
Employees	148
Self-Employment	160
Job Satisfaction	170
Non-Employment	171
Second Jobs	177
Discrimination	179
Childcare	182
Parents and Children	189
Family Networks	197
Remittances	207
Unearned Income and State Benefits	
Household Finances	223
Politics	226
Harassment	229
Environmental Behaviour	
Consents	243
Contact Details	
Stable Contact	248
Interviewer Observations	252
Proxy Questionnaire	256

Main01. Understanding Society - Mainstage Wave 01

Version 04 (Fri Nov 16 09:06:46 2012) produced Fri Nov 16 09:07:26 2012



Use Compute Hid = as Per Algorithm;

Module Household Grid module

Use Hhgrid_w1

Hhsttime. Time at start of household interview

Development Notes

Use Compute HHStTime = from System Clock; Modules Module Hhgrid_w1. Household Grid module



Development Notes

Use Compute Hhgrid = from System Clock; Modules Module Hhgrid_w1. *Household Grid module*

Region. Region

Decimals Width

Use

If (in England) Compute Region = 1; Else If (in Wales) Compute Region = 2; Else If (in Scotland) Compute Region = 3; Else If (in Northern Ireland) Compute Region = 4; Modules

Module Hhgrid_w1. Household Grid module

Note

intialise variable to keep track of total number of household members

Temporary Variable Nhhmembers.

Type number

number Use

Compute Nhhmembers = 0;

Note

initialise temporary variable, **member_type**, indicating type of household member currently being asked about. **member_type** has the same interpretation as <u>Nametype</u>, which is assigned the value of member_type at the end of the next loop.

Temporary Variable Member_type.

Type number

Use

Compute Member_type = 1;

Note

update the total number of household members and then assign as value of current Pno

Temporary Variable Nhhmembers.

Type number

Use

Compute Nhhmembers = nhhmembers+1;



Decimals Width
0 2

Use Compute Pno = nhhmembers;

Modules Module Hhgrid_w1. Household Grid module

In Loops

.oop until [absent = 2 or nhhmembers = 16] // loop to establish household membership and the names of household members

Pid. Personal identification number

Use

Compute Pid = as Per Algorithm;

Modules Module Hhgrid_w1. Household Grid module

In Loops

.oop until [absent = 2 or nhhmembers = 16] // loop to establish household membership and the names of household members



Interviewer Instruction

RECORD A NAME/IDENTIFIER FOR ALL MEMBERS OF THE HOUSEHOLD INCLUDING BABIES AND ALL CHILDREN. DO NOT INCLUDE CHILDREN AWAY AT SCHOOL, COLLEGE OR UNIVERSITY. WHEN ALL THE HOUSEHOLD MEMBERS HAVE BEEN ENTERED, PRESS PGDN F9 FOR HELP

Use

Ask Name Modules Module Hhgrid_w1. Household Grid module In Loops

.oop until [absent = 2 or nhhmembers = 16] // loop to establish household membership and the names of household members

Note

resident household members have been enumerated when the interviewer pushes the PgDn key at Name.

Note

reinitialise flag indicating the type of household member we're asking about - if previously dealing with resident household members, we're now asking about non-resident students

Temporary Variable Member_type.



Use
If (member_type = 1) Compute Member_type = 2;

Abseduc. Child living away at school/uni

Text May I check, is there anyone else who is living away from this address because they are at school, college or university and who comes home during holidays?

Options

1	Yes
2	No

Use Ask Abseduc

Modules

Module Hhgrid_w1. Household Grid module

In Loops

. oop until [absent = 2 or nhhmembers = 16] // loop to establish household membership and the names of household members

Universe

If (no More Resident Household Members)
And If (member_type = 2) // asking about non-resident students

Absadd. Absent at school in private/halls

Text

While they are away, are they living at a private address or are they living in a hall of residence or boarding school?

Interviewer Instruction

STUDENT NURSES LIVING IN NHS ACCOMMODATION SHOULD BE CODED AS LIVING AT A 'PRIVATE ADDRESS'

Options

1	Private address
2	Halls of residence/Boarding school - include this person in household

Use

Ask Absadd

Modules

Module Hhgrid_w1. Household Grid module

In Loops

. oop until [absent = 2 or nhhmembers = 16] // loop to establish household membership and the names of household members

Universe

If (no More Resident Household Members)
And If (member_type = 2) // asking about non-resident students

And If (Abseduc = 1) // Someone is living away at school, college or university

Note

no more non-resident students, we'll now ask about other non-resident household members

Temporary Variable Member_type.

Type number

Use

Compute Member_type = 3;

Absent. Absent member

Text

And is there anyone else who normally lives here but is away at the moment **or** anyone who you would normally consider to be part of your household and who is presently living in institutional accommodation?

Interviewer Instruction

F9 FOR HELP

1	Yes - include this person in the household
2	No

Module Hhgrid_w1. Household Grid module

In Loops

.oop until [absent = 2 or nhhmembers = 16] // loop to establish household membership and the names of household members

Universe

If (no More Resident Household Members)

And If (Abseduc = 2 Or (Abseduc = 1 And Absadd = 1)) // no more non-resident students or students living away from home at a private address

Absflag. Absent flag

Options

0	Not absent
1	Absent

Use

If (Absent = 1 | Absadd = 2) Compute AbsFlag = 1; Else compute AbsFlag = 0;

Modules Module Hhgrid_w1. Household Grid module

In Loops

.oop until [absent = 2 or nhhmembers = 16] // loop to establish household membership and the names of household members

Nametype. Whether Resident, Student or Absent

Options

1	Resident
2	Student
3	Other absent

Use

Compute Nametype = member_type;

Modules

Module Hhgrid_w1. Household Grid module

In Loops

.oop until [absent = 2 or nhhmembers = 16] // loop to establish household membership and the names of household members

END LOOP

Note

assign value to size of household question for use in rest of questionnaire



Decimals Width 0 2

Use Compute Hhsize = nhhmnembers; Modules Module Hhgrid_w1. Household Grid module



Interviewer Instruction

CODE SEX OF [NAME]

1	Male
2	Female

'.oop for counter = 1, hhsize // Collect basic information about all household members

Birth. Date of birth

Text

What is <u>[NAME]</u>'s date of birth? Interviewer Instruction ENTER FULL YEAR E.G. 9/11/1952 NOT 52 IF NOT KNOWN CODE DK AND ENTER SEPARATE DAY/MONTH/YEAR OF BIRTH WHERE KNOWN AT SUBSEQUENT QUESTIONS

Use Ask Birth

Modules

Module Hhgrid_w1. Household Grid module

In Loops

'.oop for counter = 1, hhsize // Collect basic information about all household members



Decimals Width

Scripting Notes Autofill with year from Birth if Birth is not DK/REF/MIS Text Can you tell me the year [NAME] was born?

Use Ask BirthY Modules Module Hhgrid_w1. Household Grid module In Loops

' oop for counter = 1,hhsize // Collect basic information about all household members Universe If (Birth = DK | REF) // Date of birth not known or refused

Birthm. Month of birth

Scripting Notes

Autofill with month from Birth if Birth is not DK/REF/MIS Text

Can you tell me the month [NAME] was born?

Options

1	January
2	February
3	March
4	April
5	May
6	June
7	July
8	August
9	September
10	October
11	November
12	December

Use Ask BirthM Modules Module Hhgrid_w1. Household Grid module In Loops

'.oop for counter = 1, hhsize // Collect basic information about all household members

Birthd. Day of birth

```
Decimals Width
   0
            2
```

Scripting Notes Autofill with day from Birth if Birth is not DK/REF/MIS Text Can you tell me the day of the month that [NAME] was born? Use

Ask BirthD Modules

Module Hhgrid_w1. Household Grid module

In Loops

'.oop for counter = 1,hhsize // Collect basic information about all household members

Universe

If (Birth = DK | REF) // Date of birth not known or refused



Decimals Width 0 2

Text What was [NAME]'s age last birthday?

Interviewer Instruction

IF YEAR OF BIRTH NOT GIVEN: WHAT WAS YOUR/THEIR AGE LAST BIRTHDAY? IF RESPONDENTS REFUSE TO GIVE THEIR AGE, OR CANNOT, THEN GIVE YOUR BEST ESTIMATE

Use Ask AgeIf Modules Module Hhgrid_w1. Household Grid module

In Loops

'.oop for counter = 1,hhsize // Collect basic information about all household members

Universe

If (Birth = DK | REF) // Date of birth not known or refused



Decimals Width 0 3

Use

Compute DVAge = from Birth Or AgeIf If Birth Is DK/REF;

Modules

Module Hhgrid_w1. Household Grid module

In Loops

'.oop for counter = 1,hhsize // Collect basic information about all household members

Absreason. Reason member is absent

Text

Earlier you mentioned that [NAME] is currently absent from this household, where is [NAME] currently? Interviewer Instruction READ OUT

1	On holiday
2	Working away
3	Boarding school

4	College/University
5	Hospital
6	Care/Nursing home
7	Retirement home
8	Local authority children's care home
9	Prison/young offenders institution
97	Other

Use

Ask AbsReason

Modules

Module Hhgrid_w1. Household Grid module

In Loops

'.oop for counter = 1,hhsize // Collect basic information about all household members

Universe

If (AbsFlag = 1) // There is someone currently absent from household

Absreasoth. Reason for absence (other)

Interviewer Instruction

Use Ask AbsReasOth

Modules Module Hhgrid_w1. Household Grid module

In Loops

'.oop for counter = 1,hhsize // Collect basic information about all household members Universe

If (AbsFlag = 1) // There is someone currently absent from household And If (AbsReason = 97) // 'Other' reason for absence

Marstat. Legal marital status

Interviewer Instruction

ASK OR RECORD AND CODE FIRST THAT APPLIES. **Text** What is [NAME]'s legal marital status... **Interviewer Instruction** READ OUT F9 FOR HELP

Options

1	Single and never married or never in a legally recognised civil partnership	
2	Married	
3	In a registered same-sex civil partnership	
4	Separated but legally married	
5	Divorced	
6	Widowed	
7	SPONTANEOUS ONLY: Separated from civil partner	
8	SPONTANEOUS ONLY: A former civil partner, the civil partnership legally dissolved	
9	SPONTANEOUS ONLY: A surviving civil partner (your partner having died)	

Use

Ask MarStat

Modules

Module Hhgrid_w1. Household Grid module

In Loops

'.oop for counter = 1,hhsize // Collect basic information about all household members

Universe

If (DVAge >= 16) // Age 16 or over



Text

May I just check, does [NAME]'s/your [spouse / civil partner] live with [NAME]/you in this household?

Options

1	Yes
2	No

Use

Ask LiveSp

Modules

Module Hhgrid_w1. Household Grid module

In Loops

'.oop for counter = 1,hhsize // Collect basic information about all household members

Universe

If (DVAge >= 16 & HHSIZE > 1 & MarStat = 2,3 & AbsFlag = 0) // Age 16 or over and household size greater than 1 and married or in a civil partnership and resp not absent from household

Liven the Living as part of a couple in household

Interviewer Instruction

ASK OR RECORD

Text

May I just check, are you/is [INAME] living with someone in this household as a couple? Interviewer Instruction

F9 FOR HELP

Options

1	Yes
2	No
3	SPONTANEOUS ONLY: same sex couple

Use

Ask LiveWith

Modules

Module Hhgrid_w1. Household Grid module

In Loops

1.oop for counter = 1,hhsize // Collect basic information about all household members

Universe

If (DVAge >= 16 & HHSIZE > 1 & ((MarStat <> 2,3) | LiveSp <> 2) & AbsFlag = 0) // Age 16 or over and HH size greater than 1 and NOT married/in a civil partnership OR married/in a civil parnership but spouse/partner NOT in HH and resp not absent from HH

Employ. Employment status

Text

Is [NAME] in paid employment?

Options

1	Yes
2	No

Use Ask Employ

Modules Module Hhgrid_w1. Household Grid module

In Loops

'.oop for counter = 1, hhsize // Collect basic information about all household members

Universe

If (DVAge >= 16) // Age 16 or over



Interviewer Instruction ASK OR CODE [NAME] S TITLE IF THE TITLE IS NOT KNOWN PRESS CTRL K

Options

1	Mr
2	Master
3	Mrs
4	Ms
5	Miss
6	Other title

Use

Ask Ttl Modules

Module Hhgrid_w1. Household Grid module

In Loops

'.oop for counter = 1, hhsize // Collect basic information about all household members



Interviewer Instruction ENTER TITLE

Use Ask TtlX Modules Module Hhgrid_w1. Household Grid module In Loops '.oop for counter = 1,hhsize // Collect basic information about all household members Universe If (Ttl = 6) // 'Other' title

Fornam. First name

Interviewer Instruction ASK OR CODE Text And the first name? Interviewer Instruction IF SAME AS NAME ALREADY GIVEN PRESS ENTER TO ACCEPT IF THE FIRST NAME IS NOT KNOWN PRESS CTRL K Use Ask ForNam Modules

Module Hhgrid_w1. Household Grid module

In Loops

'.oop for counter = 1, hhsize // Collect basic information about all household members

Surnam. Surname

Interviewer Instruction ASK OR CODE Text And the surname? Interviewer Instruction IF THE SURNAME IS NOT KNOWN PRESS CTRL K

Use Ask SurNam

Modules Module Hhgrid_w1. *Household Grid module* In Loops

'.oop for counter = 1,hhsize // Collect basic information about all household members

Hhlang. Translated interview required

Interviewer Instruction

DOES ANYONE AGED 10 OR OVER IN HHOLD REQUIRE AN INTERVIEW IN ONE OF THE TRANSLATED LANGUAGES? TRANSLATED LANGUAGES ARE: ARABIC, BENGALI, CANTONESE, GUJARATI, PUNJABI (GURMUKHI), PUNJABI (URDU), SOMALI, URDU AND WELSH

Options

1	Yes
2	No

Use

Ask HHLang

Modules

Module Hhgrid_w1. Household Grid module

Note

Collect non-English language requirements

Lingua. Language of translated interview required

Text

In which language would you/ [NAME] like to be interviewed?

Options

0	English
1	Arabic
2	Bengali
3	Cantonese
4	Gujarati
5	Punjabi: Gurmukhi
6	Punjabi: Urdu
7	Somali
8	Urdu
9	Welsh

Use

Ask Lingua

Modules Module Hhgrid_w1. Household Grid module

In Loops

.oop for counter = 1,hhsize

Universe

If ((DVAge > 9) & (HHLang = 1)) // Aged 10 or over and translated interview required

Ethnic. Ethnic screening

Interviewer Instruction

SHOW ARF SCREENING CARD

Text

Do you/Does [NAME] come from, or have parents or grandparents from any of the following ethnic groups?

4	la dina
1	Indian
2	Mixed Indian - (parents or grandparents from Indian ethnic group AND parents or grandparents from a non-Indian ethnic group)
3	Pakistani
4	Bangladeshi
5	Sri Lanken
6	Caribbean/West Indian
7	Mixed Caribbean/West Indian - (parents or grandparents from Caribbean/West Indian ethnic group AND parents or grandparents from a non-Caribbean/West Indian ethnic group)
8	North African
9	Black African
10	African Asian
11	Chinese
12	Far Eastern - (includes Filipino, Thai, Malaysian, Japanese, Vietnamese, Singaporean, Indonesian, Korean, Burmese)

13	Turkish
14	Middle Eastern/Iranian - (includes Israeli, Palestinian, Lebanese, Syrian, Jordanian, Yemeni, Saudi, Iraqi, Afghani, other Gulf states)
96	None of these

Use

Ask Ethnic

Modules

Module Hhgrid_w1. Household Grid module

In Loops

Loop for counter = 1, hhsize

Universe

If ((DVAge > 9) & (Region = 1/2/3)) // Aged 10 or over and lives in England, Wales or Scotland

END LOOP

Relationships. *Time at start of collection of relationships*

Development Notes

Use
Compute Relationships = from System Clock;
Modules
Module Hhgrid_w1. Household Grid module
Universe
If (hhsize > 1) // Multi-person household

Group // Relationships beteween household members

Description

The following information and help messsages should on the screen until the all relationships between household members have been collected at <u>Relationship</u>.

Information Only

There are a lot of changes taking place in the make-up of households/families and this section is to help find out what these changes are. I'd like you to tell me the relationship of each member of the household to every other member.

Help

This section must be asked for all households consisting of more than one person. Please ask in every case, you should not make assumptions about any relationship. Treat relatives of cohabiting members of the household as though the cohabiting couple were married, unless the couple are a same-sex couple. Ask respondent to give the number on the card rather than the relationship.

Help

CODE RELATIONSHIP OF EACH HOUSEHOLD MEMBER TO THE OTHERS. PRESS F6 AND USE ARROW KEYS FOR MORE CODES. F9 FOR HELP.

Epno. Ego person number

Decimals Width

Use Compute Epno = egopno; Modules

Module Hhgrid_w1. Household Grid module In Loops

Loop for egopno = 1,[hhsize-1] // Relationships between household members - 'ego' loop

'.oop for alterpno = [egopno+1], hhsize // Relationships between household members - 'alter' loop

Universe

If (hhsize > 1) // Multi-person household

Apno. Alter person number

Decimals Width

Use Compute Apno = alterpno; Modules

Module Hhgrid_w1. Household Grid module In Loops Loop for egopno = 1,[hhsize-1] // Relationships between household members - 'ego' loop '.oop for alterpno = [egopno+1],hhsize // Relationships between household members - 'alter' loop **Universe** If (hhsize > 1) // Multi-person household

Relationship. Relationships

Scripting Notes

Maximum number of mentions: 16

Options

· ·	
1	Husband/Wife
2	Partner/Cohabitee
3	Civil Partner
4	Natural son/daughter
5	Adopted son/daughter
6	Foster child
7	Stepson/stepdaughter
8	Son-in-law/daughter-in-law
9	Natural parent
10	Adoptive parent
11	Foster parent
12	Step-parent
13	Parent-in-law
14	Natural brother/sister
15	Half-brother/sister
16	Step-brother/sister
17	Adopted brother/sister
18	Foster brother/sister
19	Brother/Sister-in-law
20	Grand-child
21	Grand-parent
22	Cousin
23	Aunt/Uncle
24	Niece/Nephew
25	Other relative
26	Employee
27	Employer
28	Lodger/Boarder/Tenant
29	Landlord/Landlady
30	Other non-relative

Use

Ask Relationship

Modules

Module Hhgrid_w1. Household Grid module

In Loops

Loop for egopno = 1,[hhsize-1] // Relationships between household members - 'ego' loop

'.oop for alterpno = [egopno+1], hhsize // Relationships between household members - 'alter' loop

Universe

If (hhsize > 1) // Multi-person household

END LOOP END LOOP

Hgbiom. PNO of biological mother - derived

Decimals Width
0 2

Scripting Notes 0 = not in household

Use Compute HGBioM = PNO Of Biological Mother;

Modules Module Hhgrid_w1. *Household Grid module* In Loops

Hgbiof. PNO of biological father - derived

Decimals Width

Scripting Notes

0 = not in household

Use

Compute HGBioF = PNO Of Biological Father; **Modules** Module Hhgrid_w1. *Household Grid module*

In Loops

'.oop for counter = 1,hhsize // Identify significant relationships

Hgpart. PNO of spouse/civil partner - derived

Decimals Width

Scripting Notes

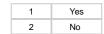
0 = not in household

Use

Compute HGPart = PNO Of Spouse/civil Partner; **Modules** Module Hhgrid_w1. *Household Grid module* In Loops '.oop for counter = 1,hhsize // Identify significant relationships

Respf16. Whether father of child under age 16 in HH

Options



Use

Compute RESPF16 = flag Indicating Respondent Is Natural/adoptive/foster Or Step-father Of Child Under Age 16 In Household;

Modules

Module Hhgrid_w1. *Household Grid module* In Loops

'.oop for counter = 1,hhsize // Identify significant relationships

Universe
If (sex = 1) // Male

Respm16. Whether mother of child under age 16 in HH

Options

1	Yes
2	No

Use

Compute RESPM16 = flag Indicating Respondent Is Natural/adoptive/foster Or Step-mother Of Child Under Age 16 In Household;

Modules Module Hhgrid_w1. *Household Grid module* In Loops

'.oop for counter = 1, hhsize // Identify significant relationships

END LOOP

Numadult. Number of adults (aged 16 or over) in household

Decimals Width

Use

Compute NumAdult = number Of Adults Aged 16 Or Over In Household;

Modules Vodule Hhgrid_w1. Household Grid module

Numchild. Number of children (aged 15 or under) in household

Decimals Width

Use

Compute NumChild = number Of Children Aged 15 Or Under In Household;

Modules

Module Hhgrid_w1. Household Grid module

Numssex. Number of same sex partners

Decimals Width

Use

Compute NumSSex = number Of Same Sex Partners;

Modules

Module Hhgrid_w1. Household Grid module

Numcpart. Number of cohabiting partners - not married/in civil p'ship

Decimals Width

Use

Compute NumCPart = number Of Cohabiting Partners - Not Married Or In Civil Partnerships;

Modules

Module Hhgrid_w1. Household Grid module

Numpart. Number married with spouses in household

Decimals Width

Use

Compute NumMPart = number Married With Spouses In Hhold;

Modules Vodule Hhgrid_w1. Household Grid module

Numcivil. Number of civil partners with partners in household



Use

Compute NumCivil = number Of Civil Partners With Partners In Household;

Modules

Module Hhgrid_w1. Household Grid module

Emboost. Ethnic minority boost

Development Notes

Options

0	No
1	Yes

Use

If (ethnic Minority Boost Sample) Compute EMBoost = 1;

Modules

Module Hhgrid_w1. *Household Grid module*

Gpcomp. General population comparison

Development Notes

Options

0	No
1	Yes

Use

If (general Population Comparison Sample Sample) Compute GPComp = 1;

Modules

Module Hhgrid_w1. Household Grid module



Development Notes

Options

0 No 1 Yes

Use

If (Low-density Ethnic Minority Area Sample) Compute LDA = 1;

Modules Vodule Hhgrid_w1. Household Grid module

Module Household Questionnaire

Use Household_w1

Hhqre. Time at start of household questionnaire

Use Compute Hhqre = from System Clock; Modules Module Household_w1. Household Questionnaire

Information Only

This interview is completely voluntary, if we should come to any question that you don't want to answer, just let me know and we'll go onto the next question.



Source

BHPS

Scripting Notes

maximum number of mentions: 3

Interviewer Instruction

RECORD WHO IS ANSWERING HOUSEHOLD QUESTIONNAIRE RECORD PERSON NUMBERS FROM HOUSEHOLD GRID

Options

[NAME [1]]
[NAME [2]]
[NAME [3]]
[NAME [4]]
[NAME [5]]
[NAME [6]]
[NAME [7]]
[NAME [8]]
[NAME [9]]
[NAME [10]]
[NAME [11]]
[NAME [12]]
[NAME [13]]
[NAME [14]]
[NAME [15]]
[NAME [16]]

Use Ask IVH Modules Module Household_w1. Household Questionnaire

Hhendtimea. Time at end of household interview (Household Grid)

Development Notes

Use Compute HHEndTimeA = from System Clock; Modules Module Household_w1. Household Questionnaire

Hsbeds. Number of bedrooms

Decimals	Width
0	2

Source

BHPS (revised to ask about number of bedrooms)

Text

I would like to ask you a few questions about your household's accommodation. How many bedrooms are there here excluding any bedrooms you may let or sublet?

Interviewer Instruction

IF BEDSIT, CODE 0 AT HSBEDS AND 1 AT HSROOMS F9 FOR HELP

Use

Ask Hsbeds

Modules

Module Household_w1. Household Questionnaire

Hsrooms. Number of other rooms

Decimals Width

Source BHPS

Text

And how many other rooms do you have in your accommodation, excluding kitchens and bathrooms?

Interviewer Instruction

'OTHER ROOMS' ARE LIVING ROOMS, DINING ROOMS, STUDIES AND PLAYROOMS, BUT NOT CONSERVATORIES UNLESS USED AS A LIVING ROOM ALL YEAR ROUND F9 FOR HELP

Use

Ask Hsrooms

Modules

Module Household_w1. Household Questionnaire

Hsownd. House owned or rented

Source

BHPS

Text

Does your household own this accommodation outright, is it being bought with a mortgage, is it rented or does it come rent-free? **Interviewer Instruction**

F9 FOR HELP

Options

1	Owned outright
2	Owned/being bought on mortgage
3	Shared ownership (part-owned part-rented)
4	Rented
5	Rent free
97	Other

Use

Ask Hsownd

Modules

Module Household_w1. Household Questionnaire

HSOWR1. PNO of person(s) owning accommodation

Source BHPS Scripting Notes maximum number of mentions: 2

Text In whose name is this (house/flat/room) owned? Interviewer Instruction

IF OWNER IS NOT IN THE HOUSEHOLD ENTER 0 CODE ALL THAT APPLY F9 FOR HELP

Options

0	Non-household member
1	[hhgrid.hhgrid.name where hhgrid.hhgrid.pno = 1]
2	[hhgrid.hhgrid.name where hhgrid.hhgrid.pno = 2]
3	[hhgrid.hhgrid.name where hhgrid.hhgrid.pno = 3]
4	[hhgrid.hhgrid.name where hhgrid.hhgrid.pno = 4]
5	[hhgrid.hhgrid.name where hhgrid.hhgrid.pno = 5]
6	[hhgrid.hhgrid.name where hhgrid.hhgrid.pno = 6]
7	[hhgrid.hhgrid.name where hhgrid.hhgrid.pno = 7]
8	[hhgrid.hhgrid.name where hhgrid.hhgrid.pno = 8]
9	[hhgrid.hhgrid.name where hhgrid.hhgrid.pno = 9]
10	[hhgrid.hhgrid.name where hhgrid.hhgrid.pno = 10]
11	[hhgrid.hhgrid.name where hhgrid.hhgrid.pno = 11]
12	[hhgrid.hhgrid.name where hhgrid.hhgrid.pno = 12]
13	[hhgrid.hhgrid.name where hhgrid.hhgrid.pno = 13]
14	[hhgrid.hhgrid.name where hhgrid.hhgrid.pno = 14]
15	[hhgrid.hhgrid.name where hhgrid.hhgrid.pno = 15]
16	[hhgrid.hhgrid.name where hhgrid.hhgrid.pno = 16]

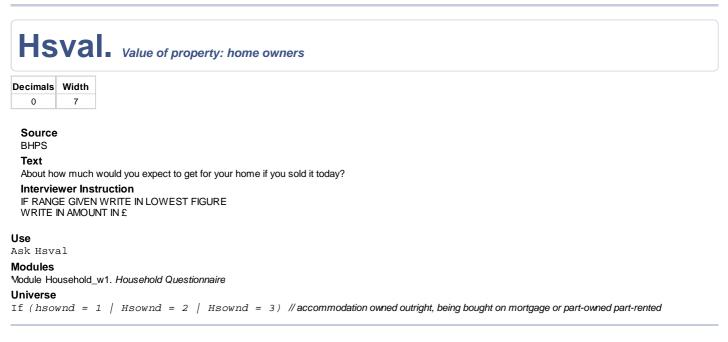
Use

Ask Hsowrl

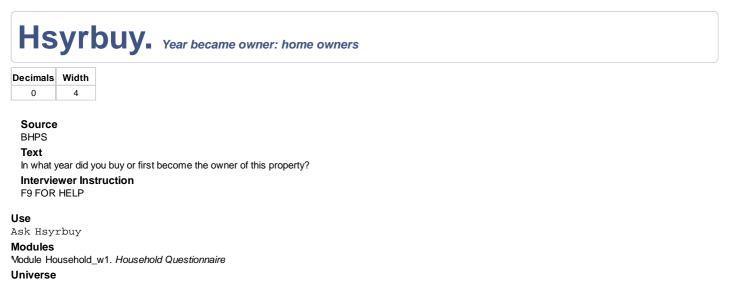
.

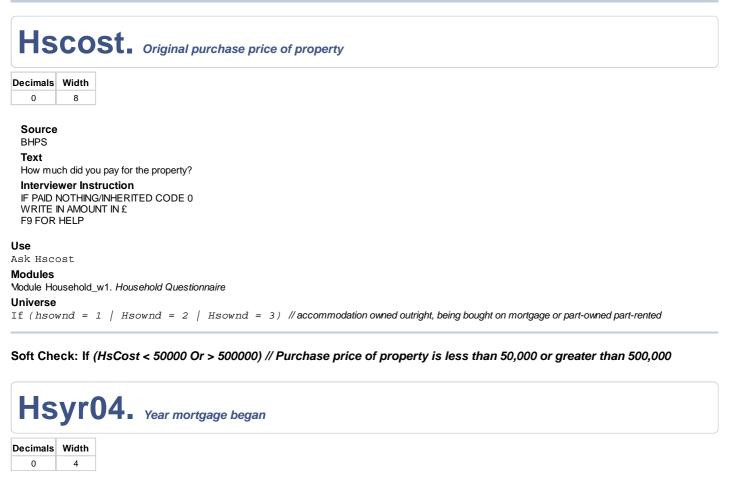
Modules Module Household_w1. Household Questionnaire Universe

If (hsownd = 1 | Hsownd = 2 | Hsownd = 3) // accommodation owned outright, being bought on mortgage or part-owned part-rented



Soft Check: If (HsVal < 50000 Or > 500000) // Value of property is less than 50,000 or greater than 500,000





Source BHPS Text In what year did you first start paying a mortgage on this house/flat?

Use Ask Hsyr04 Modules Module Household_w1. Household Questionnaire Universe If (hsownd = 2/ Hsownd = 3) // accommodation being bought on mortgage or part-owned part-rented



Decimals Width

Source BHPS

Text

Could I just check, approximately how much is the total amount secured against this property, including your mortgage and any other loans secured on the property?

Interviewer Instruction WRITE IN AMOUNT IN £ F9 FOR HELP

Use

Ask Hstotmg

Modules Module Household_w1. Household Questionnaire

Universe

If (hsownd = 2 | Hsownd = 3) // accommodation being bought on mortgage or part-owned part-rented

Mglife. Years left on mortgage

Decimals Width

Source BHPS Text How many years has the mortgage still to run?

Use Ask Mglife **Modules**

Module Household_w1. Household Questionnaire

Universe

If (hsownd = 2 | Hsownd = 3) // accommodation being bought on mortgage or part-owned part-rented

Mgtype. Type of mortgage

Source BHPS Text Is your mortgage or loan ... Interviewer Instruction READ OUT F9 FOR HELP

Options

1	A repayment mortgage or loan
2	An endowment mortgage
3	Part repayment and part endowment
4	Interest only
5	Part interest only and part repayment
6	Flexible mortgage
97	Or some other type of mortgage or loan?

Use

Ask Mgtype

Modules

Module Household_w1. Household Questionnaire

Universe

If (hsownd = 2 | Hsownd = 3) // accommodation being bought on mortgage or part-owned part-rented



0	5

Source

BHPS

Text

How much was your last total monthly instalment on the mortgage(s) or loan(s)?

Interviewer Instruction

INCLUDE LIFE INSURANCE PAYMENTS IF PAID WITH MORTGAGE. IF ENDOWMENT MORTGAGE, INCLUDE BOTH PREMIUMS AND INTEREST. IF DON'T KNOW, PROBE FOR APPROXIMATE AMOUNT. WRITE IN AMOUNT IN \pounds

Use

Ask Xpmg

Modules Module Household_w1. Household Questionnaire

Universe

If (hsownd = 2 | Hsownd = 3) // accommodation being bought on mortgage or part-owned part-rented



Source BHPS Text Does the accommodation go with the present job of anyone in the household? Options



Use Ask Hsjb Modules Module Household_w1. Household Questionnaire Universe If (hsownd = 4 | Hsownd = 5) // accommodation is rented or rent-free



Source BHPS Scripting Notes maximum number of mentions: 9 Text In whose name is this (house/flat/room) rented?

Interviewer Instruction IF TENANT IS NOT IN HOUSEHOLD ENTER 0 F9 FOR HELP

Options

0	Non-household member
1	[hhgrid.hhgrid.name where hhgrid.hhgrid.pno = 1]
2	[hhgrid.hhgrid.name where hhgrid.hhgrid.pno = 2]
3	[hhgrid.hhgrid.name where hhgrid.hhgrid.pno = 3]
4	[hhgrid.hhgrid.name where hhgrid.hhgrid.pno = 4]
5	[hhgrid.hhgrid.name where hhgrid.hhgrid.pno = 5]
6	[hhgrid.hhgrid.name where hhgrid.hhgrid.pno = 6]
7	[hhgrid.hhgrid.name where hhgrid.hhgrid.pno = 7]
8	[hhgrid.hhgrid.name where hhgrid.hhgrid.pno = 8]
9	[hhgrid.hhgrid.name where hhgrid.hhgrid.pno = 9]
10	[hhgrid.hhgrid.name where hhgrid.hhgrid.pno = 10]
11	[hhgrid.hhgrid.name where hhgrid.hhgrid.pno = 11]
12	[hhgrid.hhgrid.name where hhgrid.hhgrid.pno = 12]
13	[hhgrid.hhgrid.name where hhgrid.hhgrid.pno = 13]
14	[hhgrid.hhgrid.name where hhgrid.hhgrid.pno = 14]
15	[hhgrid.hhgrid.name where hhgrid.hhgrid.pno = 15]
16	[hhgrid.hhgrid.name where hhgrid.hhgrid.pno = 16]

Use

Ask Rentp

Modules Module Household_w1. Household Questionnaire

Universe

If (hsownd = 4 | Hsownd = 5) // accommodation is rented or rent-free

Soft Check: If (RentP > 4) // Accommodation is rented in more than four names

Rentll. Landlord of rented accommodation

Source BHPS

Scripting Notes

Please can we have the heading 'INDIVIDUALS' in between response options 7 and 8

Text

Who is the accommodation rented from or provided by? Interviewer Instruction

F9 FOR HELP

1	Local Authority/Council/Northern Ireland Housing Executive
2	New Town Commission or Corporation
3	Property company
4	Scottish Homes/Communities Scotland Scottish Special Housing Association
5	Other Housing association, cooperative or charitable trust
6	Employer (ORGANISATION)
7	Other organisation

8	Relative
9	Employer
10	Other individual

Use

Ask Rentll

Modules

Module Household_w1. Household Questionnaire

Universe

If (hsownd = 4 | Hsownd = 5) // accommodation is rented or rent-free

Rentf. Accommodation rented furnished or other

Source BHPS

Text

Do you rent your accommodation... Interviewer Instruction READ OUT F9 FOR HELP

Options

1	Furnished
2	Partly furnished
3	Or unfurnished?

Use

Ask Rentf

Modules Module Household_w1. Household Questionnaire

Universe

If (hsownd = 4 | Hsownd = 5) // accommodation is rented or rent-free

Rent. Net amount of last rent payment

Decimals	Width		1										
0	5	_		_									—
			_					_	-				
Source BHPS													
Text													
													the last rent payment, including any services or water charges but after any rel
				struction									
				REBATE CODE 0 /, PROBE FOR A				/, PROBE FOR APPROXIMATE AMOUNT					
WRITE I F9 FOR			INT IN £	INT IN £	INT IN £	INT IN £	INT IN £	INT IN £	INT IN £	INT IN £	INT IN £	INT IN £	INT IN £
19101													
Use	_												
Ask Rent	E												
	usobold		w1 Hor	w1 Household (w1 Household Question	w1. Household Questionnaire	w1 Household Questionnaire	w1 Household Questionnaire	w1 Household Questionnaire	w1 Household Questionnaire	w1 Household Questionnaire	w1 Household Questionnaire	w1 Household Questionnaire
Universe			_w1. Hou						w 1. Household Questionnaire		wi. Housenoid Questionnaire		
			4) //ao	4) // accommo	4) // accommodation is	4) // accommodation is rented	4) // accommodation is rented	4) // accommodation is rented	4) // accommodation is rented	4) // accommodation is rented	4) // accommodation is rented	4) // accommodation is rented	4) // accommodation is rented

Rentwc. Weeks covered by last rental payment

Source

BHPS Text What period did this cover?

1	One week
2	Two weeks
3	Three weeks
4	Four weeks

5	Calender month
7	Two calender months
8	Eight times a year
9	Nine times a year
10	Ten times a year
13	Three months/13 weeks
26	Six months/26 weeks
52	One year/12 months/52 weeks
90	Less than one week
95	One off/lump sum
96	None of these

Use

Ask Rentwc

Modules Module Household_w1. Household Questionnaire Universe

If (hsownd = 4) // accommodation is rented
And If (rent>0) // last rental payment is provided

Rentinc. Payments included

Source

BHPS

Scripting Notes

Code 96 is exclusive

Text

Did your last rent include any payment for any of the following things?

Interviewer Instruction CODE ALL THAT APPLY

Options

1	Water and/or sewerage charges
2	Heating or lighting or hot water
3	Council tax (Rates)
96	None of these

Use

Ask Rentinc

Modules Module Household_w1. Household Questionnaire Universe If (hsownd = 4) // accommodation is rented And If (rent>0) // last rental payment is provided

Renthb. Housing Benefit

Source

BHPS

Text

Was any Housing Benefit such as rent rebate or rent allowance deducted from the last rent payment? Interviewer Instruction

F9 FOR HELP

Options

1	Yes
2	No

Use Ask Renthb

Modules Module Household_w1. Household Questionnaire Universe

If (hsownd = 4) // accommodation is rented And If (rent>0) // last rental payment is provided

Rentg. Gross rent including Housing Benefit

Decimals Width

Source BHPS

Text

So what would the last rent payment have been if Housing Benefit had not been deducted from it?

Interviewer Instruction IF DON'T KNOW, PROBE FOR APPROXIMATE AMOUNT WRITE IN AMOUNT IN £

Use

Ask Rentg

Modules Module Household_w1. Household Questionnaire Universe

If (hsownd = 4) //accommodation is rented
And If (rent>0) //last rental payment is provided
And If (renthb = 1) //receives rent rebate or rent allowance

Fuelhave. Domestic fuel

Source

BHPS Scripting Notes

Code 96 is exclusive

Text

Which of the following types of domestic fuel do you have in your accommodation...

Interviewer Instruction READ OUT

Options

1	Electricity
2	Gas, including Calor Gas
3	Oil
4	Other fuel, including solid fuel
96	Or none of these?

Use Ask Fuelhave

ASK FU

Modules

Module Household_w1. Household Questionnaire

Fuelduel. Separate or combined gas and electricity bill

Source

ELSA (adapted) Text

Do you pay your gas and electric as one bill or separately?

Options

1	One bill
2	Separately

Use Ask Fuelduel

Modules

Module Household_w1. Household Questionnaire

Universe

If (fuelhave = 1 & Fuelhave = 2) // has gas and electricity in accommodation

Xpduely. Amount electricity and gas

Decimals	Width
0	4

Source

ELSA (adapted)

Text In the

In the last year, since [INTERVIEW MONTH] [INTERVIEW YEAR - 1], how much has your household spent on gas and electricity combined?

Use

Ask Xpduely

Modules

Module Household_w1. Household Questionnaire

Universe

If (fuelhave = 1 & Fuelhave = 2) // has gas and electricity in accommodation And If (fuelduel = 1) // pay gas and electric as one bill

Xpelecy. Amount electricity

Decimals Width
0 4

Source

ELSA (adapted)

Text

In the last year, since [INTERVIEW MONTH] [INTERVIEW YEAR - 1], how much has your household spent on electricity? Interviewer Instruction

ENTER '0' IF NOTHING SPENT

Use

Ask Xpelecy Modules

Module Household_w1. Household Questionnaire

Universe

If (fuelhave = 1 & Fuelduel <>1) // has electricity and does not pay gas and electricity as one bill

Xpgasy. Amount gas

 Decimals
 Width

 0
 4

 Source
 ELSA (adapted)

 Text
 In the last year, since [IINTERVIEW MONTH] [INTERVIEW YEAR - 1], how much has your household spent on gas including calor gas?

 Interviewer Instruction
 ENTER '0' IF NOTHING SPENT

 Use

Ask Xpgasy Modules Module Household_w1. Household Questionnaire Universe If (fuelhave = 2 & Fuelduel <>1) // has gas and does not pay gas and electricity as one bill



Decimals Width
0 4

Source ELSA (adapted) Text In the last year, since [INTERVIEW MONTH] [INTERVIEW YEAR - 1], how much has your household spent on oil? Interviewer Instruction ENTER '0' IF NOTHING SPENT Xpsfly. Amount other fuel

Decimals Width

Source

ELSA (adapted)

Text

In the last year, since [INTERVIEW MONTH] [INTERVIEW YEAR - 1], how much has your household spent on other fuel, including solid fuel? Interviewer Instruction ENTER '0' IF NOTHING SPENT

Use

Ask Xpsfly

Modules Module Household_w1. Household Questionnaire Universe

If (fuelhave = 4) // has other fuel type in accommodation

Heatch. Central heating

Source

BHPS

Text

Do you have any form of central heating, including any electric storage heaters, in your (part of the) accommodation?

Interviewer Instruction F9 FOR HELP

Options

1	Yes
2	No

Use Ask Heatch Modules

Module Household_w1. Household Questionnaire



Source

DEFRA (adapted)

Text

Have you installed or are you seriously considering any of the following...

solar panels for electricity?

Options

1	Yes - fitted
2	Yes - seriously considering
3	No
4	Considered in the past and rejected

Use Ask Solar1 Modules Module Household_w1. *Household Questionnair*e

Solar2. Install solar water heating

Source DEFRA (adapted) Text Solar water heating?

Options

1	Yes - fitted
2	Yes - seriously considering
3	No
4	Considered in the past and rejected

Use

Ask Solar2

Modules

Module Household_w1. Household Questionnaire



Source DEFRA (adapted)

Text

A wind turbine to generate electricity?

Options

1	Yes - fitted
2	Yes - seriously considering
3	No
4	Considered in the past and rejected

Use

Ask Solar3

Modules

Module Household_w1. Household Questionnaire

Etariff. Considering Green Tariff

Source

DEFRA (adapted)

Text

Does your household buy, or is your household seriously considering buying its electricity on a Green Tariff? By Green Tariff we mean a payment scheme where your electricity supplier provides electricity from renewable sources such as wind power to the National Grid for the amount you use.

Options

1	Yes - already buy
2	Yes - seriously considering
3	No - neither
4	Considered in the past and rejected

Use Ask Etariff Modules

Module Household_w1. Household Questionnaire

Universe

If (fuelhave = 1) // has electricity in accommodation

Rubrec. Separate items for recycling

Source

DEFRA (adapted)
Text

Do you separate your rubbish into items that can be recycled through your normal rubbish collection always, usually, sometimes or never?

1	Always
2	Usually

3	Sometimes
4	Never
5	SPONTANEOUS: No recycling through normal rubbish collection

Use

Ask Rubrec

Modules

Module Household_w1. Household Questionnaire

Othrec1. Frequency of using bottle bank

Source

DEFRA (adapted)

Text

And how often does your household use bottle banks in your area?

Options

1	Very often
2	Fairly often
3	Not very often
4	Never
5	SPONTANEOUS No recycling facility in area

Use

Ask Othrecl

Modules

Module Household_w1. Household Questionnaire

Othrec2. Frequency of using paper recycling point

Source

DEFRA (adapted)

Text

Paper or cardboard recycling points?

Options

1	Very often
2	Fairly often
3	Not very often
4	Never
5	SPONTANEOUS No recycling facility in area

Use

Ask Othrec2

Modules

Module Household_w1. Household Questionnaire

Othrec3. Frequency of using Plastic bag recycling point

Source

DEFRA (adapted)

Text

Plastic bag recycling point, including at a supermarket?

Options

1	Very often
2	Fairly often
3	Not very often
4	Never
5	SPONTANEOUS No recycling facility in area

Use Ask Othrec3 Modules Module Household_w1. *Household Questionnaire*

Source

DEFRA (adapted)

Text

Garden waste recycling facilities?

Options

1	Very often
2	Fairly often
3	Not very often
4	Never
5	SPONTANEOUS No recycling facility in area

Use Ask Othrec4

Modules

Module Household_w1. Household Questionnaire

Hsctax. Council tax band

Source

BHPS

Scripting Notes

Please note that the figures in column 1 refer to England, column 2 to Scotland and column 3 to Wales

Text

Could you please tell me which Council Tax band this accommodation is in? The bands run from Band A to Band H.

Interviewer Instruction

THIS MUST BE THE BAND SET BY THE COUNCIL. DO NOT ACCEPT INFORMANT'S OWN ESTIMATE OF VALUE OF PROPERTY. F9 FOR HELP

Showcard

TBC

Options

1	A up to £40000 up to £27000 up to £30000
2	B £40001 - 52000 £27001 - 35000 £30001 - 39000
3	C £52001 - 68000 £35001 - 45000 £39001 - 51000
4	D £68001 - 88000 £45001 - 58000 £51001 - 66000
5	E £88001 - 120000 £58001 - 80000 £66001 - 90000
6	F £120001 - 160000 £80001 - 106000 £90001 - 120000
7	G £160001 - 320000 £106001 - 212000 £120001 - 240000
8	H £320001+ £212001+ £240001+
9	Household accommodation not valued separately/included in rent

Use

Ask Hsctax

Modules

Module Household_w1. Household Questionnaire

Universe

If (HHGRID.region = 1/2/3) // address in England, Wales or Scotland

Xphsdb. Behind with rent/mortgage

Source

BHPS Text

Many people find it hard to keep up with their housing payments. In the last twelve months, have you ever found yourself behind with your rent/mortgage?

Interviewer Instruction F9 FOR HELP

Ontir

1	Yes
2	No

Xphsdct. Behind with Council Tax

Source

FRS (adapted)

Text

In the last twelve months, have you ever found yourself behind with paying your Council Tax?

Options

1	Yes
2	No

Use

Ask Xphsdct

Modules Module Household_w1. Household Questionnaire

Universe

If (hsctax <> 9) //council tax band provided

Xphsdba. Up to date with all bills

Source

FRS (adapted)

Text

Sometimes people are not able to pay every household bill when it falls due. May I ask, are you up to date with all your household bills such as electricity, gas, water, rates, telephone and other bills or are you behind with any of them?

Options

1	Up to date with all bills
2	Behind with some bills
3	Behind with all bills

Use

Ask Xphsdba

Modules

Module Household_w1. Household Questionnaire



Source

BHPS

Scripting Notes Code 96 is exclusive

Text

Could you please tell me which of the following items you have in your (part of the) accommodation. Just tell me the numbers that apply.

Interviewer Instruction IF COMBINED TV/VIDEO CODE 1 & 2 IF COMBINED WASHER/DRIER CODE 6 & 7 F9 FOR HELP

Showcard TBC

IDC

1	Colour television
2	Video recorder/DVD player
3	Satellite dish/Sky TV
4	Cable TV
5	Deep freeze or fridge freezer (EXCLUDE: fridge only)
6	Washing machine
7	Tumble drier
8	Dish washer
9	Microwave oven

10	Home computer/PC (not games console)
11	Compact disc player (INCLUDE if part of a sound system)
12	Landline telephone
13	Mobile telephone (anyone in household)
96	Or none of the above?

Use

Ask Cduse

Module Household_w1. Household Questionnaire



Source

BHPS

Text

Does your household have access to the internet from home?

Options

1	Yes
2	No

Use Ask Pcnet Modules Module Household_w1. Household Questionnaire Universe If (cduse = 10) // there is a home computer in the household

Pcbroad. Broadband connection

Source

BHPS

Text

Do you have a broadband connection from your home computer? Interviewer Instruction F9 FOR HELP

Options

1	Yes
2	No

Use Ask Pcbroad Modules Vodule Household_w1. *Household Questionnaire* Universe

If (cduse = 10) // there is a home computer in the household And If (pcnet = 1) // household has access to the internet from home

Conintro. Food consumption intro

Source

UKHLS IP1

Text

The next questions are about how much your household has spent in the last four weeks on food eaten at home and food bought outside the home. Please include expenditure for all household members even if you are not sure of the exact amounts other people spend.

Use Ask Conintro Modules Module Household_w1. *Household Questionnaire*

Xpfood1_g3. Amount spent on food from food shops



Source

UKHLS IP1 (adapted)

Text

About how much has your household spent in total on food and groceries in the last four weeks from a supermarket or other food shop or market? Please do not include alcohol but do include non-food items such as paper products, home cleaning supplies and pet foods.

Interviewer Instruction

DO NOT INCLUDE MEALS OR SNACKS PURCHASED AND EATEN OUTSIDE THE HOME IF DON'T KNOW, ASK FOR ESTIMATE ENTER '0' IF NOTHING SPENT WRITE IN AMOUNT IN \pounds

Use Ask Xpfood1_g3 Modules

Module Household_w1. Household Questionnaire

Xpfdout_g3. Amount spent on food eaten outside the home

Decimals Width
0 5

Source

UKHLS IP1 (adapted)

Text

And about how much have you and other members of your household spent in total on meals or snacks purchased outside the home in the last four weeks? Please include food bought from takeaways, restaurants, sandwich shops, work or school canteens but do not include alcohol.

Interviewer Instruction

INCLUDE TAKEAWAYS DELIVERED TO THE HOME IF DON'T KNOW, ASK FOR ESTIMATE ENTER '0' IF NOTHING SPENT WRITE IN AMOUNT IN £

Use Ask Xpfdout_g3 Modules

Module Household_w1. Household Questionnaire

Xpaltob_g3. Amount spent on alcohol

Decimals Width

Source

UKHLS IP1 (adapted)

Text

About how much have you and other members of your household spent in total on alcohol in the last four weeks? Please include alcohol purchased from a supermarket or off licence and from pubs, restaurants or other venues.

Interviewer Instruction IF DON'T KNOW, ASK FOR ESTIMATE ENTER '0' IF NOTHING SPENT WRITE IN AMOUNT IN £

Use Ask Xpaltob q3

Modules

Module Household_w1. Household Questionnaire

Matdepa. Holiday

Source

FRS

Text

Next we have some questions about the sorts of things that some families/people have but which many people have difficulty finding the money for. For each of the following things please tell me the number from the showcard which best explains whether you (and your family/partner) have it or not. Do you (and your family partner) have... A holiday away from home for at least one week a year, whilst not staying with relatives at their home? Showcard твс

Options

1	I/We have this
2	I/We would like to have this but cannot afford this at the moment
3	I/We do not want/need this at the moment
4	Does not apply

Use

Ask MatdepA

Modules

Module Household_w1. Household Questionnaire

Matdepb. Friends/family around for drink or meal

Source

FRS

Text

Friends or family around for a drink or meal at least once a month?

Showcard

TBC

Options		
	1	I/We have this
	2	I/We would like to have this but cannot afford this at the moment
	3	I/We do not want/need this at the moment

4 Does not apply

Use

Ask MatdepB

Modules

Module Household_w1. Household Questionnaire

Matdepc. All weather shoes

Source

FRS

Text

Two pairs of all weather shoes for all adult members of the family?

Showcard твс

Options

1	I/We have this
2	I/We would like to have this but cannot afford this at the moment
3	I/We do not want/need this at the moment
4	Does not apply

Use

Ask MatdepC

Modules

Module Household_w1. Household Questionnaire

Matdepd. House in decent state of repair

Source FRS Text Enough money to keep your house in a decent state of repair? Showcard TBC Options 1

2	I/We would like to have this but cannot afford this at the moment
3	I/We do not want/need this at the moment
4	Does not apply

Ask MatdepD

Modules

Module Household_w1. Household Questionnaire

Matdepe. Household contents insurance

Source

FRS

Text

Household contents insurance? Showcard TBC

Options

1	I/We have this
2	I/We would like to have this but cannot afford this at the moment
3	I/We do not want/need this at the moment
4	Does not apply

Use

Ask MatdepE

Modules

Module Household_w1. Household Questionnaire

Matdepf. Regular savings

Source

FRS

Text

Enough money to make regular savings of £10 a month or more for rainy days or retirement?

Showcard

TBC

Options

1	I/We have this
2	I/We would like to have this but cannot afford this at the moment
3	I/We do not want/need this at the moment
4	Does not apply

Use

Ask MatdepF

Modules

Module Household_w1. Household Questionnaire

Matdepg. Replace worn out furniture

Source FRS Text Enough money to replace any worn out furniture? Showcard TBC

-	
1	I/We have this
2	I/We would like to have this but cannot afford this at the moment
3	I/We do not want/need this at the moment
4	Does not apply

Matdeph. Replace or repair major electrical goods

Source

FRS

Text

TBC

Enough money to replace or repair major electrical goods such as a refrigerator or a washing machine, when broken? Showcard

Options

1	I/We have this
2	I/We would like to have this but cannot afford this at the moment
3	I/We do not want/need this at the moment
4	Does not apply

Use

Ask MatdepH

Modules

Module Household_w1. Household Questionnaire

Hheat. Keep accommodation warm enough

Source

FRS

Text

For the next question please just answer yes or no. In winter, are you able to keep this accommodation warm enough?

Interviewer Instruction

CODE 'CAN'T AFFORD IT' AS NO

Options

1	Yes
2	No
3	Doesn't apply

Use

Ask Hheat

Modules

Module Household_w1. Household Questionnaire

Cdephave1. Children have family holidays

Source

FRS

Text

The next questions are about all the children you [NAME] (and your partner) are responsible for in this household. Please think about your children when answering these questions

For each of the following things please tell me the number from the showcard which best explains whether your child/children has/have it or not. Does your child have/do your children have...

A family holiday away from home for at least one week a year?

Interviewer Instruction

PRIORITY ORDER OF CODES IS 1: CANNOT AFFORD, 2: DOESN'T NEED, 3: (ALL) HAVE ON ALL ITEMS THIS IS THE RESPONDENT'S OWN INTERPRETATION

ON ALL TENS THIS IS THE RESPONDENT SOWN INTER

Showcard TBC

1	Child(ren) has/have this
2	Child(ren) would like to have this but we cannot afford this at the moment
3	Child(ren) do not want/need this at the moment
4	Does not apply

Modules Module Household_w1. Household Questionnaire Universe

If (IVH = HHGRID.RESPM16 | HHGRID.RESPF16) // Person completing the household questionnaire is the mother or father of a child under 16 in the household

Cdephave2. Children have enough bedrooms

Source

FRS

Text

And are there enough bedrooms for every child of 10 or over of a different sex to have their own bedroom?

Showcard

TBC

Options

1	Child(ren) has/have this
2	Child(ren) would like to have this but we cannot afford this at the moment
3	Child(ren) do not want/need this at the moment
4	Does not apply

Use

Ask CDepHave2

Modules

Module Household_w1. Household Questionnaire

Universe

If (IVH = HHGRID.RESPM16 | HHGRID.RESPF16) // Person completing the household questionnaire is the mother or father of a child under 16 in the household

Cdephave3. Children have leisure equipment

Source

FRS

Text

Leisure equipment such as sports equipment or a bicycle? Showcard TBC

Options

1	Child(ren) has/have this
2	Child(ren) would like to have this but we cannot afford this at the moment
3	Child(ren) do not want/need this at the moment
4	Does not apply

Use

Ask CDepHave3

Modules

Module Household_w1. Household Questionnaire

Universe

If (IVH = HHGRID.RESPM16 | HHGRID.RESPF16) // Person completing the household questionnaire is the mother or father of a child under 16 in the household

Cdephave4. Children have celebrations on special occassions

Source

FRS Text

Celebrations on special occassions such as birthdays, Christmas or other religious festivals?

Showcard

TBC

1	Child(ren) has/have this
2	Child(ren) would like to have this but we cannot afford this at the moment
3	Child(ren) do not want/need this at the moment
4	Does not apply

Use Ask CDepHave4 Modules

Module Household_w1. Household Questionnaire

Universe

If (IVH = HHGRID.RESPM16 | HHGRID.RESPF16) // Person completing the household questionnaire is the mother or father of a child under 16 in the household



Source

FRS

Text

I now want to ask some questions about whether or not your children can afford to do a number of different activities. Please choose your answer from this card. Does your child/do your children...

Go swimming at least once a month?

Interviewer Instruction

PRIORITY ORDER OF CODES IS 1: CANNOT AFFORD, 2: DOESN'T NEED, 3: (ALL) HAVE THIS IS THE RESPONDENT'S OWN INTERPRETATION

Showcard

TBC

Options

1	Child(ren) does/do this
2	Child(ren) would like to do this but we cannot afford this at the moment
3	Chil(ren) do not want/need to do this at the moment
4	Does not apply

Use

Ask CdepDol

Modules

Module Household_w1. Household Questionnaire

Universe

If (IVH = HHGRID.RESPM16 | HHGRID.RESPF16) // Person completing the household questionnaire is the mother or father of a child under 16 in the household

Cdepdo2. Children do hobbies/leisure activities

Source

FRS Text Do a hobby or leisure activity?

Showcard

TBC

Options

1	Child(ren) does/do this
2	Child(ren) would like to do this but we cannot afford this at the moment
3	Chil(ren) do not want/need to do this at the moment
4	Does not apply

Use

Ask CdepDo2

Modules

Module Household_w1. Household Questionnaire

Universe

If (IVH = HHGRID.RESPM16 | HHGRID.RESPF16) // Person completing the household questionnaire is the mother or father of a child under 16 in the household

Cdepdo3. Children have friends round

Source FRS Text Have friends around for tea or a snack once a fortnight? Showcard TBC

Options

-	
1	Child(ren) does/do this
2	Child(ren) would like to do this but we cannot afford this at the moment
3	Chil(ren) do not want/need to do this at the moment
4	Does not apply

Use

Ask CdepDo3

Modules

Module Household_w1. Household Questionnaire

Universe

```
If (IVH = HHGRID.RESPM16 | HHGRID.RESPF16) // Person completing the household questionnaire is the mother or father of a child under 16 in the household
```

Cplay. Children attend nursery/playgroup

Source

FRS

Text

Does your child/do your children go to a toddler group, nursery or playgroup at least once a week?

Interviewer Instruction

PRIORITY ORDER OF CODES IS 1: CANNOT AFFORD, 2: DOESN'T NEED, 3: (ALL) HAVE THIS IS THE RESPONDENT'S OWN INTERPRETATION

Showcard

TBC

1	Child(ren) do this	
2	Child(ren) would like to do this but we cannot afford this at the moment	
3 Child(ren) do not want/need this at the moment		
4	Does not apply/Child(ren) at primary school	

Use

Ask CPlay

Modules

Module Household_w1. Household Questionnaire

Universe

If (IVH Has Child Aged <6) // Person completing the household questionnaire has a child under 6

Cdeptrp. Children go on school trips

Source FRS

Text

Does your child/do your children go on school trips?

Interviewer Instruction

PRIORITY ORDER OF CODES IS 1: CANNOT AFFORD, 2: DOESN'T NEED, 3: (ALL) HAVE THIS IS THE RESPONDENT'S OWN INTERPRETATION

Showcard

TBC

Options

1 Child(ren) do this	
2 Child(ren) would like to do this but we cannot afford this at the r	
3	Child(ren) do not want/need this at the moment
4	Does not apply/Child(ren) not at school

Use

Ask CdepTrp

Modules Module Household_w1. Household Questionnaire

Universe

If (IVH Has Child Aged >5 OR CPlay = 4) // Person completing the household questionnaire has a child over 5 or child under 5 but already at school

Source

FRS

Text

For the next question just answer yes or no. Does your child/do your children have an outdoor space or facilities where they can play safely?

Options

1	Yes
2	No

Use

Ask Cdelply Modules

Module Household_w1. Household Questionnaire

Universe

If (IVH = HHGRID.RESPM16 | HHGRID.RESPF16) // Person completing the household questionnaire is the mother of a child under 16 in the household



Source BHPS

Text

How many cars or vans in total does your household own or have continuous use of?

Interviewer Instruction

INCLUDE COMPANY VEHICLES IF AVAILABLE FOR PRIVATE USE EXCLUDE VEHICLES SOLELY FOR CARRIAGE OF GOODS ENTER NUMBER ENTER '0' IF NO CARS F9 FOR HELP

Use

Ask Ncars

Modules

Module Household w1. Household Questionnaire

Carnum. Car number

Decimals Width 0 2

Development Notes

Use Compute Carnum = carno; Modules Module Household_w1. Household Questionnaire In Loops 1.000 for carno = 1, ncarsUniverse If (ncars > 0) // there are cars in the household



Source UKHLS Text What is the engine size of [your first/second etc] car/van? Interviewer Instruction READ OUT IF NECESSARY

1	Small engine - under 1400cc / 1.0 - 1.3999
2	Medium engine - 1400 to under 2000cc / 1.4 - 1.9999
3	Large engine - 2000+cc / 2.0 or larger

Ask Ensize

Modules

Module Household_w1. Household Questionnaire

In Loops

.oop for carno = 1,ncars

Universe

If (ncars > 0) // there are cars in the household

Whodrive. Main driver of car

Source

UKHLS

Text

Who drives this car most often?

Interviewer Instruction

IF DRIVEN EQUALLY BY MORE THAN ONE PERSON CODE FIRST PERSON NAMED RECORD PERSON NUMBER FROM HOUSEHOLD GRID

Options

0	Non-household member
1	[hhgrid.hhgrid.name where hhgrid.hhgrid.pno = 1]
2	[hhgrid.hhgrid.name where hhgrid.hhgrid.pno = 2]
3	[hhgrid.hhgrid.name where hhgrid.hhgrid.pno = 3]
4	[hhgrid.hhgrid.name where hhgrid.hhgrid.pno = 4]
5	[hhgrid.hhgrid.name where hhgrid.hhgrid.pno = 5]
6	[hhgrid.hhgrid.name where hhgrid.hhgrid.pno = 6]
7	[hhgrid.hhgrid.name where hhgrid.hhgrid.pno = 7]
8	[hhgrid.hhgrid.name where hhgrid.hhgrid.pno = 8]
9	[hhgrid.hhgrid.name where hhgrid.hhgrid.pno = 9]
10	[hhgrid.hhgrid.name where hhgrid.hhgrid.pno = 10]
11	[hhgrid.hhgrid.name where hhgrid.hhgrid.pno = 11]
12	[hhgrid.hhgrid.name where hhgrid.hhgrid.pno = 12]
13	[hhgrid.hhgrid.name where hhgrid.hhgrid.pno = 13]
14	[hhgrid.hhgrid.name where hhgrid.hhgrid.pno = 14]
15	[hhgrid.hhgrid.name where hhgrid.hhgrid.pno = 15]
16	[hhgrid.hhgrid.name where hhgrid.hhgrid.pno = 16]

Use Ask Whodrive Modules Module Household_w1. Household Questionnaire In Loops '.oop for carno = 1,ncars Universe If (ncars > 0) // there are cars in the household

END LOOP



Development Notes

Use Compute HHEndTimeB = from System Clock; Modules Module Household_w1. *Household Questionnaire*

UKHLS

Interviewer Instruction RECORD LANGUAGE HOUSEHOLD QUESTIONNAIRE CONDUCTED IN

Options

0	English
1	Arabic
2	Bengali
3	Cantonese
4	Gujarati
5	Punjabi: Gurmukhi
6	Punjabi: Urdu
7	Somali
8	Urdu
9	Welsh

Use

Ask HHIntLang

Modules

Module Household_w1. Household Questionnaire

Hhwhoint. Who conducted HH interview

Source

UKHLS

Interviewer Instruction

DID YOU CONDUCT THE INTERVIEW IN THIS LANGUAGE OR WERE YOU ACCOMPANIED BY ANOTHER PERSON ACTING AS INTERPRETER?

Options

1	Accompanied by another person acting as interpreter
2	Interviewer (yourself) conducted the interview

Use

Ask HHWhoInt

Modules

Module Household_w1. Household Questionnaire

Universe

If (HHIntLang > 0) // Interview carried out in language other than English



Section Individual interview


Module Pre-person interview calculations

Use

Use Prepercalc_w1

Sections

Section 1. Individual interview



Decimals Width

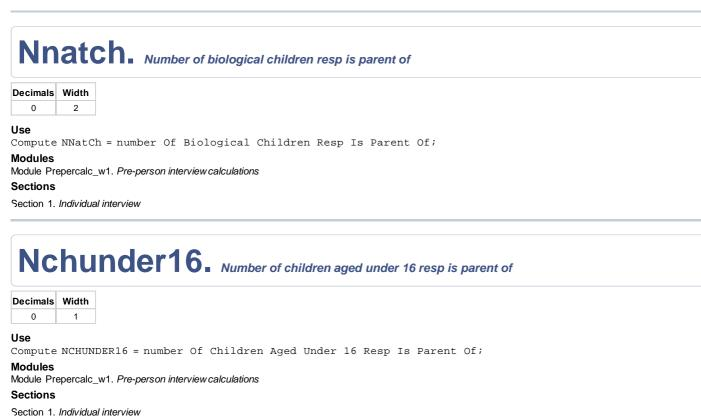
Use

Compute NAdoptCh = number Of Adopted Children Resp Is Parent Of;

Modules

Module Prepercalc_w1. Pre-person interview calculations

Section 1. Individual interview



Nch5to15. Number of children aged 5 to 15 resp is parent of

Decimals Width

Use

Compute NCH5T015 = number Of Children Aged 5 To 15 Resp Is Parent Of;

Modules

Module Prepercalc_w1. *Pre-person interview calculations* **Sections**

Section 1. Individual interview

Nch10to15. Number of children aged 10 to 15 resp is parent of

Decimals Width

Use

Compute NCH10T015 = number Of Children Aged 10 To 15 Resp Is Parent Of;

Modules

0

Module Prepercalc_w1. Pre-person interview calculations

Sections

Section 1. Individual interview

1

Nchresp. Number of children under 16 resp is responsible adult for

Decimals Width

Use

Compute NCHRESP = number Of Children Aged Under 16 Resp Is Responsible Adult For;

Modules Module Prepercalc_w1. Pre-person interview calculations

Sections

Section 1. Individual interview

Nch14resp. Number of children under 15 resp is responsible for



Compute NCH14RESP = number Of Children Aged Under 15 Resp Is Responsible Adult For;

Modules

Module Prepercalc_w1. Pre-person interview calculations

Sections

Use

Section 1. Individual interview

Nch415resp. Number of children aged 4 to 15 resp is responsible adult for

Decimals Width

Use

Compute NCH415RESP = number Of Children Aged 4 To 15 Resp Is Responsible Adult For;

Modules

Module Prepercalc_w1. Pre-person interview calculations

Sections

Section 1. Individual interview

Module Demographics module

Use

Use Demographics_w1

Sections

Section 1. Individual interview

Indstime. Time at start of individual interview

Development Notes

Use Compute Indstime = from System Clock; Modules Module Demographics_w1. Demographics module Sections Section 1. Individual interview

Demog. Time at start of demographics module

Development Notes

Use Compute Demog = from System Clock; Modules Module Demographics_w1. Demographics module Sections Section 1. Individual interview

Istrtdat. Interview start date

Use Ask IStrtDat Modules Module Demographics_w1. Demographics module Sections

lidat. First date of interview

Development Notes

Text

First date of interview entered. Used for checks

Use Ask IlDat Modules Module Demographics_w1. *Demographics module* Sections

Section 1. Individual interview

Chknam. Confirm respondent's name

Source

BHPS

Text

I'd like to start with some questions about yourself and where you live. First, can I confirm the details already given in the opening part of the interview? Your name is [ForNam] [SurNam]?

Options

1	Name is correct
2	Name needs amending

Use

Ask ChkNam

Modules

Module Demographics_w1. *Demographics module* **Sections**

Section 1. Individual interview

Hard Check: If (ChkNam = 2) // Name needs correcting

Action return to HH Grid to amend



Source BHPS

Text And you are [sex from household grid]?

Options

1	Male
2	Female

Use Ask ChkSex Modules Module Demographics_w1. Demographics module

Sections

Section 1. Individual interview

Hard Check: If (ChkSex Different To Sex On HH Grid)

Action return to HH Grid to amend

Chkdob. Confirmed date of birth

Source

BHPS

Text

And your date of birth is [DOB from household grid]?

Options

1	Yes, correct
2	No, needs amending

Use

Ask ChkDOB **Modules** Module Demographics_w1. *Demographics module* **Sections** Section 1. *Individual interview*

Universe

If (DOB Given In Full On HHGRID) // DOB given in full on household grid

Hard Check: If (ChkDOB = 2)

Action return to HH Grid to amend

Mvever. Lived at address whole life

Source

BHPS Text

Have you personally lived at this address your whole life?

Options



Use Ask MvEver Modules Module Demographics_w1. Demographics module Sections Section 1. Individual interview



Source BHPS Text When did you personally move to this address? Interviewer Instruction RECORD MONTH AT THIS QUESTION AND YEAR AT THE NEXT

Options

-	
1	January
2	February
3	March
4	April
5	May
6	June
7	July
8	August
9	September
10	October
11	November
12	December

Use

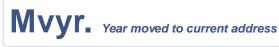
Ask MvMnth

Modules Module Demographics_w1. Demographics module Sections

Section 1. Individual interview

Universe

If (MvEver = 2) // not lived at current address whole life



Decimals Width 0 4

Source BHPS

Interviewer Instruction

PLEASE ENTER THE YEAR THIS RESPONDENT MOVED TO THE CURRENT ADDRESS

Use

Ask MvYr

Modules

Module Demographics_w1. Demographics module

Sections

Section 1. Individual interview

Universe

If (MvEver = 2) // not lived at current address whole life

Lkmove. Prefers to move house

Source

BHPS

Text

If you could choose, would you stay here in your present home or would you prefer to move somewhere else?

Options

1	Stay here
2	Prefer to move

Use Ask LkMove Modules Module Demographics_w1. Demographics module Sections Section 1. Individual interview

Xpmove. Expects to move in next year

Source

BHPS

Text

[Even though you may not want to move, do you expect you will move in the coming year] {LkMove=1} / [Do you expect you will move in the coming year]{LkMove=2}?

Options

1	Yes
2	No

Use Ask XPMove

Modules Module Demographics_w1. Demographics module Sections

Section 1. Individual interview

Jbstat. Current economic activity

Source

BHPS

Text

Which of these best describes your current employment situation? Interviewer Instruction F9 FOR HELP Showcard TBC

Options

1	Self employed
2	In paid employment (full or part-time)
3	Unemployed
4	Retired
5	On maternity leave
6	Looking after family or home
7	Full-time student
8	Long-term sick or disabled
9	On a government training scheme
10	Unpaid worker in family business
97	Doing something else

Use

Ask JbStat Modules Module Demographics_w1. Demographics module Sections Section 1. Individual interview

Soft Check: If (JBstat = 4 And (ChkSex = 1 And Age <=65) Or (Sex = Female Age <=60 And ChkSex = 2))) // respondent is retired but below the retirement age (65 for men and 60 for women)

Mistatchk. Marital status check

Source

UKHLS Text

I have your legal marital status as [MARSTAT]. Is this correct?

1	Yes
2	No

If (HHGRID.MARSTAT = 1 THRU 9) // Marital status provided in household grid



Source BHPS

Notes

MLSTAT is autofilled from HHGRID.MARSTAT if MLSTATCHK = 1 (marital status recorded in the grid is correct)

Text

What is your current legal marital status? Are you... Interviewer Instruction READ OUT F9 FOR HELP

Options

1	Single and never married or never in a legally recognised Civil Partnership
3	A Civil Partner in a legally-recognised Civil Partnership
4	Separated from Spouse
5	Divorced
6	Widowed
7	SPONTANEOUS ONLY: Separated from Civil Partner
8	SPONTANEOUS ONLY: A former Civil Partner, the Civil Partnership legally dissolved
9	SPONTANEOUS ONLY: A surviving Civil Partner (your partner having died)

Use

Ask MLSTAT

Modules

Module Demographics_w1. *Demographics module*

Sections

Section 1. Individual interview

Universe

If (HHGRID.MARSTAT = DK/REF/MIS OR MLSTATChk = 2) // Marital status not provided in household grid OR is incorrect in grid

Note

HHGRID.MARSTAT is autofilled with DEMOGRAPHICS.MLSTAT where MLSTAT is answered. This is to ensure the rest of the questionnaire is routed on the correct marital status.

Module Initial Conditions module

Use

Use Initialconditions_w1
Sections

Section 1. Individual interview



Development Notes

Use Compute Initial = from System Clock; Modules Module Initialconditions_w1. *Initial Conditions module* Sections Section 1. *Individual interview*

Ukborn. Born in UK

Source UKHLS

Text

Were you born in the UK, that is in England, Scotland, Wales or Northern Ireland?

Options

1	Yes, England
2	Yes, Scotland
3	Yes, Wales
4	Yes, Northern Ireland
5	Not born in the UK

Use

Ask Ukborn

Modules Module Initialconditions_w1. *Initial Conditions module* Sections

Section 1. Individual interview

Pibornc. Country of birth

Source

BHPS

Text

In which country were you born?

Options

•	
5	Republic of Ireland
6	France
7	Germany
8	Italy
9	Spain
10	Poland
11	Cyprus
12	Turkey
13	Australia
14	New Zealand
15	Canada
16	U.S.A
17	China/Hong Kong
18	India
19	Pakistan
20	Bangladesh
21	Sri Lanka
22	Kenya
23	Ghana
24	Nigeria
25	Uganda
26	South Africa
27	Jamaica
97	Other country

Use

Ask PLBORNC

Modules

Module Initialconditions_w1. *Initial Conditions module* **Sections**

Section 1. Individual interview

Universe

If (ukborn= 5) $/\!\!/ \operatorname{Not} \operatorname{born} \operatorname{in} \operatorname{the} UK$



Source UKHLS Interviewer Instruction PLEASE WRITE IN COUNTRY

Use Ask PLBOTH Modules Module Initialconditions_w1. Initial Conditions module Sections

Section 1. Individual interview

Universe If (ukborn= 5) // Not born in the UK And If (PLBORNC = 97) // Born in other country

Plbornuk. UK county of birth

Source UKHLS Interviewer Instruction START TYPING COUNTY NAME. USE ALT T TO SWITCH TO SEARCH FOR ANY TEXT IN COUNTY NAME. IF UNABLE TO CODE TYPE 'ZZZ'. F9 FOR HELP Text In which UK county were you born?

Use Ask PLBORNUK Modules Module Initialconditions_w1. *Initial Conditions module* Sections Section 1. *Individual interview*

Universe If (UKBORN < 5) // Born in the UK

Plbornuko. Uncoded UK county of birth

Source UKHLS Interviewer Instruction WRITE IN NAME OF OTHER COUNTY

Use Ask PLBORNUKO Modules Module Initialconditions_w1. Initial Conditions module Sections

Section 1. Individual interview

Universe If (UKBORN < 5) // Born in the UK And If (PLBORNUK = 997) // Born in other county



Decimals Width
0 4

Source BHPS Text In what year did you first come to this country to live, even if you have spent time abroad since? Interviewer Instruction F9 FOR HELP

Use Ask YR2UK4 Modules Module Initialconditions_w1. *Initial Conditions module* Sections

Citzn. Citizenship

Source

BHPS Text

Are you a UK citizen, a citizen of your country of birth or a citizen of another country? If you have citizenship of more than one country please tell me all of them. Interviewer Instruction

CITIZENSHIP MEANS YOU ARE ENTITLED TO HOLD A PASSPORT ISSUED BY THAT COUNTRY CODE ALL THAT APPLY F9 FOR HELP

Options

1	UK citizen
2	Citizen of country of birth
3	Citizen of other country

Use

Ask CITZN

Modules Module Initialconditions_w1. Initial Conditions module

Sections

Section 1. Individual interview

Universe

If (UKBORN = 5) // Not born in the UK

Citzno. Citizenship of other country

Source

UKHLS

Text What is your present citizenship? If you have dual citizenship please tell me both.

Interviewer Instruction

WRITE IN OTHER CITIZENSHIP F9 FOR HELP

Use Ask CITZNO

Modules

Module Initialconditions_w1. Initial Conditions module Sections

Sections

Section 1. Individual interview

Universe

If (UKBORN = 5) // Not born in the UK And If (CITZN = 3) // Citizen of other country

Qfhigh. Highest qualification

Source BHPS/LFS

Text

Can you tell me the highest educational or school qualification you have obtained?

Interviewer Instruction

PRIORITY FROM 1 = HIGHEST TO 15 = LOWEST CODE ONE ONLY F9 FOR HELP Showcard TBC

1	University Higher Degree (e.g. MSc, PhD)
2	First degree level qualification including foundation degrees, graduate membership of a professional Institute, PGCE
3	Diploma in higher education
4	Teaching qualification (excluding PGCE)

5	Nursing or other medical qualification not yet mentioned
6	A Level
7	Welsh Baccalaureate
8	International Baccalaureate
9	AS Level
10	Higher Grade/Advanced Higher (Scotland)
11	Certificate of sixth year studies
12	GCSE/O Level
13	CSE
14	Standard/Ordinary (O) Grade / Lower (Scotland)
15	Other school (inc. school leaving exam certificate or matriculation)
96	None of the above

Ask QFHIGH

Modules

Module Initialconditions_w1. Initial Conditions module

Sections

Section 1. Individual interview

Qualoc. UK or non-UK qualification

Source

BHPS

Text Can I just check, did you gain this qualification in the UK? Interviewer Instruction

F9 FOR HELP

Options

1	Yes
2	No

Use Ask QUALOC

Modules

Module Initialconditions_w1. Initial Conditions module

Sections

Section 1. Individual interview

Universe

If (QFHIGH = 1 | 2 | 3 | 4 | 5 | 8 | 15) // Has a University First Degree, Higher Degree, other higher academic qualification, IB, other school qualification



Source BHPS (adapted)

Scripting Notes Code 96 is exclusive

Text

And which of the following vocational or other qualifications do you have, if any? Interviewer Instruction

CODE ALL THAT APPLY

Showcard

TBC

1	Youth training certificate
2	Key Skills
3	Basic skills
4	Entry level qualifications (Wales)
5	Modern apprenticeship/trade apprenticeship
6	RSA/OCR/Clerical and commercial qualifications (e.g. typing/shorthand/book-keeping/commerce)
7	City and Guilds Certificate
8	GNVQ/GSVQ
9	NVQ/SVQ - Level 1 - 2
10	NVQ/SVQ - Level 3 - 5
11	HNC/HND
12	ONC/OND

13	BTEC/BEC/TEC/EdExcel/LQL
14	SCOTVEC, SCOTEC or SCOTBEC
15	Other vocational, technical or professional qualification
96	None of the above

Ask QFVoc

Modules

Module Initialconditions_w1. *Initial Conditions module* **Sections**

Section 1. Individual interview

School. Never went to/still at school

Source

BHPS Text How old were you when you left school? Interviewer Instruction

DO NOT INCLUDE TECHNICAL COLLEGE

Options

1	Write in age
2	Never went to school
3	Still at school

Use

Sections

Ask SCHOOL

Modules Module Initialconditions_w1. Initial Conditions module

Section 1. Individual interview

Scend. School leaving age

Decimals Width

Source BHPS Interviewer Instruction WRITE IN AGE RESPONDENT LEFT SCHOOL

Use Ask SCEND Modules Module Initialconditions_w1. *Initial Conditions module* Sections

Section 1. Individual interview

Universe If (SCHOOL = 1) //Left school

Schlloc. Place of school

Source UKHLS Text And where was your school... Interviewer Instruction READ OUT

1	England
2	Scotland
3	Wales

4	Northern Ireland
5	Or outside the UK?

Ask SchlLoc

Modules

Module Initial conditions_w1. Initial Conditions module

Sections

Section 1. Individual interview

Universe

If (HHGRID.DVAGE > 15 AND HHGRID.BIRTHY > 1981) // Aged 16 or over and born since 1981
And If (SCHOOL = 1 AND SCEND > 0) // School leaving age given

Schcode. school code

Source UKHLS Text What is/was the name of your school? Interviewer Instruction TYPE IN ANY PART OF SCHOOL NAME AND ADDRESS. TYPE IN MORE DETAIL TO NARROW DOWN THE SELECTION. IF UNABLE TO CODE TYPE ZZZ. IF ASKED WHY SCHOOL NAME IS WANTED, SEE HELP SCREEN F9 Use Ask SchCode Modules Module Initialconditions_w1. Initial Conditions module Sections Section 1. Individual interview

Universe

If (HHGRID.DVAGE > 15 AND HHGRID.BIRTHY > 1981) // Aged 16 or over and born since 1981 And If (SCHLLOC < 5 | SCHOOL = 3) // Attended school in the UK or still at school

Schok. School details correct

Source

UKHLS Text Are the details reported below correct? [SCHNAME]

Options

1 Yes 2 No

Use Ask SchOK

Modules

Module Initialconditions_w1. Initial Conditions module Sections

Section 1. Individual interview

Universe

If (HHGRID.DVAGE > 15 AND HHGRID.BIRTHY > 1981) // Aged 16 or over and born since 1981 And If (SCHLLOC < 5 | SCHOOL = 3) // Attended school in the UK or still at school And If (SCHCODE = 1-999996) // School identified

Schname. School name if not coded

Source UKHLS Text What is/was the name of your school? Interviewer Instruction TYPE IN FULL NAME AND POSTCODE. IF ASKED WHY SCHOOL NAME IS WANTED SEE HELP SCREEN F9 **Use** Ask SchName

Modules Module Initialconditions_w1. *Initial Conditions module*

Sections

Section 1. Individual interview

Universe

If (HHGRID.DVAGE > 15 AND HHGRID.BIRTHY > 1981) // Aged 16 or over and born since 1981 And If (SCHLLOC < 5 | SCHOOL = 3) // Attended school in the UK or still at school And If (SCHCODE = 999997) // School name not found using lookup file

Fenow. Still in further education

Source

BHPS

Text

And how old were you when you left college or university, or when you finished or stopped your course?

Interviewer Instruction

IF RETURNED TO COLLEGE OR UNIVERSITY AS A MATURE STUDENT AND COURSE NOT FINISHED, CODE 3

Options

1	Write in age
2	Never went to college or university
3	At college/university

Use

Ask FENOW

Modules

Module Initialconditions_w1. Initial Conditions module

Sections

Section 1. Individual interview

Universe

If (SCHOOL = 1) //Left school

Feend. Further education leaving age

Decimals Width

Source BHPS Interviewer Instruction WRITE IN AGE RESPONDENT LEFT COLLEGE/UNIVERSITY

Use Ask FEEND

Modules Module Initialconditions_w1. Initial Conditions module

Sections

Section 1. Individual interview

Universe If (SCHOOL = 1) //Left school And If (FENOW = 1) //Left college or university



Source BHPS Text Are you... Interviewer Instruction READ OUT

1	At School
2	At Sixth Form College

3	At Further Education (FE) College
4	At Higher Education (HE) College
5	or at University?

Ask EdType

Modules

Module Initialconditions_w1. Initial Conditions module

Sections

Section 1. Individual interview

Universe

If (DEMOGRAPHICS.JBSTAT = 7) // Full time student

Edasp. Highest level exam like to get b/f leave school

Source

BHPS

Text

What are the highest level exams you would like to gain before you leave school?

Options

1	GCSE/Standards/GNVQ Foundation/GNVQ Intermediate/NVQ1/NVQ2
2	AS Levels/AVCE Part
3	A Levels/Highers/NVQ3/AVCE Single/AVCE Double
97	Other qualifications

Use

Ask EdAsp

Modules

Module Initialconditions_w1. Initial Conditions module

Sections

Section 1. Individual interview

Universe

If (DEMOGRAPHICS.JBSTAT = 7) // Full time student And If (EdType = 1,2) // Currently at school or Sixth Form College

Fedlik. Likelihood of entering further education

Source

BHPS

Text

How likely is it that you will go to college or university when you finish school, even if you take a gap year between? Is it...

Interviewer Instruction

READ OUT

Options

1	Very likely
2	Fairly likely
3	Not very likely
4	Or not at all likely?
5	SPONTANEOUS Depends

Use

Ask FedLik

Modules

Module Initialconditions_w1. *Initial Conditions module* **Sections**

Section 1. Individual interview

Universe

If (DEMOGRAPHICS.JBSTAT = 7) // Full time student And If (EdType = 1,2) // Currently at school or Sixth Form College

Fednt. Reasons not going on to further education

Source BHPS Text

What is the main reason you might not go on to further full-time education?

Options

1	Having school qualification is enough
2	Have decided on a specific career
3	Want to work and earn money
4	Cost of education too high
5	Depends on grades
6	Not academic enough
7	Just don't want to go
8	Want to travel
9	Undecided about it
97	Other reason

Use

Ask FedNt

Modules

Module Initialconditions_w1. *Initial Conditions module* **Sections**

.

Section 1. Individual interview

Universe

If (DEMOGRAPHICS.JESTAT = 7) // Full time student And If (EdType = 1,2) // Currently at school or Sixth Form College And If (FedLik > 2) // Going on to further education is not very likely or not at all likely



Source BHPS Scripting Notes

Code 96 is exclusive

Text

Can you understand, speak, read or write Welsh? Interviewer Instruction CODE ALL THAT APPLY

Options

1

1	Understand spoken Welsh
2	Speak Welsh
3	Read Welsh
4	Write Welsh
96	None of the above

Use Ask Wlsh Modules Module Initialconditions_w1. Initial Conditions module Sections Section 1. Individual interview Universe If (HHGRID.Region = 2) // Address in Wales

Wishua. Welsh at home

Only Welsh

Source BHPS	
Text We are interested in how Welsh is used in different situations. Please look at the card and tell me what language you mainy speakat home?	k
Showcard TBC	
Options	

2	Mainly Welsh
3	Equal use of Welsh and English
4	Mainly English
5	Only English
6	Other/not applicable

Ask WlshUA

Modules

Module Initialconditions_w1. Initial Conditions module

Sections

Section 1. Individual interview

Universe

If (HHGRID.Region = 2) //Address in Wales And If (Wlsh = 1/2/3/4) // Can understand, speak, read or write Welsh

Wishub. Welsh at work

Source BHPS

Text

...at work?

Options

•	
1	Only Welsh
2	Mainly Welsh
3	Equal use of Welsh and English
4	Mainly English
5	Only English
6	Other/not applicable

Use

Ask WlshUB

Modules

Module Initialconditions_w1. *Initial Conditions module* **Sections**

Section 1. Individual interview

Universe

If (HHGRID.Region = 2) // Address in Wales And If (Wlsh = 1/2/3/4) // Can understand, speak, read or write Welsh

Wishuc. Welsh at school/college/uni

Source

BHPS

Text

...at school, college or university?

Options

1	Only Welsh
2	Mainly Welsh
3	Equal use of Welsh and English
4	Mainly English
5	Only English
6	Other/not applicable

Use Ask WlshUC

Modules Module Initialconditions_w1. Initial Conditions module Sections Section 1. Individual interview Universe If (HHGRID.Region = 2) // Address in Wales And If (Wlsh = 1/2/3/4) // Can understand, speak, read or write Welsh

Source

BHPS Text

...talking to relatives, friends or neighbours?

Options

1	Only Welsh
2	Mainly Welsh
3	Equal use of Welsh and English
4	Mainly English
5	Only English
6	Other/not applicable

Use

Ask WlshUD

Modules

Module Initial conditions_w1. *Initial Conditions module*

Section 1. Individual interview

Universe

```
If (HHGRID.Region = 2) // Address in Wales
And If (Wlsh = 1/2/3/4) // Can understand, speak, read or write Welsh
```

Wishue. Welsh for day to day activities

Source

BHPS

Text

...for day to day activities such as shopping or taking the bus?

Options

1	Only Welsh
2	Mainly Welsh
3	Equal use of Welsh and English
4	Mainly English
5	Only English
6	Other/not applicable

Use

Ask WlshUE

Modules

Module Initialconditions_w1. *Initial Conditions module* **Sections**

Section 1. Individual interview

Universe

If (HHGRID.Region = 2) //Address in Wales And If (Wlsh = 1/2/3/4) // Can understand, speak, read or write Welsh

Module Family Background module

Use

Use Familybackground_w1

Sections

Section 1. Individual interview



Source BHPS Text Thinking back to when you were 14 years old, was your father working at that time? Interviewer Instruction

Options

1	Father working
2	Father not working
3	Father deceased
4	Father not living with respondent so don't know

Use

Ask PAJU

Modules

Module Familybackground_w1. Family Background module

Sections

Section 1. Individual interview

Pasoc00. Father's occupation (SOC 2000), resp. aged 14

Source BHPS Text What job was your father doing at that time? Interviewer Instruction PROBE FOR JOB TITLE AND WORK DONE

Use Ask PasOc00

Modules

Module Familybackground_w1. Family Background module Sections

Section 1. Individual interview

Universe If (PAJU = 1) // Father working when respondent aged 14

Maju. Mother not working when resp. aged 14

Source BHPS

Text

And was your mother working when you were 14? Interviewer Instruction F9 FOR HELP

Options

1	Mother working
2	Mother not working
3	Mother deceased
4	Mother not living with respondent so don't know

Use

Ask MAJU

Modules

Module Familybackground_w1. Family Background module Sections

Section 1. Individual interview



Source BHPS Text What job was your mother doing at that time? Interviewer Instruction PROBE FOR JOB TITLE AND WORK DONE

Use Ask MasOc00 Modules Module Familybackground_w1. *Family Background module* Sections Section 1. *Individual interview* Universe

If (MAJU = 1) // Mother working when respondent aged 14

Pacob. Country father born in

Source

UKHLS Text

In which country was your father born?

Options

ophono		
1	England	
2	Scotland	
3	Wales	
4	Northern Ireland	
5	Republic of Ireland	
6	France	
7	Germany	
8	Italy	
9	Spain	
10	Poland	
11	Cyprus	
12	Turkey	
13	Australia	
14	New Zealand	
15	Canada	
16	U.S.A	
17	China/Hong Kong	
18	India	
19	Pakistan	
20	Bangladesh	
21	Sri Lanka	
22	Kenya	
23	Ghana	
24	Nigeria	
25	Uganda	
26	South Africa	
27	Jamaica	
97	Other country	

Use

Ask PaCOB

Modules

Module Familybackground_w1. Family Background module

Sections

Section 1. Individual interview



Source UKHLS Interviewer Instruction WRITE IN OTHER COUNTRY

Use Ask PaCOBO Modules Module Familybackground_w1. *Family Background module* Sections Section 1. *Individual interview* Universe If (PaCOB = 97) // Father born in other country

Payruk. Father lived in UK

Source

UKHLS

Text Has your father ever lived in the UK?

Options

1	Father lived in UK
2	Father never lived in UK

Use

Ask PaYrUK **Modules**

Module Familybackground_w1. Family Background module Sections

Section 1. Individual interview

Universe

If (PACOB>4) // Father not born in the UK

Payruk1. Year father moved to the UK

DecimalsWidth04

Source UKHLS Text In which year did he first move to the UK? Interviewer Instruction IF UNSURE OF YEAR GIVE APPROXIMATE YEAR

Use Ask PaYrUK1 Modules Module Familybackground_w1. *Family Background module* Sections Section 1. *Individual interview* Universe

If (PACOB>4) // Father not born in the UK And If (PaYrUK = 1) // Father has lived in UK

Macob. Country mother born in

Source

UKHLS

Text

In which country was your mother born?

1	England
2	Scotland
3	Wales
4	Northern Ireland
5	Republic of Ireland
6	France
7	Germany
8	Italy
9	Spain
10	Poland
11	Cyprus
12	Turkey
13	Australia
14	New Zealand
15	Canada
16	U.S.A

17	China/Hong Kong
18	India
19	Pakistan
20	Bangladesh
21	Sri Lanka
22	Kenya
23	Ghana
24	Nigeria
25	Uganda
26	South Africa
27	Jamaica
97	Other country

Ask MaCOB

Modules Module Familybackground_w1. Family Background module

Sections

Section 1. Individual interview

Macobo. Country mother born in (other)

Source UKHLS Interviewer Instruction WRITE IN OTHER COUNTRY

Use Ask MaCOBO

Modules Module Familybackground_w1. *Family Background module* Sections Section 1. *Individual interview* Universe If (MaCOB = 97) // Mother born in other country

Mayruk. Mother lived in UK

Source UKHLS Text Has your mother ever lived in the UK?

Options

1	Mother lived in UK
2	Mother never lived in UK

Use Ask MaYrUK

Modules Module Familybackground_w1. Family Background module Sections

Section 1. Individual interview

Universe

If (MACOB>4) // Mother not born in UK

Mayruk1. Year mother moved to the UK

Decimals Width

Source UKHLS Text In which year did she first move to the UK? Interviewer Instruction IF UNSURE OF YEAR GIVE APPROXIMATE YEAR

Use Ask MaYrUK1

Modules Module Familybackground_w1. *Family Background module*

Sections

Section 1. Individual interview

Universe

If (MACOB>4) // Mother not born in UK
And If (MaYrUK = 1) // Mother has lived in UK

Pgprob. Country father's father born in

Source

UKHLS

Text

In which country was your father's father born?

Options

options	
1	England
2	Scotland
3	Wales
4	Northern Ireland
5	Republic of Ireland
6	France
7	Germany
8	Italy
9	Spain
10	Poland
11	Cyprus
12	Turkey
13	Australia
14	New Zealand
15	Canada
16	U.S.A
17	China/Hong Kong
18	India
19	Pakistan
20	Bangladesh
21	Sri Lanka
22	Kenya
23	Ghana
24	Nigeria
25	Uganda
26	South Africa
27	Jamaica
97	Other country

Use

Ask PGprOb

Modules Module Familybackground_w1. *Family Background module* Sections

Section 1. Individual interview

Pgprobo. Country father's father born in (other)

Source UKHLS Interviewer Instruction WRITE IN OTHER COUNTRY

Use Ask PGprObO Modules Module Familybackground_w1. *Family Background module*

Pgmrob. Country father's mother born in

Source UKHLS

Text

And your father's mother, where was she born?

Options

•	
1	England
2	Scotland
3	Wales
4	Northern Ireland
5	Republic of Ireland
6	France
7	Germany
8	Italy
9	Spain
10	Poland
11	Cyprus
12	Turkey
13	Australia
14	New Zealand
15	Canada
16	U.S.A
17	China/Hong Kong
18	India
19	Pakistan
20	Bangladesh
21	Sri Lanka
22	Kenya
23	Ghana
24	Nigeria
25	Uganda
26	South Africa
27	Jamaica
97	Other country

Use

Ask PGmrOb

Modules

Module Familybackground_w1. *Family Background module* **Sections**

Section 1. Individual interview

Pgmrobo. Country father's mother born in (other)

Source UKHLS Interviewer Instruction WRITE IN OTHER COUNTRY

Use Ask PGmrObO Modules Module Familybackground_w1. *Family Background module* Sections Section 1. *Individual interview* Universe If (PGmrOb = 97) // Father's mother born in other country

Source

UKHLS

Text

And your mother's father, where was he born?

Options

1	England
2	Scotland
3	Wales
4	Northern Ireland
5	Republic of Ireland
6	France
7	Germany
8	Italy
9	Spain
10	Poland
11	Cyprus
12	Turkey
13	Australia
14	New Zealand
15	Canada
16	U.S.A
17	China/Hong Kong
18	India
19	Pakistan
20	Bangladesh
21	Sri Lanka
22	Kenya
23	Ghana
24	Nigeria
25	Uganda
26	South Africa
27	Jamaica
97	Other country

Use

Ask MGprOb

Modules Module Familybackground_w1. *Family Background module* Sections Section 1. *Individual interview*

Mgprobo. Country mother's father born in (other)

Source UKHLS Interviewer Instruction WRITE IN OTHER COUNTRY

Use Ask MGprObO Modules Module Familybackground_w1. *Family Background module* Sections Section 1. *Individual interview* Universe If (MGprOb = 97) // Mother's father born in other country

Mgmrob. Country mother's mother born in

Source UKHLS

Text And your mother's mother, where was she born?

Options

•••••••	
1	England
2	Scotland
3	Wales
4	Northern Ireland
5	Republic of Ireland
6	France
7	Germany
8	Italy
9	Spain
10	Poland
11	Cyprus
12	Turkey
13	Australia
14	New Zealand
15	Canada
16	U.S.A
17	China/Hong Kong
18	India
19	Pakistan
20	Bangladesh
21	Sri Lanka
22	Kenya
23	Ghana
24	Nigeria
25	Uganda
26	South Africa
27	Jamaica
97	Other country

Use

Ask MGmrOb

Modules Module Familybackground_w1. Family Background module

Sections

Section 1. Individual interview

Mgmrobo. Country mother's mother born in (other)

Source UKHLS Interviewer Instruction WRITE IN OTHER COUNTRY

Use Ask MGmrObO Modules Module Familybackground_w1. Family Background module Sections Section 1. Individual interview Universe If (MGmrOb = 97) // Mother's mother born in other country



Source BHPS Notes

This question was only asked in sample months JA1 to JU1 (January to June 2009)

Text

TBC

Thinking first about your father's educational qualifications, which of these best describes the type of qualifications your father gained? **Showcard**

1	He did not go to school at all	
2	He left school with no qualifications or certificates	
3	He left school with some qualifications or certificates	
4	He gained further qualifications or certificates after leaving school (e.g. an apprenticeship, nursing or teaching qualification, City and Guilds certificates)	
5	He gained a university degree or higher degree	
97	Other	
98 Don't know		

Ask PAEDQF

Modules

Module Familybackground_w1. Family Background module

Sections

Section 1. Individual interview

Universe

If (month = 1,2,3,4,5,6) // Sample month is January 2009 to June 2009

Maedqf. Mother's educational qualifications

Source

BHPS

Notes

This question was only asked in sample months JA1 to JU1 (January to June 2009)

Text And your mother? Which of these best describes the type of qualifications your mother gained?

Showcard

TBC

Options

1	1 She did not go to school at all 2 She left school with no qualifications or certificates	
2		
3	She left school with some qualifications or certificates	
4	She gained further qualifications or certificates after leaving school (e.g. an apprenticeship, nursing or teaching qualification, City and Guilds certificates) She gained a university degree or higher degree Other	
5		
97		
98	Don't know	

Use

Ask MAEDQF

Modules

Module Familybackground_w1. Family Background module

Sections

Section 1. Individual interview

Universe

If (month = 1,2,3,4,5,6) // Sample month is January 2009 to June 2009



Source

BHPS

Text

Did you live with both your biological mother and biological father from the time you were born until you were 16?

Options

1	Yes
2	No

Use Ask LvAg16 Modules Module Familybackground_w1. *Family Background module* Sections Section 1. *Individual interview*

Soft Check: If (LvAg16 = 1 AND (PAJU = 3,4 | MAJU = 3,4)) // Lived with both biological parents at 16, but not living with at least one currently

Age stopped living with both biological parents



Source BHPS Text How old were you when you stopped living with both your biological parents? Interviewer Instruction ENTER AGE

Use

Ask AgeLH Modules

Module Samilybackground_w1. Family Background module Sections
Section 1. Individual interview

Universe

If (LvAg16 = 2) // Did not live with both biological parents until 16



Source

BHPS

Text

Please look at this card and tell me the number that describes who you were living with when you were aged 14?

Interviewer Instruction

STEPFATHER/STEPMOTHER INCLUDES COHABITING PARTNERS OF NATURAL PARENT

Showcard

TBC

Options

1	Biological mother and father
2	Adoptive mother and father
3	Mother and stepfather
4	Father and stepmother
5	Mother/no father figure
6	Father/no mother figure
7	In Local Authority care/foster home
97	Other

Use

Ask LvAg14

Modules

Module Familybackground_w1. *Family Background module*Sections

Section 1. Individual interview

Universe

If (LvAg16 = 2) // Did not live with both biological parents until 16



Source

BHPS

Text

Why were you not living with both your own parents when you were aged 14?

1	Parents never married or lived together
2	One or both parents died
3	Parents separated or divorced
97	Other

 Modules

 Module Familybackground_w1. Family Background module

 Sections

 Section 1. Individual interview

 Universe

 If (LvAg14 > 1) // Not living with biological mother and father at age 14

Module Ethnicity and National Identity module

Use

Use Ethnicityandnationalidentity_w1

Sections

Section 1. Individual interview

Ethnicts. Time at start of ethnic and national identity module

Development Notes

Use Compute Ethnicts = from System Clock; Modules Module Ethnicityandnationalidentity_w1. Ethnicity and National Identity module Sections Section 1. Individual interview

Natid. National identity

Source UKHLS

Text

Looking at this card, what do you consider your national identity to be? You may choose as many or as few as apply.

Interviewer Instruction CODE ALL THAT APPLY F9 FOR HELP Showcard

TBC

Options

English
Welsh
Scottish
Northern Irish
British
lrish
Other

Use

Ask NatID

Modules

Module Ethnicityandnationalidentity_w1. Ethnicity and National Identity module

Sections

Section 1. Individual interview



Source UKHLS Text What other national identity is that? Interviewer Instruction WRITE IN If (NatID = 97) // Other national identity

Racel. Ethnic group

Source

As per Census 2011 test version **Text** What is your ethnic group? **Interviewer Instruction** CODE ONE ONLY F9 FOR HELP **Showcard** TBC

Options

1	British/English/Scottish/Welsh/Northern Irish
2	lrish
3	Gypsy or Irish Traveller
4	Any other White background
5	White and Black Caribbean
6	White and Black African
7	White and Asian
8	Any other mixed background
9	Indian
10	Pakistani
11	Bangladeshi
12	Chinese
13	Any other Asian background
14	Caribbean
15	African
16	Any other Black background
17	Arab
97	Any other ethnic group

Use

Ask RACEL

Modules

Module Ethnicityandnationalidentity_w1. Ethnicity and National Identity module

Sections

Section 1. Individual interview

Racelo. Other ethnic group (write in)

Source As per Census 2011 test version Text What other ethnic group is that? Interviewer Instruction WRITE IN Use

Ask RACELO

Modules Module Ethnicityandnationalidentity_w1. *Ethnicity and National Identity module* Sections Section 1. *Individual interview* Universe If (RACEL = 04, 08, 13, 16, 97) // Any 'other' ethnic group

Source

UKHLS

Text

Which of these ethnic groups does your father come from? Showcard

TBC

Options

1	White - British/English/Scottish/Welsh/Northern Irish
•	e e e e e e e e e e e e e e e e e e e
2	Irish
3	Gypsy or Irish Traveller
4	European, other than British
5	Other white group
6	Indian
7	Pakistani
8	Bangladeshi
9	Sri Lankan
10	Chinese
11	Turkish
12	Middle Eastern or Iranian
13	Caribbean
14	North African
15	Black African
16	African Asian
97	Other ethnic group

Use

Ask PAID

Modules

Module Ethnicityandnationalidentity_w1. Ethnicity and National Identity module

Sections

Section 1. Individual interview

Spaid. Strength of identification with father's ethnicity

Decimals Width

Source

Text

On a scale of 0 to 10 where 0 means 'not at all important' and 10 means 'extremely important', how important is being [PAID] {PAID = 2,6,7,8,9,10,11,12,13,14,15, 16} / [your father's ethnic group] {PAID = 1,3,4,5,97} to you? Interviewer Instruction ENTER NUMBER FROM 0 TO 10

Use

Ask SPAID

Modules Module Ethnicityandnationalidentity_w1. *Ethnicity and National Identity module*

Sections

Section 1. Individual interview

Universe

If (RACEL <> 1 AND PAID <> DK / REF) // Ethnic group is not White British and father's ethnic group is provided

Maid. Mother's ethnic group

Source UKHLS Text And which of these ethnic groups does your mother come from? Showcard TBC

Options

1	White - British/English/Scottish/Welsh/Northern Irish
2	lrish
3	Gypsy or Irish Traveller
4	European, other than British
5	Other white group
6	Indian
7	Pakistani
8	Bangladeshi
9	Sri Lankan
10	Chinese
11	Turkish
12	Middle Eastern or Iranian
13	Caribbean
14	North African
15	Black African
16	African Asian
97	Other ethnic group

Use Ask MAID

Modules

Module Ethnicityandnationalidentity_w1. Ethnicity and National Identity module

Sections

Section 1. Individual interview

Smaid. Strength of identification with mother's ethnicity



Source UKHLS

Text

On a scale of 0 to 10 where 0 means 'not at all important' and 10 means 'extremely important', how important is being [MAID] {MAID = 2,6,7,8,9,10,11,12,13,14,15,16} / [your mother's ethnic group] {MAID = 1,3,4,5,97} to you?

Interviewer Instruction ENTER NUMBER FROM 0 TO 10

Use

Ask SMAID

Modules Module Ethnicityandnationalidentity_w1. *Ethnicity and National Identity module*

Sections

Section 1. Individual interview

Universe

If (RACEL > 1 & PAID <> MAID & MAID <> DK/REF/MIS) // Ethnic group is not White British and father's ethnic group is not the same as mother's ethnic group and mother's ethnic group is provided





Source

UKHLS

Text

Most people who live in the UK may think of themselves as being British in some way. On a scale of 0 to 10 where 0 means 'not at all important' and 10 means 'extremely important', how important is being British to you?

Interviewer Instruction

ENTER NUMBER FROM 0 TO 10

ENTER 11 IF RESPONDENT DOES NOT CONSIDER THEMSELVES TO BE BRITISH (SPONTANEOUS)

Showcard

TBC

Use

Ask BRITID

Module Ethnicityandnationalidentity_w1. Ethnicity and National Identity module

Sections

Section 1. Individual interview

Universe

If (HHGRID.region = 1/2/3) //Lives in England, Wales or Scotland

And If ((month = 1 Thru 6) OR ((Month = 7 Thru 24) & (HHGRID.EMBoost = 1 | HHGRID.GPCompare = 1 | (HHGRID.LDA = 1 & RACEL > 4 & RACEL < 98)))) // Sample month is Jan 09 to June 09 OR Sample month is July 09 to Dec 10 and respondent is part of EMBoost sample, GP Comparison sample, or LDA sample and ethnic group is not White

Module Language module

Use

Use Language_w1

Sections

Section 1. Individual interview

Englang. English is first language

Source UKHLS

Text

Is English your first language?

Options

1	Yes
2	No

Use Ask Englang Modules Module Language_w1. Language module Sections

Section 1. Individual interview

Engspk. Difficulty speaking day to day English

Source

UKHLS

Text

Do you have any difficulty speaking English to people for day to day activities such as shopping or taking the bus?

Options

1	Yes
2	No

Use Ask EngSpk Modules Module Language_w1. Language module Sections Section 1. Individual interview Universe

If (EngLang = 2) // English is not first language

Spkdif. Degree of difficulty speaking day-to-day English

Source UKHLS

Text

How difficult do you find speaking English for day to day activities?

Options

1	A little difficult
2	Fairly difficult
3	Very difficult
4	Cannot speak English at all

Use

Ask SpkDif

Modules

Module Language_w1. Language module Sections

Section 1. Individual interview Universe

If (EngLang = 2) // English is not first language And If (EngSpk = 1) // Has difficulty speaking English



Source

UKHLS

Text

And do you have any difficulty speaking English on the telephone?

Options

1	Yes
2	No

Use Ask EngTel Modules Module Language_w1. Language module Sections Section 1. Individual interview Universe

If (EngLang = 2) // English is not first language And If (EngSpk = 1) // Has difficulty speaking English And If (EngLang = 2 AND SpkDif = 1/2/3) // English is not first language and speaking day-to-day English is a little difficult, fairly difficult or very difficult

Teldif. Degree of difficulty speaking English on phone

Source

UKHLS

Text

How difficult do you find speaking English on the telephone?

Options

1	A little difficult
2	Fairly difficult
3	Very difficult

Use

Ask TelDif Modules Module Language_w1. Language module Sections Section 1. Individual interview

Universe

If (EngLang = 2) // English is not first language And If (EngSpk = 1) // Has difficulty speaking English And If (EngLang = 2 AND SpkDif = 1/2/3) // English is not first language and speaking day-to-day English is a little difficult, fairly difficult or very difficult And If (EngTel = 1) // Has difficulty speaking English on the telephone

Engread. Difficulty reading English

Source

UKHLS

Text

Do you have any difficulty reading formal letters or documents written in English?

Options

1	Yes
2	No

Use Ask EngRead Modules Module Language_w1. Language module Sections Section 1. Individual interview Universe

If (Englang = 2) // English is not first language

Readdif. Degree of difficulty reading English

Source

UKHLS

Text

How difficult do you find reading formal letters or documents written in English?

Options

1	A little difficult
2	Fairly difficult
3	Very difficult
4	Cannot read English at all

Use

Ask ReadDif **Modules** Module Language_w1. Language module **Sections** Section 1. Individual interview

Universe

If (Englang = 2) // English is not first language And If (EngRead = 1) // Has difficulty reading English

Engform. Difficulty completing forms in English

Source

UKHLS

Text

And do you have any difficulty filling in official forms in English?

Options

1	Yes
2	No

Use Ask EngForm

Modules Module Language_w1. Language module

Sections

Section 1. Individual interview

Universe

If (Englang = 2) // English is not first language And If (EngRead = 1) // Has difficulty reading English And If (EngLang = 2 AND ReadDif = 1/2/3) // English is not first language and reading English is a little difficult, fairly difficult or very difficult

Source

UKHLS

Text

How difficult do you find filling in official forms in English?

Options

1	A little difficult
2	Fairly difficult
3	Very difficult

Use Ask FormDif

Modules Module Language_w1. Language module Sections

Section 1. Individual interview

Universe

If (Englang = 2) // English is not first language And If (EngRead = 1) // Has difficulty reading English And If (EngLang = 2) AND ReadDif = 1/2/3 // English is not first language and reading English is a little difficult, fairly difficult or very difficult And If (EngForm = 1) // Has difficulty completing official forms in English

Module Religion module

Use Religion_w1 Sections

Section 1. Individual interview

Religion. Time at start of religion module

Development Notes

Use Compute RELIGION = from System Clock; Modules Module Religion_w1. *Religion module* Sections Section 1. *Individual interview*



Source BHPS (adapted) Text Do you regard yourself as belonging to any particular religion?

Options

1	Yes
2	No

Use Ask OPRLG Modules Module Religion_w1. *Religion module* Sections Section 1. *Individual interview*

Oprig0ni. Religion brought up in: NI

Source

NISRA/CSU Text

Which religion were you brought up in?

Options

1	Catholic
2	Presbyterian
3	Church of Ireland
4	Methodist
5	Baptist
6	Free Presbyterian
7	Brethren
8	Protestant - not specified
9	Other Christian
10	Buddhist
11	Hindu
12	Jewish
13	Muslim
14	Sikh
96	No religion
97	Any other religion

Use

Ask OPRLGONI

Modules

Module Religion_w1. Religion module

Sections

Section 1. Individual interview

Universe

If (HHGRID.region = 4 AND OPRLG = 2) // In NI and does not belong to a religion

Nirel. Religion: NI

Source

Adapted from NI harmonised question

Text

What is your religion, even if you are not practising? Interviewer Instruction CODE ONE ONLY

Options

1	Catholic
2	Presbyterian
3	Church of Ireland
4	Methodist
5	Baptist
6	Free Presbyterian
7	Brethren
8	Protestant - not specified
9	Other Christian
10	Buddhist
11	Hindu
12	Jewish
13	Muslim
14	Sikh
97	Any other religion

Use Ask NIRel Modules Module Religion_w1. *Religion module* Sections Section 1. *Individual interview* Universe

Nireloth. Religion (other): NI

Source NI harmonised question Text Please describe this other religion Interviewer Instruction WRITE IN

Use Ask NIRelOth Modules Module Religion_w1. *Religion module* Sections

Section 1. Individual interview

Universe

If (HHGRID.region = 4 AND OPRLG = 1) // In NI and does belong to a religion And If (NIRel = 97) // Other religion (NI)



Source

NI harmonised question

Text

Do you consider that you are actively practising your religion?

Options

1	Yes
2	No

Use Ask NIAct Modules Module Religion_w1. *Religion module* Sections Section 1. *Individual interview*

Universe

If (HHGRID.region = 4 AND (OPRLG = 1 | OPRLGONI = 1-14,97)) // In NI and belongs to a religion or was brought up in a religion



Source

UKHLS

Text

Which religion were you brought up in?

Options

1	No religion
2	Church of England/Anglican
3	Roman Catholic
4	Church of Scotland
5	Free Church or Free Presbyterian Church of Scotland
6	Episcopalian
7	Methodist
8	Baptist
9	Congregational/United Reform/URC
10	Other Christian
11	Christian (no denomination specified)
12	Muslim/Islam
13	Hindu
14	Jewish
15	Sikh

16	Buddhist
97	Other

Use

Ask OPRLG0

Modules Module Religion_w1. *Religion module*

Sections

Section 1. Individual interview

Universe

If (HHGRID.region = 1,2,3 AND OPRLG = 2) // In E/S/W and does not belong to a religion

Oprig1. Religion: E/S/W

Source

BHPS (adapted)

Text

Which religion do you regard yourself as belonging to?

Options

2	Church of England/Anglican
3	Roman Catholic
4	Church of Scotland
5	Free Church or Free Presbyterian Church of Scotland
6	Episcopalian
7	Methodist
8	Baptist
9	Congregational/United Reform/URC
10	Other Christian
11	Christian (no denomination specified)
12	Muslim/Islam
13	Hindu
14	Jewish
15	Sikh
16	Buddhist
97	Other

Use

Ask OPRLG1

Modules Module Religion_w1. *Religion module* Sections

Section 1. Individual interview

Universe

If (HHGRID.region = 1,2,3 AND OPRLG = 1) // In E/S/W and does belong to a religion

Oprig2. Attendance at religious services

Source BHPS Text How often, if at all, do you attend religious services or meetings? Interviewer Instruction PROBE AS NECESSARY

Options

1	Once a week or more
2	Less often but at least once a month
3	Less often but at least once a year
4	Never or practically never
5	Only at weddings, funerals etc.

Use Ask OPRLG2 Modules Module Religion_w1. *Religion module* Sections

Oprig3. Religion makes a difference to life

Source

BHPS

Text

How much difference would you say religious beliefs make to your life? Would you say they make...

Interviewer Instruction READ OUT

Options

1	A great difference
2	Some difference
3	A little difference
4	Or no difference?

Use Ask OPRLG3 Modules Module Religion_w1. *Religion module* Sections Section 1. *Individual interview*

Module Migration History module

Use

Use Migrationhistory_w1

Sections

Section 1. Individual interview

Migration. *Time at start of migration history module*

Development Notes

Use Compute MIGRATION = from System Clock; Modules Module Migrationhistory_w1. *Migration History module* Sections Section 1. *Individual interview*

Mabroad. Has lived abroad

Source UKHLS

Text

Next we have a few questions about where you have lived in your lifetime Have you lived in any countries other than the UK for a year or more?

Options

1	Yes
2	No

Use Ask MAbroad Modules Module Migrationhistory_w1. *Migration History module*

Sections

Section 1. Individual interview

Universe

If ((HHGRID.EMBoost = 1 | HHGRID.GPCompare = 1 | (HHGRID.LDA = 1 & (ETHNICITYANDNATIONALIDENTITY.RACEL > 4 & ETHNICITYANDNATIONALIDENTITY.RACEL < 98))) // EM boost or general population comparison sample or in low density EM area and any

Mnabroad. Number of other countries lived in

```
Decimals Width
```

Source UKHLS Text How many other countries have you lived in? Interviewer Instruction ENTER NUMBER

Use Ask MNAbroad Modules Module Migrationhistory_w1. *Migration History module* Sections

Section 1. Individual interview

Universe

```
If ((HHGRID.EMBoost = 1 | HHGRID.GPCompare = 1 | (HHGRID.LDA = 1 & (ETHNICITYANDNATIONALIDENTITY.RACEL > 4 & ETHNICITYANDNATIONALIDENTITY.RACEL < 98))) // EM boost or general population comparison sample or in low density EM area and any non-white background
```

And If (INITIALCONDITIONS.UKBORN = 1, 2, 3, 4) // Born in the UK And If (MAbroad = 1) // Has lived in a country other than the UK

Countryno. Country number

Decimals Width

Data Release Data from this question will not be released. Data Release Notes

Data collected for internal use only.

Use

Compute Countryno = cno; Modules

Module Migrationhistory_w1. Migration History module

Sections

Section 1. Individual interview

In Loops

'.oop for cno = 1, Mnabroad // loop to ask about each country previously lived in

Universe

If ((HHGRID.EMBoost = 1 | HHGRID.GPCompare = 1 | (HHGRID.LDA = 1 & (ETHNICITYANDNATIONALIDENTITY.RACEL > 4 & ETHNICITYANDNATIONALIDENTITY.RACEL < 98))) // EM boost or general population comparison sample or in low density EM area and any non-white background

And If (INITIALCONDITIONS.UKBORN = 1,2,3,4) // Born in the UK And If (MAbroad = 1) // Has lived in a country other than the UK

Mabroadc. Where lived abroad

Source

UKHLS

Text

Which was the [[first/second/third/fourth/fifth]] other country lived in? Interviewer Instruction

START TYPING COUNTRY NAME

USE ALT T TO SWITCH TO SEARCH FOR ANY TEXT IN COUNTRY NAME IF UNABLE TO CODE TYPE 'ZZZ'

Use Ask MAbroadC

Modules Module Migrationhistory_w1. *Migration History module* Sections Section 1. Individual interview

In Loops

'.oop for cno = 1, Mnabroad // loop to ask about each country previously lived in

Universe

If ((HHGRID.EMBoost = 1 | HHGRID.GPCompare = 1 | (HHGRID.LDA = 1 & (ETHNICITYANDNATIONALIDENTITY.RACEL > 4
& ETHNICITYANDNATIONALIDENTITY.RACEL < 98))) // EM boost or general population comparison sample or in low density EM area and any
non-white background
And If (INITIALCONDITIONS.UKBORN = 1,2,3,4) // Born in the UK
And If (MAbroad = 1) // Has lived in a country other than the UK</pre>

Hard Check: If (Current Value Of MAbroadC Is The Same As The Previous) // Respondent says has previously lived in the same country twice in succession

Mabroadco. Where lived abroad: other

Source UKHLS Interviewer Instruction PLEASE WRITE IN COUNTRY NAME

Ask MAbroadCO Modules Module Migrationhistory_w1. Migration History module Sections Section 1. Individual interview In Loops '.oop for cno = 1,Mnabroad // loop to ask about each country previously lived in Universe If ((HHGRID.EMBoost = 1 | HHGRID.GPCompare = 1 | (HHGRID.LDA = 1 & (ETHNICITYANDNATIONALIDENTITY.RACEL > 4 & ETHNICITYANDNATIONALIDENTITY.RACEL < 98))) // EM boost or general population comparison sample or in low density EM area and any non-white background And If (INITIALCONDITIONS.UKBORN = 1,2,3,4) // Born in the UK And If (MAbroad = 1) // Has lived in a country other than the UK And If (MAbroadC = 997) // Lived in country not on list

END LOOP

Use

Mindirect. Moves directly from country of birth

Source

UKHLS

Text

Next we have a few questions about when you came to live in the UK. When you came to the UK to live, did you come directly from your country of birth or did you live in another country or countries before living here?

Interviewer Instruction F9 FOR HELP

Options

1	Direct from birth country
2	From other country

Use

Ask MIndirect

Modules

Module Migrationhistory_w1. *Migration History module* **Sections**

Section 1. Individual interview

Universe

If ((HHGRID.EMBoost = 1 | HHGRID.GPCompare = 1 | (HHGRID.LDA = 1 & (ETHNICITYANDNATIONALIDENTITY.RACEL > 4 & ETHNICITYANDNATIONALIDENTITY.RACEL < 98))) // EM boost or general population comparison sample or in low density EM area and any non-white background

And If (INITIALCONDITIONS.UKBORN = 5) // Born outside the UK

Mnotherc. Number of countries lived in



Source UKHLS

Tavt

Text

Other than your country of birth, how many other countries did you live in before living here?

Interviewer Instruction

ENTER NUMBER

Use

Ask MNOtherC

Modules

Module Migrationhistory_w1. Migration History module

Sections

Section 1. Individual interview

Universe

If ((HHGRID.EMBoost = 1 | HHGRID.GPCompare = 1 | (HHGRID.LDA = 1 & (ETHNICITYANDNATIONALIDENTITY.RACEL > 4 & ETHNICITYANDNATIONALIDENTITY.RACEL < 98))) // EM boost or general population comparison sample or in low density EM area and any non-white background

And If (INITIALCONDITIONS.UKBORN = 5) // Born outside the UK And If (MIndirect = 2) // Moved to UK from a country other than birth country

Countryno1. Country number

Decimals Width

Variable Name For Output Data

Countryno

Data Release Data from this question will not be released. Data Release Notes

Data collected for internal use only.

Use

Compute Countryno1 = cno;

Modules Module Migrationhistory_w1. *Migration History module*

Sections

Section 1. Individual interview

In Loops

'.oop for cno = 1, MNOtherC // loop to ask about countries other than UK lived in other than country of birth

Universe

If ((HHGRID.EMBoost = 1 | HHGRID.GPCompare = 1 | (HHGRID.LDA = 1 & (ETHNICITYANDNATIONALIDENTITY.RACEL > 4 & ETHNICITYANDNATIONALIDENTITY.RACEL < 98))) // EM boost or general population comparison sample or in low density EM area and any non-white background

And If (INITIALCONDITIONS.UKBORN = 5) // Born outside the UK

And If (MIndirect = 2) // Moved to UK from a country other than birth country

Mindirectc. Country lived in before coming to UK

Source UKHLS Text Which was the [[first/second/third/fourth/fifth]] country you lived in after you left your country of birth? Interviewer Instruction START TYPING COUNTRY NAME USE ALT T TO SWITCH TO SEARCH FOR ANY TEXT IN COUNTRY NAME IF UNABLE TO CODE TYPE 'ZZZ'

Use

Ask MIndirectC

Modules

Module Migrationhistory_w1. *Migration History module* **Sections**

Section 1. Individual interview

In Loops

.oop for cno = 1, MNOtherC // loop to ask about countries other than UK lived in other than country of birth

Universe

If ((HHGRID.EMBoost = 1 | HHGRID.GPCompare = 1 | (HHGRID.LDA = 1 & (ETHNICITYANDNATIONALIDENTITY.RACEL > 4 & ETHNICITYANDNATIONALIDENTITY.RACEL < 98))) // EM boost or general population comparison sample or in low density EM area and any non-white background

Hard Check: If (Current Value Of MIndirectC Is The Same As The Previous) // Respondent says moved to the same country from the UK twice in succession

Source

Interviewer Instruction PLEASE WRITE IN COUNTRY NAME

Use

Ask MIndirectCO

Modules

Module Migrationhistory_w1. Migration History module

Sections

Section 1. Individual interview

In Loops

'.oop for cno = 1, MNOtherC // loop to ask about countries other than UK lived in other than country of birth

Universe

If ((HHGRID.EMBoost = 1 | HHGRID.GPCompare = 1 | (HHGRID.LDA = 1 & (ETHNICITYANDNATIONALIDENTITY.RACEL > 4 & ETHNICITYANDNATIONALIDENTITY.RACEL < 98))) // EM boost or general population comparison sample or in low density EM area and any non-white background And If (INITIALCONDITIONS.UKBORN = 5) // Born outside the UK

And If (MIndirect = 2) // Moved to UK from a country other than birth country

And If (MIndirectC = 997) // Moved to UK from country not on list

```
END LOOP
```

Mreturned. Ever returned to country of birth to live

Source

UKHLS Text

Since you first came to the UK to live, have you returned to your country of birth to live for a year or more?

Options



Use

Ask MReturned

Modules

Module Migrationhistory_w1. *Migration History module* **Sections**

•••••

Section 1. Individual interview

Universe

If ((HHGRID.EMBoost = 1 | HHGRID.GPCompare = 1 | (HHGRID.LDA = 1 & (ETHNICITYANDNATIONALIDENTITY.RACEL > 4 & ETHNICITYANDNATIONALIDENTITY.RACEL < 98))) // EM boost or general population comparison sample or in low density EM area and any non-white background

And If (INITIALCONDITIONS.UKBORN = 5) // Born outside the UK



Source

UKHLS

Text

Since coming to the UK have you lived in any countries other than the UK or your country of birth for a year or more?

Options

1	Yes
2	No

Modules Module Migrationhistory_w1. *Migration History module* Sections

Section 1. Individual interview

Universe

If ((HHGRID.EMBoost = 1 | HHGRID.GPCompare = 1 | (HHGRID.LDA = 1 & (ETHNICITYANDNATIONALIDENTITY.RACEL > 4 & ETHNICITYANDNATIONALIDENTITY.RACEL < 98))) // EM boost or general population comparison sample or in low density EM area and any non-white background

And If (INITIALCONDITIONS.UKBORN = 5) // Born outside the UK



UKHLS

Text

How many other countries have you lived in since coming to the UK? Interviewer Instruction

ENTER NUMBER

Use

Ask MNLived

Modules

Module Migrationhistory_w1. *Migration History module*

Section 1. Individual interview

Universe

If ((HHGRID.EMBoost = 1 | HHGRID.GPCompare = 1 | (HHGRID.LDA = 1 & (ETHNICITYANDNATIONALIDENTITY.RACEL > 4 & ETHNICITYANDNATIONALIDENTITY.RACEL < 98))) // EM boost or general population comparison sample or in low density EM area and any non-white background

And If (INITIALCONDITIONS.UKBORN = 5) // Born outside the UK And If (MLived = 1) // Lived in any countries other than UK since moving to the UK

Countryno2. Country number

Decimals Width

Variable Name For Output Data Countryno Data Release Data from this question will not be released. Data Release Notes

Data collected for internal use only.

Use

Compute Countryno2 = cno;

Modules Module Migrationhistory_w1. *Migration History module* Sections

Section 1. Individual interview

In Loops

'.oop for cno = 1,mnlived // loop to ask about countries lived in since coming to the UK

Universe

If ((HHGRID.EMBoost = 1 | HHGRID.GPCompare = 1 | (HHGRID.LDA = 1 & (ETHNICITYANDNATIONALIDENTITY.RACEL > 4 & ETHNICITYANDNATIONALIDENTITY.RACEL < 98))) // EM boost or general population comparison sample or in low density EM area and any non-white background And If (INITIALCONDITIONS.UKBORN = 5) // Born outside the UK

And If (MLived = 1) //Lived in any countries other than UK since moving to the UK

Mivedc. Countries lived in since moving to UK

Interviewer Instruction START TYPING COUNTRY NAME USE ALT T TO SWITCH TO SEARCH FOR ANY TEXT IN COUNTRY NAME IF UNABLE TO CODE TYPE 'ZZZ'

Use

Ask MLivedC

Modules

Module Migrationhistory_w1. Migration History module

Sections

Section 1. Individual interview

In Loops

'.oop for cno = 1,mnlived // loop to ask about countries lived in since coming to the UK

Universe

If ((HHGRID.EMBoost = 1 | HHGRID.GPCompare = 1 | (HHGRID.LDA = 1 & (ETHNICITYANDNATIONALIDENTITY.RACEL > 4
& ETHNICITYANDNATIONALIDENTITY.RACEL < 98))) // EM boost or general population comparison sample or in low density EM area and any
non-white background
And If (INITIALCONDITIONS.UKBORN = 5) // Born outside the UK</pre>

And If (MLived = 1) //Lived in any countries other than UK since moving to the UK

Hard Check: If (Current Value Of MLivedC Is The Same As The Previous) // Respondent says has lived abroad in the same country twice in succession

Mivedco. Countries lived in since moving to UK: other

Source UKHLS Interviewer Instruction PLEASE WRITE IN COUNTRY NAME

Use

Ask MLivedCO

Modules Module Migrationhistory_w1. *Migration History module*

Sections

Section 1. Individual interview

In Loops

'.oop for cno = 1,mnlived // loop to ask about countries lived in since coming to the UK

Universe

If ((HHGRID.EMBoost = 1 | HHGRID.GPCompare = 1 | (HHGRID.LDA = 1 & (ETHNICITYANDNATIONALIDENTITY.RACEL > 4 & ETHNICITYANDNATIONALIDENTITY.RACEL < 98))) // EM boost or general population comparison sample or in low density EM area and any non-white background

And If (INITIALCONDITIONS.UKBORN = 5) // Born outside the UK

And If (MLived = 1) //Lived in any countries other than UK since moving to the UK

And If (MLivedC = 997) //Lived in country not on list

END LOOP

Moveage. Age respondent moved to UK



Use

Compute MoveAge = age Respondent Moved To The UK;

Modules Module Migrationhistory_w1. *Migration History module*

Sections

Section 1. Individual interview

Universe

If ((HHGRID.EMBoost = 1 | HHGRID.GPCompare = 1 | (HHGRID.LDA = 1 & (ETHNICITYANDNATIONALIDENTITY.RACEL > 4 & ETHNICITYANDNATIONALIDENTITY.RACEL < 98))) // EM boost or general population comparison sample or in low density EM area and any non-white background And If (INITIALCONDITIONS.UKBORN = 5) // Born outside the UK

And II (INITIALCONDITIONS.UKBORN = 5) // Born Outside the U And If (HHGRID.Birth <> MIS) // date of birth provided

Mnmoves. Number of moves to a new address

Decimals Width

Source UKHLS

Text

Roughly how many times have you moved to a new address since you [were aged 14] {UKBORN = 1,2,3,4 | UKBORN = 5 & MoveAge = less than or equal to 14} / [came to the UK to live] {UKBORN = 5 & MoveAge = greater than 14}, either on your own or with family?

Interviewer Instruction

DO NOT COUNT UNIVERSITY STUDENTS RETURNING TO THE FAMILY HOME FOR SCHOOL BREAKS OR HOLIDAYS BUT DO COUNT ALL ADDRESS CHANGES WHILE A STUDENT AT UNIVERSITY. DO NOT COUNT THE FIRST MOVE TO THE UK FROM ABROAD.

ENTER NUMBER, ENTER 0 TIMES AS 0, RESPONDENT'S BEST ESTIMATE IS ACCEPTABLE

Use

Ask MNMoves

Modules

Module Migrationhistory_w1. *Migration History module*

Sections

Section 1. Individual interview

Universe

If ((HHGRID.EMBoost = 1 | HHGRID.GPCompare = 1 | (HHGRID.LDA = 1 & (ETHNICITYANDNATIONALIDENTITY.RACEL > 4 & ETHNICITYANDNATIONALIDENTITY.RACEL < 98))) // EM boost or general population comparison sample or in low density EM area and any non-white background

Mivedist. Current home: distance from first home/age 14

Source

UKHLS

Text

How far do you now live from where you were living when you [were aged 14] {UKBORN = 1,2,3,4 | UKBORN = 5 & MoveAge less than or equal to 14} / [came to the UK to live] {UKBORN = 5 & MoveAge greater than 14}?

Interviewer Instruction

F9 FOR HELP

Showcard

TBC

Options

1	Less than 2 miles
2	Between 2 and 5 miles
3	Between 5 and 20 miles
4	Between 20 and 50 miles
5	Between 50 and 100 miles
6	More than 100 miles

Use

Ask MLiveDist

Modules

Module Migrationhistory_w1. Migration History module

Sections

Section 1. Individual interview

Universe

If ((HHGRID.EMBoost = 1 | HHGRID.GPCompare = 1 | (HHGRID.LDA = 1 & (ETHNICITYANDNATIONALIDENTITY.RACEL > 4 & ETHNICITYANDNATIONALIDENTITY.RACEL < 98))) // EM boost or general population comparison sample or in low density EM area and any non-white background

And If (MNMoves > = 1) // Moved one or more times

Mivedist5. Ever lived further than 5 miles from where now lives

Source

UKHLS

Text

Since you [were aged 14] {UKBORN = 1,2,3,4 | UKBORN = 5 & MoveAge less than or equal to 14} / [came to the UK to live] {UKBORN = 5 & MoveAge greater than 14}, have you ever lived further than 5 miles from where you live now?

Options

1	Yes
2	No

Use Ask MLiveDist5

Modules Module Migrationhistory_w1. *Migration History module*

Sections

Section 1. Individual interview

Universe

If ((HHGRID.EMBoost = 1 | HHGRID.GPCompare = 1 | (HHGRID.LDA = 1 & (ETHNICITYANDNATIONALIDENTITY.RACEL > 4 & ETHNICITYANDNATIONALIDENTITY.RACEL < 98))) // EM boost or general population comparison sample or in low density EM area and any non-white background

And If (MNMoves > = 1) // Moved one or more times

And If (MLiveDist = 1,2) // Lives less than 2 miles or 2 to 5 miles from where living aged 14 or where lived when first came to the UK

Mivedistf. Furthest distance lived from present home

Source

UKHLS

Text

What is the furthest away you've lived? Interviewer Instruction F9 FOR HELP Showcard TBC

Options

1	Between 5 and 20 miles	
2	Between 20 and 50 miles	
3	Between 50 and 100 miles	
4	More than 100 miles	
5	In a country outside the UK	

Use

Ask MLiveDistF

Modules

Module Migrationhistory_w1. Migration History module

Sections

Section 1. Individual interview

Universe

If ((HHGRID.EMBoost = 1 | HHGRID.GPCompare = 1 | (HHGRID.LDA = 1 & (ETHNICITYANDNATIONALIDENTITY.RACEL > 4 & ETHNICITYANDNATIONALIDENTITY.RACEL < 98))) // EM boost or general population comparison sample or in low density EM area and any non-white background

And If (MNMoves > = 1) // Moved one or more times

And If (MLiveDist = 1, 2) //Lives less than 2 miles or 2 to 5 miles from where living aged 14 or where lived when first came to the UK And If (MLiveDist5 = 1) //Has lived further than 5 miles from where live now

Module Partnership history module

Use

Use Partnershiphistory_w1

Sections

Section 1. Individual interview



Development Notes

Use Compute PARTNER = from System Clock; Modules Module Partnershiphistory_w1. Partnership history module Sections Section 1. Individual interview

Partint. Partnership intro

Text

We are interested in some important events that there may have been in your life, such as marriage and the birth of children.

Options

Use Ask PartInt Modules Module Partnershiphistory_w1. Partnership history module Sections

Section 1. Individual interview

Lcmarm. Month of current marriage

Source

BHPS

Text

Thinking of your current [marriage / civil partnership], in what month and year did you [get married / form your civil partnership]?

Interviewer Instruction

CODE MONTH AT THIS QUESTION AND YEAR AT THE NEXT

Options

•	
1	January
2	February
3	March
4	April
5	May
6	June
7	July
8	August
9	September
10	October
11	November
12	December

Use

Ask LCMarM Modules

Module Partnershiphistory_w1. Partnership history module

Sections

Section 1. Individual interview

Universe

If (HHGRID.MARSTAT = 2 | 3) // Married or a Civil Partner in a legally-recognised Civil Partnership

Lcmary4. Year of current marriage

Decimals Width

Source BHPS Interviewer Instruction CODE YEAR

Use Ask LCMarY4

Modules Module Partnershiphistory_w1. Partnership history module Sections

Section 1. Individual interview

Universe

If (HHGRID.MARSTAT = 2 | 3) // Married or a Civil Partner in a legally-recognised Civil Partnership



Decimals Width

Source

BHPS Text Person number of spouse/civil partner from HHold Grid Interviewer Instruction ENTER 0 IF NOT IN HOUSEHOLD

Use Ask MPNo

Modules

Module Partnershiphistory_w1. Partnership history module

Sections

Section 1. Individual interview

Universe

If (HHGRID.MARSTAT = 2/3) // Married or a Civil Partner in a legally-recognised Civil Partnership

Lcmcoh. Cohabited before current marriage

Source

BHPS

Text

As vou know more people are living together before getting married. Did you and your [wife / husband / civil partner] live together as a couple before you [got married / formed your civil partnership]?

Options

1	Yes
2	No

Use

Ask LCMCoh

Modules

Module Partnershiphistory_w1. Partnership history module

Sections

Section 1. Individual interview

Universe

If (HHGRID.MARSTAT = 2 | 3) // Married or a Civil Partner in a legally-recognised Civil Partnership

Lcmcbm. Month began cohabiting before current marriage

Source

BHPS

Text

In what month and year did you start living together?

Interviewer Instruction

CODE MONTH AT THIS QUESTION AND YEAR AT THE NEXT

Options

1	January
2	February
3	March
4	April
5	May
6	June
7	July
8	August
9	September
10	October
11	November
12	December

Use

Ask LCMCbM

Modules

Module Partnershiphistory_w1. *Partnership history module* **Sections**

Section 1. Individual interview

Universe

If (HHGRID.MARSTAT = 2|3) // Married or a Civil Partner in a legally-recognised Civil Partnership And If (LCMCoh = 1) // Cohabited before marriage/civil partnership

Lcmcby4. Year began cohabiting before current marriage

Decimals Width

Source BHPS Interviewer Instruction CODE YEAR

Use Ask LCMCbY4

Modules Module Partnershiphistory_w1. *Partnership history module* Sections

Section 1. Individual interview

Universe

Lcmspm. Month separated

Source

BHPS

Text

In what month and year did you stop living together? Interviewer Instruction

CODE MONTH AT THIS QUESTION AND YEAR AT THE NEXT

Options

1	January
2	February
3	March
4	April
5	May
6	June
7	July
8	August
9	September
10	October
11	November
12	December

Use

Ask LCMSpM

Modules

Module Partnershiphistory_w1. Partnership history module

Sections

Section 1. Individual interview

Universe

If (HHGRID.MARSTAT = 2 | 3) // Married or a Civil Partner in a legally-recognised Civil Partnership And If (MPNo = 0) // Spouse not resident in household



Decimals Width

Source BHPS Interviewer Instruction CODE YEAR

Use Ask LCMSpY4

Modules Module Partnershiphistory_w1. Partnership history module

Sections

Section 1. Individual interview

Universe

If (HHGRID.MARSTAT = 2 | 3) // Married or a Civil Partner in a legally-recognised Civil Partnership And If (MPNo = 0) // Spouse not resident in household



Nmar. Number of marriages

Decimals Width 0 2

Source

BHPS

Text

Altogether, how many times have you been married or in a civil partnership? Interviewer Instruction

IF CURRENTLY MARRIED INCLUDE CURRENT MARRIAGE

Use

Ask NMar

Modules

Module Partnershiphistory_w1. Partnership history module Sections

Section 1. Individual interview

Universe

If (HHGRID.MARSTAT = 2,3,4,5,6,7,8,9) // Married, Civil Partner, Separated from Spouse, Divorced, Widowed, Separated from Civil Partner, a former Civil Partner (Civil Partnership dissolved) or a surviving Civil Partner (partner having died)



Text

I would now like to ask you about your previous marriages, starting with your first.

Options

Press 1 and Enter to continue 1

Use

Ask PMarInt

Modules Module Partnershiphistory_w1. Partnership history module

Sections

Section 1. Individual interview

Universe

If ((NMar > 1) / ((NMar = 1) & (HHGRID.MARSTAT = 4,5,6,7,8,9))) // More than one marriage OR ever married or partnered once but not currently married or partnered.

Note

set total number of previous marriages to NMar-1, if currently married, or NMar, if not.

Temporary Variable N_previous_marriages.



Use

Compute N_previous_marriages = counter;



Decimals Width 0 1

Use

Compute Marno = counter;

Modules Module Partnershiphistory_w1. Partnership history module Sections Section 1. Individual interview In Loops

If ((NMar > 1) / ((NMar = 1) & (HHGRID.MARSTAT = 4,5,6,7,8,9))) // More than one marriage OR ever married or partnered once but not currently married or partnered.

Lmarm. month of marriage

Source BHPS

Text

Thinking of your [first / second / third / most recent] [marriage / civil partnership], in what month did you [get married / form your civil partnership]?

Options

1	January
2	February
3	March
4	April
5	May
6	June
7	July
8	August
9	September
10	October
11	November
12	December

Use

Ask LMarM

Modules

Module Partnershiphistory_w1. Partnership history module

Sections

Section 1. Individual interview

In Loops

'.oop for counter = 1,n_previous_marriages

```
Universe
If ((NMar > 1) | ((NMar = 1) & (HHGRID.MARSTAT = 4,5,6,7,8,9))) // More than one marriage OR ever married or partnered once but not currently married or partnered.
```

```
Lmary4. year of marriage

Decimals Width

0 4

Source

BHPS

Interviewer Instruction

CODE YEAR

Use

Ask LMarY4
```

Modules Module Partnershiphistory_w1. *Partnership history module* Sections

Section 1. Individual interview

In Loops

'.oop for counter = 1,n_previous_marriages

Universe

If ((NMar > 1) | ((NMar = 1) & (HHGRID.MARSTAT = 4,5,6,7,8,9))) // More than one marriage OR ever married or partnered once but not currently married or partnered.

Lmcoh. Cohabited before marriage

married / formed your civil partnership]?

Options

1	Yes
2	No

Use Ask LMCoh

Modules

Module Partnershiphistory_w1. Partnership history module

Sections

Section 1. Individual interview

In Loops

'.oop for counter = 1,n_previous_marriages

Universe

```
If ((NMar > 1) | ((NMar = 1) & (HHGRID.MARSTAT = 4,5,6,7,8,9))) // More than one marriage OR ever married or partnered once
but not currently married or partnered.
```

Lmcbm. Month started living together

Source

BHPS

Text

In what month and year did you start living together?

Interviewer Instruction

CODE MONTH AT THIS QUESTION AND YEAR AT THE NEXT

Options

1	January
2	February
3	March
4	April
5	May
6	June
7	July
8	August
9	September
10	October
11	November
12	December

Use

Ask LMCbM

Modules

Module Partnershiphistory_w1. Partnership history module Sections

Section 1. Individual interview

In Loops

'.oop for counter = 1,n_previous_marriages

Universe

If ((NMar > 1) / ((NMar = 1) & (HHGRID.MARSTAT = 4,5,6,7,8,9))) // More than one marriage OR ever married or partnered once but not currently married or partnered.

And If (LMCoh = 1) // Cohabited before previous marriage spell

Lmcby4. Year started living together

Decimals Width 0 4

Source BHPS Interviewer Instruction CODE YEAR

Use Ask LMCbY4

Modules Module Partnershiphistory_w1. Partnership history module Sections

Section 1. Individual interview

In Loops

Loop for counter = $1, n_{previous_marriages}$

Universe

If ((NMar > 1) | ((NMar = 1) & (HHGRID.MARSTAT = 4,5,6,7,8,9))) // More than one marriage OR ever married or partnered once but not currently married or partnered.

And If (LMCoh = 1) // Cohabited before previous marriage spell

Lmend. How marriage/civil partnership ended

Source

BHPS

Text

[Did that marriage end in divorce, widowhood or something else] / [Did that civil partnership end in your civil partnership being dissolved, your partner dying or something else]?

Options

1	Divorce/civil partnership being dissolved
2	Widowhood/partner dying
97	Something else

Use

Ask LMEnd

Modules

Module Partnershiphistory_w1. Partnership history module

Sections

Section 1. Individual interview

In Loops

'.oop for counter = 1,n_previous_marriages

Universe

If ((NMar > 1) | ((NMar = 1) & (HHGRID.MARSTAT = 4,5,6,7,8,9))) // More than one marriage OR ever married or partnered once but not currently married or partnered.

Source

BHPS

Text

In what month and year [were you widowed / did your partner die]?

Interviewer Instruction

CODE MONTH AT THIS QUESTION AND YEAR AT NEXT

Options

1	January
2	February
3	March
4	April
5	May
6	June
7	July
8	August
9	September
10	October
11	November
12	December

Use

Ask LMWwM

Modules

Module Partnershiphistory_w1. Partnership history module

Sections

Section 1. Individual interview

In Loops

'.oop for counter = 1,n_previous_marriages

Universe

If ((NMar > 1) | ((NMar = 1) & (HHGRID.MARSTAT = 4,5,6,7,8,9))) // More than one marriage OR ever married or partnered once but not currently married or partnered. And If (LMEnd = 2) // Marriage/partnership ended in widowhood/partner dying

Lmwwy4. Year widowed/partner died

Decimals Width

Source BHPS Interviewer Instruction CODE YEAR

Use Ask LMWwY4

Modules

Module Partnershiphistory_w1. *Partnership history module* **Sections**

Section 1. Individual interview

In Loops

'.oop for counter = 1,n_previous_marriages

Universe

If ((NMar > 1) | ((NMar = 1) & (HHGRID.MARSTAT = 4,5,6,7,8,9))) // More than one marriage OR ever married or partnered once but not currently married or partnered. And If (LMEnd = 2) // Marriage/partnership ended in widowhood/partner dying

Lspwwd. Co-resident when spouse/partner died

Source BHPS Text Were you and your [husband / wife / civil partner] living together at that time? Options

1	Yes
2	No

Use

Ask LSpWwd

Modules Module Partnershiphistory_w1. Partnership history module

Sections

Section 1. Individual interview

In Loops

'.oop for counter = 1,n_previous_marriages

Universe

If ((NMar > 1) | ((NMar = 1) & (HHGRID.MARSTAT = 4,5,6,7,8,9))) // More than one marriage OR ever married or partnered once but not currently married or partnered. And If (LMEnd = 2) // Marriage/partnership ended in widowhood/partner dying

Lmdvm. Month divorced/civil partnership dissolved

Source

BHPS Text

In what month and year [did you get divorced / was your civil partnership dissolved]?

Interviewer Instruction CODE MONTH AT THIS QUESTION AND YEAR AT NEXT F9 FOR HELP

Options

•	
1	January
2	February
3	March
4	April
5	May
6	June
7	July
8	August
9	September
10	October
11	November
12	December

Use Ask LMDvM

Modules

Module Partnershiphistory_w1. Partnership history module

Sections

Section 1. Individual interview

In Loops

Loop for counter = 1,n_previous_marriages

Universe

If ((NMar > 1) | ((NMar = 1) & (HHGRID.MARSTAT = 4,5,6,7,8,9))) // More than one marriage OR ever married or partnered once but not currently married or partnered.

And If (LMEnd = 1) // Marriage/partnership ended in divorce/civil partnership being dissolved

Lmdvy4. Year divorced/civil partnership dissolved

Decimals Width
0 4

Source BHPS Interviewer Instruction CODE YEAR

Use Ask LMDvY4

Modules Module Partnershiphistory_w1. *Partnership history module* Sections Section 1. *Individual interview*

In Loops

'.oop for counter = 1,n_previous_marriages

Universe

If ((NMar > 1) | ((NMar = 1) & (HHGRID.MARSTAT = 4,5,6,7,8,9))) // More than one marriage OR ever married or partnered once but not currently married or partnered.

And If (LMEnd = 1) // Marriage/partnership ended in divorce/civil partnership being dissolved

Lmspm. Month - not co-resident on death of partner/Month separated

Source

BHPS

Text

In what month and year did you stop living together?

Interviewer Instruction

CODE MONTH AT THIS QUESTION AND YEAR AT THE NEXT F9 FOR HELP

Options

January
February
March
April
May
June
July
August
September
October
November
December

Use

Ask LMSpM

Modules

Module Partnershiphistory_w1. Partnership history module

Sections

Section 1. Individual interview

In Loops

'.oop for counter = 1,n_previous_marriages

Universe

If ((NMar > 1) | ((NMar = 1) & (HHGRID.MARSTAT = 4,5,6,7,8,9))) // More than one marriage OR ever married or partnered once but not currently married or partnered. And If ((LMEnd = 1 | 97) | LSpWwd = 2) // Marriage ended in divorce/civil partnership dissolved OR not co-resident when spouse/partner died

Lmspy4. Year - not co-resident on death of partner/Year separated Decimals Width 0 4 Source BHPS Interviewer Instruction CODE YEAR Use Ask LMSpY4 Modules Module Partnershiphistory_w1. Partnership history module Sections Section 1. Individual interview In Loops '.oop for counter = 1,n_previous_marriages Universe If ((NMar > 1) / ((NMar = 1) & (HHGRID.MARSTAT = 4,5,6,7,8,9))) // More than one marriage OR ever married or partnered once but not currently married or partnered. And If ((LMEnd = 1 | 97) | LSpWwd = 2) // Marriage ended in divorce/civil partnership dissolved OR not co-resident when spouse/partner died

Source

BHPS

Scripting Notes If currently cohabiting, autofill as 'Yes'

Text

As you know some couples live together without actually getting married. Aside from any marriages or civil partnerships you have just told me about, have you ever lived with someone as a couple for three months or more?

Options

1	Yes
2	No

Use Ask LCoh

Modules Module Partnershiphistory_w1. Partnership history module Sections

Section 1. Individual interview



Module Partnershiphistory_w1. Partnership history module Sections

Section 1. Individual interview

Universe If (LCoh = 1) // Ever cohabited

Cohabno. Cohabitation number

Decimals Width

Use Compute Cohabno = counter;

Modules Module Partnershiphistory_w1. Partnership history module Sections Section 1. Individual interview In Loops '.oop for Counter = 1 to LNCoh // Information on all cohabitations, including the current one Universe If (LCoh = 1) // Ever cohabited



Source BHPS

Text

In what month and year did you start living with your [first/second/third/fourth/fifth/sixth/seventh/eigth/ninth/current/last] partner?

Interviewer Instruction

CODE MONTH AT THIS QUESTION AND YEAR AT NEXT

Options

•	
1	January
2	February
3	March
4	April
5	May
6	June
7	July
8	August
9	September
10	October
11	November
12	December

Use

Ask LCsBM

Modules Module Partnershiphistory_w1. Partnership history module

Sections

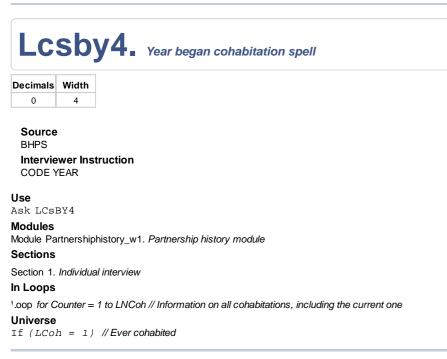
Section 1. Individual interview

In Loops

'.oop for Counter = 1 to LNCoh // Information on all cohabitations, including the current one

Universe

If (LCoh = 1) // Ever cohabited



LCSEM. Month ceased cohabitation spell

Source BHPS Text In what month and year did you stop living with this partner? Interviewer Instruction CODE MONTH AT THIS QUESTION AND YEAR AT NEXT

Options

1	January
2	February
3	March
4	April
5	May
6	June
7	July
8	August

9	September
10	October
11	November
12	December

Use Ask LCsEM Modules Module Partnershiphistory_w1. Partnership history module Sections Section 1. Individual interview In Loops '.oop for Counter = 1 to LNCoh // Information on all cohabitations, including the current one Universe If (LCoh = 1) // Ever cohabited LCSey4. Year ceased cohabitation spell Decimals Width 0 4 Source BHPS Interviewer Instruction CODE YEAR

Use Ask LCsEY4

Modules Module Partnershiphistory_w1. Partnership history module Sections Section 1. Individual interview

In Loops

'.oop for Counter = 1 to LNCoh // Information on all cohabitations, including the current one

Universe If (LCoh = 1) // Ever cohabited

END LOOP

Module Fertility history module

Use Use Fertilityhistory_w1

Sections Section 1. Individual interview

Fertility. Time at start of fertility history module

Development Notes

Use Compute FERTILITY = from System Clock; Modules Module Fertilityhistory_w1. Fertility history module Sections Section 1. Individual interview

Information Only

The next questions are about any children you may have had, including step or adopted children and biological children.



Text Have you ever had any adopted or step children living with you? Interviewer Instruction F9 FOR HELP

Options

1	Yes
2	No

Use Ask LAdopt

ASK LAGOPL

Modules Module Fertilityhistory_w1. *Fertility history module* Sections

Section 1. Individual interview

Universe

If (NAdoptch = 0) // Number of adoptive children from HH Grid is 0

Lnadopt. Number of step/adopted child(ren)

Decimals Width

Source BHPS

Text How many step/adopted children have you had in all?

Use Ask LNAdopt

Modules Module Fertilityhistory_w1. Fertility history module Sections

Section 1. Individual interview

Universe If (LAdopt = 1 | NAdoptCh > 0) // Has had adopted children or adoptive children in HH Grid

Information Only

I'd like to ask you about each adopted or step child in turn, starting with the eldest.

Adoptno. Person number of adopted child

Decimals Width

Use

Compute Adoptno = person Number Of Next Adopted Child Reported In Household Grid;

Modules Module Fertilityhistory_w1. Fertility history module

Sections

Section 1. Individual interview

In Loops

Loop for counter = 1,LNAdopt

Universe

If (LAdopt = 1 | NAdoptCh > 0) // Has had adopted children or adoptive children in HH Grid



Decimals Width 0 2

Source BHPS Text What is your *[eldest/next eldest]* adopted or step-child's date of birth? Interviewer Instruction ENTER DAY Use Ask LACBD Modules Module Fertilityhistory_w1. Fertility history module Sections Section 1. Individual interview In Loops '.oop for counter = 1,LNAdopt Universe If (LAdopt = 1 | NAdoptCh > 0) // Has had adopted children or adoptive children in HH Grid

Lacbm. Month of birth - step/adopted child

Source BHPS

Interviewer Instruction CODE MONTH

Options

anuary
ebruary
larch
pril
lay
une
uly
lugust
September
October
lovember
December

Use Ask LACBM Modules Module Fertilityhistory_w1. Fertility history module Sections Section 1. Individual interview In Loops '.oop for counter = 1,LNAdopt Universe

If (LAdopt = 1 | NAdoptCh > 0) // Has had adopted children or adoptive children in HH Grid



DecimalsWidth04

Source BHPS Interviewer Instruction CODE YEAR

Use Ask LACBY4 Modules Module Fertilityhistory_w1. Fertility history module Sections Section 1. Individual interview In Loops '.oop for counter = 1,LNAdopt Universe If (LAdopt = 1 | NAdoptCh > 0) // Has had adopted children or adoptive children in HH Grid

Lacsx. Sex of step-adopted child

Source BHPS Text Are/Were they a boy or a girl?

Options

1	Boy
2	Girl

Use Ask LACSx

Modules Module Fertilityhistory_w1. *Fertility history module* Sections Section 1. *Individual interview* In Loops

Loop for counter = 1,LNAdopt

Universe

If (LAdopt = 1 | NAdoptCh > 0) // Has had adopted children or adoptive children in HH Grid

Lascst. Whether step or adopted

Source

BHPS

Text

Is [he/she/they] a step or adopted child?

Options

1	Step
2	Adopted

Use Ask LAScst

Modules Module Fertilityhistory_w1. *Fertility history module* Sections Section 1. *Individual interview* In Loops

.oop for counter = 1,LNAdopt

Universe

If (LAdopt = 1 | NAdoptCh > 0) // Has had adopted children or adoptive children in HH Grid



Decimals Width 0 4

Source BHPS Text In what year did [*fle/she/they*] begin living with you? Interviewer Instruction F9 FOR HELP Use Ask LACYB4 Modules Module Fertilityhistory_w1. *Fertility history module* Sections Section 1. *Individual interview*

In Loops

.oop for counter = 1,LNAdopt

Universe

If (LAdopt = 1 | NAdoptCh > 0) // Has had adopted children or adoptive children in HH Grid

Source

BHPS

Text Does [he/she/they] still live with you?

Options

1	Yes
2	No
3	Died

Use

Ask LACLV Modules Module Fertilityhistory_w1. *Fertility history module* Sections

Section 1. Individual interview

In Loops

Loop for counter = 1,LNAdopt

Universe

If (LAdopt = 1 | NAdoptCh > 0) // Has had adopted children or adoptive children in HH Grid

Lacno. PNO of step/adopted child in HH

Decimals Width

Source BHPS Interviewer Instruction WHICH ADOPTED OR STEP CHILD OF THE RESPONDENT IS THIS?

Use

Ask LACNo

Modules

Module Fertilityhistory_w1. Fertility history module

Sections

Section 1. Individual interview

In Loops

'.oop for counter = 1,LNAdopt

Universe

If (LAdopt = 1 | NAdoptCh > 0) // Has had adopted children or adoptive children in HH Grid And If (LACLv = 1) // Step/adopted child resident

Lacal. Age of step/adopted child when last lived with resp

Decimals Width
0 2

Source

BHPS

Text

What age was [he/she/they] when [he/she/they] last lived with you?

Use Ask LACal

Modules Module Fertilityhistory_w1. Fertility history module

Sections

Section 1. Individual interview

In Loops

'.oop for counter = 1,LNAdopt

Universe

If (LAdopt = 1 | NAdoptCh > 0) // Has had adopted children or adoptive children in HH GridAnd If <math>(LACLv = 2) // Step/adopted child not resident

Lacyd4. Year of death - step/adopted child

Decimals Width

Source BHPS Text

In which year did that happen?

Use Ask LACyD4

Modules Module Fertilityhistory_w1. *Fertility history module*

Sections

Section 1. Individual interview

In Loops

Loop for counter = 1,LNAdopt

Universe

If (LAdopt = 1 | NAdoptCh > 0) // Has had adopted children or adoptive children in HH GridAnd If <math>(LACLv = 3) // Step/adopted child deceased

END LOOP

Lprnt. Ever had/fathered children

Source BHPS

Text

Have you ever [fathered/had] any children?

Interviewer Instruction

BIOLOGICAL CHILDREN ONLY: INCLUDE STILLBIRTHS EXCLUDE ADOPTED, FOSTERED OR STEP CHILDREN

Options

1	Yes
2	No

Use

Ask LPrnt **Modules** Module Fertilityhistory_w1. *Fertility history module* **Sections** Section 1. *Individual interview*

Universe

If (NNatCh = 0) // Number of biological children in HH is 0

Lnprnt. Number of biological children ever had/fathered

Decimals	Width
0	2

Source

BHPS

Text

Can I just check, how many biological children have you [fathered/had]?

Interviewer Instruction

BIOLOGICAL CHILDREN ONLY: INCLUDE STILLBIRTHS EXCLUDE ADOPTED, FOSTERED OR STEP CHILDREN F9 FOR HELP

Use Ask LNPrnt

ASK LNPIN

Modules Module Fertilityhistory_w1. Fertility history module

Sections

Section 1. Individual interview

Universe

If (LPrnt = 1 / NNatCh > 0) // Ever had/fathered children or number of biological children in HH greater than 0



Source BHPS

Text

Is your [eldest/next oldest] child still living with you?

Options

1	Yes
2	No
3	Died
4	Stillborn

Use Ask LChLv

Modules

Module Fertilityhistory_w1. Fertility history module

Sections

Section 1. Individual interview

Universe If (LNPrnt > 1 | LPrnt = 1) // Parent of biological child

Lchyd4. Year biological child left household/died

Decimals Width 0 4

Source BHPS Text In which year did that happen?

Use

Ask LChyD4

Modules Module Fertilityhistory_w1. Fertility history module Sections

Section 1. Individual interview

Universe

If (LNPrnt > 1 | LPrnt = 1) // Parent of biological child And If (LChLv = 3,4) // Child deceased or stillborn

Lchsx. Sex of non-resident biological child

Source

BHPS Text

Are/Were they a boy or a girl?

Options

1	Boy
2	Girl

Use Ask LchSx

Modules Module Fertilityhistory_w1. Fertility history module Sections

Section 1. Individual interview

Universe If (LNPrnt > 1 | LPrnt = 1) // Parent of biological child And If (LChLv > 1) // Child non-resident, deceased or stillborn

Lchdobd. Day of birth of non-resident biological child

Decimals Width
0 2

Source BHPS Text What is/was [*[his/her/their]*] date of birth? Interviewer Instruction ENTER DAY

Use

Ask LChDoBD

Modules Module Fertilityhistory_w1. *Fertility history module* Sections

Section 1. Individual interview

Universe

If (LNPrnt > 1 | LPrnt = 1) // Parent of biological child
And If (LChLv = 2,3) // Child non-resident or deceased

Lchdobm. Month of birth of non-resident biological child

Source

BHPS

Interviewer Instruction ENTER MONTH

Options

1	January
2	February
3	March
4	April
5	May
6	June
7	July
8	August
9	September
10	October
11	November
12	December

Use

Ask LChDoBM

Modules Module Fertilityhistory_w1. *Fertility history module*

Sections

Section 1. Individual interview

Universe

If (LNPrnt > 1 | LPrnt = 1) // Parent of biological child And If (LChLv = 2,3) // Child non-resident or deceased

Lchdoby. Year of birth of non-resident biological child

Decimals Width
0 4

Source BHPS Interviewer Instruction ENTER YEAR

Use Ask LChDoBY Modules Module Fertilityhistory_w1. *Fertility history module* Sections Universe

If (LNPrnt > 1 | LPrnt = 1) // Parent of biological child And If (LChLv = 2,3) // Child non-resident or deceased

Lchal. Age last lived with resp

Decimals Width

Source BHPS Text What age was [*he/she/they*] last lived with you? Interviewer Instruction IF CHILD HAS NEVER LIVED WITH RESPONDENT, ENTER 0

Use

Ask LChal Modules

Module Fertilityhistory_w1. *Fertility history module* Sections

Section 1. Individual interview

Universe

If (LNPrnt > 1 | LPrnt = 1) // Parent of biological child And If (LChLv = 2,3) // Child non-resident or deceased

Lchno. PNO of resident biological child

Decimals Width

Source BHPS

Interviewer Instruction WHICH NATURAL CHILD OF THE RESPONDENT IS THIS?

Use

Ask LChNo

Modules Module Fertilityhistory_w1. *Fertility history module* Sections

Section 1. Individual interview

Universe

If (LNPrnt > 1 | LPrnt = 1) // Parent of biological child
And If (LChLv = 1) // Child resident

Lchchk. Date of birth check - resident biological child

Source BHPS Text Can I check [NAME] is a [boy/girl] and their date of birth is [DOB]? Interviewer Instruction IF NOT CORRECT ALTER HHGRID

Options

1	Yes
2	No

Use Ask LChChk Modules Module Fertilityhistory_w1. *Fertility history module* Sections Section 1. *Individual interview* Universe Bwtxp. Child born when expected

Source

BHPS Text

Was [NAME] born within one week of the expected due date?

Options

1	Yes
2	No

Use Ask BwtXp Modules Module Fertilityhistory_w1. *Fertility history module* Sections

Section 1. Individual interview

Universe If (LNPrnt > 1 | LPrnt = 1) // Parent of biological child And If (LChLv = 1) // Child resident And If (resp Is Biological Mother Of Resident Child) // Resp is biological mother of resident child And If (resp Is Biological Mother Of Resident Child & Child < 16) // Resp is biological mother of resident child under 16

Bwtel. Child born early or late

Source BHPS

Text Was [NAME] born early or late?

Options

1	Early
2	Late

Use

Ask BwtEL

Modules Module Fertilityhistory_w1. *Fertility history module* Sections

Sections

Section 1. Individual interview

Universe

```
If (LNPrnt > 1 | LPrnt = 1) // Parent of biological child
And If (LChLv = 1) // Child resident
And If (resp Is Biological Mother Of Resident Child) // Resp is biological mother of resident child
And If (resp Is Biological Mother Of Resident Child & Child < 16) // Resp is biological mother of resident child under 16
And If (Resp Is Biological Mother Of Resident Child & Child < 16 & BwtXp = 2) // Resp is biological mother of resident child
AND child under 16 AND child was born early or late</pre>
```



Decimals Width

Source BHPS Text How many weeks *[early/late]* was *[NAME]*? Interviewer Instruction ROUND UP HALF WEEKS

Use Ask BwtWk

Modules Module Fertilityhistory_w1. Fertility history module

Sections

```
Section 1. Individual interview
Universe
If (LNPrnt > 1 | LPrnt = 1) // Parent of biological child
And If (LChLv = 1) // Child resident
And If (LChLv = 1) // Child resident
And If (resp Is Biological Mother Of Resident Child) // Resp is biological mother of resident child
And If (resp Is Biological Mother Of Resident Child & Child < 16) // Resp is biological mother of resident child under 16
And If (Resp Is Biological Mother Of Resident Child & Child < 16 & BwtXp = 2) // Resp is biological mother of resident child
AND child under 16 AND child was born early or late</pre>
```





And If (resp Is Biological Mother Of Resident Child & Child < 16) // Resp is biological mother of resident child under 16 And If (Bwt = 1) // Birthweight given in pounds and ounces



Decimals	Width
0	2

Source BHPS Interviewer Instruction **RECORD BIRTHWEIGHT IN OUNCES**

Use Ask BwtOz Modules Module Fertilityhistory_w1. *Fertility history module* Sections

Section 1. Individual interview

```
Universe
```

If (LNPrnt > 1 | LPrnt = 1) // Parent of biological child
And If (LChLv = 1) // Child resident
And If (resp Is Biological Mother Of Resident Child) // Resp is biological mother of resident child
And If (resp Is Biological Mother Of Resident Child & Child < 16) // Resp is biological mother of resident child under 16
And If (Bwt = 1) // Birthweight given in pounds and ounces</pre>

Bwtk. Birthweight kilograms

Decimals	Width
2	5

Source BHPS

Scripting Notes Fractional entry allowed Interviewer Instruction RECORD BIRTHWEIGHT IN KILOGRAMS

Use Ask BWtK

Modules

Module Fertilityhistory_w1. *Fertility history module* Sections

Section 1. Individual interview

Universe

Universe
If (LNPrnt > 1 | LPrnt = 1) // Parent of biological child
And If (LChLv = 1) // Child resident
And If (LChLv = 1) // Child resident
And If (resp Is Biological Mother Of Resident Child) // Resp is biological mother of resident child
And If (resp Is Biological Mother Of Resident Child & Child < 16) // Resp is biological mother of resident child under 16
And If (Bwt = 2) // Birthweight given in kilograms</pre>



Source BHPS Text Did [NAME] weigh more than 5.5lbs (2.5kg)?

Options

1	Yes
2	No

Use Ask BwtG5 Modules Module Fertility history module Sections Section 1. Individual interview Universe If (LNPrnt > 1 | LPrnt = 1) // Parent of biological child And If (LChLv = 1) // Child resident

```
And If (resp Is Biological Mother Of Resident Child) // Resp is biological mother of resident child
And If (resp Is Biological Mother Of Resident Child & Child < 16) // Resp is biological mother of resident child under 16
And If ((Bwt = DK/REF) | (BWtLb & BWtOz = DK/REF) | (BWtK = DK/REF)) // Birthweight not known
```

Brfed. Breastfeed

Source UKHLS Text

Did you breastfeed [NAME], even if only for a short time?

Options

1	1	Yes
2	2	No
3	3	Currently breastfeeding (applies for children < 5 in household only)

Use

Ask BrFed

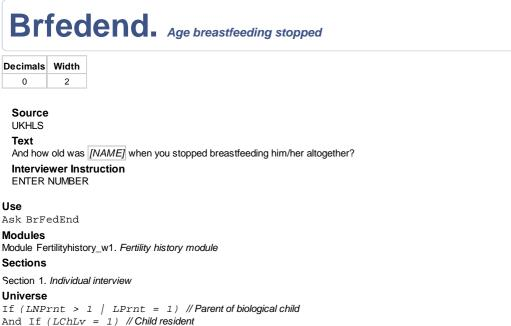
Modules

Module Fertilityhistory_w1. Fertility history module

Sections

Section 1. Individual interview Universe

```
If (LNPrnt > 1 | LPrnt = 1) // Parent of biological child
And If (LChLv = 1) // Child resident
And If (resp Is Biological Mother Of Resident Child) // Resp is biological mother of resident child
And If (resp Is Biological Mother Of Resident Child & Child < 16) // Resp is biological mother of resident child under 16
```



```
And If (resp Is Biological Mother Of Resident Child) // Resp is biological mother of resident child
And If (resp Is Biological Mother Of Resident Child & Child < 16) // Resp is biological mother of resident child under 16
And If (BrFed = 1) // Breastfed child
```

```
Brfedend2. Age breastfeeding stopped: unit
```

Source UKHLS Interviewer Instruction CODE UNIT

Options

1	Days
2	Weeks
3	Months
4	Years

Use

Ask BrFedEnd2

Modules Module Fertilityhistory_w1. Fertility history module

Sections

Section 1. Individual interview

Universe

If (LNPrnt > 1 | LPrnt = 1) // Parent of biological child And If (LChLv = 1) // Child resident And If (resp Is Biological Mother Of Resident Child) // Resp is biological mother of resident child And If (resp Is Biological Mother Of Resident Child & Child < 16) // Resp is biological mother of resident child under 16 And If (BrFed = 1) // Breastfed child

Source

BHPS

Text

Do you think you will have [any more/any] children?

Options

1	Yes
2	Self/partner currently pregnant
3	No

Use Ask LChMor

Modules Module Fertilityhistory_w1. Fertility history module Sections Section 1. Individual interview Universe

If ((sex = 1 & Age In 15-64) | (Sex = 2 & Age In 15-45)) // Male and aged 15-64 or female and aged 15-45

Lchmorn. No. more children resp likely to have

Decimals Width

Source BHPS Text

How [many more/many] children do you think you will have?

Use Ask LChMorN Modules Module Fertilityhistory_w1. Fertility history module Sections Section 1. Individual interview Universe If ((sex = 1 & Age In 15-64) | (Sex = 2 & Age In 15-45)) // Male and aged 15-64 or female and aged 15-45 And If (LChMor = 1) // Likely resp will have more children

Module Health and disability module

Use Use Health_w1

Sections

Section 1. Individual interview



Development Notes

Use Compute HEALTHTS = from System Clock; Modules Module Health_w1. *Health and disability module* Sections Section 1. *Individual interview*

Information Only Next, we have some questions about your health.

Source

SF12 Text In general, would you say your health is... Interviewer Instruction READ OUT

Options

1	Excellent
2	Very good
3	Good
4	Fair
5	Poor

Use

Ask SF1

Modules Module Health_w1. *Health and disability module* Sections

O a a liana A da alianiaha a l

Section 1. Individual interview



Source SF12

Text

Now I'm going to read a list of activities that you might do during a typical day. As I read each item, please tell me if your health now limits you a lot, limits you a little, or does not limit you at all in these activities. First, **moderate activities**, such as moving a table, pushing a vacuum cleaner, bowling or playing golf...Does your health now limit you a lot, limit you a little or not limit you at all?

Interviewer Instruction

READ RESPONSE CHOICES ONLY IF NECESSARY...(IF RESPONDENT SAYS S/HE DOES NOT DO ACTIVITY, PROBE: IS THAT BECAUSE OF YOUR HEALTH?)

Options

1	Yes, limited a lot
2	Yes, limited a little
3	No, not limited at all

Use

Ask SF2a

Modules

Module Health_w1. Health and disability module

Sections

Section 1. Individual interview



Source SF12

Text

Text

Climbing several flights of stairs...does your health now limit you a lot, limit you a little, or not limit you at all?

Interviewer Instruction

READ RESPONSE CHOICES ONLY IF NECESSARY...(IF RESPONDENT SAYS S/HE DOES NOT DO ACTIVITY, PROBE: IS THAT BECAUSE OF YOUR HEALTH?)

Options

1	Yes, limited a lot
2	Yes, limited a little
3	No, not limited at all

Use Ask SF2b Modules Module Health_w1. *Health and disability module* Sections

Sf3a. Health limits work

Source

SF12

Text

The following two questions ask you about your physical health and your daily activities.

During the past 4 weeks, how much of the time have you accomplished less than you would like as a result of your physical health? Showcard

TBC

Options

1	All of the time
2	Most of the time
3	Some of the time
4	A little of the time
5	None of the time

Use

Ask SF3a

Modules Module Health_w1. *Health and disability module*

Sections

Section 1. Individual interview

Sf3b. Health limits kind of work

Source

SF12

Text

TBC

During the **past 4 weeks**, how much of the time were you limited in the **kind** of work or other regular daily activities you do as a result of your physical health? **Showcard**

Options

1	All of the time
2	Most of the time
3	Some of the time
4	A little of the time
5	None of the time

Use

Ask SF3b **Modules** Module Health_w1. *Health and disability module* **Sections**

Section 1. Individual interview



Source SF12

Text

The following two questions ask about your emotions and your daily activities.

During the **past 4 weeks**, how much of the time have you **accomplished less** than you would like **as a result of any emotional problems** (such as feeling depressed or anxious)?

Showcard

TBC

Options

1	All of the time
2	Most of the time
3	Some of the time
4	A little of the time

Use Ask SF4a Modules Module Health_w1. *Health and disability module* Sections

Section 1. Individual interview

Sf4b. Emotional problems: less carefully than usual

Source

SF12

Text

During the **past 4 weeks**, how much of the time did you work or other regular daily activities **less carefully than usual as a result of any emotional problems**, such as feeling depressed or anxious?

Showcard

TBC

Options

1	All of the time
2	Most of the time
3	Some of the time
4	A little of the time
5	None of the time

Use

Ask SF4b

Modules

Module Health_w1. *Health and disability module* **Sections**

Section 1. Individual interview

Sf5. Pain interferes with work

Source

SF12

Text

During the **past 4 weeks**, how much did **pain** interfere with your normal work including both work outside the home and housework? Did it interfere... **Interviewer Instruction**

READ OUT Options

1	Not at all
2	A little bit
3	Moderately
4	Quite a bit
5	Extremely

Use

Ask SF5 Modules Module Health_w1. *Health and disability module* Sections

Section 1. Individual interview



Source SF12 Text

The next questions are about how you feel and how things have been with you **during the past 4 weeks**. As I read each statement, please give me the one answer that comes closest to the way you have been feeling, using the showcard.

How much of the time during the past 4 weeks have you felt calm and peaceful?

Showcard

твс

Options

1	All of the time
2	Most of the time
3	Some of the time
4	A little of the time
5	None of the time

Use

Ask SF6a

Modules

Module Health_w1. Health and disability module

Sections

Section 1. Individual interview



Source

SF12

Text

How much of the time during the past 4 weeks did you have a lot of energy?

Showcard TBC

Options

4 5

All of the time
Most of the time
Some of the time

Use

Ask SF6b

Modules Module Health_w1. *Health and disability module* Sections

A little of the time

None of the time

Section 1. Individual interview



Source

SF12

Text

How much of the time during the past 4 weeks have you felt downhearted and depressed? Showcard

TBC

Options

1	All of the time
2	Most of the time
3	Some of the time
4	A little of the time
5	None of the time

Use

Ask SF6c **Modules** Module Health_w1. *Health and disability module* **Sections** Section 1. *Individual interview*

Sf7. Health or emotional problems interfered with social activities

SF12 Text

During the **past 4 weeks**, how much of the time has your **physical health or emotional problems** interfered with your social activities like visiting friends or relatives?

Showcard

TBC

Options

1	All of the time
2	Most of the time
3	Some of the time
4	A little of the time
5	None of the time

Use

Ask SF7

Modules

Module Health_w1. *Health and disability module* **Sections**

Sections

Section 1. Individual interview

Hiht. Height: unit of measurement

Source

BHPS

Text

I would like to ask you about your height and weight.

How tall are you without shoes?

Interviewer Instruction CODE UNIT OF MEASUREMENT ACCEPT ESTIMATE IF RESPONDENT NOT SURE

Options

1	Feet and inches
2	Metres and centimetres
3	Cannot give estimate

Use

Ask HLHT **Modules** Module Health_w1. *Health and disability module*

Sections

Section 1. Individual interview

Hihtf. Height without shoes: feet

Decimals Width

Source BHPS Interviewer Instruction ENTER HEIGHT - FEET F9 FOR HELP

Use Ask HLHTF Modules Module Health_w1. *Health and disability module* Sections Section 1. *Individual interview* Universe

If (HLHT = 1) // Height estimate given in feet and inches

Soft Check: If (HLHTF < 5 Ft) // Height is less than 5 feet

Hihti. Height without shoes: inches



Source BHPS Interviewer Instruction **ENTER HEIGHT - INCHES** F9 FOR HELP

Use

Ask HLHTI

0

Modules Module Health_w1. Health and disability module Sections

Section 1. Individual interview

Universe If (HLHT = 1) // Height estimate given in feet and inches And If (HLHT = 1 AND HLHTF = RESPONSE) // Height estimate given in feet

Hihtc. Height without shoes: cms Decimals Width

Source BHPS Interviewer Instruction **ENTER HEIGHT - CENTIMETRES** F9 FOR HELP

3

Use Ask HLHTC Modules Module Health_w1. Health and disability module Sections Section 1. Individual interview Universe If (HLHT = 2) // Height estimate given in metres and centimetres

Soft Check: If (HLHTC < 150) // Height is less than 150cm

Soft Check: If (HLHTC > 200) // Height is greater than 200cm

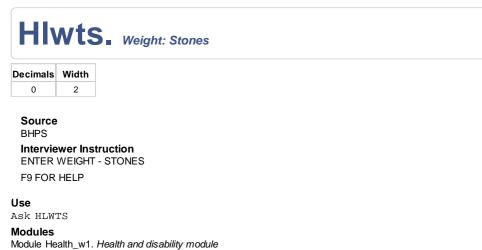
Hiwt. Weight: unit of measurement

Source BHPS Text What is your current weight without clothes? Interviewer Instruction CODE UNIT OF MEASUREMENT ACCEPT ESTIMATE IF RESPONDENT NOT SURE

Options

Stones and pounds
Kilograms
Cannot give estimate

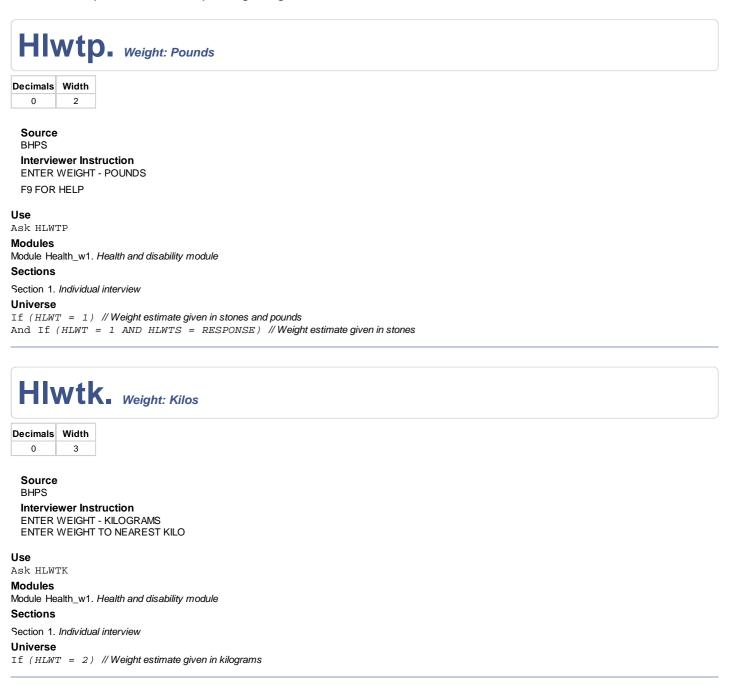
Use Ask HLWT Modules Module Health_w1. Health and disability module Sections Section 1. Individual interview



Sections Section 1. Individual interview Universe If (HLWT = 1) // Weight estimate given in stones and pounds

Soft Check: If (HLWTS < 8 Stone) // Weight is less than 8 stone

Soft Check: If (HLWTS > 20 Stone) // Weight is greater than 20 stone



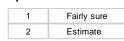
Hiwte. Accuracy of weight

Source

Text

Are you fairly sure of your weight or is that an estimate?

Options



Use Ask HLWTE

Modules

Module Health_w1. *Health and disability module* **Sections**

Section 1. Individual interview

Universe

```
If ((HLWTS = RESPONSE & HLWTP = RESPONSE) | HLWTK = RESPONSE) // Weight estimate provided in stones and pounds or in kilograms
```



Source

BHPS

Text

When was the last time you were weighed using scales, either by yourself or someone else?

Interviewer Instruction

READ OUT

Options

1	Within last week
2	1-4 weeks ago
3	1-3 months ago
4	3-6 months ago
5	6 months to a year ago
6	More than a year ago
7	More than 5 years ago

Use

Ask HLWTL

Modules

Module Health_w1. *Health and disability module* **Sections**

Section 1. Individual interview

Health. Long-standing illness or impairment

Source

FRS (adapted)

Text

Do you have any long-standing physical or mental impairment, illness or disability? By 'long-standing' I mean anything that has troubled you over a period of at least 12 months or that is likely to trouble you over a period of at least 12 months.

Interviewer Instruction

F9 FOR HELP

Options

1	Yes
2	No

Use Ask Health

Modules Module Health_w1. *Health and disability module* Sections

Disdif. Type of impairment or disability

Source

FRS (adapted)

Scripting Notes Code 96 is exclusive

Text

Does this/Do these health problem(s) or disability(ies) mean that you have substantial difficulties with any of these areas of your life? Please read out the numbers from the card next to the ones which apply to you.

Interviewer Instruction PROBE: WHICH OTHERS? CODE ALL THAT APPLY

Showcard

TBC

Options

1	Mobility (moving around at home and walking)
2	Lifting, carrying or moving objects
3	Manual dexterity (using your hands to carry out everyday tasks)
4	Continence (bladder and bowel control)
5	Hearing (apart from using a standard hearing aid)
6	Sight (apart from wearing standard glasses)
7	Communication or speech problems
8	Memory or ability to concentrate, learn or understand
9	Recognising when you are in physical danger
10	Your physical co-ordination (e.g. balance)
11	Difficulties with own personal care (e.g. getting dressed, taking a bath or shower)
12	Other health problem or disability
96	None of these

Use

Ask DisDif

Modules Module Health_w1. *Health and disability module*

Sections

Section 1. Individual interview

Universe

If (Health = 1) // Has a long-standing illness or disability

Hcond. Diagnosed health conditions

Source

NHANES (adapted)

Scripting Notes Code 96 is exclusive

-

Text

Has a doctor or other health professional ever told you that you have any of the conditions listed on this card? Please just tell me the numbers that apply.

Interviewer Instruction

CODE ALL THAT APPLY

Showcard

TBC

Options

1	Asthma
2	Arthritis
3	Congestive heart failure
4	Coronary heart disease
5	Angina
6	Heart attack or myocardial infarction
7	Stroke
8	Emphysema
9	Hyperthyroidism or an over-active thyriod
10	Hypothyroidism or an under-active thyroid
11	Chronic bronchitis
12	Any kind of liver condition
13	Cancer or malignancy

14	Diabetes
15	Epilepsy
16	High blood pressure
17	Clinical depression
96	None of these

Use

Ask HCond

Modules Module Health_w1. *Health and disability module* Sections

Section 1. Individual interview

Hconds01. Still has asthma

Text

Do you still have asthma?

Options

1	Yes
2	No

Use Ask Hconds01 Modules Module Health_w1. *Health and disability module* Sections Section 1. *Individual interview* Universe If (HCond = 1) // Has been diagnosed as having had asthma



Decimals Width

Source NHANES (adapted) Text What age were you when you were first told you had asthma? Interviewer Instruction ENTER AGE

Use Ask Hconda01 Modules Module Health_w1. *Health and disability module* Sections

Section 1. Individual interview
Universe

If (HCond = 1) // Has been diagnosed as having had asthma

Hconds02. Still has arthritis

Source

NHANES (adapted) Text Do you still have arthritis?

Options

1	Yes
2	No

Modules Module Health_w1. Health and disability module Sections Section 1. Individual interview Universe

Hconda02. Age told had arthritis

If (HCond = 2) // Has been diagnosed as having had arthritis

Decimals Width

Source NHANES (adapted) Text What age were you when you were first told you had arthritis? Interviewer Instruction ENTER AGE

Use Ask Hconda02 Modules Module Health_w1. Health and disability module Sections Section 1. Individual interview Universe

If (HCond = 2) // Has been diagnosed as having had arthritis

Hconds03. Still has congestive heart failure

Source

NHANES (adapted) Text

Do you still have congestive heart failure?

Options

1	Yes
2	No

Use Ask Hconds03

Modules Module Health_w1. *Health and disability module*

Sections

Section 1. Individual interview

Universe

If (HCond = 3) // Has been diagnosed as having had congestive heart failure

Hconda03. Age told had congestive heart failure

DecimalsWidth05

Source NHANES (adapted) Text What age were you when you were first told you had congestive heart failure? Interviewer Instruction ENTER AGE

Use Ask Hconda03 Modules Module Health_w1. *Health and disability module* Sections Section 1. *Individual interview* Universe

Hconds04. Still has coronary heart disease

Source NHANES (adapted)

Text

Do you still have coronary heart disease?

Options

1	Yes
2	No

Use Ask Hconds04 Modules

Module Health_w1. *Health and disability module* **Sections**

Section 1. Individual interview

Universe

If (HCond = 4) // Has been diagnosed as having had coronary heart disease

Hconda04. Age told had coronary heart disease

Decimals Width

Source NHANES (adapted)

Text What age were you when you were first told you had coronary heart disease? Interviewer Instruction ENTER AGE

Use Ask Hconda04

Modules

Module Health_w1. *Health and disability module* **Sections**

Section 1. Individual interview

Universe

If (HCond = 4) // Has been diagnosed as having had coronary heart disease

Hconds05. Still has angina

Source NHANES (adapted) Text Do you still have angina

Options



Use Ask Hconds05 Modules Module Health_w1. *Health and disability module* Sections Section 1. *Individual interview* Universe If (HCond = 5) // Has been diagnosed as having had angina

Hconda05. Age told had angina

Decimals Width

Source NHANES (adapted)

Text What age were you when you were first told you had angina Interviewer Instruction ENTER AGE

Use Ask Hconda05 Modules Module Health_w1. *Health and disability module* Sections Section 1. *Individual interview* Universe If (HCond = 5) // Has been diagnosed as having had angina

Note question not asked in first 6 months of wave 1

Hconds06. Still has heart attack or myocardial infarction?

Source NHANES (adapted)

Text

Do you still have heart attack or myocardial infarction

Options

1	Yes
2	No

Use

Ask Hconds06

Modules

Module Health_w1. *Health and disability module* **Sections**

Section 1. Individual interview

Universe

If (HCond = 6 And Sample Month Is Between June 2009 And Dec 2010) // Has been diagnosed as having had heart attack or myocardial infarction

Hconda06. Age told had heart attack or myocardial infarction?



Source NHANES (adapted)

Text

What age were you when you were first told you had heart attack or myocardial infarction Interviewer Instruction ENTER AGE

Use

Ask Hconda06

Modules Module Health_w1. *Health and disability module*

Sections

Section 1. Individual interview

Universe

If (HCond = 6 And Sample Month Is Between June 2009 And Dec 2010) // Has been diagnosed as having had heart attack or myocardial infarction

Hconds07. Still has stroke

Source

NHANES (adapted)

Text Do you still have stroke?

Options

1	Yes
2	No

Use Ask Hconds07

Modules Module Health_w1. *Health and disability module* Sections

Section 1. Individual interview

Universe

If (HCond = 7 And Sample Month Is Between June 2009 And Dec 2010) // Has been diagnosed as having had stroke

Hconda07. Age told had stroke

Decimals Width

Source NHANES (adapted) Text What age were you when you were first told you had stroke? Interviewer Instruction ENTER AGE

Use Ask Hconda07 Modules Module Health_w1. *Health and disability module* Sections Section 1. *Individual interview*

Universe If (HCond = 7 And Sample Month Is Between June 2009 And Dec 2010) // Has been diagnosed as having had stroke



Source NHANES (adapted) Text Do you still have emphysema?

Options

1	Yes
2	No

Use Ask Hconds08 Modules Module Health_w1. *Health and disability module* Sections Section 1. *Individual interview* Universe

If (HCond = 8) // Has been diagnosed as having had emphysema

Hconda08. Age told had emphysema



Source

NHANES (adapted)

Text

What age were you when you were first told you had emphysema? Interviewer Instruction ENTER AGE

Use Ask Hconda08

Modules Module Health_w1. *Health and disability module* Sections

Section 1. Individual interview

Universe

If (HCond = 8) // Has been diagnosed as having had emphysema

Hconds09. Still has hyperthyroidism or an over-active thyriod

Source

NHANES (adapted)

Text

Do you still have hyperthyroidism or an over-active thyriod?

Options

1	Yes
2	No

Use

Ask Hconds09

Modules

 $\label{eq:module_health_w1.} \textit{Health and disability module}$

Sections

Section 1. Individual interview

Universe

If (HCond = 9) // Has been diagnosed as having had hyperthyroidism or an over-active thyriod

Hconda09. Age told had hyperthyroidism or an over-active thyriod

Decimals Width

Source

NHANES (adapted)

Text What age were you when you were first told you had hyperthyroidism or an over-active thyriod?

Interviewer Instruction

ENTER AGE

Use Ask Hconda09

Modules Module Health_w1. *Health and disability module*

Sections

Section 1. Individual interview

If (HCond = 9) // Has been diagnosed as having had hyperthyroidism or an over-active thyriod

Hconds10. Still has hypothyroidism or an under-active thyroid

Source NHANES (adapted) Text Do you still have hypothyroidism or an under-active thyroid?

Options

1	Yes
2	No

Use

Ask Hconds10

Modules

Module Health_w1. Health and disability module

Sections

Section 1. Individual interview

Universe

If (HCond = 10) // Has been diagnosed as having had hypothyroidism or an under-active thyroid

Hconda10. Age told had hypothyroidism or an under-active thyroid

Decimals Width

Source NHANES (adapted) Text What age were you when you were first told you had hypothyroidism or an under-active thyroid? Interviewer Instruction ENTER AGE

Use Ask Hcondal0

Modules

Module Health_w1. Health and disability module

Sections

Section 1. Individual interview

Universe

If (HCond = 10) // Has been diagnosed as having had hypothyroidism or an under-active thyroid

Hconds11. Still has chronic bronchitis

Source

NHANES (adapted) Text Do you still have chronic bronchitis?

Options

1	Yes
2	No

Use Ask Hconds11 Modules Module Health_w1. Health and disability module Sections Section 1. Individual interview Universe If (HCond = 11) // Has been diagnosed as having had chronic bronchitis

Hconda11. Age told had chronic bronchitis

Decimals Width
0 5

Source NHANES (adapted) Text What age were you when you were first told you had chronic bronchitis? Interviewer Instruction ENTER AGE Use Ask Hcondall Modules Module Health_w1. *Health and disability module* Sections

Section 1. Individual interview

Universe

If (HCond = 11) // Has been diagnosed as having had chronic bronchitis

Hconds12. Still has any kind of liver condition

Source

NHANES (adapted)

Text

Do you still have any kind of liver condition?

Options

1	Yes
2	No

Use Ask Hconds12

Modules Module Health_w1. *Health and disability module* Sections

Section 1. Individual interview

Universe

If (HCond = 12) // Has been diagnosed as having had any kind of liver condition

Hconda12. Age told had any kind of liver condition

Decimals Width

Source NHANES (adapted) Text What age were you when you were first told you had any kind of liver condition? Interviewer Instruction ENTER AGE

Use Ask Hconda12 Modules Module Health_w1. Health and disability module Sections Section 1. Individual interview Universe If (HCond = 12) // Has been diagnosed as having had any kind of liver condition

Hconds13. Still has cancer or malignancy

Source NHANES (adapted) Text

Do you still have cancer or malignancy?

Options

1	Yes
2	No

Use Ask Hconds13 Modules

Module Health_w1. *Health and disability module* Sections **Universe** If (*HCond* = 13) // Has been diagnosed as having had cancer or malignancy

Hconda13. Age told had cancer or malignancy

Decimals Width

Source NHANES (adapted)

Text

Sections

What age were you when you were first told you had cancer or malignancy? Interviewer Instruction

ENTER AGE

Use Ask Hcondal3 Modules Module Health_w1. *Health and disability module*

Section 1. Individual interview

Universe If (HCond = 13) // Has been diagnosed as having had cancer or malignancy

Hconds14. Still has diabetes

Source NHANES (adapted)

Text Do you still have diabetes?

Options

1	Yes
2	No

Use

Ask Hconds14 **Modules** Module Health_w1. *Health and disability module* **Sections** Section 1. *Individual interview*

Universe

If (HCond = 14) // Has been diagnosed as having had diabetes

Hconda14. Age told had diabetes

Decimals Width

Source NHANES (adapted) Text What age were you when you were first told you had diabetes? Interviewer Instruction ENTER AGE

Use Ask Hconda14 Modules Module Health_w1. *Health and disability module* Sections Section 1. *Individual interview* Universe If (HCond = 14) // Has been diagnosed as having had diabetes

Hconds15. Still has epilepsy

Source

NHANES (adapted) Text

Do you still have epilepsy?

Options

1	Yes
2	No

Use Ask Hconds15 Modules Module Health_w1. Health and disability module Sections Section 1. Individual interview Universe

If (HCond = 15) // Has been diagnosed as having had epilepsy



Decimals Width

Source NHANES (adapted) Text What age were you when you were first told you had epilepsy? Interviewer Instruction ENTER AGE

Use

Ask Hconda15 **Modules** Module Health_w1. *Health and disability module* **Sections** Section 1. *Individual interview* **Universe** If (HCond = 15) // Has been diagnosed as having had epilepsy

Hconds16. Still has high blood pressure

Source

NHANES (adapted)
Text

Do you still have high blood pressure?

Options

1	Yes
2	No

Use Ask Hconds16

Modules Module Health_w1. *Health and disability module*

Sections

Section 1. Individual interview

Universe

If (HCond = 16) // Has been diagnosed as having had high blood pressure

Hconda16. Age told had high blood pressure

Decimals Width



Source NHANES (adapted) Text What age were you when you were first told you had high blood pressure? Interviewer Instruction

ENTER AGE

Use Ask Hcondal6 Modules

Module Health_w1. *Health and disability module* **Sections**

Section 1. Individual interview

Universe

If (HCond = 16) // Has been diagnosed as having had high blood pressure

Hconds17. Still has clinical depression

Source

NHANES (adapted) Text Do you still have clinical depression?

Options

1	Yes
2	No

Use Ask Hconds17

Modules Module Health_w1. *Health and disability module* Sections

Section 1. Individual interview

Universe

If (HCond = 17) // Has been diagnosed as having had clinical depression

Hconda17. Age told had clinical depression

DecimalsWidth05

Source NHANES (adapted) Text What age were you when you were first told you had clinical depression? Interviewer Instruction ENTER AGE

Use Ask Hconda17 Modules Module Health_w1. Health and disability module Sections Section 1. Individual interview Universe

If (HCond = 17) // Has been diagnosed as having had clinical depression

Module Caring module

Use Caring_w1 Sections Section 1. Individual interview

Development Notes

Use

Compute CARING = from System Clock; Modules

Module Caring_w1. *Caring module* **Sections**

Section 1. Individual interview

Aidhh. Cares for sick/disabled/elderly in household

Source BHPS

Text

Is there anyone living with you who is sick, disabled or elderly whom you look after or give special help to (for example, a sick, disabled or elderly relative/husband/wife/friend etc)?

Interviewer Instruction F9 FOR HELP

Options

	•	
	1	Yes
ľ	2	No

Use Ask AidHH

Modules

Module Caring_w1. Caring module

Sections

Section 1. Individual interview

Universe

If ((HHGRID.HHSIZE - Number Of Absent Hhold Members) > 1) //More than one person in the household

Aidhua. PNO of (person) cared for

Source BHPS Scripting Notes Maximum number of mentions: 16 Text

Who do you look after? Interviewer Instruction

ENTER PERSON NUMBER(S) FROM HOUSEHOLD GRID CODE ALL THAT APPLY

Options

1	[hhgrid.hhgrid.name where hhgrid.hhgrid.pno = 1]
2	[hhgrid.hhgrid.name where hhgrid.hhgrid.pno = 2]
3	[hhgrid.hhgrid.name where hhgrid.hhgrid.pno = 3]
4	[hhgrid.hhgrid.name where hhgrid.hhgrid.pno = 4]
5	[hhgrid.hhgrid.name where hhgrid.hhgrid.pno = 5]
6	[hhgrid.hhgrid.name where hhgrid.hhgrid.pno = 6]
7	[hhgrid.hhgrid.name where hhgrid.hhgrid.pno = 7]
8	[hhgrid.hhgrid.name where hhgrid.hhgrid.pno = 8]
9	[hhgrid.hhgrid.name where hhgrid.hhgrid.pno = 9]
10	[hhgrid.hhgrid.name where hhgrid.hhgrid.pno = 10]
11	[hhgrid.hhgrid.name where hhgrid.hhgrid.pno = 11]
12	[hhgrid.hhgrid.name where hhgrid.hhgrid.pno = 12]
13	[hhgrid.hhgrid.name where hhgrid.hhgrid.pno = 13]
14	[hhgrid.hhgrid.name where hhgrid.hhgrid.pno = 14]
15	[hhgrid.hhgrid.name where hhgrid.hhgrid.pno = 15]
16	[hhgrid.hhgrid.name where hhgrid.hhgrid.pno = 16]

Ask AidHUA Modules Module Caring_w1. Caring module Sections Section 1. Individual interview Universe If ((HHGRID.HHSIZE - Number Of Absent Hhold Members) > 1) // More than one person in the household And If (AidHH = 1) // Resp cares for someone in the household



Source

BHPS

Text

Do you provide some regular service or help for any sick, disabled or elderly person not living with you?

Interviewer Instruction EXCLUDE HELP PROVIDED IN COURSE OF EMPLOYMENT F9 FOR HELP

Options

1	Yes
2	No

Use Ask AidXHH Modules Module Caring_w1. Caring module Sections

Section 1. Individual interview

Naidxhh. Number of non-residents cared for

Decimals Width
0 2

Source
BHPS
Text
How many people do you care for?

Use
Ask NAidXHH
Modules
Module Caring_w1. Caring module
Sections

Section 1. Individual interview Universe If (AidXHH = 1) // Non-resident cared for

Soft Check: If (NAidXHH > 5) // Number of non-residents cared for is greater than 5

Aidhu1. Caring: relation to 1st non-res dependent

Source BHPS

Text

Who is the first person that you look after or help? (What is their relationship to you?)

Interviewer Instruction CODE RELATIONSHIP OF FIRST PERSON MENTIONED TO RESPONDENT

Options

1	Parent/parent-in-law
2	Grandparent
3	Aunt/uncle
4	Other relative
5	Friend or neighbour

6	Client(s) of voluntary organisation
97	Other

Use

Ask AidHU1

Modules Module Caring_w1. Caring module Sections

Section 1. Individual interview

Universe

If (AidXHH = 1) // Non-resident cared for

Aidhu2. Caring: relation to 2nd non-res dependent

Source

BHPS

Text

Who is the second person that you look after or help? (What is their relationship to you?)

Interviewer Instruction

CODE RELATIONSHIP OF SECOND PERSON MENTIONED TO RESPONDENT

Options

1	Parent/parent-in-law
2	Grandparent
3	Aunt/uncle
4	Other relative
5	Friend or neighbour
6	Client(s) of voluntary organisation
97	Other

Use

Ask AidHU2

Modules

Module Caring_w1. Caring module

Sections

Section 1. Individual interview

Universe

If (AidXHH = 1) // Non-resident cared for And If (NAidXHH>1) // More than one non-resident cared for

Aidhrs. Hours per week spent caring

Source

BHPS

Text

Now thinking about everyone who you look after or provide help for both those living with you and not living with you - in total, how many hours do you spend each week looking after or helping (him/her/them)?

Interviewer Instruction

IF IT VARIES PROBE WHETHER USUALLY UNDER OR OVER 20 HOURS A WEEK INCLUDE CARE BOTH INSIDE AND OUTSIDE HOUSEHOLD F9 FOR HELP

Options

1	0 - 4 hours per week
2	5 - 9 hours per week
3	10 - 19 hours per week
4	20 - 34 hours per week
5	35 - 49 hours per week
6	50 - 99 hours per week
7	100 or more hours per week/continuous care
8	Varies under 20 hours
9	Varies 20 hours or more
97	Other

Use Ask AidHrs Modules Module Caring_w1. Caring module



Source

FACs

Text

Thinking about everyone who lives with you that you look after or provide help for - does this extra work looking after [NAME(S)] prevent you from doing a paid job or as much paid work as you might like to do? Would you say you are...

Interviewer Instruction READ OUT

Options

1	Unable to work at all
2	Unable to do as much paid work as you might
3	Or this doesn't prevent you from working?

Use

Ask AidEFT **Modules** Module Caring_w1. Caring module Sections

Section 1. Individual interview

Universe

If (DEMOGRAPHICS.JBSTAT <> 4 AND AIDHH = 1) //Job status is not retired and cares for someone in household

Module Employment Status History module

Use

Use Employmentstatushistory_w1
Sections

Section 1. Individual interview

Empstat. Time at start of employment status history module

Development Notes

Use Compute EMPSTAT = from System Clock; Modules Module Employmentstatushistory_w1. Employment Status History module Sections Section 1. Individual interview



Source UKHLS

Text

Can I just check, apart from taking a holiday or a gap year, did you leave full-time education between finishing at school and starting at college or university?

Options

1	Yes
2	No

Use Ask LGAPED Modules Module Employmentstatushistory_w1. Employment Status History module Sections

Universe

If (month = 1,2,3,4,5,6) // Sample month is January 2009 to June 2009
And If (INITIALCONDITIONS.FENOW = 3) // Still at college/university

Information Only

The next questions are about all periods in or out of employment since you left full-time education, even if they only lasted for a month. Please do not tell me about each job you have had, just about each period of paid employment or periods doing things like looking after the family, being unemployed or being in education.

Help

We want to know about changes in employment status, not specific job changes, so two consecutive events should never have the same status code e.g. an '02' followed by an '02'.

Temporary Variable Counter.

Type number

Use

Compute Counter = 0;

Leshst. Employment status

Source

BHPS

Text

Which description on this card [comes closest to what you first did after leaving full-time education]{LESHST = FIRST SPELL}/[best describes what you did next, even if it was only for a month?]{LESHST = SECOND SPELL ONWARDS}

Interviewer Instruction

DO NOT CODE EACH 'JOB' SEPARATELY. ONE PERIOD OF PAID EMPLOYMENT CAN INCLUDE MORE THAN ONE JOB

- F9 FOR HELP
- Showcard
- TBC

Options

0	Current status reached, no further changes
1	Self-employed
2	Full-time employed
3	Part-time employed
4	Unemployed
5	Retired
6	Maternity leave
7	Looking after family or home
8	Full-time student/at school
9	Long-term sick or disabled
10	On a government training scheme
11	National Service/War Service
12	Something else

Use

Ask LESHST

Modules

Module Employmentstatushistory_w1. Employment Status History module

Sections

Section 1. Individual interview

In Loops

'.oop until [current employment status reached]

Universe

If (month = 1,2,3,4,5,6) // Sample month is January 2009 to June 2009
And If ((INITIALCONDITIONS.SCHOOL = 2) OR (INITIALCONDITIONS.FENOW = 1) OR (INITIALCONDITIONS.FENOW = 2)

OR LGAPED = 1) // Never went to school or no longer in full-time education or still in full-time education but took a break between school and college/university

Leshem. Month employment status started

Decimals Width

Source BHPS (adapted) Text When did you start this period of being [LESHST]? Interviewer Instruction CODE MONTH AND YEAR PLEASE ENTER THE **MONTH** IF MONTH NOT KNOWN CODE SEASON

13 WINTER/DECEMBER 14 WINTER/JANUARY/FEBRUARY 15 SPRING 16 SUMMER 17 AUTUMN

Use

Ask LESHEM

Modules

Module Employmentstatushistory_w1. Employment Status History module

Sections

Section 1. Individual interview

In Loops

'.oop until [current employment status reached]

Universe

If (month = 1,2,3,4,5,6) // Sample month is January 2009 to June 2009

And If ((INITIALCONDITIONS.SCHOOL = 2) OR (INITIALCONDITIONS.FENOW = 1) OR (INITIALCONDITIONS.FENOW = 2) OR LGAPED = 1) // Never went to school or no longer in full-time education or still in full-time education but took a break between school and college/university And If (LESHST>0) // New employment status

Leshsy4. Year employment status started

Decimals Width 0 4

Source

BHPS (adapted) Interviewer Instruction PLEASE ENTER THE YEAR

Use

Ask LESHSY4

Modules

Module Employmentstatushistory_w1. *Employment Status History module* **Sections**

Section 1. Individual interview

In Loops

'.oop until [current employment status reached]

Universe

If (month = 1,2,3,4,5,6) // Sample month is January 2009 to June 2009 And If ((INITIALCONDITIONS.SCHOOL = 2) OR (INITIALCONDITIONS.FENOW = 1) OR (INITIALCONDITIONS.FENOW = 2) OR LGAPED = 1) // Never went to school or no longer in full-time education or still in full-time education but took a break between school and college/university And If (LESHST>0) // New employment status

Pj1soc00. soc of first job

Source

BHPS (adapted)

Text

What was the first job you had when you started working in [LESHEM] [LESHSY4]? Please tell me the exact job title and describe the work you did.

Interviewer Instruction

ENTER JOB TITLE DESCRIBE WORK DONE

Use

Ask PJ1SOC00

Modules

Module Employmentstatushistory_w1. Employment Status History module

Sections

Section 1. Individual interview

In Loops

'.oop until [current employment status reached]

Universe

If (month = 1,2,3,4,5,6) // Sample month is January 2009 to June 2009

And If ((INITIALCONDITIONS.SCHOOL = 2) OR (INITIALCONDITIONS.FENOW = 1) OR (INITIALCONDITIONS.FENOW = 2) OR LGAPED = 1) // Never went to school or no longer in full-time education or still in full-time education but took a break between school and college/university And If (LESHST = 1/2/3 & First Spell Of Employment) // Employed or self-employed and this is the first spell of employment

Pj1semp. Employed or self-employed, first job

DecimalsWidth01

Source BHPS

Use

Compute PJ1SEMP = using Response At LESHST. If LESHST = 1 Then PJ1SEMP = 2 'Self Employed'. If LESHST = 2 Or 3 Then PJ1SEMP = 1 'Employed'.;

Modules

Module Employmentstatushistory_w1. Employment Status History module

Sections

Section 1. Individual interview

In Loops

'.oop until [current employment status reached]

Universe

If (month = 1,2,3,4,5,6) // Sample month is January 2009 to June 2009

And If ((INITIALCONDITIONS.SCHOOL = 2) OR (INITIALCONDITIONS.FENOW = 1) OR (INITIALCONDITIONS.FENOW = 2) OR LGAPED = 1) // Never went to school or no longer in full-time education or still in full-time education but took a break between school and college/university And If (LESHST = 1/2/3 & First Spell Of Employment) // Employed or self-employed and this is the first spell of employment

Pj1boss. Hired employees, first job

Source

BHPS

Text

Did you have any employees?

Options

1	Yes
2	No

Use

Ask PJ1BOSS

Modules

Module Employmentstatushistory_w1. Employment Status History module

Sections

Section 1. Individual interview

In Loops

'.oop until [current employment status reached]

Universe

If (month = 1,2,3,4,5,6) // Sample month is January 2009 to June 2009 And If ((INITIALCONDITIONS.SCHOOL = 2) OR (INITIALCONDITIONS.FENOW = 1) OR (INITIALCONDITIONS.FENOW = 2) OR LGAPED = 1) // Never went to school or no longer in full-time education or still in full-time education but took a break between school and college/university And If (LESHST = 1/2/3 & First Spell Of Employment) // Employed or self-employed and this is the first spell of employment And If (PJISEMP = 2) // Self-employed

Pj1mngr. Managerial duties, first job

Source BHPS

Text

Did you have any managerial duties or were you supervising any other employees?

Options

1	Yes
2	No

Use Ask PJ1MNGR

In Loops

Modules

Module Employmentstatushistory_w1. Employment Status History module Sections

Section 1. Individual interview

'.oop until [current employment status reached]

Universe

If (month = 1,2,3,4,5,6) // Sample month is January 2009 to June 2009

And If ((INITIALCONDITIONS.SCHOOL = 2) OR (INITIALCONDITIONS.FENOW = 1) OR (INITIALCONDITIONS.FENOW = 2) OR LGAPED = 1) // Never went to school or no longer in full-time education or still in full-time education but took a break between school and college/university And If (LESHST = 1/2/3 & First Spell Of Employment) // Employed or self-employed and this is the first spell of employment And If (PJ1SEMP = 1) // Employee

END LOOP

Module Current Employment module

Use

Use Currentemployment_w1

Sections

Section 1. Individual interview

Jbhas. Did paid work last week

Source

BHPS

Text

Can I just check, did you do any paid work **last week** - that is in the seven days ending last Sunday - either as an employee or self-employed? **Interviewer Instruction**

F9 FOR HELP

Options



Use

Ask JBHAS

Modules

Module Currentemployment_w1. Current Employment module

Sections

Section 1. Individual interview



Source

Text

Even though you weren't working did you have a job that you were away from last week? Interviewer Instruction F9 FOR HELP

Options

1	Yes
2	No
3	Waiting to take up job

Use

Ask JBOFF

Modules

Module Currentemployment_w1. Current Employment module Sections

Section 1. Individual interview

Universe

If (JBHAS = 2) // Did not do any paid work last week



Text What was the main reason you were away from work last week? Interviewer Instruction F9 FOR HELP

Options

1	Maternity leave
2	Other leave/holiday
3	Sick/injured
4	Attending training course
5	Laid off/on short time
6	On strike
7	Other personal/family reasons
97	Other reasons

Use

Ask JBOFFY

Modules

Module Currentemployment_w1. Current Employment module

Sections

Section 1. Individual interview

Universe

If (JBHAS = 2) // Did not do any paid work last week And If (JBHAS = 2 AND JBOFF = 1) // Did not do paid work last week but does have a job

Jbterm1. Current job: permanent or temporary

Source BHPS Text Leaving aside your own personal intentions and circumstances, is your job... Interviewer Instruction READ OUT F9 FOR HELP

Options

1	A permanent job
2	Or is there some way that it is not permanent?

Use

Ask JBTERM1

Modules

Module Currentemployment_w1. *Current Employment module* **Sections**

Section 1. Individual interview

Universe

If (JBHAS = 1 OR JBOFF = 1) // Has a job

Jbterm2. Type of non-permanent job

Source BHPS Text

In what way is the job not permanent, is it... Interviewer Instruction READ OUT

Options

1	Seasonal work
2	Done under contract for a fixed period or a fixed task
3	Agency temping
4	Casual type of work
97	Or is there some other way that it is not permanent?

Use Ask JBTERM2 Modules Module Currentemployment_w1. *Current Employment module* Section 1. Individual interview

Universe If (JBHAS = 1 OR JBOFF = 1) // Has a job And If (JBTERM1 = 2) // Job is not permanent

Jbsic07. Industry (SIC07) of employer: current job

Source

BHPS, revised as per ONS & LFS

Text

What does the firm/organisation you work for mainly make or do (at the place where you work)?

Interviewer Instruction

PROBE MANUFACTURING OR PROCESSING OR DISTRIBUTION ETC. AND MAIN GOODS PRODUCED, MATERIALS USED, WHOLESALE OR RETAIL ETC. INFORMATION ON INDUSTRY IS NECESSARY TO DISTINGUISH BETWEEN SOME OCCUPATIONS AT THE DETAILED LEVEL. DESCRIBE FULLY. F9 FOR HELP

Use

Ask JBSIC07

Modules

Module Currentemployment_w1. Current Employment module Sections

500000

Section 1. Individual interview

Universe

If (JBHAS = 1 OR JBOFF = 1) // Has a job

Jbsoc00. Occupation (SOC2000): current job

Source BHPS

Notes

During sample months JA1 to JU1 (January to June 2009) this question did not include the interviewer instruction 'AND DESCRIBE THE WORK DONE' as this was part of a subsequent question (JBSOC00b)

Text

What was your main job last week?

Interviewer Instruction

ENTER JOB TITLE AND DESCRIBE THE WORK DONE IF MORE THAN ONE JOB, MAIN JOB IS THE JOB WITH MOST HOURS. IF EQUAL HOURS THEN MAIN JOB IS JOB THAT IS HIGHEST PAID. F9 FOR HELP

Use

Ask JBSOC00

Modules

Module Currentemployment_w1. Current Employment module

Sections

Section 1. Individual interview

Universe

If (JBHAS = 1 OR JBOFF = 1) // Has a job

Jbsoc00b. Occupation job tasks: current job

Source BHPS

Notes

Question only asked during sample months JA1 to JU1 (January to June 2009)

Text

What do you mainly do in your job?

Interviewer Instruction

CHECK SPECIAL QUALIFICATIONS/TRAINING NEEDED TO DO THE JOB. DESCRIBE FULLY WORK DONE

Use Ask JBSOC00b

Modules
Module Currentemployment_w1. Current Employment module

Sections

Section 1. Individual interview

If (JBHAS = 1 OR JBOFF = 1) // Has a job And If (month = 1,2,3,4,5,6) // Sample month is January 2009 to June 2009

Jbsemp. Employed or self-employed: current job

Source

BHPS

Text

Are you an employee or self-employed? Interviewer Instruction F9 FOR HELP

Options

1	Employee
2	Self-employed

Use

Ask JBSEMP

Modules
Module Currentemployment_w1. Current Employment module

Sections

Section 1. Individual interview

Universe

If (JBHAS = 1 OR JBOFF = 1) // Has a job

Jbbgdat. Date started current job

Source BHPS (adapted) Text And on what date did you start working in your present job? If you have been promoted or changed grades, please give me the date of that change. Otherwise please give me the date when you started doing the job you are doing now for your present employer. Interviewer Instruction PLEASE ENTER THE DAY/MONTH/YEAR IF FULL DATE NOT KNOWN, RECORD AS DK AND ENTER SEPARATE DAY, MONTH AND YEAR WHERE KNOWN AT SUBSEQUENT QUESTIONS. Use Ask JBBGDat Modules Module Currentemployment_w1. Current Employment module

Sections

Section 1. Individual interview

Universe If (JBHAS = 1 OR JBOFF = 1) // Has a job

Hard Check: If (Resp Under 14 When Started Job)

Hard Check: If (Job Start Date After Date Of Interview)



Decimals Width
0 2

Source BHPS (adapted) Interviewer Instruction PLEASE ENTER THE DAY

Use Ask JBBGD

Modules Module Currentemployment_w1. Current Employment module Sections Section 1. Individual interview If (JBHAS = 1 OR JBOFF = 1) // Has a job And If (JBBGDat = DK) // Date started current job not known

Jbbgm. Month started current job

Source BHPS (adapted)

Interviewer Instruction PLEASE ENTER THE MONTH

Options

-	
1	January
2	February
3	March
4	April
5	May
6	June
7	July
8	August
9	September
10	October
11	November
12	December

Use

Ask JBBGM

Modules Module Currentemployment_w1. Current Employment module Sections

Section 1. Individual interview

Universe

If (JBHAS = 1 OR JBOFF = 1) // Has a job And If (JBBGDat = DK) // Date started current job not known





Source BHPS (adapted) Interviewer Instruction PLEASE ENTER THE YEAR

Use Ask JBBGY

Modules
Module Currentemployment_w1. Current Employment module

Sections

Section 1. Individual interview

Universe If (JBHAS = 1 OR JBOFF = 1) // Has a job And If (JBBGDat = DK) // Date started current job not known

Module Employees module

Use Employees_w1

Sections Section 1. Individual interview



Source BHPS

Text

Do you have any managerial duties or do you supervise any other employees?

F9 FOR HELP

Options

1	Manager
2	Foreman/supervisor
3	NOT manager or supervisor

Use

Ask JbMngr

Modules

Module Employees_w1. Employees module

Sections

Section 1. Individual interview

Universe

If (CURRENTEMPLOYMENT.JBSEMP = 1) // Employee

Jbsize. No. employed at workplace: current job

Source BHPS

Text

How many people are employed at the place where you work?

Interviewer Instruction

INCLUDE ALL EMPLOYEES INCLUDING PART-TIME AND SHIFT WORKERS. EXCLUDE VOLUNTEERS. F9 FOR HELP

Options

1	1 - 2
2	3 - 9
3	10 - 24
4	25 - 49
5	50 - 99
6	100 - 199
7	200 - 499
8	500 - 999
9	1000 or more
10	Dont know but fewer than 25
11	Dont know but 25 or more

Use Ask JbSize Modules Module Employees_w1. Employees module Sections Section 1. Individual interview Universe If (CURRENTEMPLOYMENT.JBSEMP = 1) // Employee

Jbsect. Private company

Source

IHS

Text

Do you work for a private firm or business or other limited company or do you work for some other type of organisation?

Options

1	Private firm or business, a limited company
2	Other type of organisation

Use Ask JbSect Modules Module Employees_w1. Employees module Sections

Jbsectpub. Non-private organisation

Source

IHS

Text

TBC

What kind of non-private organisation do you work for? **Showcard**

Options

1	A public limited company (check it is not code 1 at JbSect)
2	A nationalised industry/state corporation
3	Central government or civil service
4	Local government or council (including police, fire services and local authority controlled schools/colleges)
5	A university or other grant-funded education establishment
6	A health authority or NHS trust
7	A charity, voluntary organisation or trust
8	The armed forces
9	Some other kind of organisation

Use Ask JbSectPub

Modules

Module Employees_w1. Employees module

Sections

Section 1. Individual interview

Universe

If (CURRENTEMPLOYMENT.JBSEMP = 1) // Employee
And If (JbSect = 2) // Work for a non-private organisation

Jbhrs. No. of hours normally worked per week

Decimals Width 2 5

Source BHPS

Scripting Notes Allow fractional hours

Text

Thinking about your (main) job, how many hours, excluding overtime and meal breaks, are you expected to work in a normal week? Interviewer Instruction

IF NO NORMAL HOURS ASK FOR AVERAGE HOURS F9 FOR HELP

Use Ask JbHrs

Modules Module Employees_w1. Employees module

Sections

Section 1. Individual interview

Universe

If (CURRENTEMPLOYMENT.JBSEMP = 1) // Employee



Decimals Width

Interviewer Instruction IF NO USUAL HOURS, ASK FOR AVERAGE HOURS IF NONE CODE 0 F9 FOR HELP

Use

Ask JbOt

Modules

Module Employees_w1. Employees module

Sections

Section 1. Individual interview

Universe

If (CURRENTEMPLOYMENT.JBSEMP = 1) // Employee

Jbotpd. No. of hours worked as paid overtime



Source BHPS

Text

How much of that overtime is usually paid? Interviewer Instruction

IF NO USUAL HOURS, ASK FOR AVERAGE HOURS IF NO PAID OVERTIME CODE 0 F9 FOR HELP

Use Ask JbOtPd

Modules

Module Employees_w1. Employees module Sections

Section 1. Individual interview

Universe

If (CURRENTEMPLOYMENT.JBSEMP = 1) // Employee
And If (JbOt > 0) // Usually work overtime



Source

BHPS Text Do you work mainly... Interviewer Instruction READ OUT F9 FOR HELP

Options

1	At home
2	At your employer's premises
3	Driving or travelling around
4	Or at one or more other places?
97	SPONTANEOUS Other

Use

Ask JbPl

Modules

Module Employees_w1. Employees module Sections Section 1. Individual interview Universe If (CURRENTEMPLOYMENT.JBSEMP = 1) // Employee



Decimals Width

Source BHPS Text About how long does it usually take for you to get to work each day, door to door (in minutes)? Interviewer Instruction ONE WAY JOURNEY ONLY IF NO USUAL GIVE AVERAGE MINUTES IF DOESNT APPLY ENTER 0 F9 FOR HELP Use Ask JbTTWT Modules Module Employees_w1. Employees module Sections Section 1. Individual interview Universe

If (CURRENTEMPLOYMENT.JBSEMP = 1) // Employee And If (JbPl 2/3/4) // Work somewhere other than at home

Soft Check: If (JBTTWT > = 70 Minutes) // Journey to work is greater than or equal to 70 minutes

Workdis. Distance from work Decimals Width 0 3 Source DEFRA (adapted) Notes This question was only asked during sample months JA1 to JU1 (January to June 2009) Text About how far, in miles, do you live from your usual place of work? Interviewer Instruction PROBE FOR ESTIMATE IF NECESSARY ENTER NUMBER OF MILES IF DOES NOT APPLY ENTER '0' IF LESS THAN ONE MILE ENTER '1' Use Ask WorkDis Modules Module Employees_w1. Employees module Sections Section 1. Individual interview Universe If (CURRENTEMPLOYMENT.JBSEMP = 1) // Employee And If (JbPl 2/3/4) // Work somewhere other than at home And If (month = 1,2,3,4,5,6) // Sample month is January 2009 to June 2009 Worktrav. Mode of transport for journey to work Source DEFRA (adapted)

Text

And how do you usually get to your place of work?

Interviewer Instruction

IF MORE THAN ONE MODE OF TRANSPORT, PROBE FOR MODE USED FOR THE PART OF THE JOURNEY THAT IS FURTHEST IN DISTANCE IF CANNOT SPECIFY ONE MODE ONLY, RECORD AS 'OTHER'

Showcard

TBC

1	Drive myself by car or van
2	Get a lift with someone from household
3	Get a lift with someone outside the household
4	Motorcycle/moped/scooter
5	Taxi/minicab
6	Bus/coach
7	Train
8	Underground/Metro/Tram/Light railway

9	Cycle
10	Walk
97	Other

Use

Ask WorkTrav

Modules

Module Employees_w1. Employees module

Sections

Section 1. Individual interview

Universe

If (CURRENTEMPLOYMENT.JBSEMP = 1) // Employee And If (JbPl 2/3/4) // Work somewhere other than at home





Source

BHPS

Text

The last time you were paid, what was your gross pay - that is including any overtime, bonuses, commission, tips or tax refund but before any deductions for tax, National Insurance or pension contributions, union dues and so on?

Interviewer Instruction

IF DON'T KNOW/CAN'T REMEMBER PROBE FOR APPROXIMATE AMOUNT ENTER TO NEAREST POUND RESPONDENT TO CHECK PAYSLIP IF POSSIBLE F9 FOR HELP

Use

Ask PayGL

Modules

Module Employees_w1. Employees module

Sections

Section 1. Individual interview

Universe

if (CURRENTEMPLOYMENT.JBSEMP = 1) // Employee

Paygwc. Pay period: gross pay

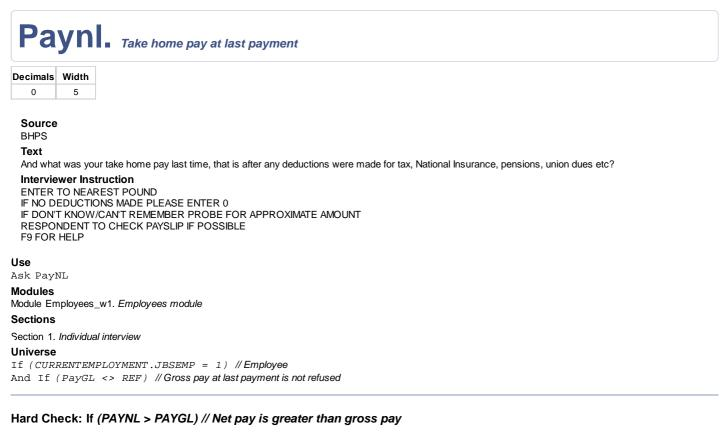
Source BHPS Scripting Notes Code 96 is exclusive Text How long a period did that cover? Interviewer Instruction F9 FOR HELP

0	Per hour
1	One week
2	Two weeks
3	Three weeks
4	Four weeks
5	Calender month
6	Two calender months
7	Eight times a year
8	Nine times a year
9	Ten times a year
13	Three months/13 weeks
26	Six months/26 weeks
52	One year/12 months/52 weeks
90	Less than once a week
95	One off/lump sum
96	None of these

Modules Module Employees_w1. Employees module Sections Section 1. Individual interview

Universe

If (CURRENTEMPLOYMENT.JBSEMP = 1) // Employee And If (PayGL = 1..9999997) // Gross pay at last payment provided



Hard Check: If (PAYNL = PAYGL) // Net pay is the same as gross pay

Soft Check: If (PAYNL > 0 AND PAYNL*2 < PAYGL) // Net pay multiplied by two is less than gross pay

Paynwc. Pay period: take home pay

Source BHPS Scripting Notes Code 96 is exclusive Text How long a period did that cover? Interviewer Instruction F9 FOR HELP

Per hour
One week
Two weeks
Three weeks
Four weeks
Calender month
Two calender months
Eight times a year
Nine times a year
Ten times a year
Three months/13 weeks
Six months/26 weeks
One year/12 months/52 weeks
Less than once a week
One off/lump sum
None of these

Ask PayNWC

Modules Module Employees_w1. Employees module Sections

Section 1. Individual interview

Universe

If (CURRENTEMPLOYMENT.JBSEMP = 1) // Employee And If (PayGL <> REF) // Gross pay at last payment is not refused And If (PayNL = 1..9999997) // Take home pay at last payment provided



Source

BHPS

Text

Your take home pay last time was £ [PAYNL] {if PAYNL] greater than 0} / [PAYGL] {if PAYNL = 0}. Is this the amount you usually receive (before any statutory sick pay or statutory maternity, paternity or adoption pay)?

Interviewer Instruction

F9 FOR HELP

Options

1	Yes
2	No

Use Ask PayUSL

Modules

Module Employees_w1. Employees module Sections

Section 1. Individual interview

Universe

If (CURRENTEMPLOYMENT.JBSEMP = 1) // Employee And If (PayNL = 1..9999997 | PayGL = 1..9999997) // Take home pay or gross pay at last payment provided





Source BHPS Text

How much are you usually paid?

Interviewer Instruction IF NO USUAL GIVE AVERAGE IF DON'T KNOW/CAN'T REMEMBER PROBE FOR APPROXIMATE AMOUNT ENTER TO NEAREST POUND

Use Ask PayU Modules Module Employees_w1. Employees module Sections

Section 1. Individual interview

Universe

If (CURRENTEMPLOYMENT.JBSEMP = 1) // Employee And If (PayNL = 1..9999997 | PayGL = 1..9999997) // Take home pay or gross pay at last payment provided And If (PayUSL = 2) // Last pay was not what is usually received



Source BHPS Scripting Notes Code 96 is exclusive Text How long a period did that cover?

Interviewer Instruction F9 FOR HELP

Options

0 Per hour	
1 One week	
2 Two weeks	
3 Three weeks	
4 Four weeks	
5 Calender mor	nth
6 Two calender	months
7 Eight times a	year
8 Nine times a	year
9 Ten times a y	ear
13 Three months	/13 weeks
26 Six months/2	6 weeks
52 One year/12 r	months/52 weeks
90 Less than one	ce a week
95 One off/lump	sum
96 None of these)

Use

Ask PayUWC

Modules

Module Employees_w1. *Employees module*

Sections

Section 1. Individual interview

Universe

If (CURRENTEMPLOYMENT.JBSEMP = 1) // Employee
And If (PayNL = 1..9999997 | PayGL = 1..9999997) // Take home pay or gross pay at last payment provided
And If (PayUSL = 2) // Last pay was not what is usually received
And If (PAYU <> MIS | DK | REF) // Usual pay is not missing, dont know or refused



Source

BHPS Text

And is that before or after any deductions for tax, National Insurance, union dues and so on or are there usually no deductions at all made from your salary?

Options

1	Before deductions
2	After deductions
3	No deductions

Use

Ask PayUG

Modules Module Employees_w1. Employees module

Sections

Section 1. Individual interview

Universe

If (CURRENTEMPLOYMENT.JBSEMP = 1) // Employee
And If (PayNL = 1..9999997 | PayGL = 1..9999997) // Take home pay or gross pay at last payment provided
And If (PayUSL = 2) // Last pay was not what is usually received
And If (PAYU <> MIS | DK | REF) // Usual pay is not missing, dont know or refused



Source BHPS

Text

How is your pay calculated, in particular are you salaried or paid by the hour?

Options

	1	Salaried
	2	Basic salary plus commission
	3	Paid by the hour
Г	97	Other

Use

Ask PayTyp

Modules

Module Employees_w1. *Employees module* **Sections**

Sections

Section 1. Individual interview

Universe

If (CURRENTEMPLOYMENT.JBSEMP = 1) // Employee



Source

BHPS

Text

If you were to work more hours than usual during some week, would you receive additional pay for these extra hours of work?

Options

1	Yes
2	No
3	Sometimes/depends

Use

Ask PVTPay

Modules Module Employees_w1. Employees module

Sections

Section 1. Individual interview

Universe

If (CURRENTEMPLOYMENT.JBSEMP = 1) // Employee And If (PayTyp = 1/2/97) // Pay type is not hourly



Source BHPS

Text

About how much would you be paid per hour for those extra hours?

Interviewer Instruction

CODE WHETHER AMOUNT GIVEN OR NOT, THEN IF AMOUNT GIVEN CODE AT NEXT QUESTION

Options

0	Amount entered
1	No set amount/varies

Use

Ask ExtNsa

Modules

Module Employees_w1. *Employees module* Sections

Section 1. Individual interview

Universe

If (CURRENTEMPLOYMENT.JBSEMP = 1) // Employee And If (PayTyp = 1/2/97) // Pay type is not hourly And If (PVTPay = 1) // Receive additional pay for extra hours worked

Extrate. Extra pay hourly rate

Decimals Width 2 6

Source BHPS

Interviewer Instruction CODE AMOUNT PAID PER HOUR FOR EXTRA HOURS ENTER POUNDS AND PENCE

Use

Ask ExtRate

Modules Module Employees_w1. Employees module Sections

Section 1. Individual interview

Universe

If (CURRENTEMPLOYMENT.JBSEMP = 1) // Employee And If (PayTyp = 1/2/97) // Pay type is not hourly And If (PVTPay = 1) // Receive additional pay for extra hours worked And If (ExtNsa = 0) // Receive additional pay for extra hours worked

Soft Check: If (ExtRate < 5.52) // Paid less than 5.52 for extra hours

Soft Check: If (ExtRate > 50.00) // Paid more than 50.00 for extra hours



Source BHPS Interviewer Instruction CODE WHETHER EXACT OR ESTIMATED AMOUNT ENTERED

Options

1	Exact amount
2	Estimated amount

Use

Ask ExtRest Modules Module Employees_w1. Employees module Sections

Section 1. Individual interview

Universe

If (CURRENTEMPLOYMENT.JBSEMP = 1) // Employee And If (PayTyp = 1/2/97) // Pay type is not hourly And If (PVTPay = 1) // Receive additional pay for extra hours worked And If (ExtNsa = 0) // Receive additional pay for extra hours worked And If (ExtRate > 0) // Extra pay rate provided



Source BHPS

Text

What is your hourly rate of pay for your basic hours of work?

Interviewer Instruction

CODE WHETHER AMOUNT GIVEN OR NOT, THEN IF AMOUNT GIVEN CODE AT NEXT QUESTION

Options

0	Amount entered
1	No set amount per hour/varies

Use

Ask BasNsa **Modules** Module Employees_w1. *Employees module*

Sections

Section 1. Individual interview

Universe

If (CURRENTEMPLOYMENT.JBSEMP = 1) // Employee
And If (PayTyp = 3) // Paid by the hour



Decimals Width 2 6

Source BHPS

Interviewer Instruction CODE AMOUNT PAID PER HOUR FOR BASIC HOURS ENTER POUNDS AND PENCE

Use Ask BasRate

Modules Module Employees_w1. Employees module Sections

Dections

Section 1. Individual interview Universe

If (CURRENTEMPLOYMENT.JBSEMP = 1) // Employee
And If (PayTyp = 3) // Paid by the hour
And If (BasNsa = 0) // Paid by the hour

Soft Check: If (BasRate < 5.52) // Paid less than 5.52 for basic hours

Soft Check: If (BasRate > 50.00) // Paid more than 50.00 for basic hours

Basrest. Estimated amount - hourly basic pay rate

Source

BHPS

Interviewer Instruction

CODE WHETHER EXACT OR ESTIMATED AMOUNT ENTERED FOR BASIC HOURS

Options

 1
 Exact amount

 2
 Estimated amount

Use

Ask BasRest

Modules Module Employees_w1. Employees module

Sections

Section 1. Individual interview

Universe

If (CURRENTEMPLOYMENT.JBSEMP = 1) // Employee And If (PayTyp = 3) // Paid by the hour And If (BasNsa = 0) // Paid by the hour And If (BasRate > 0) // Hourly rate for basic pay provided



Source BHPS Text What is your hourly rate of pay for overtime? Interviewer Instruction CODE WHETHER AMOUNT GIVEN OR NOT, THEN IF AMOUNT GIVEN CODE AT NEXT QUESTION Options

.

1	No set amount per hour/varies
2	No paid overtime

Use

Ask OvtNsa

Modules Module Employees_w1. Employees module Sections

Continue de la 11.11.

Section 1. Individual interview

Universe If (CURRENTEMPLOYMENT.JBSEMP = 1) //Employee And If (PayTyp = 3) //Paid by the hour And If (BasNsa <> REF) //Hourly rate of pay not refused

Ovtrate. Overtime pay hourly rate

DecimalsWidth26

Source BHPS Interviewer Instruction CODE AMOUNT PAID PER HOUR FOR OVERTIME ENTER POUNDS AND PENCE Use Ask OvtRate Modules Module Employees_w1. Employees module Sections Section 1. Individual interview Universe If (CURRENTEMPLOYMENT.JBSEMP = 1) // Employee And If (PayTyp = 3) // Paid by the hour And If (BasNsa <> REF) // Hourly rate of pay not refused

And If (BasNsa <> REF) // Hourly rate of pay not refused And If (OvtNsa = 0) // Hourly rate for overtime provided

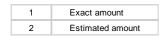
Soft Check: If (OvtRate < 5.52) // Paid less than 5.52 for overtime hours

Soft Check: If (OvtRate > 50.00) // Paid more than 50.00 for overtime hours

Ovtrest. Estimated amount - hourly overtime rate

Source BHPS Interviewer Instruction CODE WHETHER EXACT OR ESTIMATED AMOUNT ENTERED FOR OVERTIME

Options



Use

Ask OvtRest

Modules Module Employees_w1. Employees module

Sections

Section 1. Individual interview

Universe

If (CURRENTEMPLOYMENT.JBSEMP = 1) // Employee
And If (PayTyp = 3) // Paid by the hour
And If (BasNsa <> REF) // Hourly rate of pay not refused
And If (OvtNsa = 0) // Hourly rate for overtime provided
And If (OvtRate > 0) // Hourly rate for overtime provided



Source BHPS

Text

Does your present employer run a pension scheme or superannuation scheme for which you are eligible?

Interviewer Instruction

INCLUDE CONTRIBUTORY AND NON-CONTRIBUTORY SCHEMES

Options

1	Yes
2	No

Use Ask JBPEN Modules Module Employees_w1. Employees module Sections Section 1. Individual interview Universe If (CURRENTEMPLOYMENT.JBSEMP = 1) // Employee

Jbpenm. Pension: member of employers scheme

Source

BHPS Text

Do you belong to your employer's pension scheme?

Options

1	Yes
2	No

Use Ask JBPENM

Modules Module Employees_w1. Employees module Sections

Section 1. Individual interview

Universe

If (CURRENTEMPLOYMENT.JBSEMP = 1) // Employee And If (JBPEN = 1) // Employer runs pension scheme

Module Self employment module

Use

Use Selfemployment_w1

Sections

Section 1. Individual interview



Development Notes

Use Compute SELFEMP = from System Clock; Modules Module Selfemployment_w1. Self employment module Sections Section 1. Individual interview



BHPS Text Do you have any employees? Interviewer Instruction F9 FOR HELP

Options

1	Yes
2	No

Use

Ask JSBOSS

Modules
Module Selfemployment_w1. Self employment module
Sections

Section 1. Individual interview

Universe

If (CURRENTEMPLOYMENT.JBSEMP = 2) // Self-employed



Source

BHPS

Text

How many people do you employ?

Options

1	1 - 2
2	3 - 9
3	10 - 24
4	25 - 49
5	50 - 99
6	100 - 199
7	200 - 499
8	500 - 999
9	1000 or more
10	Dont know but fewer than 25
11	Dont know but 25 or more

Use

Ask JSSIZE

Modules

Module Selfemployment_w1. Self employment module

Sections

Section 1. Individual interview

Universe

If (CURRENTEMPLOYMENT.JBSEMP = 2) //Self-employed And If (JSBOSS = 1) //Have employees

Jshrs. S/emp: hours normally worked per week



Source BHPS Text How many hours in total do you usually work in a week in your job? Interviewer Instruction IF NO USUAL, GIVE AVERAGE WRITE IN HOURS

Use

Ask JSHRS

Modules
Module Selfemployment_w1. Self employment module
Sections

Section 1. Individual interview

Universe

If (CURRENTEMPLOYMENT.JBSEMP = 2) // Self-employed

Soft Check: If (JSHRS > 50) // Works more than 50 hours per week

Jstypeb. S/emp: nature of employment

Source BHPS Text Which of these best describes your employment situation... Interviewer Instruction READ OUT F9 FOR HELP

Options

1	Running a business or a professional practice
2	Partner in a business or a professional practice
3	Working for myself
4	A sub-contractor
5	Doing freelance work
6	Or self-employed in some other way?
4	A sub-contractor Doing freelance work

Use Ask JSTYPEB Modules

Module Selfemployment_w1. Self employment module Sections Section 1. Individual interview Universe If (CURRENTEMPLOYMENT.JBSEMP = 2) // Self-employed

JSACCS. S/emp: draws up profit/loss accounts

Source BHPS

Text

In this job/business are annual business accounts prepared for the Inland Revenue for tax purposes?

Options

1	Yes
2	No
3	Not yet but will be

Use Ask JSACCS Modules Module Selfemployment_w1. Self employment module

Jspart. S/emp: own account or partnership

Source

BHPS

Text

Are you working on your own account or are you in partnership with someone else?

Options

1	Own account (sole owner)
2	In partnership

Use

Ask JSPART

Modules

Module Selfemployment_w1. Self employment module

Sections

Section 1. Individual interview

Universe

If (CURRENTEMPLOYMENT.JBSEMP = 2) // Self-employed And If (JSACCS = 1) // Annual business accounts are prepared for the Inland Revenue

Jsprbm. S/emp: date accounts began: month

Source

BHPS

Text

What is the most recent period for which accounts have been prepared for the Inland Revenue?

Interviewer Instruction

INCLUDE IF PREPARED BY ACCOUNTANT PLEASE ENTER THE **BEGINNING MONTH** F9 FOR HELP

Options

1	January
2	February
3	March
4	April
5	May
6	June
7	July
8	August
9	September
10	October
11	November
12	December

Use

Ask JSPRBM

Modules
Module Selfemployment_w1. Self employment module

Sections

Section 1. Individual interview

Universe

If (CURRENTEMPLOYMENT.JBSEMP = 2) // Self-employed And If (JSACCS = 1) // Annual business accounts are prepared for the Inland Revenue

Jsprby4. S/emp: date accounts began: year

Decimals Width

Source BHPS Interviewer Instruction PLEASE ENTER THE BEGINNING YEAR

Use

Ask JSPRBY4

Modules

Module Selfemployment_w1. Self employment module Sections

Section 1. Individual interview

Universe

If (CURRENTEMPLOYMENT.JBSEMP = 2) // Self-employed And If (JSACCS = 1) // Annual business accounts are prepared for the Inland Revenue

Jsprem. S/emp: date accounts ended: month

Source BHPS Interviewer Instruction PLEASE ENTER THE ENDING MONTH

Options

1	January
2	February
3	March
4	April
5	May
6	June
7	July
8	August
9	September
10	October
11	November
12	December

Use

Ask JSPREM

Modules

Module Selfemployment_w1. Self employment module

Sections

Section 1. Individual interview

Universe

If (CURRENTEMPLOYMENT.JBSEMP = 2) // Self-employed And If (JSACCS = 1) // Annual business accounts are prepared for the Inland Revenue



DecimalsWidth04

Source BHPS Interviewer Instruction PLEASE ENTER THE ENDING YEAR

Use Ask JSPREY4 Modules Module Selfemployment_w1. Self employment module Sections Section 1. Individual interview Universe If (CURRENTEMPLOYMENT.JBSEMP = 2) // Self-employed

And If (JSACCS = 1) // Annual business accounts are prepared for the Inland Revenue

Jsprf. S/emp: net profit in last yearly account

Decimals	Width
0	7

Source BHPS

Text

What was the amount of (your share of) the profit or loss figure shown on these accounts for this period?

Interviewer Instruction

IF DON'T KNOW / CAN'T REMEMBER PROBE FOR APPROXIMATE AMOUNT WRITE IN TO NEAREST \pounds F9 FOR HELP

Use Ask JSPRF

Modules

Module Selfemployment_w1. Self employment module

Sections

Section 1. Individual interview

Universe

If (CURRENTEMPLOYMENT.JBSEMP = 2) // Self-employed And If (JSACCS = 1) // Annual business accounts are prepared for the Inland Revenue

Jspris. Sole accounts: Whether profit/loss

Source BHPS

Text Does this figure relate to profit or loss?

Options

1	Profit/earnings
2	Loss

Use

Ask JSPRLS

Modules Module Selfemployment_w1. Self employment module Sections

Section 1. Individual interview

Universe

If (CURRENTEMPLOYMENT.JBSEMP = 2) // Self-employed And If (JSACCS = 1) // Annual business accounts are prepared for the Inland Revenue And If (JSPRF <> MIS/DK/REF) // Net profit last year is not missing, dont know or refused

Source

BHPS

Text

Can i just check, is that figure before deduction of income tax?

Options

1	Yes, before tax
2	No, after tax

Use

Ask JSPRTX

Modules

Module Selfemployment_w1. Self employment module

Sections

Section 1. Individual interview

Universe

If (CURRENTEMPLOYMENT.JBSEMP = 2) // Self-employed And If (JSACCS = 1) // Annual business accounts are prepared for the Inland Revenue And If (JSPRF <> MIS | DK | REF) // Net profit last year is not missing, dont know or refused And If (JSPRLS = 1) // Amount stated refers to profit/earnings

Jsprni. Sole accounts: whether before NI

Source BHPS

Text

And is that figure before deduction of National Insurance?

Options

1	Yes, before NI
2	No, after NI

Use

Ask JSPRNI

Modules

Module Selfemployment_w1. Self employment module

Sections

Section 1. Individual interview

Universe

If (CURRENTEMPLOYMENT.JBSEMP = 2) // Self-employed And If (JSACCS = 1) // Annual business accounts are prepared for the Inland Revenue And If (JSPRF <> MIS | DK | REF) // Net profit last year is not missing, dont know or refused And If (JSPRLS = 1) // Amount stated refers to profit/earnings

Jspayu. Average income from job/business

Decimals	Width
0	7

Source BHPS

Text

After paying for any materials, equipment or goods that you use(d) in your work, what was your weekly or monthly income, on average, from this job/business over the last 12 months?

Interviewer Instruction

IF DON'T KNOW / CAN'T REMEMBER PROBE FOR APPROXIMATE AMOUNT

Use

Ask JSPAYU

Modules

Module Selfemployment_w1. Self employment module Sections

Section 1. Individual interview

Universe

If (CURRENTEMPLOYMENT.JBSEMP = 2) // Self-employed And If (JSACCS = 2/3) // Business accounts have not yet been prepared for Inland Revenue

Jspayw. Job/business income: pay period (weeks)

Source

BHPS

Text

Was that weekly or monthly income?

Options

1	Weekly income
2	Monthly income
97	Other

Use

Ask JSPAYW

Modules

Module Selfemployment_w1. Self employment module Sections

Section 1. Individual interview

Universe

If (CURRENTEMPLOYMENT.JBSEMP = 2) // Self-employed

And If (JSACCS = 2|3) // Business accounts have not yet been prepared for Inland Revenue

And If (JSPAYU <> MIS | DF | REF) // Average income from job/business is not missing, dont know or refused

JSpytx. Job/business income: whether before tax

Source

BHPS Text

Can i just check, is that figure before deduction of income tax?

Options

1	Yes, before tax
2	No, after tax

Use

Ask JSPYTX

Modules

Module Selfemployment_w1. Self employment module Sections

Section 1. Individual interview

Universe

If (CURRENTEMPLOYMENT.JBSEMP = 2) // Self-employed And If (JSACCS = 2|3) // Business accounts have not yet been prepared for Inland Revenue And If (JSPAYU <> MIS | DF | REF) // Average income from job/business is not missing, dont know or refused

Source

BHPS

Text

And is that figure before deduction of National Insurance?

Options

1	Yes, before NI
2	No, after NI

Use

Ask JSPYNI

Modules

Module Selfemployment_w1. Self employment module

Sections

Section 1. Individual interview

Universe

If (CURRENTEMPLOYMENT.JBSEMP = 2) // Self-employed And If (JSACCS = 2/3) // Business accounts have not yet been prepared for Inland Revenue And If (JSPAYU <> MIS/DF/REF) // Average income from job/business is not missing, dont know or refused



Source BHPS Text Where do you mainly work? Is it... Interviewer Instruction READ OUT F9 FOR HELP

Options

1	At home
2	From your own home
3	From separate business premises
4	From a van or stall
5	From client's or customer's premises
6	Driving or travelling around
97	Or from some other place?

Use

Ask JSPL

Modules
Module Selfemployment_w1. Self employment module

Sections

Section 1. Individual interview

Universe

If (CURRENTEMPLOYMENT.JBSEMP = 2) // Self-employed

Jsttwt. S/emp: commuting time provided

Source

BHPS

Text

About how much time does it usually take for you to get to work each day, door to door? Interviewer Instruction F9 FOR HELP

1	Write in number of minutes
2	Doesn't apply

Module Selfemployment_w1. *Self employment module* **Sections**

Section 1. Individual interview

Universe

If (CURRENTEMPLOYMENT.JBSEMP = 2) // Self-employed And If (JSPL > 2) // Work somewhere other than at home



Decimals Width

Source

BHPS

Interviewer Instruction IF NO USUAL GIVE AVERAGE IF DOES NOT APPLY ENTER 0 WRITE IN NUMBER OF MINUTES

Use

Ask JSTTWTB

Modules

Module Selfemployment_w1. Self employment module Sections

Section 1. Individual interview

Universe

If (CURRENTEMPLOYMENT.JBSEMP = 2) // Self-employed And If (JSPL > 2) // Work somewhere other than at home

Jsworkdis. S/emp: commuting distance

Decimals Width

Source DEFRA (adapted)

Notes

This question was only asked during sample months JA1 to JU1 (January to June 2009)

Text About how far, in miles, do you live from your usual place of work? Interviewer Instruction PROBE IF NECESSARY: PLEASE GIVE YOUR BEST ESTIMATE ENTER NI IMBER OF MILES

RECORD JOURNEYS OF HALF A MILE OR LESS AS 0

Use Ask JSWorkDis

Modules
Module Selfemployment_w1. Self employment module

Sections

Section 1. Individual interview

Universe

If (CURRENTEMPLOYMENT.JBSEMP = 2) // Self-employed
And If (JSPL > 2) // Work somewhere other than at home
And If (month = 1,2,3,4,5,6) // Sample month is January 2009 to June 2009

Jsworktrav. S/emp: mode of transport to work

Source DEFRA (adapted)

Text

And how do you usually get to your place of work?

Interviewer Instruction

IF MORE THAN ONE MODE OF TRANSPORT PROBE FOR MODE USED FOR THE PART OF THE JOURNEY THAT IS FURTHEST IN DISTANCE IF CANNOT SPECIFY ONE MODE ONLY, RECORD AS 'OTHER'

Showcard TBC

1	Drive myself by car or van
2	Get a lift with someone from household
3	Get a lift with someone outside the householdLift w someone os HH
4	Motorcycle/moped/scooter
5	Taxi/minicab
6	Bus/coach
7	Train
8	Underground/Metro/Tram/Light railway
9	Cycle
10	Walk
97	Other

Use

Ask JSWorkTrav

Modules

Module Selfemployment_w1. Self employment module Sections

Section 1. Individual interview

Universe

If (CURRENTEMPLOYMENT.JBSEMP = 2) // Self-employed And If (JSPL > 2) // Work somewhere other than at home

Module Job satisfaction module

Use

Use Jobsatisfaction_w1

Sections

Section 1. Individual interview



Job. Time at start of job satisfaction module module

Development Notes

Use Compute JOB = from System Clock; Modules Module Jobsatisfaction_w1. Job satisfaction module Sections Section 1. Individual interview



Decimals Width 0 1

Source

BHPS adapted **Scripting Notes** Please display the following on showcard 7 Completedly satisfied 6 Mostly satisfied 5 Somewhat satisfied 4 Neither satisfied or dissatisfied 3 Somewhat dissatisfied 2 Mostly dissatisfied 1 Completely dissatisfied Coding frame should not appear on screen Text Please look at this card and tell me, all things considered, which number best describes how satisfied or dissatisfied you are with your present job overall? Interviewer Instruction WRITE IN NUMBER CHOSEN Showcard TBC Use Ask JbSat Modules

Module Jobsatisfaction_w1. Job satisfaction module Sections

Section 1. Individual interview

Universe

If (CURRENTEMPLOYMENT_W1.JBHAS = 1 | CURRENTEMPLOYMENT_W1.JBOFF = 1) // Worked in the last week or did not work last week but has a job

Module Non employment module

Use

Use Nonemployment_w1

Sections

Section 1. Individual interview

Nonemp. Time at start of non-employment module

Development Notes

Use Compute NONEMP = from System Clock; Modules Module Nonemployment_w1. Non employment module Sections

Section 1. Individual interview

Julk4wk. Looked for work in last 4 weeks

Source BHPS

Text

Have you looked for any kind of paid work or government training scheme in the last four weeks?

Interviewer Instruction

F9 FOR HELP

Options

1	Yes
2	No

Use

Ask JULK4WK

Modules

Module Nonemployment_w1. Non employment module Sections

Section 1. Individual interview

Universe

If (CURRENTEMPLOYMENT.JBHAS = 2 AND CURRENTEMPLOYMENT.JBOFF = 2) // Did no paid work in last week and does not have a job



Source

BHPS

Text

Although you are not looking for paid work at the moment, would you like to have a regular paid job even if only for a few hours a week? Interviewer Instruction

F9 FOR HELP

Options

1	Yes
2	No

Use Ask JULKJB

Modules Module Nonemployment_w1. Non employment module Sections

Section 1. Individual interview

Universe

If (CURRENTEMPLOYMENT.JBHAS = 2 AND CURRENTEMPLOYMENT.JBOFF = 2) // Did no paid work in last week and does not have a job And If (JULK4WK = 2) // Has not looked for work in last 4 weeks



Source

BHPS

Text

If a job or a place on a government training scheme had been available in the week ending last Sunday, would you have been able to start within two weeks?

Options

1	Yes
2	No

Use

Ask JUBGN

Modules

Module Nonemployment_w1. Non employment module

Sections

Section 1. Individual interview

Universe

```
If (CURRENTEMPLOYMENT.JBHAS = 2 AND CURRENTEMPLOYMENT.JBOFF = 2) // Did no paid work in last week and does not have a job
And If (JULK4WK = 1 | JULKJB = 1) // Looked for work in last 4 weeks or would like a regular paid job
```



Source

BHPS (adapted)

Scripting Notes

Code 96 is exclusive

Text

In the past four weeks what active steps have you taken to find work. Have you...

Interviewer Instruction

READ OUT

Options

1	Applied directly to an employer
2	Studied or replied to advertisements
3	Searched for jobs/information about jobs on the internet
4	Contacted a private employment agency or job centre
5	Asked friends or contacts
6	Taken steps to start your own business
96	Or none of these steps?

Use

Ask JULK4X

Modules

Module Nonemployment_w1. Non employment module

Sections

Section 1. Individual interview

Universe

 $\label{eq:current_optimal_state} \end{tabular} \end{tab$

Retdatey. Year of retirement



Source UKHLS Text Can I just check, in what month and year did you retire? Interviewer Instruction WRITE IN YEAR IF CAN'T REMEMBER GIVE ESTIMATE

Use Ask RetDateY

Modules
Module Nonemployment_w1. Non employment module

Sections

Sections

Section 1. Individual interview

Universe

If (CURRENTEMPLOYMENT.JBHAS = 2 AND CURRENTEMPLOYMENT.JBOFF = 2) // Did no paid work in last week and does not have a job And If (DEMOGRAPHICS.JBSTAT = 4) // Is retired

Retdatem. Month of retirement

Source UKHLS

Interviewer Instruction WRITE IN MONTH IF CAN'T REMEMBER GIVE ESTIMATE

Options

1	January
2	February
3	March
4	April
5	May
6	June
7	July
8	August
9	September
10	October
11	November
12	December

Use

Ask RetDateM

Modules

Module Nonemployment_w1. Non employment module

Sections

Section 1. Individual interview

Universe

If (CURRENTEMPLOYMENT.JBHAS = 2 AND CURRENTEMPLOYMENT.JBOFF = 2) // Did no paid work in last week and does not have a job And If (DEMOGRAPHICS.JBSTAT = 4) // Is retired

Jbhad. Ever had paid employment

Source

BHPS

Text

Have you ever had a paid job at all, apart from any casual or holiday work?

Options

1	Yes
2	No

Use Ask JBHAD

Modules

Module Nonemployment_w1. Non employment module

Sections

Section 1. Individual interview

Universe

If (CURRENTEMPLOYMENT.JBHAS = 2 AND CURRENTEMPLOYMENT.JBOFF = 2) // Did no paid work in last week and does not have a job

Jlendy. Year left last job

Decimals Width

Source BHPS

Text

In what month and year did you leave your last paid job?

Interviewer Instruction

WRITE IN YEAR IF CAN'T REMEMBER GIVE ESTIMATE

Use

Ask JLEndY

Modules

Module Nonemployment_w1. *Non employment module*Sections

Section 1. Individual interview

Universe

Universe

If (CURRENTEMPLOYMENT.JBHAS = 2 AND CURRENTEMPLOYMENT.JBOFF = 2) // Did no paid work in last week and does not have a job And If <math>(JBHAD = 1) // Ever had paid employment

Jlendm. Month left last job

Source BHPS

Interviewer Instruction

WRITE IN MONTH IF CAN'T REMEMBER GIVE ESTIMATE

Options

1	January
2	February
3	March
4	April
5	May
6	June
7	July
8	August
9	September
10	October
11	November
12	December

Use

Ask JLEndM

Modules

Module Nonemployment_w1. Non employment module

Sections

Section 1. Individual interview

Universe

If (CURRENTEMPLOYMENT.JBHAS = 2 AND CURRENTEMPLOYMENT.JBOFF = 2) // Did no paid work in last week and does not have a job And If (JBHAD = 1) // Ever had paid employment

JISIC07. Industry (SIC07) of last job

Source

BHPS

Text

What did the firm/organisation you worked for mainly make or do (at the place where you worked)?

Interviewer Instruction

PROBE MANUFACTURING OR PROCESSING OR DISTRIBUTION ETC. AND MAIN GOODS PRODUCED, MATERIALS USED, WHOLESALE OR RETAIL ETC. INFORMATION ON INDUSTRY IS NECESSARY TO DISTINGUISH BETWEEN SOME OCCUPATIONS AT THE DETAILED LEVEL. DESCRIBE FULLY

Modules

Module Nonemployment_w1. Non employment module Sections

Section 1. Individual interview

Universe

If (CURRENTEMPLOYMENT.JBHAS = 2 AND CURRENTEMPLOYMENT.JBOFF = 2) // Did no paid work in last week and does not have a job And If (JBHAD = 1) // Ever had paid employment



Source

BHPS

Notes

During sample months JA1 to JU1 (January to June 2009) this question did not include the interviewer instruction 'AND DESCRIBE THE WORK DONE' as this was part of a subsequent question (JLSOC00b)

Text

What was your job?

Interviewer Instruction ENTER JOB TITLE AND DESCRIBE THE WORK DONE

IF MORE THAN ONE JOB, MAIN JOB IS THE JOB WITH MOST HOURS. IF EQUAL HOURS, THEN MAIN JOB IS THE JOB THAT IS HIGHEST PAID.

Use

Ask JLSOC00

Modules

Module Nonemployment_w1. Non employment module

Sections

Section 1. Individual interview

Universe

If (CURRENTEMPLOYMENT.JBHAS = 2 AND CURRENTEMPLOYMENT.JBOFF = 2) // Did no paid work in last week and does not have a job And If (JBHAD = 1) // Ever had paid employment

JISOCOOD. Occupation: job tasks, last job

Source

BHPS

Notes

This question was only asked during sample months JA1 to JU1 (January to June 2009). From July 2009, it was merged into the previous question JLSOC00. Text

What did you mainly do in your job?

Interviewer Instruction CHECK SPECIAL QUALIFICATIONS/TRAINING NEEDED TO DO THE JOB DESCRIBE FULLY WORK DONE

Use

Ask JLSOC00b

Modules

Module Nonemployment_w1. Non employment module Sections

Section 1. Individual interview

Universe

If (CURRENTEMPLOYMENT.JBHAS = 2 AND CURRENTEMPLOYMENT.JBOFF = 2) // Did no paid work in last week and does not have a job And If (JBHAD = 1) // Ever had paid employment And If (month = 1,2,3,4,5,6) // Sample month is January 2009 to June 2009



Source

BHPS

Text

Were you working as an employee or were you self-employed?

1	Employee
2	Self-employed

Modules Module Nonemployment_w1. Non employment module Sections

Section 1. Individual interview

Universe

If (CURRENTEMPLOYMENT.JBHAS = 2 AND CURRENTEMPLOYMENT.JBOFF = 2) // Did no paid work in last week and does not have a job And If (JBHAD = 1) // Ever had paid employment



Source BHPS

Text

Did you have any employees?

Options

1	Yes
2	No

Use

Ask JLBOSS

Modules Module Nonemployment_w1. Non employment module

Sections

Section 1. Individual interview

Universe

If (CURRENTEMPLOYMENT.JBHAS = 2 AND CURRENTEMPLOYMENT.JBOFF = 2) // Did no paid work in last week and does not have a job And If (JBHAD = 1) // Ever had paid employment And If (JLSEMP = 2) // Was self-employed during last job

Jimngr. Managerial duties, last job

Source

BHPS

Text

Did you have any managerial duties or were you supervising any other employees?

Options

1	Manager
2	Foreman/supervisor
3	Not manager or supervisor

Use

Ask JLMNGR

Modules

Module Nonemployment_w1. *Non employment module* **Sections**

Section 1. Individual interview

Universe

If (CURRENTEMPLOYMENT.JBHAS = 2 AND CURRENTEMPLOYMENT.JBOFF = 2) // Did no paid work in last week and does not have a job And If <math>(JLSEMP = 1) // Was an employee during last job

JISIZE. Number of people employed at workplace, last job employee

Source BHPS

Text

How many people [did you employ?] {JLBOSS = 1} / [were employed at the place where you worked?] {JLSEMP = 1}

1	1 - 2
2	3 - 9
3	10 - 24
4	25 - 49
5	50 - 99

6	100 - 199
7	200 - 499
8	500 - 999
9	1000 or more
10	Dont know but fewer than 25
11	Dont know but 25 or more

Use

Ask JLSIZE

Modules

Module Nonemployment_w1. Non employment module

Sections

Section 1. Individual interview

Universe

If (CURRENTEMPLOYMENT.JBHAS = 2 AND CURRENTEMPLOYMENT.JBOFF = 2) // Did no paid work in last week and does not have a jobAnd If <math>((JBHAD = 1 & JLSEMP = 1) Or (JBHAD = 1 & JLBOSS = 1)) // Has had paid employment and was an employee in last job OR ifhas had paid employment and was self employed in last job and had some employees

Module Second jobs module

Use

Use Secondjobs_w1

Sections

Section 1. Individual interview

Secjob. Time at start of second jobs module

Development Notes

Use Compute Secjob = from System Clock; Modules Module Secondjobs_w1. Second jobs module

Sections

Section 1. Individual interview



Source BHPS

Text

Do you currently earn any money from a second job, odd jobs, or from work that you might do from time to time, apart from any main job you have? Interviewer Instruction

INCLUDE BABYSITTING, MAIL ORDER AGENTS, POOLS AGENT ETC. F9 FOR HELP

Options



Use Ask J2HAS

Modules Module Secondjobs_w1. Second jobs module

Sections

Section 1. Individual interview

J2SOCOO. Occupation (SOC2000), second job

Interviewer Instruction DESCRIBE FULLY WORK DONE ENTER JOB TITLE

Use Ask J2SOC00

Modules Module Secondjobs_w1. Second jobs module Sections

Section 1. Individual interview

Universe If (J2HAS = 1) // Has a second job

J2semp. Employee or self employed, second job

Source

BHPS Text

Are you an employee or self-employed?

Options

 1
 Employee

 2
 Self-employed

Use Ask J2SEMP Modules Module Secondjobs_w1. Second jobs module Sections Section 1. Individual interview

If (J2HAS = 1) // Has a second job

Modules Module Secondjobs_w1. Second jobs module Sections Section 1. Individual interview Universe If (J2HAS = 1) // Has a second job

Soft Check: If (J2HRS < 5 OR > 100) // No. of hours worked per month in second job is less than 5 or greater than 100



ENTER TO NEAREST £

Use Ask J2PAY Modules Module Secondjobs_w1. Second jobs module Sections Section 1. Individual interview Universe If (J2HAS = 1) // Has a second job

Soft Check: If (J2PAY < 50 OR > 400) // Gross earning from second job, last month is less than 50 or greater than 400

Module Discrimination module

Use Discrimination_wl
Sections
Section 1. Individual interview

Discrimination. Time at start of discrimination module

Development Notes

Use Compute DISCRIMINATION = from System Clock; Modules Module Discrimination_w1. Discrimination module Sections Section 1. Individual interview

Joblook. Looked for job in last 12 months

Source

UKHLS Text

[Even though you are currently employed, in] {JBSTAT=1|2} / [In] the last 12 months, have you actively looked for a job in the UK?

Options

1	Yes
2	No

Use

Ask JobLook

Modules Module Discrimination_w1. *Discrimination module*

Sections

Section 1. Individual interview

Universe

If ((EMBoost = 1 | GPCompare = 1 | (LDA = 1 & RACEL>4 & RACEL<98))) // Ethnic minority boost, general population comparison sample or non-white background in low density EM area And If (AGE < 70 & NONEMPLOYMENT.JULK4WK <> 1) // Aged less than 70 and has not looked for work in the last 4 weeks

Jobdeny. Turned down for job

Source UKHLS

Text

Have you been turned down for a job in the UK following any kind of interview or assessment in the last 12 months?

1	Options	
	1	``

1	Yes
2	No

Use

Ask JobDeny

Modules Module Discrimination_w1. *Discrimination module* Sections

Section 1. Individual interview

Universe

If ((EMBoost = 1 | GPCompare = 1 | (LDA = 1 & RACEL>4 & RACEL<98))) // Ethnic minority boost, general population comparison sample or non-white background in low density EM area And If (JobLook = 1 | NONEMPLOYMENT.JULK4WK = 1) // Looked for a job in the last 4 weeks or the last 12 months

Resjobdeny. Reason turned down for job

Source

UKHLS

Scripting Notes

Code 96 is exclusive

Text

Do you think you were turned down for any of the following reasons? (If so, which ones?)

Interviewer Instruction

CODE THE STATEMENT 'BECAUSE OF THE WAY I LOOK' AS CODE 9 CODE ALL THAT APPLY

Showcard TBC

Options

•	
1	Your sex
2	Your age
3	Your ethnicity
4	Your sexual orientation
5	Your health or disability
6	Your nationality
7	Your religion
8	Your language or accent
9	Your dress or appearance
96	None of the above
97	Other reason

Use

Ask ResJobDeny

Modules

Module Discrimination_w1. Discrimination module

Sections

Section 1. Individual interview

Universe

If ((EMBoost = 1 | GPCompare = 1 | (LDA = 1 & RACEL>4 & RACEL<98))) // Ethnic minority boost, general population comparison sample or non-white background in low density EM area And If (JobLook = 1 | NONEMPLOYMENT.JULK4WK = 1) // Looked for a job in the last 4 weeks or the last 12 months And If (JobDeny = 1) // Was turned down for a job following assessment or interview





Use

Compute Eed12 = flag To Indicate Respondent Was An Employee Within The Last 12 Months For Those Who Are Not Currently Employed I.e. Current Interview Month/year Within 12 Months Of JLEndM/JLEndY;

Modules Module Discrimination_w1. Discrimination module Sections

Universe

If ((EMBoost = 1 | GPCompare = 1 | (LDA = 1 & RACEL>4 & RACEL<98))) // Ethnic minority boost, general population comparison sample or non-white background in low density EM area

Promodeny. Turned down for promotion

Source

UKHLS

Text

In the last 12 months, have you been turned down for a promotion?

Interviewer Instruction

IF RECEIVED A PROMOTION OR THERE WAS NO PROMOTION POSSIBILITY, PLEASE ANSWER 'NO' HERE

Options

1	Yes, I was turned down for a promotion
2	No

Use

Ask PromoDeny

Modules

Module Discrimination_w1. Discrimination module

Sections

Section 1. Individual interview

Universe

If ((EMBoost = 1 | GPCompare = 1 | (LDA = 1 & RACEL>4 & RACEL<98))) // Ethnic minority boost, general population comparison sample or non-white background in low density EM area

And If (CURRENTEMPLOYMENT.JBSEMP = 1 | Eed12 = 1) // Currently an employee or has been an employee within the past 12 months

Respromodeny. Reason turned down for promotion

Source

UKHLS

Scripting Notes

Code 96 is exclusive

Text

Do you think you were turned down for any of the reasons on this card?(If so, which ones?)

Interviewer Instruction

CODE THE STATEMENT 'BECAUSE OF THE WAY I LOOK' AS CODE 9

CODE ALL THAT APPLY

Showcard

TBC

Options

1Your sex2Your age3Your ethnicity4Your sexual orientation5Your health or disability6Your nationality7Your religion8Your language or accent9Your dress or appearance96None of the above97Other reason		
3 Your ethnicity 3 Your ethnicity 4 Your sexual orientation 5 Your health or disability 6 Your nationality 7 Your religion 8 Your language or accent 9 Your dress or appearance 96 None of the above	1	Your sex
4 Your sexual orientation 5 Your health or disability 6 Your nationality 7 Your religion 8 Your language or accent 9 Your dress or appearance 96 None of the above	2	Your age
5 Your balth or disability 6 Your nationality 7 Your religion 8 Your language or accent 9 Your dress or appearance 96 None of the above	3	Your ethnicity
6Your nationality7Your religion8Your language or accent9Your dress or appearance96None of the above	4	Your sexual orientation
7 Your religion 8 Your language or accent 9 Your dress or appearance 96 None of the above	5	Your health or disability
8 Your language or accent 9 Your dress or appearance 96 None of the above	6	Your nationality
9 Your dress or appearance 96 None of the above	7	Your religion
96 None of the above	8	Your language or accent
	9	Your dress or appearance
97 Other reason	96	None of the above
	97	Other reason

Use

Ask ResPromoDeny

Modules

Module Discrimination_w1. Discrimination module Sections

Section 1. Individual interview

Universe

If ((EMBoost = 1 | GPCompare = 1 | (LDA = 1 & RACEL>4 & RACEL<98))) // Ethnic minority boost, general population comparison sample or non-white background in low density EM area

And If (CURRENTEMPLOYMENT.JBSEMP = 1 | Eed12 = 1) // Currently an employee or has been an employee within the past 12 months And If (PromoDeny = 1) // Turned down for promotion in last 12 months

Source

UKHLS

Text

In the last 12 months, have you been turned down for training at work?

Interviewer Instruction

IF WAS OFFERED OR RECEIVED WORK PLACE TRAINING, OR THERE WAS NO WORK PLACE TRAINING POSSIBILITY WITHIN THE LAST 12 MONTHS, PLEASE ANSWER 'NO' HERE.

Options

1	Yes, I was turned down for training
2	No

Use

Ask TrainDeny

Modules Module Discrimination_w1. Discrimination module

Sections

Section 1. Individual interview

Universe

If ((EMBoost = 1 | GPCompare = 1 | (LDA = 1 & RACEL>4 & RACEL<98))) // Ethnic minority boost, general population comparison sample or non-white background in low density EM area And If (CURRENTEMPLOYMENT.JBSEMP = 1 | Eed12 = 1) // Currently an employee or has been an employee within the past 12 months

Restraindeny. Reason turned down for training

Source UKHLS

Scripting Notes

Code 96 is exclusive

Text

Do you think you were turned down for any of the reasons on the card? (If so, which ones?)

Interviewer Instruction

CODE THE STATEMENT 'BECAUSE OF THE WAY I LOOK' AS CODE 9

CODE ALL THAT APPLY

Showcard

TBC

Options

1	Your sex
2	Your age
3	Your ethnicity
4	Your sexual orientation
5	Your health or disability
6	Your nationality
7	Your religion
8	Your language or accent
9	Your dress or appearance
96	None of the above
97	Other reason

Use

Ask ResTrainDeny

Modules

Module Discrimination_w1. Discrimination module

Sections

Section 1. Individual interview

Universe

If ((EMBoost = 1 | GPCompare = 1 | (LDA = 1 & RACEL>4 & RACEL<98))) // Ethnic minority boost, general population comparison sample or non-white background in low density EM area And If (CURRENTEMPLOYMENT.JBSEMP = 1 | Eed12 = 1) // Currently an employee or has been an employee within the past 12 months And If (TrainDeny = 1) // Denied workplace training in last 12 months

Module Childcare module

Use Childcare_w1

Section 1. Individual interview

Childcare. Time at start of childcare module

Development Notes

Use Compute CHILDCARE = from System Clock; Modules Module Childcare_w1. Childcare module Sections Section 1. Individual interview

Ccare. Uses childcare

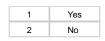
Source

Adapted from FACS

Text

Do you ever use any type of childcare for your child/children? By 'childcare' I mean care carried out by anyone other than yourself (or your partner). Interviewer Instruction F9 FOR HELP

Options



Use

Ask CCare

Modules

Module Childcare_w1. Childcare module

Sections

Section 1. Individual interview

Universe

If (GRIDVARIABLES.Nch14Resp > 0) // Number of children aged under 15 that respondent is responsible for

Ccwork. Other arrangements for child whilst working

Source

Adapted from FACS

Text

Can I just check what arrangements you use to look after your child/children when you are working?

Options

1	Looked after by husband/wife/partner
2	Old enough to look after themselves
3	I only work during school hours
4	I work at home
5	Other type of arrangement

Use

Ask CCWork

Modules

Module Childcare_w1. Childcare module

Sections

Section 1. Individual interview

Universe

```
If (GRIDVARIABLES.Nch14Resp > 0) // Number of children aged under 15 that respondent is responsible for
And If (CCare = 2 & (CURRENTEMPLOYMENT.JBHAS = 1 | CURRENTEMPLOYMENT.JBOFF = 1)) // Does not use childcare and did paid
work last week or has a job
```





Use

Compute Childpno = child's Person Number;

Modules

Module Childcare_w1. Childcare module

Sections

Section 1. Individual interview

In Loops

'.oop foreach [child who aged 0-14 for whom current respondent is responsible adult]

Universe

If (GRIDVARIABLES.Nch14Resp > 0) // Number of children aged under 15 that respondent is responsible for And If (CCare = 1) // Uses childcare

Wrkch1a. Use same childcare in term and holiday

Source

FACS

Text

Are the childcare arrangements for looking after [CHILD NAME] during school term-time the same as during school holidays?

Interviewer Instruction

IF USE MORE THAN ONE ARRANGEMENT/PROVIDER, ALL MUST BE THE SAME IN SCHOOL TIME AND HOLIDAYS TO CODE YES

Options

1	Yes
2	No

Use

Ask Wrkchla

Modules

Module Childcare_w1. Childcare module

Sections

Section 1. Individual interview

In Loops

'.oop foreach [child who aged 0-14 for whom current respondent is responsible adult]

Universe

If (GRIDVARIABLES.Nch14Resp > 0) // Number of children aged under 15 that respondent is responsible for And If (CCare = 1) // Uses childcare

Wrkch1c. Hours of childcare same in term and holiday

Source FACS

Text

Are the number of hours per week used to look after [CHILD NAME] the same during school term-time and in school holidays?

Interviewer Instruction

TOTAL FOR ALL CHILD CARE PROVIDERS IF NUMBER OF HOURS NOT THE SAME, DETERMINE WHETHER MORE OR LESS HOURS DURING SCHOOL TERM

Options

1	No - Use more hours during school term-time
2	No - Use less hours during school term-time
3	Yes

Use

Ask Wrkchlc

Modules

Module Childcare_w1. Childcare module

Sections

Section 1. Individual interview

In Loops

'.oop foreach [child who aged 0-14 for whom current respondent is responsible adult]

Universe

If (GRIDVARIABLES.Nch14Resp > 0) // Number of children aged under 15 that respondent is responsible for And If (CCare = 1) // Uses childcare And If (Wrkch1a = 1) // Uses same childcare arrangements in term time and in holidays

Source

FACS

Scripting Notes Code 0 is exclusive

Text

[First, thinking about during school term-time. What are your usual arrangements for looking after [CHILD NAME]?] {Wrkch1a = 2 | Wrkch1c = 1 | Wrkch1c = 2 | Wrkch1c = 1 | Wrkch1c = 2 | Wrkch1c = 3 | Wrkch1c =

Interviewer Instruction

WE ARE INTERESTED IN ALL CHILDCARE USED WHETHER IT IS REGULAR OR OCCASIONAL, FORMAL OR INFORMAL CODE ALL THAT APPLY

Showcard

TBC

Options

-	
0	No types of childcare or nursery education used
1	Nursery school or nursery class
2	Special day school or nursery or unit for children with special educational needs
3	Day nursery or creche
4	Playgroup or pre-school (including welsh medium)
5	Childminder
6	Nanny or au pair or childcarer in the home
7	Baby-sitter who comes to your home
8	Breakfast club or After school club, on school/nursery school site
9	Breakfast club or After school club, not on school/nursery school site
10	Holiday club/scheme
11	My ex-husband/wife/partner/the child's non resident parent
12	The child's grandparent(s)
13	The child's older brother/sister
14	Another relative
15	A friend or neighbour
16	Other nursery education provider
17	Other childcare provider

Use

Ask Wrkch2a

Modules Module Childcare_w1. Childcare module

Sections

Section 1. Individual interview

In Loops

.oop foreach [child who aged 0-14 for whom current respondent is responsible adult]

Universe

If (GRIDVARIABLES.Nch14Resp > 0) // Number of children aged under 15 that respondent is responsible for And If (CCare = 1) // Uses childcare

Wrkch2. Three most important ccare arrangements

Source FACS Scripting Notes Limit set shown to only those marked at Wrkch2a Text And of these childcare arrangements, which three have you used the most? Interviewer Instruction CODE UP TO THREE RESPONSES Showcard

Showcard TBC

Nursery school or nursery class
Special day school or nursery or unit for children with special educational needs
Day nursery or creche
Playgroup or pre-school (including welsh medium)
Childminder
Nanny or au pair or childcarer in the home
Baby-sitter who comes to your home
Breakfast club or After school club, on school/nursery school site

9	Breakfast club or After school club, not on school/nursery school site
10	Holiday club/scheme
11	My ex-husband/wife/partner/the child's non resident parent
12	The child's grandparent(s)
13	The child's older brother/sister
14	Another relative
15	A friend or neighbour
16	Other nursery education provider
17	Other childcare provider

Use

Ask Wrkch2

Modules Module Childcare_w1. *Childcare module*

Sections

Section 1. Individual interview

In Loops

'.oop foreach [child who aged 0-14 for whom current respondent is responsible adult]

Universe

If (GRIDVARIABLES.Nch14Resp > 0) //Number of children aged under 15 that respondent is responsible for And If (CCare = 1) //Uses childcare And If (more Than 3 Responses At Wrkcha2a) //More than 3 types of childcare used

Wrkch3code. Childcare code used for looping



Scripting Notes

- compute Wrkch3code as follows
- 1 Nursery school or nursery class
- 2 Special day school or nursery or unit for children with special educational needs
- 3 Day nursery or creche
- 4 Playgroup or pre-school (including welsh medium)
- 5 Childminder
- 6 Nanny or au pair or childcarer in the home
- 7 Baby-sitter who comes to your home
- 8 Breakfast club or After school club, on school/nursery school site 9 Breakfast club or After school club, not on school/nursery school site
- 10 Holiday club/scheme
- 11 My ex-husband/wife/partner/the child's non resident parent
- 12 The child's grandparent(s)
- 13 The child's older brother/sister
- 14 Another relative
- 15 A friend or neighbour
- 16 Other nursery education provider
- 17 Other childcare provider

Use

Compute Wrkch3code = childcare Code FOR EACH WRKCH2 OR FOR EACH WRKCH2A If Less Than 3 Given At WRKCH2A;

Modules Module Childcare_w1. Childcare module

Sections

Section 1. Individual interview

In Loops

'.oop foreach [child who aged 0-14 for whom current respondent is responsible adult]

Universe

If (GRIDVARIABLES.Nch14Resp > 0) // Number of children aged under 15 that respondent is responsible for And If (CCare = 1) // Uses childcare

Note

Initialise number of mentions for following loop

Temporary Variable Ncodes.

Type number

Use

Compute Ncodes = 0;

Temporary Variable Ncodes.

Туре	
number	

Wrkch3. Hours spent in type of childcare

Decimals	Width
0	3

Source

FACS

Text

How many hours per week does [CHILD NAME] usually spend being looked after by [wkch3code] during school term-time?

Interviewer Instruction

IF DON'T KNOW/CAN'T REMEMBER PROBE FOR AN ESTIMATE

IF ONLY USE OCCASIONALLY (E.G. ONCE A MONTH) ENTER 0

Use

Ask Wrkch3

Modules

Module Childcare_w1. Childcare module

Sections

Section 1. Individual interview

In Loops

Loop foreach [child who aged 0-14 for whom current respondent is responsible adult]

 $\verb".oop" for each code [mentioned @ wrkch3code]// Loop through childcare arrangements at wrkch3code [mentioned @ wrkch3code] \label{eq:loop}$

Universe

If (GRIDVARIABLES.Nch14Resp > 0) // Number of children aged under 15 that respondent is responsible for And If (CCare = 1) // Uses childcare And If (ncodes <= 3) // Asked about fewer than three childcare arrangements

END LOOP

Wrkch7. Usual ccare arrangements during school holidays

Source FACS

Text

You said earlier that you had different arrangements for looking after [CHILD NAME] in school term-time and school holidays. The next questions are about what happens in school holidays.

What are your usual arrangements for looking after [CHILD NAME] during the school holidays?

Interviewer Instruction

WE ARE INTERESTED IN ALL CHILDCARE USED WHETHER IT IS REGULAR OR OCCASIONAL, FORMAL OR INFORMAL

CODE ALL THAT APPLY

Showcard TBC

Options

0	No types of childcare or nursery education used
1	Nursery school or nursery class
2	Special day school or nursery or unit for children with special educational needs
3	Day nursery or creche
4	Playgroup or pre-school (including welsh medium)
5	Childminder
6	Nanny or au pair or childcarer in the home
7	Baby-sitter who comes to your home
8	Breakfast club or After school club, on school/nursery school site
9	Breakfast club or After school club, not on school/nursery school site
10	Holiday club/scheme
11	My ex-husband/wife/partner/the child's non resident parent
12	The child's grandparent(s)
13	The child's older brother/sister
14	Another relative
15	A friend or neighbour
16	Other nursery education provider
17	Other childcare provider

Use Ask Wrkch7 Modules Module Childcare_w1. Childcare module Sections Section 1. Individual interview In Loops '.oop foreach [child who aged 0-14 for whom current respondent is responsible adult]

Universe

If (GRIDVARIABLES.Nch14Resp > 0) // Number of children aged under 15 that respondent is responsible for And If (CCare = 1) //Uses childcare And If (Wrkch1a = 2) // Has different childcare provider in school holidays

Mostuse. Most used ccare arrangement

Source

FACS

Scripting Notes List only those marked at Wrkch7

Text

And of these childcare arrangements, which three do you use the most?

Showcard

TBC

Options

1	Nursery school or nursery class
2	Special day school or nursery or unit for children with special educational needs
3	Day nursery or creche
4	Playgroup or pre-school (including welsh medium)
5	Childminder
6	Nanny or au pair or childcarer in the home
7	Baby-sitter who comes to your home
8	Breakfast club or After school club, on school/nursery school site
9	Breakfast club or After school club, not on school/nursery school site
10	Holiday club/scheme
11	My ex-husband/wife/partner/the child's non resident parent
12	The child's grandparent(s)
13	The child's older brother/sister
14	Another relative
15	A friend or neighbour
16	Other nursery education provider
17	Other childcare provider

Use

Ask MostUse

Modules

Module Childcare_w1. Childcare module

Sections

Section 1. Individual interview

In Loops

'.oop foreach [child who aged 0-14 for whom current respondent is responsible adult]

Universe

If (GRIDVARIABLES.Nch14Resp > 0) // Number of children aged under 15 that respondent is responsible for And If (CCare = 1) //Uses childcare And If (Wrkch1a = 2) // Has different childcare provider in school holidays And If (more Than 3 Responses At Wrkch7) // More than three types of childcare used

Wrkch8code. Childcare code used for looping

Decimals Width 0 2

Scripting Notes

- compute Wrkch3code as follows
- 1 Nursery school or nursery class
- 2 Special day school or nursery or unit for children with special educational needs
- 3 Day nursery or creche
- 4 Playgroup or pre-school (including welsh medium)
- 5 Childminder
- 6 Nanny or au pair or childcarer in the home
- 7 Baby-sitter who comes to your home
- 8 Breakfast club or After school club, on school/nursery school site
- 9 Breakfast club or After school club, not on school/nursery school site
- 10 Holiday club/scheme
- 11 My ex-husband/wife/partner/the child's non resident parent
- 12 The child's grandparent(s)
- 13 The child's older brother/sister
- 14 Another relative
- 15 A friend or neighbour

16 Other nursery education provider 17 Other childcare provider

.......

Use

Compute Wrkch8code = childcare Code FOR EACH MOSTUSE OR FOR EACH WRKCH7 If Less Than 3 Given At WRKCH7; **Modules**

Module Childcare_w1. Childcare module

Sections

Section 1. Individual interview

In Loops

'.oop foreach [child who aged 0-14 for whom current respondent is responsible adult]

Universe

If (GRIDVARIABLES.Nch14Resp > 0) // Number of children aged under 15 that respondent is responsible for And If (CCare = 1) // Uses childcare

And If (Wrkch1a = 2) // Has different childcare provider in school holidays

Note

Initialise number of mentions for following loop

Temporary Variable Ncodes.

Type number

Use

Compute Ncodes = 0;

Temporary Variable Ncodes.

Type number

Use

Compute Ncodes = ncodes + 1;

Wrkch8. Hours in ccare during school holidays

Decimals Width

Source

FACS

Text

How many hours per week does [CHILD NAME] usually spend being looked after by [MostUse/Wrkch7] during school holidays?

Interviewer Instruction

IF DON'T KNOW/CAN'T REMEMBER, PROBE FOR ESTIMATE

IF ONLY USE OCCASIONALLY (E.G. ONCE A MONTH) ENTER 0

Use

Ask Wrkch8

Modules

Module Childcare_w1. Childcare module

Sections

Section 1. Individual interview

In Loops

Loop foreach [child who aged 0-14 for whom current respondent is responsible adult]

'.oop foreach code [mentioned @ wrkch8code] // Loop through childcare arrangements at wrkch8code

Universe

If (GRIDVARIABLES.Nch14Resp > 0) //Number of children aged under 15 that respondent is responsible for And If (CCare = 1) //Uses childcare And If (Wrkch1a = 2) //Has different childcare provider in school holidays And If (ncodes <= 3) //Asked about fewer than three childcare arrangements</pre>

END LOOP END LOOP

Module Parents and children module

Use Parentsandchildren_w1 Sections Section 1. Individual interview

Development Notes

Use

Compute PARCHILD = from System Clock; **Modules** Module Parentsandchildren_w1. *Parents and children module* **Sections** Section 1. *Individual interview*

Information Only

The next questions are about you, your children, the school they attend and the things you do together.

Hiphmwk. Parent helps their children with homework

Source

BHPS

Text

How often do you help your *[child/children]* with *[his/her/their]* homework? Do you help... **Interviewer Instruction** READ OUT

Options

1	Almost every day
2	At least once a week
3	At least once a month
4	Less often than once a month
5	Never or hardly ever
6	SPONTANEOUS No homework

Use

Ask HlpHmwk

Modules

Module Parentsandchildren_w1. Parents and children module

Sections

Section 1. Individual interview

Universe

If (HHGRID.RESPM16 = 1 | HHGRID.RESPF16 = 1) // Mother or father of child under 16 And If (HHGRID.NCh10to15 > 0) // Natural/adopted/step/foster mother or father of child aged 10-15 in HH

Source

BHPS

Text

How important do you think it is for your *[child/children]* to complete *[his/her/their]* [A level] {Region = England, Wales, Northern Ireland} / [Higher Grades] {Region = Scotland} exams? Is it...

Interviewer Instruction

READ OUT

Options

1	Very important
2	Important
3	Not very important
4	Not at all important

Use

Ask LevelImp

Modules

Module Parentsandchildren_w1. Parents and children module

Sections

Section 1. Individual interview

Universe

If (HHGRID.RESPM16 = 1 | HHGRID.RESPF16 = 1) // Mother or father of child under 16 And If (HHGRID.NCh10to15 > 0) // Natural/adopted/step/foster mother or father of child aged 10-15 in HH

Samsch. Children go to same school

Source UKHLS

Text

Do all your children who are at school go to the same school?

Options

1	Yes
2	No
3	No children at school

Use

Ask SamSch

Modules

Module Parentsandchildren_w1. Parents and children module

Sections

Section 1. Individual interview

Universe

If (HHGRID.RESPM16 = 1 | HHGRID.RESPF16 = 1) // Mother or father of child under 16 And If (HHGRID.NCh415Resp > 0) // Resp is responsible for child(ren) aged 4-15 And If (HHGRID.NCh415Resp > 1) // Resp is responsible for more than one child aged 4-15

Childno. Child person number

```
Decimals Width
```

```
Use
```

Compute Childno = child's Person Number;

Modules

Module Parents and children_w1. Parents and children module

Sections

Section 1. Individual interview

In Loops

1.00p foreach [child aged 4-15 for whom respondent is responsible] // School details of respondent's children aged 4-15

```
Universe
```

If (HHGRID.RESPM16 = 1 | HHGRID.RESPF16 = 1) // Mother or father of child under 16

Schsta. School state or public

Source

BHPS

Text

Is [NAME]'s school a state school or is it a private, fee paying school?

Options 1 State school 2 Private school 3 SPONTANEOUS: Not at school

Use

Ask SCHSTA

Modules

Module Parentsandchildren_w1. Parents and children module

Sections

Section 1. Individual interview

In Loops

.oop foreach [child aged 4-15 for whom respondent is responsible] // School details of respondent's children aged 4-15

Universe

```
If (HHGRID.RESPM16 = 1 | HHGRID.RESPF16 = 1) // Mother or father of child under 16
And If (SAMSCH <> 1 | (SAMSCH = 1 & 1st Child)) // Children do not go to the same school or only one child or children go to same school
and 1st child going through loop
```

Schcodest. Name of state school child attends

Source

UKHLS

Text

So that we can use the publicly available information on schools, could you tell me the name of [INAME]'s school?

Interviewer Instruction

IF ASKS WHY SEE HELP F9

TYPE IN ANY PART OF THE SCHOOL NAME AND ADDRESS. TYPE IN MORE DETAIL TO NARROW DOWN THE SELECTION. IF UNABLE TO CODE TYPE IN 'ZZZ'.

Use

Ask SchCodeSt

Modules

Module Parentsandchildren_w1. Parents and children module

Sections

Section 1. Individual interview

In Loops

. oop foreach [child aged 4-15 for whom respondent is responsible] // School details of respondent's children aged 4-15

Universe

If (HHGRID.RESPM16 = 1 | HHGRID.RESPF16 = 1) // Mother or father of child under 16 And If (SAMSCH <> 1 | (SAMSCH = 1 & 1st Child)) // Children do not go to the same school or only one child or children go to same school and 1st child going through loop And If (SCHSTA = 1) // Child attends a state school

Schokst. State school details correct

Source

UKHLS

Text

Are the details reported below correct? [SCHOOL NAME FROM LOOKUP FILE]

1	Yes
2	No

Modules Module Parentsandchildren_w1. Parents and children module Sections

Section 1. Individual interview

In Loops

1.00p foreach [child aged 4-15 for whom respondent is responsible] // School details of respondent's children aged 4-15

Universe

If (HHGRID.RESPM16 = 1 | HHGRID.RESPF16 = 1) // Mother or father of child under 16 And If (SAMSCH <> 1 | (SAMSCH = 1 & 1st Child)) // Children do not go to the same school or only one child or children go to same school and 1st child going through loop And If (SCHSTA = 1) // Child attends a state school

And II (SchSiA = 1) // Child attends a state schoolAnd If (<math>SchCodeSt = 1 - 999995) // School found on look-up file

Schnamecst. State school name (not coded)

Source UKHLS Text What is the name of [NAME]'s school? Interviewer Instruction COLLECT FULL NAME AND POSTCODE IF ASKS WHY SCHOOL NAME IS WANTED SEE HELP SCREEN F9

Use

Ask SchNameCSt

Modules

Module Parentsandchildren_w1. Parents and children module

Sections

Section 1. Individual interview

In Loops

.oop foreach [child aged 4-15 for whom respondent is responsible] // School details of respondent's children aged 4-15

Universe

If (HHGRID.RESPM16 = 1 | HHGRID.RESPF16 = 1) // Mother or father of child under 16 And If (SAMSCH <> 1 | (SAMSCH = 1 & 1st Child)) // Children do not go to the same school or only one child or children go to same school and 1st child going through loop And If (SCHSTA = 1) // Child attends a state school And If (SchCodeSt = 999997) // School not found on look-up file

Schnamecpt. Name of private school child attends

Source UKHLS Text So that we can use the publicly available information on schools, could you tell me the name of [NAME]'s school? Interviewer Instruction IF ASKS WHY SEE HELP F9 WRITE IN NAME Use Ask SchNameCPt Modules Module Parentsandchildren w1. Parents and children module Sections Section 1. Individual interview In Loops . oop foreach [child aged 4-15 for whom respondent is responsible] // School details of respondent's children aged 4-15 Universe If (HHGRID.RESPM16 = 1 | HHGRID.RESPF16 = 1) // Mother or father of child under 16 And If (SAMSCH <> 1 | (SAMSCH = 1 & 1st Child)) // Children do not go to the same school or only one child or children go to same school and 1st child going through loop And If (SCHSTA = 2) // Child attends a private school

Schtowncpt. Town of private school child attends

Source UKHLS Text And in what town is that? Interviewer Instruction WRITE IN TOWN

Use Ask SchTownCPt

Modules Module Parentsandchildren_w1. Parents and children module Sections

Section 1. Individual interview

In Loops

. oop foreach [child aged 4-15 for whom respondent is responsible] // School details of respondent's children aged 4-15

```
Universe
```

```
If (HHGRID.RESPM16 = 1 | HHGRID.RESPF16 = 1) // Mother or father of child under 16
And If (SAMSCH <> 1 | (SAMSCH = 1 & 1st Child)) // Children do not go to the same school or only one child or children go to same school
and 1st child going through loop
And If (SCHSTA = 2) // Child attends a private school
```

Kid2uni. Importance of uni for child

Source

BHPS (adapted)

Text

Would you personally like to see [NAME] go on to university or college when they finish their schooling?

Options

2	No

Use

Ask Kid2uni

Modules

Module Parentsandchildren_w1. Parents and children module

Sections

Section 1. Individual interview

In Loops

.oop foreach [child aged 4-15 for whom respondent is responsible] // School details of respondent's children aged 4-15

Universe

If (HHGRID.RESPM16 = 1 | HHGRID.RESPF16 = 1) // Mother or father of child under 16
And If (child Is Aged 5 To 15)

END LOOP



Source

BHPS

Text

How often do you and your [*child/children*] spend time together on leisure activities or outings outside the home such as going to the park or zoo, going to the movies, sports or to have a picnic?

Interviewer Instruction

READ OUT

Options

Use

1	Never or rarely
2	Once a month or less
3	Several times a month
4	About once a week
5	Several times a week
6	Almost every day

Ask SocialKid Modules

Module Parentsandchildren_w1. Parents and children module Sections Section 1. Individual interview Universe If (HHGRID.RESPM16 = 1 | HHGRID.RESPF16 = 1) // Mother or father of child under 16

Source

NSFH

Text

In the past 7 days, how many times have you eaten an evening meal together with your [child/children] and other family members who live with you?

Options

1	None
2	1 - 2 times
3	3 - 5 times
4	6 - 7 times

Use

Ask Dinner

Modules Module Parentsandchildren_w1. Parents and children module

Sections

Section 1. Individual interview

Universe

If (HHGRID.RESPM16 = 1 | HHGRID.RESPF16 = 1) // Mother or father of child under 16

Quarrel. How often quarrel with children

Source

BHPS

Text

Most children have quarrels with their parents at some time. How often do you quarrel with [your child / any of your children]? Is it...

Interviewer Instruction READ OUT

Options

1	Most days
2	More than once a week
3	Less than once a week
4	Hardly ever?

Use

Ask Ouarrel

Modules

Module Parentsandchildren_w1. Parents and children module

Sections

Section 1. Individual interview

Universe

If (HHGRID.RESPM16 = 1 | HHGRID.RESPF16 = 1) // Mother or father of child under 16 And If (HHGRID.NCh5to15 > 0) // Parent of a child aged 5 to 15 in HH

Talkmatter. How often talk about important matters with children

Source

BHPS

Text

Children vary a great deal in how often they talk to their parents about things that matter to them. How often [does your child / do any of your children] talk to you about things that matter to them?

Interviewer Instruction

READ OUT

1	Most days
2	More than once a week
3	Less than once a week
4	Hardly ever

Module Parentsandchildren_w1. *Parents and children module* **Sections**

Section 1. Individual interview

Universe

If (HHGRID.RESPM16 = 1 | HHGRID.RESPF16 = 1) // Mother or father of child under 16 And If (HHGRID.NCh5to15 > 0) // Parent of a child aged 5 to 15 in HH

Ruleskid. How often involve kid in setting rules

Source

NSFH

Text

How often do you allow [your child / any of your children] to help set rules?

Showcard

TBC

Options

1	Never
2	Seldom
3	Sometimes
4	Very often

Use

Ask RulesKid

Modules

Module Parents and children_w1. Parents and children module

Sections

Section 1. Individual interview

Universe

If (HHGRID.RESPM16 = 1 | HHGRID.RESPF16 = 1) // Mother or father of child under 16 And If (HHGRID.NCh5to15 > 0) // Parent of a child aged 5 to 15 in HH

Praisekid. How often praise child

Source BHPS

Text

iext

How often do you paise [your child / any of your children]? Showcard

TBC

Options

1	Never
2	Seldom
3	Sometimes
4	Very often

Use

Ask PraiseKid

Modules Module Parentsandchildren_w1. Parents and children module Sections Section 1. Individual interview

Universe

If (HHGRID.RESPM16 = 1 | HHGRID.RESPF16 = 1) // Mother or father of child under 16



Source BHPS Text How often do you spank or slap *[your child / any of your children]*? Showcard TBC

1	Never
2	Seldom
3	Sometimes
4	Very often

Use

Ask SlapKid

Modules

Module Parentsandchildren_w1. Parents and children module Sections

Section 1. Individual interview

Universe

If (HHGRID.RESPM16 = 1 | HHGRID.RESPF16 = 1) // Mother or father of child under 16

Cuddlekid. How often hug or cuddle child

Source

BHPS

Text

How often do you cuddle or hug *[your child / any of your children]*? Showcard

TBC

Options

1	Never
2	Seldom
3	Sometimes
4	Very often

Use

Ask CuddleKid

Modules

Module Parents and children_w1. Parents and children module Sections

Section 1. Individual interview

Universe

If (HHGRID.RESPM16 = 1 | HHGRID.RESPF16 = 1) // Mother or father of child under 16

Yellkid. How often shout at kid

Source BHPS Text How often do you shout at [your child / any of your children]? Showcard TBC

Options

1	Never
2	Seldom
3	Sometimes
4	Very often

Use Ask YellKid

ASK TETIKI

Modules Module Parents and children_w1. Parents and children module

Sections

Section 1. Individual interview

Universe

If (HHGRID.RESPM16 = 1 | HHGRID.RESPF16 = 1) // Mother or father of child under 16

Module Family Networks module

Use Use Familynetworks_w1 Section 1. Individual interview

Lvrel. Living relatives

Source

BHPS

Text

We now have a few questions about contact you have with family members not living here with you.

Excluding relatives who are living in this household with you at the moment, can you look at this card and tell me which of these types of relatives you have alive at the moment?

Interviewer Instruction CODE ALL THAT APPLY

DO NOT INCLUDE RELATIVES LIVING IN THIS HOUSEHOLD

Showcard

TBC

Options

1	Mother
2	Father
3	Son(s)/daughter(s)
4	Brothers/sisters
5	Grandchildren
6	Grandparents
7	Great Grandchildren
8	Great Grandparents
96	None of these

Use

Ask LVRel

Modules

Module Familynetworks_w1. Family Networks module

Sections Section 1. Individual interview

Maage. Mother's age

Decimals Width
0 3

Source BHPS Text How old is your mother? Interviewer Instruction ENTER AGE

Use Ask MaAge Modules Module Familynetworks_w1. Family Networks module Sections Section 1. Individual interview Universe If (LVRe1 = 1) // If Mother alive

Hard Check: If (Mother's Age Is Less Than 10 Years Older Than Age Of Respondent)

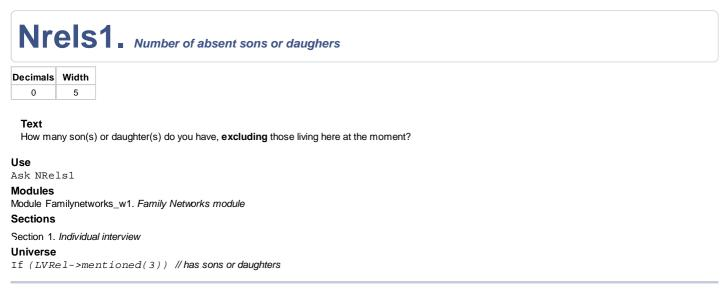


Decimals Width
0 3

Source BHPS Text How old is your father? Interviewer Instruction ENTER AGE

Use Ask PaAge Modules Module Familynetworks_w1. Family Networks module Sections Section 1. Individual interview Universe If (LVRe1 = 2) // If Father alive

Hard Check: If (Father's Age Is Less Than 10 Years Older Than Age Of Respondent)





```
Decimals Width
```

Text

How many brothers or sisters do you have, excluding those living here at the moment?

Use

Ask NRels2

Modules Module Familynetworks_w1. Family Networks module

Sections

Section 1. Individual interview

Universe

If (LVRel->mentioned(4)) // has brothers or sisters

Nreis3. Number of absent grandchildren

Decimals Width

Text

How many grandchildren do you have, excluding those living here at the moment?

Use Ask NRels3

Modules

Module Familynetworks_w1. *Family Networks module* **Sections**

Section 1. Individual interview

Universe

If (LVRel->mentioned(5)) // has grandchildren

Nreis4. Number of absent grandparents



Text

How many grandparents do you have, excluding those living here at the moment?

Use

Ask NRels4

Modules

Module Familynetworks_w1. *Family Networks module* **Sections**

Section 1. Individual interview

Universe

If (LVRel->mentioned(6)) // has grandparents



Decimals Width

Text

How many great grandchildren do you have, excluding those living here at the moment?

Use

Ask NRels5

Modules

Module Familynetworks_w1. Family Networks module

Sections

Section 1. Individual interview

Universe

If (LVRel->mentioned(7)) // has great grandchildren

Nreis6. Number of absent great grandparents

Decimals Width

Text

How many absent great grandparents do you have, excluding those living here at the moment?

Use Ask NRels6 Modules Module Familynetworks_w1. Family Networks module Sections Section 1. Individual interview

Universe

If (LVRel->mentioned(8)) // has great grandparents



Source

BHPS

Text Do your parents live together in the same household?

1	Yes
2	No

Modules Module Familynetworks_w1. Family Networks module Sections Section 1. Individual interview Universe If (LVRel = 1 & LVRel = 2) // If both parents alive

Ohch16. Children under 16 not living in HH

Source

BHPS Text

Are any of your children living outside the household aged under 16?

Options

1	Yes, all under 16
2	Yes, at least one under 16
3	None under 16

Use

Ask OHCH16

Modules

Module Familynetworks_w1. *Family Networks module* **Sections**

Section 1. Individual interview

Universe

If (LVRe1 = 3) // If son(s)/daughter(s) alive

Seekid. How often contact child outside HH

Source

BHPS

Text

Can you tell me how often you visit, see or contact your child(ren) under 16 living outside the household?

Showcard

TBC

Options

1	Never
2	A few times a year
3	Once a month or less
4	Several times a month
5	About once a week
6	Several times a week
7	Almost everyday
8	Shared care 50/50

Use

Ask SeeKid

Modules

Module Familynetworks_w1. *Family Networks module* **Sections**

Section 1. Individual interview

Universe

If (LVRel = 3) // If son(s)/daughter(s) alive And If (OHCH16 = 1/2) // If has any children aged under 16 not living in the household



Source BHPS Text

Do they stay with you for weekends or school holidays on a regular basis, an irregular basis, or not at all?

1	Regular basis
2	Irregular basis
3	Not at all

Use

Ask WeKid

Modules

Module Familynetworks_w1. Family Networks module

Sections

Section 1. Individual interview

Universe

If (LVRe1 = 3) // If son(s)/daughter(s) alive And If (OHCH16 = 1/2) // If has any children aged under 16 not living in the household And If (SeeKid > 1) // If visit, see or contact child(ren) under 16 living outside the household more frequently than 'never'

Farkid. Time taken to get to child outside HH

Source

BHPS

Text

TF <Even though you are not in contact with your children, {IF SeeKid = 1} > About how long would it take you to get to where your child(ren) under 16 live(s)? Think of the time it usually takes door to door.

Options

1	Less than 15 minutes
2	Between 15 and 30 minutes
3	Between 30 minutes and 1 hour
4	Between 1 and 2 hours
5	More than 2 hours
6	SPONTANEOUS Lives/works abroad

Use Ask FarKid

Modules

Module Familynetworks_w1. Family Networks module

Sections

Section 1. Individual interview

Universe

If (LVRe1 = 3) // If son(s)/daughter(s) alive And If (OHCH16 = 1|2) // If has any children aged under 16 not living in the household

Relkid. Relationship with child outside HH

Source

BHPS

Text

How close a relationship do you have with your child(ren) under 16 living outside the household? Would you say it is...

Interviewer Instruction

READ OUT

Options

1	Very close
2	Quite close
3	Not very close
4	Or not close at all?

Use

Ask RelKid Modules Module Familynetworks_w1. Family Networks module

Sections

Section 1. Individual interview

Universe

If (LVRe1 = 3) // If son(s)/daughter(s) alive And If (OHCH16 = 1 | 2) // If has any children aged under 16 not living in the household

Source

BHPS

Text

Thinking about your mother. Please look at this card and tell me how often you see your mother.

Showcard TBC

Options

1	Daily
2	At least once per week
3	At least once per month
4	Several times per year
5	Less often
6	Never

Use

Ask MaSee

Modules Module Familynetworks_w1. Family Networks module Sections Section 1. Individual interview

Universe If (LVRel = 1) // If Mother alive

Macon. Frequency of other contact with mother

Source BHPS

Text

And how often do you have contact by telephone, email or letter with your mother? Showcard

TBC

Options

1	Daily
2	At least once per week
3	At least once per month
4	Several times per year
5	Less often
6	Never

Use

Ask MaCon Modules Module Familynetworks_w1. *Family Networks module* Sections Section 1. *Individual interview* Universe

If (LVRel = 1) // If Mother alive

Mafar. Distance to where mother lives

Source

BHPS

Text

About how long would it take you to get to where your mother lives? Think of the time it usually takes door to door.

1	Less than 15 minutes
2	Between 15 and 30 minutes
3	Between 30 minutes and 1 hour
4	Between 1 and 2 hours
5	More than 2 hours

Use Ask MaFar Modules Module Familynetworks_w1. *Family Networks module*

Section 1. Individual interview

Universe

Sections

If (LVRe1 = 1) // If Mother alive

Pasee. Frequency of seeing father

Source

BHPS

Text

Thinking now about your father. Please look at this card and tell me how often you see your father.

Showcard TBC

Options

1	Daily
2	At least once per week
3	At least once per month
4	Several times per year
5	Less often
6	Never

Use

Ask PaSee

Modules Module Familynetworks_w1. Family Networks module Sections

Section 1. Individual interview

Universe

If (LVRe1 = 2) // If Father alive

Pacon. Frequency of other contact with father

Source

BHPS

Text

And how often do you have contact by telephone, email or letter with your father? **Showcard**

TBC

Options

1	Daily
2	At least once per week
3	At least once per month
4	Several times per year
5	Less often
6	Never

Use

Ask PaCon Modules Module Familynetworks_w1. Family Networks module Sections Section 1. Individual interview Universe If (LVRe1 = 2) // If Father alive Source BHPS Text

About how long would it take you to get to where your father lives? Think of the time it usually takes door to door.

Options

1	Less than 15 minutes
2	Between 15 and 30 minutes
3	Between 30 minutes and 1 hour
4	Between 1 and 2 hours
5	More than 2 hours
6	SPONTANEOUS Lives/works abroad

Use

Ask PaFar

Modules

Module Familynetworks_w1. Family Networks module

Sections

Section 1. Individual interview

Universe

If (LVRe1 = 2) // If Father alive And If (ParMar <> 1) // Mother and father do not live together

Chsee. Frequency of seeing children over 16

Source BHPS

Text

Thinking now about your children aged 16 or over. If you have more than one son or daughter aged 16 or over not living with you please think about the one you have the most contact with. Please look at this card and tell me how often you see your son/daughter.

Showcard

TBC

Options

1	Daily
2	At least once per week
3	At least once per month
4	Several times per year
5	Less often
6	Never

Use

Ask ChSee

Modules

Module Familynetworks_w1. Family Networks module

Sections

Section 1. Individual interview

Universe

If (LVRe1 = 3 & OHCH16 > 1) // If has son(s)/daughter(s) aged over 16 outside household

Chcon. Frequency of other contact with child(ren) over 16

Source

BHPS

Text

And how often do you have contact by telephone, email or letter with your son/daughter (aged 16 or over)?

Showcard

TBC

1	Daily
2	At least once per week
3	At least once per month
4	Several times per year
5	Less often
6	Never

Ask ChCon Modules Module Familynetworks_w1. Family Networks module Sections Section 1. Individual interview Universe

If (LVRe1 = 3 & OHCH16 > 1) // If has son(s)/daughter(s) aged over 16 outside household



Source BHPS

Text

About how long would it take you to get to where your son/daughter (aged 16 or over) lives? Think of the time it usually takes door to door.

Options

1	Less than 15 minutes
2	Between 15 and 30 minutes
3	Between 30 minutes and 1 hour
4	Between 1 and 2 hours
5	More than 2 hours
6	SPONTANEOUS Lives/works abroad

Use Ask ChFar Modules Module Familynetworks_w1. Family Networks module Sections Section 1. Individual interview Universe If (LVRe1 = 3 & OHCH16 > 1) // If has son(s)/daughter(s) aged over 16 outside household

Kidspt. Send or give money for Child Support

Source

BHPS

Text

Thinking about your children aged under 16 who are not living with you here, do you send or give money for child support? Interviewer Instruction

F9 FOR HELP

Options

1 Yes 2 No

Use

Ask KidSpt

Modules Module Familynetworks_w1. Family Networks module

Sections

Section 1. Individual interview

Universe

If (OHCH16 = 1/2) // If has any children aged under 16 not living in the household





Source Adapted from BHPS Text About how much did you send or give for child support last time you gave money? Interviewer Instruction WRITE IN TO NEAREST £ Use Ask FTEXV Modules Module Familynetworks_w1. Family Networks module Sections Section 1. Individual interview Universe If (OHCH16 = 1/2) // If has any children aged under 16 not living in the household And If (KidSpt = 1) // If sends or gives money for child support

Soft Check: If (FTEXV > 2000) // Gave more than 2000 pounds for child support



Source Adapted from BHPS Text How often do you give this money?

Options

1	Weekly
2	Fortnightly
3	Monthly
4	Yearly
97	Other

Use Ask FTEXW

Modules

Module Familynetworks_w1. Family Networks module

Sections

Section 1. Individual interview

Universe

If (OHCH16 = 1|2) // If has any children aged under 16 not living in the household And If (KidSpt = 1) // If sends or gives money for child support And If (KidSpt = 1 & FTEXV > 0) // If sends or gives money for child support and has given last child support payment amount

Module Remittances module

Use

Use Remittances_w1

Sections

Section 1. Individual interview



Development Notes

Use Compute REMITTANCE = from System Clock; Modules Module Remittances_w1. *Remittances module* Sections Section 1. *Individual interview*

Remit. Send/Give money for.....

Source UKHLS

Scripting Notes Code 5 is exclusive

Text

Many people make gifts or send money to people in another country. Did you send or give money to anyone in a country outside the UK in the past 12 months

CODE ALL THAT APPLY F9 FOR HELP

Options

1	Repayment of a loan
2	Support for family members or friends
3	Support for a local community. Please do not include donations to large charities such as Oxfam or Save the Children
4	Personal investment or savings, including property
5	No money sent/given

Use

Ask Remit

Modules

Module Remittances_w1. Remittances module

Sections

Section 1. Individual interview

Universe

Remittype. Send?Give money for

Options

1	Repayment of a loan
2	Support for family members or friends
3	Support for a local community. Please do not include donations to large charities such as Oxfam or Save the Children
4	Personal investment or savings, including property

Use

Compute Remittype = code;

Modules

Module Remittances_w1. Remittances module

Sections

Section 1. Individual interview

In Loops

'.oop foreach code [mentioned at question Remit] // Information about remittances outside UK

Universe

If (EMBoost = 1 | GPCompare = 1 | (LDA = 1 & RACEL > 4 & RACEL < 98)) // If ethnic minority boost or general population comparison sample or low density EM area with non-white backgroundAnd If <math>(Remit = 1 | 2 | 3 | 4) // Money sent outside UK in past 12 months

Remitfreq. Frequency of sending/giving.....

Source

UKHLS

Text

How often did you send, transfer or give money [for repayment of a loan] {Remit = 1} / [to support family members or friends] {Remit = 2} / [to support a local community] {Remit = 3} / [for personal investment or savings] {Remit = 4} in the last 12 months?

Showcard

TBC

Options

1	Once
2	Twice
3	3 or 4 times
4	5 to 9 times
5	Every month or most months
6	More than once a month

Use

Ask RemitFreq Modules Module Remittances_w1. *Remittances module* Sections Section 1. *Individual interview* In Loops

'.oop foreach code [mentioned at question Remit] // Information about remittances outside UK

Universe

If (EMBoost = 1 | GPCompare = 1 | (LDA = 1 & RACEL > 4 & RACEL < 98)) // If ethnic minority boost or general population comparison sample or low density EM area with non-white background And If (Remit = 1 | 2 | 3 | 4) // Money sent outside UK in past 12 months

Remitreg. Regular payment

Source

UKHLS

Text

Is this a regular payment you make? Interviewer Instruction F9 FOR HELP

Ontions

opuono		
	1	Yes
ſ	2	No

Use

Ask RemitReg

Modules

Module Remittances_w1. Remittances module

Sections

Section 1. Individual interview

In Loops

Loop foreach code [mentioned at question Remit] // Information about remittances outside UK

Universe

 $\begin{array}{l} \mbox{If (EMBoost = 1 | GPCompare = 1 | (LDA = 1 \& RACEL > 4 \& RACEL < 98)) // \mbox{If ethnic minority boost or general population comparison sample or low density EM area with non-white background And If (Remit = 1 | 2 | 3 | 4) // Money sent outside UK in past 12 months \\ \end{array}$

Remitamt. Amount of last remittance

Decimals Width

Source

UKHLS

Text

What was the last amount you sent or gave?

Interviewer Instruction IF 'DON'T KNOW / CAN'T REMEMBER' PROBE FOR APPROXIMATE AMOUNT ENTER AMOUNT TO THE NEAREST £

Use

Ask RemitAmt

Modules

Module Remittances_w1. *Remittances module* **Sections**

Section 1. Individual interview

In Loops

'.oop foreach code [mentioned at question Remit] // Information about remittances outside UK

Universe

If (EMBoost = 1 | GPCompare = 1 | (LDA = 1 & RACEL > 4 & RACEL < 98)) // If ethnic minority boost or general population comparison sample or low density EM area with non-white background And If <math>(Remit = 1 | 2 | 3 | 4) // Money sent outside UK in past 12 months

Remcntry. Country where remittance sent

UKHLS Text To which country did you send or make this last payment? Interviewer Instruction START TYPING COUNTRY NAME. USE ALT T TO SWITCH TO SEARCH FOR ANY TEXT IN COUNTRY NAME. IF UNABLE TO CODE TYPE 'ZZZ'

Use Ask RemCntry

Source

Modules

Module Remittances w1. Remittances module

Sections

Section 1. Individual interview

In Loops

'.oop foreach code [mentioned at question Remit] // Information about remittances outside UK

Universe

If (EMBoost = 1 | GPCompare = 1 | (LDA = 1 & RACEL > 4 & RACEL < 98)) // If ethnic minority boost or general population comparison sample or low density EM area with non-white background And If (Remit = 1 | 2 | 3 | 4) // Money sent outside UK in past 12 months

Remcntryo. Country where remittance sent (not coded)

Source

UKHLS

Interviewer Instruction TYPE IN OTHER COUNTRY

Use Ask RemCntryO

Modules

Module Remittances_w1. Remittances module Sections

Section 1. Individual interview

In Loops

'.oop foreach code [mentioned at question Remit] // Information about remittances outside UK

Universe

If (EMBoost = 1 | GPCompare = 1 | (LDA = 1 & RACEL > 4 & RACEL < 98)) // If ethnic minority boost or general population comparison sample or low density EM area with non-white background

And If (Remit = 1 | 2 | 3 | 4) // Money sent outside UK in past 12 months And If (Remit = 1 | 2 | 3 | 4 & RemCntry = 997) // For each enumerated remittance reason where country is un-coded from list

Remitusual. Whether usual amount

Source

UKHLS

Text

And, was this last payment the usual amount you send or give?

Options

1	Yes
2	No
3	No usual amount (SPONTANEOUS)

Use

Ask RemitUsual

Modules

Module Remittances_w1. Remittances module

Sections

Section 1. Individual interview

In Loops

.oop foreach code [mentioned at question Remit] // Information about remittances outside UK

Universe

If (EMBoost = 1 | GPCompare = 1 | (LDA = 1 & RACEL > 4 & RACEL < 98)) // If ethnic minority boost or general population comparison sample or low density EM area with non-white background And If (Remit = 1 | 2 | 3 | 4) // Money sent outside UK in past 12 months And If (Remit = 1 | 2 | 3 | 4 & RemitFreq > 1 & RemitReg = 1) // For each enumerated remittance given more than once and is a regular payment

Remusamt. Usual remittance amount

Decimals	Width
0	5
Source	
	the usua
Intervie	
ENTER	AMOUNT
Use	
Ask Rem	JsAmt
Modules	
Module Re Sections	mittance
Section 1.	Individua
n Loops	
.oop forea	
Universe	
If (EMB compariso And If And If	oost = nsampl e (Remit (Remit
r egular pa y And If	

END LOOP

Module Unearned Income and State Benefits module

Use

Use Benefits_w1

Sections

Section 1. Individual interview

Benefit. Time at start of benefits module

Development Notes

Use

Compute BENEFIT = from System Clock;

Modules

Module Benefits_w1. Unearned Income and State Benefits module

Sections

Section 1. Individual interview

Information Only

One of the most important parts of our research is how people are getting by financially these days. We have found that we need to ask about a number of different types of income because otherwise our results could be misleading. Please think about ALL of the extra sources of income you receive, as well as any benefits or tax credits. If you are at all unsure about whether something would count, you can check with me. I'd like to remind you that anything you tell me is completely confidential.

Note

Flag to indicate region

Temporary Variable Tftax.

Туре number

Use

If (region = 1 2 Or 3) Compute TFTax = 1; Else compute TFTax = 0;

Btype. Type of benefit or payment

Scripting Notes

code 96 is exclusive

Notes

In the sample months JA1 to JU1 (January to June 2009), this question used a forced choice format and showcards were not used. From July 2009, this was changed to a showcard based format.

Text

Please look at this card and tell me which, if any, of the types of payments listed you are currently receiving [*leither just yourself or jointly*] {hhsize > 1 & (livesp = 1 or livewith = 1,3)}?

Interviewer Instruction CODE ALL THAT APPLY

F9 FOR HELP

Showcard

TBC

Options

1	Unemployment-related benefits, or National Insurance Credits?
2	Income Support?
3	Sickness, disability or incapacity benefits (including Employment and Support Allowance)?
4	Any sort of pension including a private pension or the State pension?
5	Child Benefit?
6	Tax credits, such as the Working Tax Credit or Child Tax Credit?
7	Any other family related benefits or payment?
8	[Housing or Council Tax Benefit, other than the single person council tax discount?] {TFTax = 1} / [Rent or Rate Rebate?] {TFTax = 0}
9	Income from any other state benefit?
96	None of these

Use

Ask BType

Modules Module Benefits_w1. Unearned Income and State Benefits module

Sections

Section 1. Individual interview

Benunemp. Income : Unemployment benefit(s)

Source

LFF tel (adapted)

Scripting Notes

code 96 is exclusive

Notes

In the sample months JA1 to JU1 (January to June 2009), this question used a forced choice format and showcards were not used. From July 2009, this was changed to a showcard based format.

Text

[Can Liust check, are] {JBSTAT = 3 & BTYPE <> 1} / [Are] {BType = 1} you currently receiving any of the types of payments on this card [either just yourself or jointly] {hhsize > 1 & (livesp = 1 or livewith = 1,3)}?

Interviewer Instruction

CODE ALL THAT APPLY

F9 FOR HELP

Showcard

TBC

Options

1	Job Seeker's Allowance?
2	or National Insurance Credits?
96	None of these

Use

Ask BenUnemp

Modules

Module Benefits_w1. Unearned Income and State Benefits module

Sections

Section 1. Individual interview

Universe

If (*BType* = 1 | *DEMOGRAPHICS.Jbstat* = 3) // Receives any unemployment benefit or is currently unemployed



Source LFS tel (adapted) Scripting Notes code 96 is exclusive

Notes

In the sample months JA1 to JU1 (January to June 2009), this question used a forced choice format and showcards were not used. From July 2009, this was changed to a showcard based format.

Text

ICan Liust check, are] {(JBSTAT=8 | Health = 1) & BTYPE <> 3} / [Are] {BType = 3} you currently receiving any of the payments on this card *[either just yourself or jointly]*{hhsize > 1 & (livesp = 1 or livewith = 1,3)}?

Interviewer Instruction

CODE ALL THAT APPLY F9 FOR HELP Showcard TBC

Options

1	Incapacity Benefit?
2	Employment and Support Allowance?
3	Severe Disablement Allowance?
4	Carer's Allowance?
5	Disability Living Allowance?
6	Return to Work Credit?
7	Attendance Allowance?
8	Industrial Injury Disablement Benefit?
9	War Disablement Pension?
10	Sickness and Accident Insurance?
11	Any other disability related benefit or payment?
96	None of these

Use

Ask BenDis

Modules

Module Benefits_w1. Unearned Income and State Benefits module

Sections

Section 1. Individual interview

Universe

If (*BType* = 3 | ((*DEMOGRAPHICS.Jbstat* = 8 | *HEALTH.Health* = 1) & *BType* <>3)) // Receives any disability benefit or is currently long-term sick or disabled or has a long-standing illness, disability or infirmity and has not indicated receiving any disability benefits

Note

set flag to indicate war disablement pension

Temporary Variable Wardistxt.

Type number

Use

If (BType = 4 & BenDis->isnotmiss()) Compute WarDisTxt = 1; Else compute WarDisTxt = 0;

Benpen. Income: Pension(s)

Source

LFS tel (adapted)

Scripting Notes

code 96 is exclusive

Notes

In the sample months JA1 to JU1 (January to June 2009), this question used a forced choice format and showcards were not used. From July 2009, this was changed to a showcard based format.

Text

[Can I just check, are] {BTYPE <> 4 & ((AGE > 59 & SEX = 2) | (AGE > 64 & SEX = 1))} / [Are] {BTYPE = 4} you currently receiving any of the types of payments on this card [either just yourself or jointly]{hhsize > 1 & (livesp = 1 or livewith = 1,3)}?

Interviewer Instruction CODE ALL THAT APPLY F9 FOR HELP

Showcard

TBC

1	NI Pension or State Retirement (Old Age) Pension?
2	A pension from a previous employer?
3	A pension from a spouse's previous employer?
4	Pension Credit including Guarantee Credit & Savings Credit?
5	Private pension or annuity?
6	Widow's or War Widow's Pension?
7	Widowed Mother's Allowance, Parent's Allowance or Bereavement Allowance?
8	[War Disablement Pension?] {NOT WarDisTxt}

96 None of these

Use

Ask BenPen

Modules

Module Benefits_w1. Unearned Income and State Benefits module

Sections

Section 1. Individual interview

Universe

If (BType = 4 | (BType <>4 & ((Age > 59 & Sex = 2) | (Age > 64 & Sex = 1)))) // Receives any sort of pension or is female aged 60+ or male aged 65+ and did not mention receiving any sort of pension or is female aged 60+ or male aged 65+ and did not mention receiving any sort of pension or is female aged 60+ or male aged 65+ and did not mention receiving any sort of pension or is female aged 60+ or male aged 65+ and did not mention receiving any sort of pension or is female aged 60+ or male aged 65+ and did not mention receiving any sort of pension or is female aged 60+ or male aged 65+ and did not mention receiving any sort of pension or is female aged 60+ or male aged 65+ and did not mention receiving any sort of pension or is female aged 60+ or male aged 65+ and did not mention receiving any sort of pension or is female aged 60+ or male aged 65+ and did not mention receiving any sort of pension or is female aged 60+ or male aged 65+ and did not mention receiving any sort of pension or is female aged 65+ and did not mention receiving any sort of pension or is female aged 65+ and did not mention receiving any sort of pension or is female aged 65+ and did not mention receiving any sort of pension or is female aged 65+ and did not mention receiving any sort of pension or is female aged 65+ and did not mention receiving any sort of pension or is female aged 65+ and 65

Niserps. Income: Receives SERPS

Source

BHPS

Text

You say you receive the State Retirement Pension. Does this include any income from the State Earnings Related Pension Scheme, also known as SERPS? Interviewer Instruction

Options

F9 FOR HELP

•	
1	Yes
2	No

Use Ask NISERPS

Modules

Module Benefits_w1. Unearned Income and State Benefits module

Sections

Section 1. Individual interview

Universe

If (BType = 4 | (BType <> 4 & ((Age > 59 & Sex = 2) | (Age > 64 & Sex = 1)))) // Receives any sort of pension or is female aged 60+ or male aged 65+ and did not mention receiving any sort of pensionAnd If <math>(BenPen = 1) // Receives the NI Pension or State Retirement Pension

Bencb. Income: Receives Child Benefit

Source

BHPS Text Do you receive Child Benefit?

Options

1	Yes
2	No

Use

Ask BenCB

Modules Module Benefits_w1. Unearned Income and State Benefits module

Sections

Section 1. Individual interview

Universe

Source

If (*BType <> 5 & Resp Is Responsible Adult For Any Child Under The Age Of 18)* // *Did not mention receiving Child Benefit* and is the responsible adult for a child under 18



Options

1	Yes
2	No

Use

Ask BenCTC

Modules

Module Benefits_w1. Unearned Income and State Benefits module

Sections

Section 1. Individual interview

Universe

If (BType <> 5 & Resp Is Responsible Adult For Any Child Under The Age Of 18) //Did not mention receiving Child Benefit and is the responsible adult for a child under 18 And If (BType = 5 | BenCB = 1) //Receives Child Benefit

Benfam. Income: Family benefits

Source

LFS tel (adapted)

Scripting Notes

code 96 is exclusive

Notes

In the sample months JA1 to JU1 (January to June 2009), this question used a forced choice format and showcards were not used. From July 2009, this was changed to a showcard based format.

Text

Are you currently receiving any of the types of payments on this card [*feither just yourself or jointy*] {hsize > 1 & (livesp = 1 or livewith = 1,3)}?

Interviewer Instruction CODE ALL THAT APPLY

F9 FOR HELP Showcard

TBC

Options

1	Foster Allowance or Guardian Allowance?
2	Maternity Allowance?
3	Maintenance or Alimony?
4	In-Work Credit for Lone Parents?
5	Any payments from a family member not living with you?
96	None of these

Use

Ask BenFam

Modules

Module Benefits_w1. Unearned Income and State Benefits module

Sections

Section 1. Individual interview

Universe

If (BType = 7) // Receives any other family-related benefits or payments

Pencredtxt. Flag pension tax credit



Use

Compute PenCredTxt = If BenPen <> Missing Set PenCredTxt To 1. Otherwise Set PenCredTxt To 0;

Modules Module Benefits_w1. Unearned Income and State Benefits module

Sections

00010115

Section 1. Individual interview

Chtaxcred. Flag child tax credit

Decimals Width

Compute ChTaxCred = If BenCTC <> Missing Set ChTaxCred To 1. Otherwise Set ChTaxCred To 0;

Modules

Module Benefits_w1. Unearned Income and State Benefits module Sections

Section 1. Individual interview

Retwcred. Flag return to work credit

Decimals Width

Use

Compute RetWCred = If BType = 6 & BenDis <> MIS Set RetWCred To 1. Otherwise Set RetWCred To 0;

Modules

Module Benefits_w1. Unearned Income and State Benefits module

Sections

Section 1. Individual interview

Bentax. Income: Tax Credits

Source

LFS tel (adapted)

Scripting Notes

code 96 is exclusive

If respondent does not live in GB and if they have previously been asked about pension credit and child tax credit, they could receive just Working Tax Credit in the list, so there should be a question variant for cases where only the one benefit source is queried.

Text

[Are you currently receiving [either just yourself or jointly] {hhsize > 1 & (livesp = 1 or livewith = 1,3)} ...]{BTYPE = 6 & (TFTax = 1 | PenCredTxt = 1 | ChTaxCred = 1 | RetWCred = 1)} / [And do you currently receive the Working Tax Credit, including Disabled Person's Tax Credit [either just yourself or jointly] {hhsize > 1 & (livesp = 1 or livewith = 1,3)}?] {BTYPE = 6 & NOT TFTax = 1, PenCredTxt = 1, ChTaxCred = 1, RetWCred = 1}

Interviewer Instruction

READ OUT EACH IN TURN AND CODE ALL THAT APPLY

F9 FOR HELP

Options

1	Working Tax Credit, including Disabled Person's Tax Credit?
2	[Council Tax Benefit?] {TFTax=1}
3	[Pension Credit including Guarantee Credit or Savind Credit?] {PenCredTxt=0}
4	[Child Tax Credit?] {ChTaxCred=0}
5	[Return to Work Credit?] {RetWCred=0}
96	None of these

Use

Ask BenTax

Modules

Module Benefits_w1. Unearned Income and State Benefits module

Sections

Section 1. Individual interview

Universe

If (BType = 6) // Receives tax credits

Note

Set flag for housing benefit

Temporary Variable Tfhou.

Type number

Use

If (region = 1 2 Or 3) Compute TFHou = 1; Else compute TFHou = 0;

Note

Set flag for council tax credit

Temporary Variable Tfcou.

Type number

Use

If (region = 1 2 Or 3) Compute TFCou = 1; Else compute TFCou = 0; Note Set flag for rent rebate

Temporary Variable Tfren.

Type number

Use If (region = 1 2 Or 3) Compute TFRen = 1; Else compute TFRen = 0;

Note

Set flag for rate rebate

Temporary Variable Tfrat.

Type number

Use If (region = 1 2 Or 3) Compute TFRat = 1; Else compute TFRat = 0;

Benhou. Receives housing-related benefit(s)

Source

LFS tel (adapted)

Scripting Notes

code 96 is exclusive

If respondent lives in GB and if they have previously been asked about Council Tax Benefit, they could receive just Housing Benefit here, so there should be a question variant for cases where only the one benefit source is queried.

Text

[And can I just check, do you currently receive [*[either just yourself or jointly*] {hhsize > 1 & (livesp = 1 or livewith = 1,3)} ...] {BType <> 8 & (BenUnemp = 1 | BenUnemp = 2 | BenDis = 1 | BenPen = 7 | BenTax = 3)} / [Are you currently receiving [*[either just yourself or jointly*]] {hhsize > 1 & (livesp = 1 or livewith = 1,3)} ?...] {BType = 8} / [Do you receive housing benefit [*[either just yourself or jointly*]] {hhsize > 1 & (livesp = 1 or livewith = 1,3)} ?] {TFHou = 1 & TFRen = 0 & TFRat = 1 & BenTax = RESPONSE}

Interviewer Instruction

READ OUT EACH IN TURN AND CODE ALL THAT APPLY F9 FOR HELP

Options

1	[Housing Benefit?] {TFHou = 1}
2	[Council Tax Benefit?] {TFCou = 1}
3	[Rent Rebate?] {TFRen = 0}
4	[Rate Rebate?] {TFRat = 0}
96	None of these

Use

Ask BenHou

Modules

Module Benefits_w1. Unearned Income and State Benefits module

Sections

Section 1. Individual interview

Universe

If (BType = 8 | (BType <> 8 & (BenUnemp = 1 | BenUnemp = 2 | BenDis = 1 | BenDis = 2 | BenPen = 4 | BenTax = 3))) // Receives housing benefit, council tax benefit, rent rebate or rate rebate OR did not mention receiving housing benefit but currently receives either Income Support, Job Seeker's Allowance, Incapacity Benefit or Pension Credit

Privpen. Flag private pension

Decimals Width

Use

If (BenPen->ismis()) Compute PrivPen = 1; Else compute PrivPen = 0;

Modules

Module Benefits_w1. Unearned Income and State Benefits module Sections

Section 1. Individual interview

Maintalim. Flag maintenance or alimony

Decimals	Width
0	1

Use

If (BenFam->ismiss()) Compute MaintAlim = 1; Else compute MaintAlim = 0;

Modules

Module Benefits_w1. Unearned Income and State Benefits module

Sections

Section 1. Individual interview

Payfam. Flag payments from family members

Decimals Width

Use

If (BenFam->ismiss()) Compute PayFam = 1; Else compute PayFam = 0;

Modules

Module Benefits_w1. Unearned Income and State Benefits module Sections

Sections

Section 1. Individual interview

Bensta. Income: Other sources

Source

LFS tel (adapted)

Scripting Notes code 96 is exclusive

Notes

In the sample months JA1 to JU1 (January to June 2009), this question used a forced choice format and showcards were not used. From July 2009, this was changed to a showcard based format.

Text

And aside from the types of income we've just been discussing, are you currently receiving any of the types of payments on this card [either just yourself or jointly] {hhsize > 1 & (livesp = 1 or livewith = 1,3)}?

Interviewer Instruction CODE ALL THAT APPLY F9 FOR HELP

Showcard TBC

Options

	*
1	[A private pension or annuity?] {PrivPen = 1}
2	Education Grant other than a Student Loan or Tuition Fee Loan?
3	Trade Union or Friendly Society Payment?
4	[Maintenance or Alimony?] {MaintAlim = 1}
5	[Payments from a family member not living with you?] {PayFam = 1}
6	Rent from Boarders or Lodgers (not family members) living here with you?
7	Rent from any other property even if that only covers that property's mortgage or running costs?
8	Or any other regular payment?
96	None of these

Use

Ask BenSta

Modules Module Benefits_w1. Unearned Income and State Benefits module

Sections

Section 1. Individual interview

Note

initialising temporary variable, benefit_number, to keep track of number of benefits asked about in the following loop

Temporary Variable Benefit_number.

Type number

Use

Compute Benefit_number = 0;

Temporary Variable Benefit_number.



Use

Compute Benefit_number = benefit_number + 1;

Note

initialise the benefit sequence number in the temporary variable sequence_number

Temporary Variable Sequence_number.

Type number

Use

Compute Sequence_number = 1;

Note

initialise the temporary variable, continue, used to flag whether or not we should ask about more benefit receipts even if we have not got to the maximum value of 3

Temporary Variable Continue.

Type number

Use

Compute Continue = 1;

Decimals Width 0 2

Text Income receipt code (computed) 1 NI Retirement/State Retirement (Old Age) Pension 2 A Pension from a previous employer 3 A Pension from a spouse's previous employer 4 A Private Pension/Annuity 5 A Widow's or War Widow's Pension 6 A Widowed Mother's Allowance / Widowed Parent's Allowance / Bereavement Allowance 7 Pension Credit (includes Guarantee Credit & Saving Credit) 8 Severe Disablement Allowance 9 Industrial Injury Disablement Allowance 10 Disability Living Allowance 11 Attendance Allowance 12 Carer's Allowance (formerly Invalid Care Allowance) 13 War Disablement Pension 14 Incapacity Benefit 15 Income Support 16 Job Seeker's Allowance 17 National Insurance Credits 18 Child Benefit (including Lone-Parent Child Benefit payments) 19 Child Tax Credit 20 Working Tax Credit (includes Disabled Person's Tax Credit) 21 Maternity Allowance 22 Housing Benefit 23 Council Tax Benefit 24 Educational Grant (not Student Loan or Tuition Fee Loan 25 Trade Union / Friendly Society Payment 26 Maintenance or Alimony 27 Payments from a family member not living here 28 Rent from Boarders or Lodgers (not family members) living here with you 29 Rent from any other property 30 Foster Allowance / Guardian Allowance 31 Rent rebate 32 Rate rebate

- 33 Employment and Support Allowance
- 34 Return to Work Credit
- 35 Sickness and Accident Insurance 36 In-Work Credit for Lone Parents
- 98 DON'T KNOW
- 99 REFUSED

Use

Compute Ficode = next_mentioned_benefit_code;

Modules

Module Benefits_w1. Unearned Income and State Benefits module

Sections

Section 1. Individual interview

In Loops

Loop foreach benefit_code [mentioned benefit code] // Loop through each mentioned benefit

.oop while ([sequence_number <= 3 and continue = 1]) // Ask about each receipt of a particular benefit to a maximum of 3

Universe

If (benefit_number <= 12) // Not yet asked about > 12 mentioned benefits

Note

update the benefit sequence_number - don't want to ask about more than 3 benefit reciepts for any particular benefit

Temporary Variable Sequence_number.

Туре number

Use

Compute Sequence_number = sequence_number + 1;

Note

Set the continue variable to '0' so that no more receipts for this benefit will be collected unless Fraddl is set to '1' at the end of this loop

Temporary Variable Continue.

Туре
number

Use

Compute Continue = 0;



Decimals	Width
0	2

Use

Compute FISEQ = sequence_number;

Modules Module Benefits_w1. Unearned Income and State Benefits module

Sections

Section 1. Individual interview

In Loops

Loop foreach benefit_code [mentioned benefit code] // Loop through each mentioned benefit

.oop while ([sequence_number <= 3 and continue = 1]) // Ask about each receipt of a particular benefit to a maximum of 3

Universe

If (benefit_number <= 12) // Not yet asked about > 12 mentioned benefits

Frval. B/UI: Last amount received

Decimals	Width
0	0

Source

BHPS

Text

How much was the last payment of [SOURCE] you received to nearest £?

Interviewer Instruction

IF 'DON'T KNOW/CAN'T REMEMBER' PROBE: 'CAN YOU GIVE ME AN APPROXIMATE AMOUNT?'

IF THE AMOUNT IS INCLUDED AS PART OF A PAYMENT ALREADY RECORDED THEN CODE '0'

Use

Ask FRVAL

Modules

Module Benefits_w1. Unearned Income and State Benefits module

Sections

Section 1. Individual interview

In Loops

Loop foreach benefit_code [mentioned benefit code] // Loop through each mentioned benefit

.oop while ([sequence_number <= 3 and continue = 1]) // Ask about each receipt of a particular benefit to a maximum of 3

Universe

If (benefit_number <= 12) // Not yet asked about > 12 mentioned benefits



Source BHPS Text What period did that cover?

Options

1	One week
2	Two weeks
3	Three weeks
4	Four weeks
5	Calender month
6	Two calender months
7	Eight times a year
8	Nine times a year
9	Ten times a year
13	Three months/13 weeks
26	Six months/26 weeks
52	One year/12 months/52 weeks
90	Less than one week
95	One off/lump sum
96	None of these

Sections

Section 1. Individual interview

In Loops

Loop foreach benefit_code [mentioned benefit code] // Loop through each mentioned benefit

.oop while ([sequence_number <= 3 and continue = 1]) // Ask about each receipt of a particular benefit to a maximum of 3

Universe

If (benefit_number <= 12) // Not yet asked about > 12 mentioned benefits
And If (FRVAL > 0) // Amount received stated



Source

BHPS

Text

Do you receive that solely in your name or jointly with someone else?

Options

1	Sole
2	Joint
3	Both (SPONTANEOUS)

Use

Ask FRJT

Modules

Module Benefits_w1. Unearned Income and State Benefits module

Sections

Section 1. Individual interview

In Loops

Loop foreach benefit_code [mentioned benefit code] // Loop through each mentioned benefit

'.oop while ([sequence_number <= 3 and continue = 1]) // Ask about each receipt of a particular benefit to a maximum of 3

Universe

If (benefit_number <= 12) // Not yet asked about > 12 mentioned benefits
And If (HHGRID.NumAdults > 1) // More than one adult in the household

Frjtpn. PNO of joint recipient

Source BHPS

Text

With whom do you receive [SOURCE]?

Interviewer Instruction

RECORD PERSON NUMBER FROM HOUSEHOLD GRID. IF PERSON NOT IN HOUSEHOLD CODE '0'

Options

0 Non-household member 1 [hhgrid.hhgrid.name where hhgrid.hhgrid.pno = 1] 2 [hhgrid.hhgrid.name where hhgrid.hhgrid.pno = 2] 3 [hhgrid.hhgrid.name where hhgrid.hhgrid.pno = 3] 4 [hhgrid.hhgrid.name where hhgrid.hhgrid.pno = 4] 5 [hhgrid.hhgrid.name where hhgrid.hhgrid.pno = 5] 6 [hhgrid.hhgrid.name where hhgrid.hhgrid.pno = 6] 7 [hhgrid.hhgrid.name where hhgrid.hhgrid.pno = 7] 8 [hhgrid.hhgrid.name where hhgrid.hhgrid.pno = 9] 10 [hhgrid.hhgrid.name where hhgrid.hhgrid.pno = 10] 11 [hhgrid.hgrid.name where hhgrid.hhgrid.pno = 11] 12 [hhgrid.hgrid.name where hhgrid.hhgrid.pno = 12]		
2 [hhgrid.hhgrid.name where hhgrid.hhgrid.pno = 2] 3 [hhgrid.hhgrid.name where hhgrid.hhgrid.pno = 3] 4 [hhgrid.hhgrid.name where hhgrid.hhgrid.pno = 4] 5 [hhgrid.hhgrid.name where hhgrid.hhgrid.pno = 5] 6 [hhgrid.hhgrid.name where hhgrid.hhgrid.pno = 6] 7 [hhgrid.hhgrid.name where hhgrid.hhgrid.pno = 7] 8 [hhgrid.hhgrid.name where hhgrid.hhgrid.pno = 8] 9 [hhgrid.hhgrid.name where hhgrid.hhgrid.pno = 10] 11 [hhgrid.hhgrid.name where hhgrid.hhgrid.pno = 11]	0	Non-household member
3 [/hgrid.hhgrid.name where hhgrid.hhgrid.pno = 3] 4 [/hgrid.hhgrid.name where hhgrid.hhgrid.pno = 4] 5 [/hgrid.hhgrid.name where hhgrid.hhgrid.pno = 5] 6 [/hgrid.hhgrid.name where hhgrid.hhgrid.pno = 6] 7 [/hgrid.hhgrid.name where hhgrid.hhgrid.pno = 7] 8 [/hgrid.hhgrid.name where hhgrid.hhgrid.pno = 8] 9 [/hhgrid.hhgrid.name where hhgrid.hhgrid.pno = 10] 10 [/hhgrid.hhgrid.name where hhgrid.hhgrid.pno = 10] 11 [/hhgrid.hhgrid.name where hhgrid.hhgrid.pno = 11]	1	[hhgrid.hhgrid.name where hhgrid.hhgrid.pno = 1]
4 [/h/grid.h/grid.name where h/grid.h/grid.pno = 4] 5 [/h/grid.h/grid.name where h/grid.h/grid.pno = 5] 6 [/h/grid.h/grid.name where h/grid.h/grid.pno = 6] 7 [/h/grid.h/grid.name where h/grid.h/grid.pno = 7] 8 [/h/grid.h/grid.name where h/grid.h/grid.pno = 8] 9 [/h/grid.h/grid.name where h/grid.h/grid.pno = 9] 10 [/h/grid.h/grid.name where h/grid.h/grid.pno = 10] 11 [/h/grid.h/grid.name where h/grid.h/grid.pno = 11]	2	[hhgrid.hhgrid.name where hhgrid.hhgrid.pno = 2]
5 [/hhgrid.hhgrid.name where hhgrid.hhgrid.pno = 5] 6 [/hhgrid.hhgrid.name where hhgrid.hhgrid.pno = 6] 7 [/hhgrid.hhgrid.name where hhgrid.hhgrid.pno = 7] 8 [/hhgrid.hhgrid.name where hhgrid.hhgrid.pno = 8] 9 [/hhgrid.hhgrid.name where hhgrid.hhgrid.pno = 9] 10 [/hhgrid.hhgrid.name where hhgrid.hhgrid.pno = 10] 11 [/hhgrid.hhgrid.name where hhgrid.hhgrid.pno = 11]	3	[hhgrid.hhgrid.name where hhgrid.hhgrid.pno = 3]
6 [hhgrid.hhgrid.name where hhgrid.hhgrid.pno = 6] 7 [hhgrid.hhgrid.name where hhgrid.hhgrid.pno = 7] 8 [hhgrid.hhgrid.name where hhgrid.hhgrid.pno = 8] 9 [hhgrid.hhgrid.name where hhgrid.hhgrid.pno = 9] 10 [hhgrid.hhgrid.name where hhgrid.hhgrid.pno = 10] 11 [hhgrid.hhgrid.name where hhgrid.hhgrid.pno = 11]	4	[hhgrid.hhgrid.name where hhgrid.hhgrid.pno = 4]
7 [/hhgrid.hhgrid.name where hhgrid.hhgrid.pno = 7] 8 [/hhgrid.hhgrid.name where hhgrid.hhgrid.pno = 8] 9 [/hhgrid.hhgrid.name where hhgrid.hhgrid.pno = 9] 10 [/hhgrid.hhgrid.name where hhgrid.hhgrid.pno = 10] 11 [/hhgrid.hhgrid.name where hhgrid.hhgrid.pno = 11]	5	[hhgrid.hhgrid.name where hhgrid.hhgrid.pno = 5]
8 [hhgrid.hhgrid.name where hhgrid.hhgrid.pno = 8] 9 [hhgrid.hhgrid.name where hhgrid.hhgrid.pno = 9] 9 [hhgrid.hhgrid.name where hhgrid.hhgrid.pno = 10] 10 [hhgrid.hhgrid.name where hhgrid.hhgrid.pno = 10] 11 11 [hhgrid.hhgrid.name where hhgrid.hhgrid.pno = 11] 11 [hhgrid.hhgrid.name where hhgrid.hhgrid.pno = 11]	6	[hhgrid.hhgrid.name where hhgrid.hhgrid.pno = 6]
9 [hhgrid.hhgrid.name where hhgrid.hhgrid.pno = 9] 10 [hhgrid.hhgrid.name where hhgrid.hhgrid.pno = 10] 11 [hhgrid.hhgrid.name where hhgrid.hhgrid.pno = 11]	7	[hhgrid.hhgrid.name where hhgrid.hhgrid.pno = 7]
10 [hhgrid.hhgrid.name where hhgrid.hhgrid.pno = 10] 11 [hhgrid.hhgrid.name where hhgrid.hhgrid.pno = 11]	8	[hhgrid.hhgrid.name where hhgrid.hhgrid.pno = 8]
11 [hhgrid.hhgrid.name where hhgrid.hhgrid.pno = 11]	9	[hhgrid.hhgrid.name where hhgrid.hhgrid.pno = 9]
	10	[hhgrid.hhgrid.name where hhgrid.hhgrid.pno = 10]
12 [hhgrid.hhgrid.name where hhgrid.hhgrid.pno = 12]	11	[hhgrid.hhgrid.name where hhgrid.hhgrid.pno = 11]
	12	[hhgrid.hhgrid.name where hhgrid.hhgrid.pno = 12]
13 [hhgrid.hhgrid.name where hhgrid.hhgrid.pno = 13]	13	[hhgrid.hhgrid.name where hhgrid.hhgrid.pno = 13]
14 [hhgrid.hhgrid.name where hhgrid.hhgrid.pno = 14]	14	[hhgrid.hhgrid.name where hhgrid.hhgrid.pno = 14]
15 [hhgrid.hhgrid.name where hhgrid.hhgrid.pno = 15]	15	[hhgrid.hhgrid.name where hhgrid.hhgrid.pno = 15]
16 [hhgrid.hhgrid.name where hhgrid.hhgrid.pno = 16]	16	[hhgrid.hhgrid.name where hhgrid.hhgrid.pno = 16]

Use Ask FRJTPN

Modules

Module Benefits_w1. Unearned Income and State Benefits module Sections

Section 1. Individual interview

In Loops

Loop foreach benefit_code [mentioned benefit code] // Loop through each mentioned benefit

\.oop while ([sequence_number <= 3 and continue = 1]) // Ask about each receipt of a particular benefit to a maximum of 3 Universe

If (benefit_number <= 12) // Not yet asked about > 12 mentioned benefits
And If (HHGRID.NumAdults > 1) // More than one adult in the household
And If (FRJT = 2,3) // Received income from source either jointly or both sole and jointly



Source BHPS

Scripting Notes

Maximum 3 receipts from any one source

Text

Are you currently receiving any other payments of [SOURCE]?

Options

1	Yes
2	No

Use

Ask FRADDL

Modules

Module Benefits_w1. Unearned Income and State Benefits module

Sections

Section 1. Individual interview

In Loops

Loop foreach benefit_code [mentioned benefit code] // Loop through each mentioned benefit

.oop while ([sequence_number <= 3 and continue = 1]) // Ask about each receipt of a particular benefit to a maximum of 3

Universe

If (benefit_number <= 12) // Not yet asked about > 12 mentioned benefits

And If ((FICODE IN 2,3,4,24,25,26,28,29,30) & FISEQ < 12) // Receives a pension from a previous employer, a pension from a spouse's employer, a private pension/annuity, education grant, trade union/friendly society payment, maintenance or alimony, rent from borders or lodgers, rent from any other property, or foster allowance/guardian allowance and less than 12 sources have been enumerated

Temporary Variable Continue.

Туре
numbe

Use

Compute Continue = 1;

END LOOP END LOOP

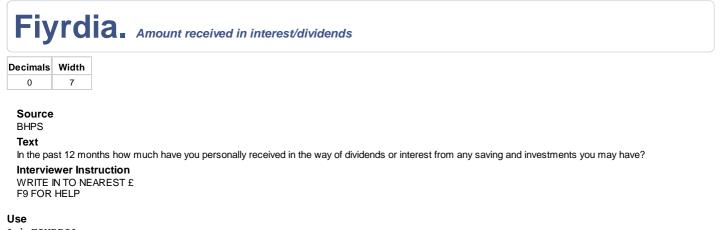
Module Household Finances module

Use

Use Householdfinances_w1

Sections

Section 1. Individual interview



Modules Module Householdfinances_w1. Household Finances module Sections

Section 1. Individual interview

Fiyrdb1. Over 500 in interest/dividends

Source

BHPS

Text

Would it amount to £ 500 or more?

Options

1	Yes
2	No

Use Ask FIYRDB1

Modules

Module Householdfinances_w1. Household Finances module

Sections

Section 1. Individual interview

Universe

If (FIYRDIA = DK) // If Don't Know how much personally received in dividends or interest from any savings or investments



Source BHPS

Text

Would it amount to £ 1000 or more?

Options

1	Yes
2	No

Use

Ask FIYRDB2

Modules

Module Householdfinances_w1. Household Finances module Sections

Section 1. Individual interview

Universe

If (FIYRDIA = DK) // If Don't Know how much personally received in dividends or interest from any savings or investments And If (FIYRDB1 = 1) // If more than 500

Fiyrdb3. Over 5000 in interest/dividends

Source BHPS Text to £ 5000 or more?

Options

1	Yes
2	No

Use Ask FIYRDB3 Modules Module Householdfinances_w1. Household Finances module Sections Section 1. Individual interview Universe If (FIYRDIA = DK) // If Don't Know how much personally received in dividends or interest from any savings or investments And If (FIYRDB1 = 1) // If more than 500 And If (FIYRDB2 = 1) // If more than 1000



Source

BHPS

Text

to £ 10000 or more?

Options

1	Yes
2	No

Use Ask FIYRDB5

Modules

Module Householdfinances_w1. *Household Finances module*Sections

.

Section 1. Individual interview

Universe

If (FIYRDIA = DK) // If Don't Know how much personally received in dividends or interest from any savings or investments And If (FIYRDB1 = 1) // If more than 500 And If (FIYRDB2 = 1) // If more than 1000 And If (FIYRDB3 = 1) // If more than 5000

Fiyrdb4. Over 2500 in interest/dividends

Source BHPS Text to £ 2500 or more?

Options

1	Yes
2	No

Use

Ask FIYRDB4

Modules Module Householdfinances_w1. Household Finances module

Sections

Section 1. Individual interview

Universe

If (FIYRDIA = DK) // If Don't Know how much personally received in dividends or interest from any savings or investments And If (FIYRDB1 = 1) // If more than 500 And If (FIYRDB2 = 1) // If more than 1000 And If (FIYRDB3 = 2) // If NOT more than 5000

Fiyrdb6. Over 100 in interest/dividends

Source BHPS

Text

Would it amount to £ 100 or more?

Options

1	Yes
2	No

Use Ask FIYRDB6 Modules Module Householdfinances_w1. *Household Finances module* Sections If (FIYRDIA = DK) // If Don't Know how much personally received in dividends or interest from any savings or investments And If (FIYRDB1 = 2) // If NOT more than 500

Finnow. Subjective financial situation - current

Source BHPS

Text

How well would you say you yourself are managing financially these days? Would you say you are...

Interviewer Instruction

READ OUT

Options

1	Living comfortably
2	Doing alright
3	Just about getting by
4	Finding it quite difficult
5	or finding it very difficult?

Use

Ask FinNow

Modules

Module Householdfinances_w1. Household Finances module Sections

- . . .

Section 1. Individual interview



Source

BHPS

Text

Looking ahead, how do you think you will be financially a year from now, will you be...

Interviewer Instruction READ OUT

Options

1	Better off
2	Worse off than you are now
3	or about the same?

Use

Ask FinFut

Modules

Module Householdfinances_w1. Household Finances module Sections

Section 1. Individual interview

Module Politics module

Use

Use Politics_w1

Sections

Section 1. Individual interview



Source BHPS

Text

Now I have a few questions about your views on politics. Generally speaking do you think of yourself as a supporter of any one political party?

Options

1	Yes
2	No

Use Ask VOTE1 Modules Module Politics_w1. Politics module Sections

Section 1. Individual interview

Vote2. Closer to one political party than others

Source

BHPS

Text Do you think of yourself as a little closer to one political party than to the others?

Options	
1	Yes
2	No

Use Ask VOTE2 Modules Module Politics_w1. Politics module Sections Section 1. Individual interview Universe

If (VOTE1 = 2) // Not a supporter of a particular political party



Source

BHPS

Scripting Notes

On the showcard for Northern Ireland, we would like the Green Party to be at the bottom of the list, below the political parties specific to Northen Ireland.

Text

If there were to be a general election tomorrow, which political party do you think you would be most likely to support?

Showcard

TBC

Options

1	Conservatives {if region = England/Scotland/Wales}
2	Labour {if region = England/Scotland/Wales}
3	Liberal Democrat {if region = England/Scotland/Wales}
4	Scottish National Party {if region = Scotland}
5	Plaid Cymru {if region = Wales}
6	Green Party
7	Ulster Unionist {if region = Northern Ireland}
8	SDLP {if region = Northern Ireland}
9	Alliance Party {if region = Northern Ireland}
10	Democratic Unionist {if region = Northern Ireland}
11	Sinn Fein {if region = Northern Ireland}
95	SPONTANEOUS None
96	SPONTANEOUS Can't vote
97	SPONTANEOUS Other party

Use

Ask VOTE3 Modules Module Politics_w1. Politics module Sections Section 1. Individual interview Universe If (VOTE1 = 2) // Not a supporter of a particular political party And If (VOTE2 = 2) // Not closer to one political party

Vote30. Party would vote for tomorrow: other

Source

BHPS Interviewer Instruction WRITE IN OTHER PARTY

Use Ask VOTE30

Modules Module Politics_w1. *Politics module*

Sections

Section 1. Individual interview

Universe

If (VOTE1 = 2) // Not a supporter of a particular political party And If (VOTE2 = 2) // Not closer to one political party And If (VOTE3 = 97) // Would vote for other party



Source

BHPS

Scripting Notes

On the showcard for Northern Ireland, we would like the Green Party to be at the bottom of the list, below the political parties specific to Northen Ireland. **Text**

Which one?

Showcard

TBC

Options

1	Conservatives {if region = England/Scotland/Wales}
2	Labour {if region = England/Scotland/Wales}
3	Liberal Democrat {if region = England/Scotland/Wales}
4	Scottish National Party {if region = Scotland}
5	Plaid Cymru {if region = Wales}
6	Green Party
7	Ulster Unionist {if region = Northern Ireland}
8	SDLP {if region = Northern Ireland}
9	Alliance Party {if region = Northern Ireland}
10	Democratic Unionist {if region = Northern Ireland}
11	Sinn Fein {if region = Northern Ireland}
96	SPONTANEOUS Can't vote
97	SPONTANEOUS Other party

Use Ask VOTE4 Modules Module Politics_w1. Politics module Sections Section 1. Individual interview Universe

If (VOTE1 = 1 / VOTE2 = 1) // Supports a particular political party or closer to one party than the others



Source BHPS Interviewer Instruction WRITE IN OTHER PARTY

Use Ask VOTE40 Modules Module Politics_w1. Politics module Sections Section 1. Individual interview

Universe

If (VOTE1 = 1 | VOTE2 = 1) // Supports a particular political party or closer to one party than the others And If (VOTE4 = 97) // Supports other party



Source

BHPS Text

Would you call yourself a very strong supporter of [VOTE 3 / VOTE4], fairly strong or not very strong?

Options

1	Very strong
2	Fairly strong
3	Not very strong

Use

Ask VOTE5

Modules

Module Politics_w1. Politics module

Sections

Section 1. Individual interview

Universe

If ((VOTE3 = 1-11,97) OR (VOTE4 = 1-11,97)) // Would vote for a particular political party or supports a particular party



Source

BHPS

Text

How interested would you say you are in politics? Would you say you are...

Interviewer Instruction

READ OUT

Options

1	Very
2	Fairly
3	Not very
4	Or not at all interested?

Use

Ask VOTE6

Modules Module Politics_w1. Politics module

Sections

Section 1. Individual interview

Module Harassment module

Use

Use Harassment_w1

Sections

Sections

Section 1. Individual interview

Harassment. Time at start of harassment module

Development Notes

Use Compute HARASSMENT = from System Clock; Modules Module Harassment_w1. *Harassment module*

Unsafe. Felt unsafe in public

Source

UKHLS

Scripting Notes Code 96 is exclusive

Code 90 is exclu

Text

The next few questions are about how safe you feel in different places. In the **last 12 months**, have you felt unsafe in any of the places listed on the card? If so, which ones?

Interviewer Instruction EXCLUDE INCIDENTS OUTSIDE THE UK CODE ALL THAT APPLY Showcard

TBC

Options

1	At school, college or work
2	On public transport
3	At or around a bus or train station
4	In a taxi
5	Public buildings such as shopping centres, shops or pubs
6	Outside: on the street, in parks or other public places
7	At home
96	None of the above (SPONTANEOUS)
97	Other places

Use

Ask Unsafe

Modules

Module Harassment_w1. *Harassment module*

Sections

Section 1. Individual interview

Universe

If (HHGRID.EMBoost = 1 | HHGRID.GPCompare = 1 | (HHGRID.LDA = 1 & ETHNICITYANDNATIONALIDENTITY.RACEL > 4 & ETHNICITYANDNATIONALIDENTITY.RACEL < 98)) // Ethnic Minority Boost or General population comparison sample or LDA and any non-white background

Unsafeno. Unsafe in public - place mentioned

Variable Name For Output Data

Unsafe

Options

1	At school, college or work
2	On public transport
3	At or around a bus or train station
4	In a taxi
5	Public buildings such as shopping centres, shops or pubs
6	Outside: on the street, in parks or other public places
7	At home
96	None of the above (SPONTANEOUS)
97	Other places

Use

Compute Unsafeno = mentioned;

Modules

 $Module \ Harassment_w1. \ Harassment \ module$

Sections

Section 1. Individual interview

In Loops

'.oop foreach mention [value mentioned at Unsafe]

Universe

```
If (HHGRID.EMBoost = 1 | HHGRID.GPCompare = 1 | (HHGRID.LDA = 1 & ETHNICITYANDNATIONALIDENTITY.RACEL > 4 & ETHNICITYANDNATIONALIDENTITY.RACEL < 98)) // Ethnic Minority Boost or General population comparison sample or LDA and any non-white background
```

Source

UKHLS

Scripting Notes

Code 96 is exclusive

Text

Did you feel unsafe [UNSAFE] for any of the reasons listed on this card? If so, which ones?

Interviewer Instruction

CODE THE STATEMENT "BECAUSE OF THE WAY I LOOK" AS CODE 9

CODE ALL THAT APPLY Showcard

TBC

Options

1	Your sex
2	Your age
3	Your ethnicity
4	Your sexual orientation
5	Your health or disability
6	Your nationality
7	Your religion
8	Your language or accent
9	Your dress or appearance
96	None of the above (SPONTANEOUS)
97	Other reason

Use

Ask ResUnsafe

Modules

Module Harassment_w1. Harassment module

Sections

Section 1. Individual interview

In Loops

'.oop foreach mention [value mentioned at Unsafe]

Universe

If (HHGRID.EMBoost = 1 | HHGRID.GPCompare = 1 | (HHGRID.LDA = 1 & ETHNICITYANDNATIONALIDENTITY.RACEL > 4 & ETHNICITY ANDNATIONALIDENTITY. RACEL < 98)) // Ethnic Minority Boost or General population comparison sample or LDA and any non-white background

And If (unsafe = 1-8) // Felt unsafe in public

END LOOP

Avoidance. Avoided public place

Source UKHI S **Scripting Notes** Code 96 is exclusive

Text

In the last 12 months, have you avoided going to or being in any of the places listed on the card? (If so, which ones?)

Interviewer Instruction EXCLUDE INCIDENTS OUTSIDE THE UK CODE ALL THAT APPLY

Showcard

TBC

Options

1	At school, college or work
2	On public transport
3	At or around a bus or train station
4	In a taxi
5	Public buildings such as shopping centres, shops or pubs
6	Outside: on the street, in parks or other public places
7	At home
96	None of the above (SPONTANEOUS)
97	Other places

Modules Module Harassment_w1. Harassment module Sections

Section 1. Individual interview

Universe

If (HHGRID.EMBoost = 1 | HHGRID.GPCompare = 1 | (HHGRID.LDA = 1 & ETHNICITYANDNATIONALIDENTITY.RACEL > 4 & ETHNICITYANDNATIONALIDENTITY.RACEL < 98)) // Ethnic Minority Boost or General population comparison sample or LDA and any non-white background

Avoidno. Avoided public place - place mentioned

Variable Name For Output Data

Avoidance

Options

1	At school, college or work
2	On public transport
3	At or around a bus or train station
4	In a taxi
5	Public buildings such as shopping centres, shops or pubs
6	Outside: on the street, in parks or other public places
7	At home
96	None of the above (SPONTANEOUS)
97	Other places

Use

Compute Avoidno = mention;

Modules

Module Harassment_w1. Harassment module

Sections

Section 1. Individual interview

In Loops

'.oop foreach mention [value mentioned at Avoidance]

Universe

```
If (HHGRID.EMBoost = 1 | HHGRID.GPCompare = 1 | (HHGRID.LDA = 1 & ETHNICITYANDNATIONALIDENTITY.RACEL > 4 & ETHNICITYANDNATIONALIDENTITY.RACEL < 98)) // Ethnic Minority Boost or General population comparison sample or LDA and any non-white background
```

And If (avoidance = 1-8) // Avoided public place

Resavoid. Reason for avoiding public place

Source UKHLS Scripting Notes

Code 96 is exclusive

Text

Did you avoid [AVOIDANCE] for any of the reasons listed on this card? (If so, which ones?)

Interviewer Instruction

CODE THE STATEMENT "BECAUSE OF THE WAY I LOOK" AS CODE 9 CODE ALL THAT APPLY

```
Showcard
```

TBC

Options

1	Your sex
2	Your age
3	Your ethnicity
4	Your sexual orientation
5	Your health or disability
6	Your nationality
7	Your religion
8	Your language or accent
9	Your dress or appearance
96	None of the above (SPONTANEOUS)
97	Other reason

Modules

Module Harassment_w1. *Harassment module* Sections

Section 1. Individual interview

In Loops

'.oop foreach mention [value mentioned at Avoidance]

Universe

If (HHGRID.EMBoost = 1 | HHGRID.GPCompare = 1 | (HHGRID.LDA = 1 & ETHNICITYANDNATIONALIDENTITY.RACEL > 4 & ETHNICITYANDNATIONALIDENTITY.RACEL < 98)) // Ethnic Minority Boost or General population comparison sample or LDA and any non-white background

And If (avoidance = 1-8) // Avoided public place

END LOOP

Insulted. Insulted or threatened in public

Source UKHLS

Scripting Notes

Code 96 is exclusive

Text

In the last 12 months, have you been insulted, called names, threatened or shouted at, in any of the places listed on this card? (If so, which ones?)

Interviewer Instruction

EXCLUDE INCIDENTS OUTSIDE THE UK CODE ALL THAT APPLY

Showcard

TBC

Options

At school, college or work
On public transport
At or around a bus or train station
In a taxi
Public buildings such as shopping centres, shops or pubs
Outside: on the street, in parks or other public places
At home
None of the above (SPONTANEOUS)
Other places

Use

Ask Insulted

Modules Module Harassment_w1. *Harassment module*

Sections

Section 1. Individual interview

Universe

If (HHGRID.EMBoost = 1 | HHGRID.GPCompare = 1 | (HHGRID.LDA = 1 & ETHNICITYANDNATIONALIDENTITY.RACEL > 4 & ETHNICITYANDNATIONALIDENTITY.RACEL < 98)) // Ethnic Minority Boost or General population comparison sample or LDA and any non-white background

Insultno. Insulted in public - place mentioned

Variable Name For Output Data

```
Insulted
```

```
Options
```

-	
1	At school, college or work
2	On public transport
3	At or around a bus or train station
4	In a taxi
5	Public buildings such as shopping centres, shops or pubs
6	Outside: on the street, in parks or other public places
7	At home
96	None of the above (SPONTANEOUS)
97	Other places

Use Compute Insultno = mention; Modules

Module Harassment_w1. *Harassment module* **Sections**

Section 1. Individual interview

In Loops

'.oop foreach mention [value mentioned at Insulted]

Universe

If (HHGRID.EMBoost = 1 | HHGRID.GPCompare = 1 | (HHGRID.LDA = 1 & ETHNICITYANDNATIONALIDENTITY.RACEL > 4 & ETHNICITYANDNATIONALIDENTITY.RACEL < 98)) // Ethnic Minority Boost or General population comparison sample or LDA and any non-white background

And If (insulted = 1-8) // Insulted or threatened in public

Resinsulted. Reason insulted or threatened

Source

UKHLS

Scripting Notes Code 96 is exclusive

Text

Were you insulted, called names, threatened or shouted at [INSULTED] for any of the reasons listed on this card? (If so, which ones?)

Interviewer Instruction

CODE THE STATEMENT "BECAUSE OF THE WAY I LOOK" AS CODE 9 CODE ALL THAT APPLY

Showcard

TBC

Options

1	Your sex
2	Your age
3	Your ethnicity
4	Your sexual orientation
5	Your health or disability
6	Your nationality
7	Your religion
8	Your language or accent
9	Your dress or appearance
96	None of the above (SPONTANEOUS)
97	Other reason

Use

Ask ResInsulted

Modules

Module Harassment_w1. Harassment module

Sections

Section 1. Individual interview

In Loops

'.oop foreach mention [value mentioned at Insulted]

Universe

If (HHGRID.EMBoost = 1 | HHGRID.GPCompare = 1 | (HHGRID.LDA = 1 & ETHNICITYANDNATIONALIDENTITY.RACEL > 4 & ETHNICITYANDNATIONALIDENTITY.RACEL < 98)) // Ethnic Minority Boost or General population comparison sample or LDA and any non-white background And If (insulted = 1-8) // Insulted or threatened in public

END LOOP

Attacked.	Physically attacked in public

Source UKHLS	
Scripting Notes Code 96 is exclusive	
Text In the last 12 months, have you been physically attacked in any of the plac	es listed on the card? (If so, which ones?)
Interviewer Instruction EXCLUDE INCIDENTS OUTSIDE THE UK CODE ALL THAT APPLY	
Showcard TBC	
Options	
1 At school, college or work	

2	On public transport
3	At or around a bus or train station
4	In a taxi
5	Public buildings such as shopping centres, shops or pubs
6	Outside: on the street, in parks or other public places
7	At home
96	None of the above (SPONTANEOUS)
97	Other places

Use

Ask Attacked

Modules

Module Harassment_w1. Harassment module

Sections

Section 1. Individual interview

Universe

If (HHGRID.EMBoost = 1 | HHGRID.GPCompare = 1 | (HHGRID.LDA = 1 & ETHNICITYANDNATIONALIDENTITY.RACEL > 4 & ETHNICITYANDNATIONALIDENTITY.RACEL < 98)) // Ethnic Minority Boost or General population comparison sample or LDA and any non-white background

Attackno. Attacked in public - place mentioned

Variable Name For Output Data

Attacked

Options

1	At school, college or work
2	On public transport
3	At or around a bus or train station
4	In a taxi
5	Public buildings such as shopping centres, shops or pubs
6	Outside: on the street, in parks or other public places
7	At home
96	None of the above (SPONTANEOUS)
97	Other places

Use

Compute Attackno = mention;

Modules

Module Harassment_w1. Harassment module

Sections

Section 1. Individual interview

In Loops

'.oop foreach mention [value mentioned at Attacked]

Universe

```
If (HHGRID.EMBoost = 1 | HHGRID.GPCompare = 1 | (HHGRID.LDA = 1 & ETHNICITYANDNATIONALIDENTITY.RACEL > 4 & ETHNICITYANDNATIONALIDENTITY.RACEL < 98)) // Ethnic Minority Boost or General population comparison sample or LDA and any non-white background
```

And If (attacked = 1-8) // Physically attacked in public

Resattacked. Reason attacked

Source UKHLS

Scripting Notes

Code 96 is exclusive

Text

Were you physically attacked [ATTACKED] for any of the reasons listed on this card? (If so, which ones?)

Interviewer Instruction

CODE THE STATEMENT "BECAUSE OF THE WAY I LOOK" AS CODE 9 CODE ALL THAT APPLY

Showcard TBC

Options

1	Your sex
2	Your age
3	Your ethnicity

4	Your sexual orientation
5	Your health or disability
6	Your nationality
7	Your religion
8	Your language or accent
9	Your dress or appearance
96	None of the above (SPONTANEOUS)
97	Other reason

Use

Ask ResAttacked

Modules Module Harassment_w1. *Harassment module* Sections

Section 1. Individual interview

In Loops

'.oop foreach mention [value mentioned at Attacked]

Universe

If (HHGRID.EMBoost = 1 | HHGRID.GPCompare = 1 | (HHGRID.LDA = 1 & ETHNICITYANDNATIONALIDENTITY.RACEL > 4 & ETHNICITYANDNATIONALIDENTITY.RACEL < 98)) // Ethnic Minority Boost or General population comparison sample or LDA and any non-white background

And If (attacked = 1-8) // Physically attacked in public

END LOOP

Module Environmental Behaviour module

Use

Use Environmentalbehaviour_wl Sections

Section 1. Individual interview

Environ. Time at start of environmental behaviour module

Development Notes

Use Compute ENVIRON = from System Clock; Modules Module Environmentalbehaviour_w1. Environmental Behaviour module Sections Section 1. Individual interview

Source

DEFRA adapted

Text

Now a few questions about the environment. Please look at this card and tell me how often you personally do each of the following things.

Leave your TV on standby for the night

Showcard

TBC

Options

1	Always
2	Very often
3	Quite often
4	Not very often
5	Never
6	Not applicable, cannot do this

Use

Ask EnvHabit1

Modules

Module Environmentalbehaviour_w1. Environmental Behaviour module

Sections

Section 1. Individual interview

Envhabit2. Environmental habits: lights

Source

DEFRA adapted

Text

Switch off lights in rooms that aren't being used Showcard TBC

Options

1	Always
2	Very often
3	Quite often
4	Not very often
5	Never
6	Not applicable, cannot do this

Use

Ask EnvHabit2

Modules

Module Environmentalbehaviour_w1. Environmental Behaviour module

Sections

Section 1. Individual interview



Source DEFRA adapted Text Keep the tap running while you brush your teeth Showcard

Options

TBC

1	Always
2	Very often
3	Quite often
4	Not very often
5	Never
6	Not applicable, cannot do this

Use

Ask EnvHabit3

Modules

Module Environmentalbehaviour_w1. Environmental Behaviour module

Sections

Section 1. Individual interview

Envhabit4. Environmental habits: heating

Source

DEFRA adapted

Text

Put more clothes on when you feel cold rather than putting the heating on or turning it up

Showcard

TBC

Options

1	Always
2	Very often
3	Quite often
4	Not very often
5	Never
6	Not applicable, cannot do this

Use

Ask EnvHabit4

Modules

Module Environmentalbehaviour_w1. Environmental Behaviour module Sections

Section 1. Individual interview

Envhabit5. Environmental habits: packaging

Source

DEFRA adapted Text Decide not to buy something because you feel it has too much packaging Showcard

Options

TBC

1	Always
2	Very often
3	Quite often
4	Not very often
5	Never
6	Not applicable, cannot do this

Use

Ask EnvHabit5

Modules Module Environmentalbehaviour_w1. Environmental Behaviour module Sections

Envhabit6. Environmental habits: recycled paper

Source

DEFRA adapted

Text

Buy recycled paper products such as toilet paper or tissues

Showcard

TBC

Options

1	Always
2	Very often
3	Quite often
4	Not very often
5	Never
6	Not applicable, cannot do this

Use

Ask EnvHabit6

Modules

Module Environmentalbehaviour_w1. Environmental Behaviour module

Sections

Section 1. Individual interview

Envhabit7. Environmental habits: shopping bags

Source

DEFRA adapted

Text

Take your own shopping bag when shopping **Showcard** TBC

Options

1	Always
2	Very often
3	Quite often
4	Not very often
5	Never
6	Not applicable, cannot do this

Use

Ask EnvHabit7

Modules

Module Environmentalbehaviour_w1. Environmental Behaviour module

Sections

Section 1. Individual interview

Envhabit8. Environmental habit: public transport

Source

UKHLS

Text

Use public transport (e.g. bus, train) rather than travel by car **Showcard** TBC

Options

1	Always
2	Very often
3	Quite often
4	Not very often
5	Never

Use Ask EnvHabit8 Modules Module Environmentalbehaviour_w1. Environmental Behaviour module

Sections

Section 1. Individual interview

Envhabit9. Environmental habit: short journeys

Source

DEFRA adapted

Text

Walk or cycle for short journeys less than 2 or 3 miles Showcard TBC

Options

1	Always
2	Very often
3	Quite often
4	Not very often
5	Never
6	Not applicable, cannot do this

Use

Ask EnvHabit9

Modules

Module Environmentalbehaviour_w1. Environmental Behaviour module

Sections

Section 1. Individual interview

Envhabit10. Environmental habit: car share

Source UKHLS

Text

TBC

Car share with others who need to make a similar journey Showcard

Options

1	Always
2	Very often
3	Quite often
4	Not very often
5	Never
6	Not applicable, cannot do this

Use

Ask EnvHabit10

Modules

Module Environmentalbehaviour_w1. Environmental Behaviour module

Sections

Section 1. Individual interview

Envhabit11. Environmental habit: fewer flights

Source **DEFRA** adapted Text Take fewer flights when possible Showcard TBC

Options

1	Always
2	Very often
3	Quite often
4	Not very often
5	Never
6	Not applicable, cannot do this

Use

Ask EnvHabit11

Modules

Module Environmentalbehaviour_w1. Environmental Behaviour module

Sections

Section 1. Individual interview

Drive. Respondent has driving license

Source

UKHLS

Text Do you have a full UK driving license?

Options

1	Yes
2	No

Use

Ask DRIVE

Modules Module Environmentalbehaviour_w1. Environmental Behaviour module

Sections

Section 1. Individual interview

Carmiles. Miles driven last 12 months



Source UKHLS

Text

About how many miles would you say you personally have driven in the last twelve months? If you drive more than one car owned by or available to your household please give the milage for the car you drive most often.

Interviewer Instruction IF DON'T KNOW/CAN'T REMEMBER PROBE FOR ESTIMATE ENTER NUMBER OF MILES

Use

Ask CarMiles

Modules Module Environmentalbehaviour_w1. Environmental Behaviour module

Sections

Section 1. Individual interview

Universe

If (DRIVE=1) // Has a full UK driving licence

Mobuse. Has mobile phone

Source BHPS

BHPS Text

Do you personally have a mobile phone?

Options

1	Yes
2	No

Use

Ask MOBUSE

Modules Module Environmentalbehaviour_w1. Environmental Behaviour module

Sections

Section 1. Individual interview

Netuse. Frequency of using the internet

Source

UKHLS

Text

How often do you use the internet for your personal use? Showcard

TBC

Options

1	No access at home, at work or elsewhere
2	Never use
3	Less than once a month
4	Once a month
5	Several times a month
6	Several times a week
7	Every day

Use Ask NETUSE Modules Module Environmentalbehaviour_w1. Environmental Behaviour module Sections Section 1. Individual interview

Howing. Hours spent on housework per week

Decimals	Width
0	5

Source BHPS

Notes

This question was only asked during sample months JA1 to JU1 (January to June 2009)

Text

About how many hours do you spend on housework in an average week, such as time spent cooking, cleaning and doing the laundry?

Interviewer Instruction

ENTER NUMBER OF HOURS IF NONE ENTER 0

Use

Ask HowLng

Modules

Module Environmentalbehaviour_w1. Environmental Behaviour module

Sections

Section 1. Individual interview

Universe

If (month = 1,2,3,4,5,6) // Sample month is January 2009 to June 2009

Source

BHPS

Notes

This question was only asked during sample months JA1 to JU1 (January to June 2009)

Text

We've asked you a lot of questions but we also want to know what has happened in your **own** life that has been **especially important to you**. Can you please tell me anything that has happened to you, or your family, over the past year that has stood out as important?

Interviewer Instruction PROBE: THIS MIGHT BE THINGS YOU'VE DONE, OR THINGS THAT HAVE BEEN OF INTEREST OR CONCERN, JUST WHATEVER COMES TO MIND AS IMPORTANT TO YOU

WRITE IN VERBATIM

IF INTERVIEW DONE IN TRANSLATION, TRANSLATE RESPONDENTS ANSWER INTO ENGLISH AND RECORD

Use Ask ImpEvents Modules Module Environmentalbehaviour_w1. Environmental Behaviour module Sections Section 1. Individual interview Universe Ef. (Formula Behaviour 2000 to be a section of the se

If (month = 1,2,3,4,5,6) // Sample month is January 2009 to June 2009

Module Consents module

Use Consents_w1 Sections

Section 1. Individual interview

Consent. Time at start of consents module

Development Notes

Use Compute Consent = from System Clock; Modules Module Consents_w1. Consents module Sections Section 1. Individual interview

Information Only

Finally, we would like to add some information from administrative health records to the answers you have given. This leaflet gives you information about what we would like to do. Please read it, ask me any questions and sign the form if you are happy for us to do this. PROCEED TO NEXT FIELD FOR INSTRUCTIONS OF HOW TO COMPLETE. PLEASE HAND LEAFLET INFORMATION ON ADDING ADMINISTRATIVE HEALTH RECORDS AND BLUE CONSENT FORM A: ADDING INFORMATION FROM ADMINISTRATIVE HEALTH RECORDS AND BLUE CONSENT FORM A: ADDING INFORMATION FROM ADMINISTRATIVE HEALTH RECORDS AND BLUE CONSENT FORM A: ADDING INFORMATION FROM ADMINISTRATIVE HEALTH RECORDS AND BLUE CONSENT FORM A: ADDING INFORMATION FROM ADMINISTRATIVE HEALTH RECORDS AND BLUE CONSENT FORM A: ADDING INFORMATION FROM ADMINISTRATIVE HEALTH RECORDS AND BLUE CONSENT FORM A: ADDING INFORMATION FROM ADMINISTRATIVE HEALTH RECORDS ADDITS (16+) TO RESPONDENT. MAKE SURE RESPONDENT TICKS BOXES WHERE APPROPRIATE. TRANSFER SERIAL NUMBER ONTO THE FORM.



Source UKHLS

Interviewer Instruction CODE OUTCOME FOR CONSENT TO HEALTH DATA GIVEN

Options

1	Yes
2	No

Use Ask HEALTHLINK

Modules Module Consents_w1. Consents module Sections

Flaglink. Adult health consent flag on NHSCR CAPI

Source

UKHLS

Interviewer Instruction

CODE OUTCOME FOR CONSENT TO LINK TO FLAG ON NHSCR GIVEN

Options

1	Yes
2	No

Use Ask FLAGLINK

Modules Module Consents_w1. Consents module Sections

Section 1. Individual interview

Information Only

We would also like to add further information on your child's health and use of health services. Could you read through this form and sign it if you wish to give permission.

PROCEED TO NEXT FIELD FOR INSTRUCTIONS OF HOW TO COMPLETE. PLEASE HAND YELLOW FORM B: ADDING INFORMATION FROM ADMINISTRATIVE HEALTH RECORDS - CHILDREN (0 - 15 YRS) TO RESPONDENT AND WRITE ON: NAME/PNO/DOB/SERIAL NUMBER. MAKE SURE RESPONDENT TICKS BOXES WHERE APPROPRIATE.

Childpno. Child person number

Decimals	Width	
0	2	

Use

Compute Childpno = child's Person Number;

Modules Module Consents_w1. Consents module

Sections

Section 1. Individual interview

In Loops

'.oop foreach [child aged < 16] // Health consents for children under 16

Universe

If (HHGRID.NCHRESP > 0) // Responsible adult for a child under the age of 16

Chhlthlink. Child health consent CAPI

Source

UKHLS

Interviewer Instruction

CODE OUTCOME FOR CONSENT TO LINK TO NHS HEALTH RECORDS FOR [CHILD NAMES].

Options

1	Consent to link to health records given
2	Consent to link to health records NOT given

Use Ask CHHLTHLINK Modules Module Consents_w1. Consents module Sections Section 1. Individual interview In Loops '.oop foreach [child aged < 16] // Health consents for children under 16 Universe

If (HHGRID.NCHRESP > 0) // Responsible adult for a child under the age of 16

Source

UKHLS

Interviewer Instruction

CODE OUTCOME FOR CONSENT TO LINK TO FLAG ON NHSCR FOR [CHILD NAMES]

Options

1	Consent to flag on NHSCR given
2	Consent to flag on NHSCR NOT given

Use

Ask CHFLLINK

Modules

Module Consents_w1. Consents module

Sections

Section 1. Individual interview

In Loops

'.oop foreach [child aged < 16] // Health consents for children under 16

Universe

If (HHGRID.NCHRESP > 0) // Responsible adult for a child under the age of 16

END LOOP

Information Only

We would also like to add further information on your child's education. Here is a permission form and information leaflet. Please read this, ask me any questions, and sign the form if you wish to give permission.

PROCEED TO NEXT FIELD FOR INSTRUCTIONS OF HOW TO COMPLETE.

PLEASE HAND LEAFLET INFORMATION ON ADDING EDUCATION RECORDS AND GREEN FORM D: ADDING INFORMATION FROM ADMINISTRATIVE EDUCATION RECORDS - CHILDREN (4-15 YRS) TO RESPONDENT. MAKE SURE RESPONDENT TICKS BOXES WHERE APPROPRIATE. NAME/PNO/DOB/SERIAL NUMBER

Chedlink. Child education consent CAPI

Source

UKHLS

Interviewer Instruction

CODE EDUCATION DATA LINK OUTCOME FOR [CHILD NAMES].

Options

1	Consent to link to education data given
2	Consent to link to education data NOT given
3	Child not at school

Use

Ask CHEDLINK

Modules Module Consents_w1. Consents module

Sections

Section 1. Individual interview

In Loops

.oop foreach [child aged 4-15]

Universe

If (HHGRID.NCH415RESP > 0) // Responsible adult for a child aged 4 to 15

END LOOP

Information Only

We would also like to add information from your education records. Here is a permission form and information leaflet. Please read this, ask me any questions and sign the form if you are happy for us to do this. INSTRUCTIONS FOR HANDING OVER ARE AT NEXT QUESTION.



ADMINISTRATIVE EDUCATION RECORDS - ADULTS (16-24) TO RESPONDENT. MAKE SURE RESPONDENT TICKS BOXES WHERE APPROPRIATE. TRANSFER THE FOLLOWING ONTO THE FORM

[SERIAL NUMBER]

Options

1	Yes
2	No

Use

Ask EDLINKB

Modules

Module Consents_w1. Consents module

Sections

Section 1. Individual interview

Universe

If (INITIALCONDITIONS.SCHOOL = 3 | INITIALCONDITIONS.SchLoc < 5 & HHGRID.DVAGE > 15 & HHGRID.BIRTHY > 1981) // Still at school or attended a school in UK and born after 1981

Module Contact details module

Use

Use Contactdetails_w1

Sections

Section 1. Individual interview

Information Only

Thank you very much for your time and patience. You have been a great help. One of the things we are most interested in is how things might change and so we would like to contact you again in about a year's time.



Source BHPS Scripting Notes Allow DK/REF Text Could I please have your home landline number? Interviewer Instruction USE ONLY NUMBERS, SPACES AND '-'. ENTER '0' IF DOES NOT HAVE A LANDLINE NUMBER

Use Ask RHLand Modules

Module Contactdetails_w1. Contact details module Sections Section 1. Individual interview

Soft Check: If (Phone Number Format Incorrect)

Rphmob. Mobile phone number

Source BHPS **Scripting Notes** Allow DK/REF Text And can I please have your personal mobile phone number? Interviewer Instruction USE ONLY NUMBERS, SPACES AND '-'. Use Ask RPHMOB Modules Module Contactdetails_w1. Contact details module Sections Section 1. Individual interview Universe If (DEMOGRAPHICS_W1.MOBUSE = 1) // Has a personal mobile phone

Rphwrk. Work phone number

Source BHPS Scripting Notes Allow DK/REF Text Can I have a work phone number? Interviewer Instruction USE ONLY NUMBERS, SPACES AND '-'. ENTER '0' IF DOES NOT HAVE A WORK NUMBER USE Ask RPHWRK Modules Modules Module Contactdetails_w1. Contact details module Sections Section 1. Individual interview Universe

If (CURRENTEMPLOYMENT_W1.JBHAS = 1 | CURRENTEMPLOYMENT_W1.JBOFF = 1) // Has a job

Soft Check: If (Phone Number Format Incorrect)

Hasemail. Has e-mail

Source UKHLS

Text

Do you have an e-mail address?

Options

1	Yes
2	No

Use Ask HasEMAIL Modules Module Contactdetails_w1. Contact details module Sections Section 1. Individual interview

Remail. E-mail address

Source UKHLS Text Can you give me an e-mail address we can use to contact you if we need to? Interviewer Instruction ENTER E-MAIL ADDRESS

Use Ask REMAIL Modules Module Contactdetails_w1. Contact details module Sections Section 1. Individual interview Universe If (HasEmail = 1) // Has an e-mail address

Soft Check: If (Email Format Incorrect)



Source BHPS

Text

Do you have any other contact details you can give me?

Options	
1	Yes
2	No

Use Ask OthCont Modules Module Contactdetails_w1. Contact details module Sections Section 1. Individual interview

Rcotherd. Other contact details

Source BHPS Text What are the details for this other type of contact? Interviewer Instruction WRITE IN

Ask RCOtherD

Modules Module Contactdetails_w1. Contact details module Sections

Section 1. Individual interview

Universe If (OthCont = 1) // Has other contact details to give

Module Stable contact details module

Use Stablecontact_w1 Sections Section 1. Individual interview



Development Notes

Use Compute Stable = from System Clock; Modules Module Stablecontact_w1. Stable contact details module Sections

Section 1. Individual interview

Ctcons. Is there a stable contact

Source

BHPS

Text If you happen to move and we were not able to find you next year, is there anybody who would know where you are?

Options

1	Yes
2	No

95	DO NOT READ OUT: (Stable contact details refused)
94	DO NOT READ OUT: (Stable contact details refused and spontaneously refuses to be informed about future interview)

Use

Ask CTCONS

Modules
Module Stablecontact_w1. Stable contact details module

Sections

Section 1. Individual interview

Ctname. Stable contact name

Source

BHPS

Text

Can you please give me their details?

Interviewer Instruction ENTER DETAILS STARTING WITH CONTACT TITLE AND NAME

Use Ask CTNAME

Modules Module Stablecontact_w1. Stable contact details module Sections

Section 1. Individual interview

Universe

If (CTCONS = 1) // Stable contact exists

Ctadd1. Stable contact address line 1

Source BHPS

Interviewer Instruction ADDRESS LINE 1 (NUMBER AND STREET)

Use

Ask CTADD1

Modules Module Stablecontact_w1. Stable contact details module Sections

Section 1. Individual interview

Universe If (CTCONS = 1) // Stable contact exists

Ctadd2. Stable contact address line 2

Source BHPS Interviewer Instruction ADDRESS LINE 2 (ADDITIONAL NUMBER AND STREET IF ANY)

Use Ask CTADD2

Modules Module Stablecontact_w1. Stable contact details module Sections

Section 1. Individual interview

Universe If (CTCONS = 1) // Stable contact exists

Cttown. Stable contact town

Source BHPS Interviewer Instruction TOWN

Use Ask CTTOWN Modules Module Stablecontact_w1. Stable contact details module Sections

Section 1. *Individual interview* **Universe**

If (CTCONS = 1) // Stable contact exists

Ctcnty. Stable contact county

Source BHPS Interviewer Instruction COUNTY

Use Ask CTCNTY Modules Module Stablecontact_w1. Stable contact details module Sections Section 1. Individual interview Universe If (CTCONS = 1) // Stable contact exists

Ctpcode. Stable contact post code

Source BHPS Interviewer Instruction POST CODE

Use Ask CTPCODE Modules Module Stablecontact_w1. Stable contact details module Sections Section 1. Individual interview Universe If (CTCONS = 1) // Stable contact exists

Soft Check: If (Postcode Not In Valid Format)

Cttel1. Stable contact telephone 1

Source BHPS Interviewer Instruction CONTACT TELEPHONE NUMBER IF NO NUMBER ENTER CTRL K

Use Ask CTTEL1 Modules Module Stablecontact_w1. Stable contact details module Sections Section 1. Individual interview Universe If (CTCONS = 1) // Stable contact exists

Cttel2. Stable contact telephone 2

Source BHPS Interviewer Instruction ALTERNATIVE TELEPHONE NUMBER FOR THE CONTACT IF NO NUMBER ENTER CTRL K

Use Ask CTTEL2 Modules Module Stablecontact_w1. Stable contact details module Sections Section 1. Individual interview Universe If (CTCONS = 1) // Stable contact exists

Soft Check: If (Telephone Number Not In Valid Format)

Ctemail. Stable contact e-mail

Source BHPS Interviewer Instruction CONTACT EMAIL IF NO EMAIL ENTER 'NONE' AND SUPPRESS ERROR MESSAGE Use

Ask CTEMAIL Modules Module Stablecontact_w1. Stable contact details module Sections Section 1. Individual interview Universe If (CTCONS = 1) // Stable contact exists

Soft Check: If (Email Address Not In Valid Format)

Source

BHPS

Text

What is that person's relationship to you?

Options

1	Mother / Father
2	Son / Daughter
3	Brother / Sister
4	Aunt / Uncle
5	Grandparent
6	Other Relative
7	Friend / Work Colleague
8	Someone else

Use Ask CTREL

Sections

Modules Module Stablecontact_w1. Stable contact details module

Section 1. Individual interview

Universe

If (CTCONS = 1) // Stable contact exists And If (CTNAME <> DK | REF AND CTTEL <> DK | REF) // Name and telephone number of stable contact not dont know or refused

Module Interviewer Observations module

Use

Use Interviewerobs_w1

Sections

Section 1. Individual interview

Observe. Time at start of interviewer observation module

Development Notes

Use

Compute Observe = from System Clock;

Modules

Module Interviewerobs_w1. Interviewer Observations module Sections

Section 1. Individual interview

Information Only

THE NEXT QUESTIONS ARE FOR YOU TO MAKE YOUR OBSERVATIONS ABOUT THE INTERVIEW, SO MAKE SURE THAT THE RESPONDENT CANNOT SEE YOUR SCREEN.



Source BHPS

Interviewer Instruction WERE ANY OTHER PEOPLE PRESENT DURING THE INTERVIEW?

Options

1	Yes
2	No

Use Ask IvPrsnt

Modules Module Interviewerobs_w1. Interviewer Observations module Section 1. Individual interview

Ivinfnce. Others influenced the interview

Source

BHPS Interviewer Instruction

DID ANY OF THESE PEOPLE SEEM TO INFLUENCE ANY OF THE ANSWERS GIVEN BY THE RESPONDENT?

Options

1	A great deal
2	A fair amount
3	A little
4	Not at all

Use

Ask IvInfnce

Modules

Module Interviewerobs_w1. Interviewer Observations module

Sections

Section 1. Individual interview

Universe

If (IvPrsnt = 1) // Others present during interview

Ivaffct. How interview was affected

Source BHPS

Interviewer Instruction IN WHAT WAY WAS RESPONDENT INFLUENCED?

CODE ALL THAT APPLY

Options

11	Other answered directly for respondent (butted in, prompted respondent)
12	Other changed/altered respondent's answers
13	Other augmented/added to respondent's answer
14	Other disapproved of answers/stopped respondent answering
15	Respondent sought help from/conferred with other(s)
17	Other negative effect, influence, disturbance
21	Other confirmed respondent's answers
22	Other helped in translation, reading showcards, other survey tasks
23	Other helped recall of dates, amounts etc but did not answer directly for respondent
27	Other positive effect, influence, disturbance
30	Children/family/other being disruptive
97	Any other effect

Use

Ask IvAffct

Modules

Module Interviewerobs_w1. Interviewer Observations module

Sections

Section 1. Individual interview

Universe

If (IvPrsnt = 1) // Others present during interview And If (IvInfnce = 1/2/3) // Interview was affected a great deal, a fair amount or a little

VCOOP. Respondent cooperation

Source BHPS Interviewer Instruction IN GENERAL, THE RESPONDENT'S COOPERATION DURING THE INTERVIEW WAS...

Options

1	Very good
2	Good
3	Fair
4	Poor
5	Very poor

Use

Ask IvCoop

Modules

Module Interviewerobs_w1. Interviewer Observations module

Sections

Section 1. Individual interview

Susp. Respondent suspicion

Source HILDA

Interviewer Instruction

WAS THE RESPONDENT SUSPICIOUS ABOUT THE STUDY AFTER THE INTERVIEW WAS COMPLETED?

Options

1	No, not at all suspicious
2	Yes, somewhat suspicious
3	Yes, very suspicious

Use

Ask Susp

Modules

Module Interviewerobs_w1. Interviewer Observations module

Sections

Section 1. Individual interview

Undqus. Respondent's understanding

Source

HILDA

Interviewer Instruction

IN GENERAL, HOW WOULD YOU DESCRIBE THE RESPONDENT'S UNDERSTANDING OF THE QUESTION?

Options

1	Excellent
2	Good
3	Fair
4	Poor
5	Very poor

Use

Ask UndQus

Modules

Module Interviewerobs_w1. Interviewer Observations module Sections Section 1. Individual interview

Ivtrans. Translator used

Source UKHLS

Interviewer Instruction

DID ANOTHER HOUSEHOLD MEMBER TRANSLATE THE QUESTIONS BECAUSE THE RESPONDENT DID NOT SPEAK ADEQUATE ENGLISH?

Options

1	Yes
2	No

Use

Ask IvTrans

Modules Module Interviewerobs_w1. Interviewer Observations module

Sections

Section 1. Individual interview

Ivlang. Language of translation

Source UKHLS Interviewer Instruction WHICH LANGUAGE WERE THE QUESTIONS TRANSLATED INTO? Use Ask IvLang Modules Module Interviewerobs_w1. Interviewer Observations module Sections

Section 1. Individual interview

Universe If (IvTrans = 1) //Interview was translated

Information Only END OF INTERVIEWER OBSERVATION MODULE.

Indendtime. Time at end of individual interview

Development Notes

Use Compute IndEndTime = from System Clock; Modules Module Interviewerobs_w1. Interviewer Observations module Sections Section 1. Individual interview

Ivintlang. Language Individual Questionnaire completed in

Source UKHLS Interviewer Instruction RECORD LANGUAGE INDIVIDUAL QUESTIONNAIRE CONDUCTED IN

0	English
1	Arabic
2	Bengali
3	Cantonese
4	Gujarati
5	Punjabi: Gurmukhi
6	Punjabi: Urdu
7	Somali
8	Urdu
9	Welsh

Use Ask IvIntLang Modules Module Interviewerobs_w1. Interviewer Observations module Sections Section 1. Individual interview



Source

UKHLS

Interviewer Instruction

DID YOU CONDUCT THE INTERVIEW IN THIS LANGUAGE OR WERE YOU ACCOMPANIED BY ANOTHER PERSON ACTING AS INTERPRETER?

Options

1	Accompanied by another person acting as interpreter
2	Interviewer (yourself) conducted interview in required language

Use

Ask IvWhoInt

Modules

Module Interviewerobs_w1. Interviewer Observations module

Sections

Section 1. Individual interview

Universe

If (IvIntLang <> 0) // Interview conducted in a language other than English

Module Proxy Questionnaire

Use

Use Proxy_w1

Proxy. Time at start of proxy interview

Development Notes

Use Compute Proxy = from System Clock; Modules Module Proxy_w1. Proxy Questionnaire



Source BHPS

Interviewer Instruction

ARE YOU ABLE TO DO A PROXY INTERVIEW ABOUT [NAME] NOW?

IF YOU DON'T YET KNOW IF IT WILL BE POSSIBLE TO DO A PROXY INTERVIEW WITH [NAME] THEN USE CTRL + ENTER TO RETURN TO PARALLEL BLOCK MENU

Options

1	Do proxy interview for [NAME] now
2	No interview and no proxy interview - unproductive

Use Ask IProxy Modules Module Proxy_w1. Proxy Questionnaire Universe If (IFirstQ = 2) // Not able to interview respondent face-to-face

Istrtdat. Interview start date

Use Compute Istrtdat = take From System Clock; Modules Module Proxy_w1. Proxy Questionnaire Universe If (IFirstQ = 2) // Not able to interview respondent face-to-face And If (IProxy = 1)

Information Only

I would first like to confirm some details about [NAME] already given in the opening part of the interview.



Source BHPS Interviewer Instruction ASK IF NECESSARY Text

Proxy respondent's sex

Options

1	Male
2	Female

Use Ask PrSex

Modules

Module Proxy_w1. Proxy Questionnaire

Universe

If (IFirstQ = 2) //Not able to interview respondent face-to-face And If (IProxy = 1)



Source BHPS

Text

What is your relationship to [NAME]?

1	Husband/Wife	
2	Partner/Cohabitee	
3	Civil Partner	
4	Natural son/daughter	
5	Adopted son/daughter	
6	Foster child	
7	Stepson/stepdaughter	
8	Son-in-law/daughter-in-law	
9	Natural parent	
10	Adoptive parent	
11	Foster parent	
12	Step-parent	
13	Parent-in-law	
14	Natural brother/sister	
15	Half-brother/sister	
16	Step-brother/sister	
17	Adopted brother/sister	
18	Foster brother/sister	
19	Brother/Sister-in-law	
20	Grand-child	
21	Grand-parent	
22	Cousin	
23	Aunt/Uncle	
24	Niece/Nephew	
25	Other relative	

26	Employee
27	Employer
28	Lodger/Boarder/Tenant
29	Landlord/Landlady
30	Other non-relative

Use

Ask PRel

Modules Module Proxy_w1. Proxy Questionnaire

Universe

If (IFirstQ = 2) // Not able to interview respondent face-to-face
And If (IProxy = 1)

Preason. Reason for proxy

Source

BHPS

Scripting Notes

Please can we have the heading 'Temporary Absence' above response option 1 and the heading 'Communication problems' above response option 7 Interviewer Instruction

ASK IF NECESSARY

Text

What is the reason [NAME] is being proxied?

Options

1	In institution (e.g. hospital, OPH)	
2	Studying away from home	
3	On holiday	
4	Away on business or work	
5	Temporarily away from home for other reasons	
6	Unable to contact	
7	Permanently too unwell or disabled	
8	Temporarily unwell	
9	Old age	
10	Deafness or speech problems	
11	Language problems	
12	Individual refused but allows proxy	
97	Any other reason	

Use

Ask PReason

Modules

Module Proxy_w1. Proxy Questionnaire

Universe

If (IFirstQ = 2) //Not able to interview respondent face-to-face
And If (IProxy = 1)

Pripn. PNO of proxy informant

Source

BHPS

Scripting Notes

Restrict list to household members over the age of 16. Proxy informant must be 16 or over

Interviewer Instruction

CODE FROM HHGRID PNO OF PROXY INFORMANT. CODE '0' IF NOT IN HOUSEHOLD

0	Non-household member
1	[hhgrid.hhgrid.name where hhgrid.hhgrid.pno = 1]
2	[hhgrid.hhgrid.name where hhgrid.hhgrid.pno = 2]
3	[hhgrid.hhgrid.name where hhgrid.hhgrid.pno = 3]
4	[hhgrid.hhgrid.name where hhgrid.hhgrid.pno = 4]
5	[hhgrid.hhgrid.name where hhgrid.hhgrid.pno = 5]
6	[hhgrid.hhgrid.name where hhgrid.hhgrid.pno = 6]
7	[hhgrid.hhgrid.name where hhgrid.hhgrid.pno = 7]
8	[hhgrid.hhgrid.name where hhgrid.hhgrid.pno = 8]
9	[hhgrid.hhgrid.name where hhgrid.hhgrid.pno = 9]

10	[hhgrid.hhgrid.name where hhgrid.hhgrid.pno = 10]
11	[hhgrid.hhgrid.name where hhgrid.hhgrid.pno = 11]
12	[hhgrid.hhgrid.name where hhgrid.hhgrid.pno = 12]
13	[hhgrid.hhgrid.name where hhgrid.hhgrid.pno = 13]
14	[hhgrid.hhgrid.name where hhgrid.hhgrid.pno = 14]
15	[hhgrid.hhgrid.name where hhgrid.hhgrid.pno = 15]
16	[hhgrid.hhgrid.name where hhgrid.hhgrid.pno = 16]

Use

Ask PRIPN

Modules

Module Proxy_w1. Proxy Questionnaire

Universe

If (IFirstQ = 2) // Not able to interview respondent face-to-face
And If (IProxy = 1)



Source

UKHLS

Text

Has [NAME] personally lived at this address her/his whole life?

Options

1	Yes
2	No

Use Ask MvEver

Modules Module Proxy_w1. Proxy Questionnaire

Universe

If (IFirstQ = 2) // Not able to interview respondent face-to-face
And If (IProxy = 1)

Mvmnth. Month moved to current address

Source UKHLS Text When did [INAME] personally move to this address?

Interviewer Instruction PLEASE ENTER THE MONTH THIS RESPONDENT MOVED TO THE CURRENT ADDRESS

Options

1	January
2	February
3	March
4	April
5	May
6	June
7	July
8	August
9	September
10	October
11	November
12	December

Use Ask MvMnth Modules Vodule Proxy_w1. Proxy Questionnaire Universe If (IFirstQ = 2) // Not able to interview respondent face-to-face And If (IProxy = 1) And If (MvEver = 2) // Not lived at this address her/his whole life



Decimals Width

Source UKHLS Text When did [[NAME] personally move to this address? Interviewer Instruction PLEASE ENTER THE YEAR THIS RESPONDENT MOVED TO THE CURRENT ADDRESS

Use Ask MvYr Modules Module Proxy_w1. Proxy Questionnaire Universe If (IFirstQ = 2) // Not able to interview respondent face-to-face And If (IProxy = 1) And If (MvEver = 2) // Not lived at this address her/his whole life

Ukborn. Born in the UK

Source UKHLS

Text

Was [NAME] born in the UK, that is in England, Scotland, Wales or Northern Ireland?

Options

1	Yes, England	
2	Yes, Scotland	
3	Yes, Wales	
4	Yes, Northern Ireland	
5	Not born in the UK	

Use

Ask UKBorn Modules Module Proxy_w1. *Proxy Questionnaire* Universe

If (IFirstQ = 2) // Not able to interview respondent face-to-face And If (IProxy = 1)

Plbornc. Country of birth

Source

BHPS

Text

In which country was [NAME] born?

-	
5	Republic of Ireland
6	France
7	Germany
8	Italy
9	Spain
10	Poland
11	Cyprus
12	Turkey
13	Australia
14	New Zealand
15	Canada
16	U.S.A
17	China/Hong Kong
18	India
19	Pakistan
20	Bangladesh

21	Sri Lanka
22	Kenya
23	Ghana
24	Nigeria
25	Uganda
26	South Africa
27	Jamaica
97	Other country

Use

Ask PLBORNC

Modules Module Proxy_w1. Proxy Questionnaire Universe If (IFirstQ = 2) // Not able to interview respondent face-to-face And If (IProxy = 1) And If (UKBorn = 5) // Not born in the UK

Plboth. Other country of birth

Source BHPS Interviewer Instruction PLEASE WRITE IN COUNTRY

Use

Ask PLBOTH

Modules Vodule Proxy_w1. Proxy Questionnaire

Universe If (IFirstQ = 2) // Not able to interview respondent face-to-face And If (IProxy = 1) And If (UKBorn = 5) // Not born in the UK And If (PLBORNC = 97) // 'Other' country of birth

Yr2uk4. Year came to Britain

DecimalsWidth04

Source BHPS Text In what year did *[NAME]* first come to this country to live, even if she/he has spent time abroad since? Interviewer Instruction ENTER YEAR F9 FOR HELP

Use Ask YR2UK4 Modules

Module Proxy_w1. Proxy Questionnaire

Universe

If (IFirstQ = 2) // Not able to interview respondent face-to-face And If (IProxy = 1) And If (UKBorn = 5) // Not born in the UK



Source BHPS Text Please look at this card and tell me what best describes *[NAME]*'s current employment situation? Interviewer Instruction PROBE FULLY CODE ONE ONLY IF RESPONDENT SAYS MORE THAN ONE APPLIES ASK THEM TO CHOOSE WHICH BEST APPLIES Showcard TBC

Options

1	Self employed	
2	In paid employment (full or part-time)	
3	Unemployed	
4	Retired	
5	On maternity leave	
6	Looking after family or home	
7	Full-time student	
8	Long-term sick or disabled	
9	On a government training scheme	
10	Unpaid worker in family business	
97	Doing something else	

Use

Ask JBSTAT

Modules

Module Proxy_w1. Proxy Questionnaire

Universe

If (IFirstQ = 2) // Not able to interview respondent face-to-face
And If (IProxy = 1)

Lprnt. Natural parent of children

Source

BHPS

Text

Does [NAME] have, or has [NAME] ever [had/fathered] any children?

Interviewer Instruction

BIOLOGICAL CHILDREN ONLY: INCLUDE STILLBIRTHS EXCLUDE ADOPTED, FOSTERED OR STEP CHILDREN

Options

1	Yes
2	No

Use Ask LPRNT

Modules

Module Proxy_w1. Proxy Questionnaire

Universe

If (IFirstQ = 2) // Not able to interview respondent face-to-face
And If (IProxy = 1)



Decimals Width
0 2

Source BHPS

Text

Can I just check, how many children has [NAME] [had/fathered] in all? Interviewer Instruction INCLUDE STILLBIRTHS WRITE IN NUMBER

Use Ask LNPRNT

Modules Module Proxy_w1. Proxy Questionnaire Universe If (IFirstQ = 2) // Not able to interview respondent face-to-face And If (IProxy = 1) And If (LPRNT = 1) // Ever had/fathered any children



Source BHPS

Text

Can you please tell me the date of birth of [NAME]'s eldest (first born) child? Month and year is fine if you know them.

Interviewer Instruction

ENTER MONTH

Options

1	January
2	February
3	March
4	April
5	May
6	June
7	July
8	August
9	September
10	October
11	November
12	December

Use

Ask CH1BM

Modules

Module Proxy_w1. Proxy Questionnaire

Universe

If (IFirstQ = 2) // Not able to interview respondent face-to-face
And If (IProxy = 1)
And If (LPRNT = 1) // Ever had/fathered any children

Ch1by. Year first child born

Decimals Width

Source

BHPS

Text

Can you please tell me the date of birth of [NAME]'s eldest (first born) child? Month and year is fine if you know them. Interviewer Instruction

ENTER YEAR

Use Ask CH1BY

Modules

Module Proxy_w1. Proxy Questionnaire

Universe

If (IFirstQ = 2) // Not able to interview respondent face-to-face
And If (IProxy = 1)
And If (LPRNT = 1) // Ever had/fathered any children

School. Never went to/still at school

Source BHPS Text How old was [NAME] when he/she left school? Interviewer Instruction DO NOT INCLUDE TECHNICAL COLLEGE F9 FOR HELP

Options

1	Write in age
2	Never went to school
3	Still at school

Use Ask SCHOOL

Modules Module Proxy_w1. Proxy Questionnaire

Universe

If (*IFirstQ* = 2) // Not able to interview respondent face-to-face And If (*IProxy* = 1)

Scend. School leaving age

Decimals Width
0 2

Source BHPS Interviewer Instruction WRITE IN AGE [NAME] LEFT SCHOOL

Use Ask SCEND

Modules

Module Proxy_w1. *Proxy Questionnaire*Universe

If (IFirstQ = 2) // Not able to interview respondent face-to-face
And If (IProxy = 1)
And If (SCHOOL = 1) // Has left school

Fenow. Still in Further Education

Source

BHPS

Text

And how old was [NAME] when he/she left college or university, or when he/she finished or stopped his/her course?

Interviewer Instruction

WRITE AGE IN FEEND, ELSE CODE FENOW

Options

1	Write in age
2	Never went to college or university
3	Still at college or university

Use

Ask FENOW

Modules

Module Proxy_w1. Proxy Questionnaire

Universe

If (IFirstQ = 2) //Not able to interview respondent face-to-face
And If (IProxy = 1)
And If (SCHOOL = 1) //Has left school

Feend. Further Education leaving age

Decimals Width
0 2

Source BHPS Interviewer Instruction WRITE IN AGE [NAME] LEFT COLLEGE OR UNIVERSITY

Use Ask FEEND Modules Vodule Proxy_w1. Proxy Questionnaire Universe If (IFirstQ = 2) // Not able to interview respondent face-to-face And If (IProxy = 1) And If (SCHOOL = 1) // Has left school And If (FENOW = 1) // Has left college/university

Source

BHPS/LFS

Text

Please look at this card and tell me whether [NAME] has any of the educational or school qualifications listed. Start at the top of the list and tell me the first one you come to that [NAME] has.

Interviewer Instruction CODE ONE ONLY

F9 FOR HELP Showcard

TBC

Options

1	University Higher Degree (e.g. MSc, PhD)
2	First degree level qualification including foundation degrees, graduate membership of a professional Institute, PGCE
3	Diploma in higher education
4	Teaching qualification (excluding PGCE)
5	Nursing or other medical qualification not yet mentioned
6	A Level
7	Welsh Baccalaureate
8	International Baccalaureate
9	AS Level
10	Higher Grade/Advanced Higher (Scotland)
11	Certificate of sixth year studies
12	GCSE/O Level
13	CSE
14	Standard/Ordinary (O) Grade / Lower (Scotland)
15	Other school (inc. school leaving exam certificate or matriculation)
96	None of the above

Use

Ask QFHIGH

Modules

Module Proxy_w1. Proxy Questionnaire

Universe

If (IFirstQ = 2) //Not able to interview respondent face-to-face
And If (IProxy = 1)

Qualoc. UK or non-UK qualification

Source

BHPS

Text

Can I just check, did [NAME] gain this qualification in the UK?

Options

1	Yes
2	No

Use Ask QUALOC Modules

Module Proxy_w1. Proxy Questionnaire

Universe

If (IFirstQ = 2) //Not able to interview respondent face-to-face

```
And If (IProxy = 1)
And If (QFHIGH = 1|2|3|4|5|8|15) // Has a University First Degree, University Higher Degree, other higher academic qualification, IB, other school qualification
```

Qfvoc. Vocational qualifications

Interviewer Instruction CODE ALL THAT APPLY Showcard TBC

Options

•	
1	Youth training certificate
2	Key Skills
3	Basic skills
4	Entry level qualifications (Wales)
5	Modern apprenticeship/trade apprenticeship
6	RSA/OCR/Clerical and commercial qualifications (e.g. typing/shorthand/book-keeping/commerce)
7	City and Guilds Certificate
8	GNVQ/GSVQ
9	NVQ/SVQ - Level 1 - 2
10	NVQ/SVQ - Level 3 - 5
11	HNC/HND
12	ONC/OND
13	BTEC/BEC/TEC/EdExcel/LQL
14	SCOTVEC, SCOTEC or SCOTBEC
15	Other vocational, technical or professional qualification
96	None of the above

Use

Ask QFVOC

Modules

Module Proxy_w1. Proxy Questionnaire

Universe

If (IFirstQ = 2) // Not able to interview respondent face-to-face
And If (IProxy = 1)



Source SF12

Text In general, would you say [NAME] 's health is... Interviewer Instruction READ OUT CODE ONE ONLY

Options

1	Excellent
2	Very good
3	Good
4	Fair
5	or Poor?

Use

Ask SF1

Modules Module Proxy_w1. Proxy Questionnaire

Universe

If (IFirstQ = 2) // Not able to interview respondent face-to-face
And If (IProxy = 1)

Health. Long-standing illness or disability

Source

FRS (adapted) Text

Does [NAME] have any long-standing physical or mental impairment, illness or disability? By 'long-standing' I mean anything that has troubled [NAME] over a period of at least 12 months or that is likely to trouble [NAME] over a period of at least 12 months.

Interviewer Instruction F9 FOR HELP

Options

1	Yes
2	No

Use Ask HEALTH

Modules

Module Proxy_w1. Proxy Questionnaire

Universe

If (IFirstQ = 2) // Not able to interview respondent face-to-face
And If (IProxy = 1)



Source

BHPS

Text

Is there anyone living with [NAME] who is sick, disabled or elderly whom [NAME] looks after or gives special help to (for example, a sick, disabled or elderly relative/husband/wife/friend etc)?

Interviewer Instruction

F9 FOR HELP

Options

1	Yes
2	No

Use

Ask AIDHH

Modules

Module Proxy_w1. Proxy Questionnaire

Universe

If (IFirstQ = 2) // Not able to interview respondent face-to-face
And If (IProxy = 1)
And If (HHSIZE > = 2) // Household size greater than 1

Aidhua. Person cared for

Source BHPS

Text

Who does [NAME] look after?

Interviewer Instruction

ENTER PERSON NUMBER FROM HOUSEHOLD GRID

•	
1	[hhgrid.hhgrid.name where hhgrid.hhgrid.pno = 1]
2	[hhgrid.hhgrid.name where hhgrid.hhgrid.pno = 2]
3	[hhgrid.hhgrid.name where hhgrid.hhgrid.pno = 3]
4	[hhgrid.hhgrid.name where hhgrid.hhgrid.pno = 4]
5	[hhgrid.hhgrid.name where hhgrid.hhgrid.pno = 5]
6	[hhgrid.hhgrid.name where hhgrid.hhgrid.pno = 6]
7	[hhgrid.hhgrid.name where hhgrid.hhgrid.pno = 7]
8	[hhgrid.hhgrid.name where hhgrid.hhgrid.pno = 8]
9	[hhgrid.hhgrid.name where hhgrid.hhgrid.pno = 9]
10	[hhgrid.hhgrid.name where hhgrid.hhgrid.pno = 10]
11	[hhgrid.hhgrid.name where hhgrid.hhgrid.pno = 11]
12	[hhgrid.hhgrid.name where hhgrid.hhgrid.pno = 12]
13	[hhgrid.hhgrid.name where hhgrid.hhgrid.pno = 13]
14	[hhgrid.hhgrid.name where hhgrid.hhgrid.pno = 14]
15	[hhgrid.hhgrid.name where hhgrid.hhgrid.pno = 15]

Use Ask AIDHUA Modules Vodule Proxy_w1. Proxy Questionnaire Universe If (IFirstQ = 2) // Not able to interview respondent face-to-face And If (IProxy = 1) And If (HHSIZE > = 2) // Household size greater than 1 And If (AIDHH = 1) // Looks after someone sick, disabled or elderly

Jbhas. Did paid work last week

Source

BHPS

Text

Did [NAME] do any paid work last week - that is in the seven days ending last Sunday - either as an employee or self-employed? Interviewer Instruction

F9 FOR HELP

Options

1	Yes
2	No

Use Ask JBHAS

Modules

Module Proxy_w1. Proxy Questionnaire

Universe

If (IFirstQ = 2) // Not able to interview respondent face-to-face
And If (IProxy = 1)



Source

BHPS

Text

Even though [NAME] wasn't working did she/he have a job that she/he was away from last week? Interviewer Instruction F9 FOR HELP

Options

1	Yes
2	No
3	Waiting to take up job

Use

Ask JBOFF Modules Wodule Proxy_w1. Proxy Questionnaire Universe If (IFirstQ = 2) // Not able to interview respondent face-to-face And If (IProxy = 1) And If (JBHAS = 2) // Did not do any paid work last week



Source BHPS Text What was the main reason [[NAME]] was away from work last week? Interviewer Instruction F9 FOR HELP

1	Maternity leave
2	Other leave/holiday
3	Sick/injured
4	Attending training course
5	Laid off/on short time
6	On strike
7	Other personal/family reasons
97	Other reasons

Use

Ask JBOFFY

Modules Vodule Proxy_w1. Proxy Questionnaire

Universe

If (IFirstQ = 2) // Not able to interview respondent face-to-face And If (IProxy = 1) And If (JBHAS = 2) // Did not do any paid work last week And If (JBHAS = 2 & JBOFF = 1) // Did not do any paid work last week but has a job

Pjulk4wk. Looked for work in last 4 weeks

Source BHPS

Text

Text

Has [NAME] looked for any kind of paid work or government training scheme in the last four weeks?

Interviewer Instruction

F9 FOR HELP

Options

1	Yes
2	No

Use

Ask PJULK4WK

Modules

Module Proxy_w1. Proxy Questionnaire

Universe

If (IFirstQ = 2) // Not able to interview respondent face-to-face
And If (IProxy = 1)
And If (JBHAS = 2) // Did not do any paid work last week
And If (JBHAS = 2& JBOFF = 2) // Did not do any paid work last week and does not have a job

Jbterm1. Current job: permanent or temporary

Source

BHPS

Text

Leaving aside [NAME]'s own personal intentions and circumstances, is [NAME]'s job...

Interviewer Instruction

READ OUT F9 FOR HELP

Options

1	A permanent job
2	Or is there some way that it is not permanent?

Use

Ask JBTERM1 Modules Vodule Proxy_w1. Proxy Questionnaire Universe If (IFirstQ = 2) // Not able to interview respondent face-to-face And If (IProxy = 1) And If (JBHAS = 2) // Did not do any paid work last week

And If (JBHAS = 1 | JBOFF = 1) // Did paid work last week or no work last week but has a job

Source

BHPS Text In what way is the job not permanent, is it ... Interviewer Instruction READ OUT

Options

1	Seasonal work
2	Done under contract for a fixed period or a fixed task
3	Agency temping
4	Casual type of work
97	Or is there some other way that it is not permanent?

Use

Ask JBTERM2

Modules Module Proxy_w1. Proxy Questionnaire

Universe

If (IFirstO = 2) // Not able to interview respondent face-to-face And If (IProxy = 1) And If (JBHAS = 2) // Did not do any paid work last week And If (JBHAS = 1 | JBOFF = 1) // Did paid work last week or no work last week but has a job And If (JBTERM1 = 2) // Job is not permanent

Jbsic07. Industry (SIC07) of employer: current job

Source

BHPS Text

What does the firm/organisation [NAME] works for mainly make or do (at the place where she/he works)?

Interviewer Instruction

PROBE MANUFACTURING OR PROCESSING OR DISTRIBUTION ETC. AND MAIN GOODS PRODUCED, MATERIALS USED, WHOLESALE OR RETAIL ETC. IT SHOULD BE NOTED THAT INFORMATION ON INDUSTRY IS NECESSARY TO DISTINGUISH BETWEEN SOME OCCUPATIONS AT THE DETAILED LEVEL. DESCRIBE FULLY. F9 FOR HELP

Use

Ask JBSIC07

Modules

Module Proxy_w1. Proxy Questionnaire

Universe

If (IFirstQ = 2) // Not able to interview respondent face-to-face And If (IProxy = 1) And If (JBHAS = 2) // Did not do any paid work last week And If (JBHAS = 1 | JBOFF = 1) // Did paid work last week or no work last week but has a job

Jbsoc00. Occupation (SOC2000): current job

Source BHPS Text What was [NAME]'s (main) job last week? Interviewer Instruction IF MORE THAN ONE JOB, MAIN JOB IS THE JOB WITH MOST HOURS. IF EQUAL HOURS THEN MAIN JOB IS JOB THAT IS HIGHEST PAID. ENTER JOB TITLE F9 FOR HELP Use Ask JBSOC00 Modules Module Proxy_w1. Proxy Questionnaire Universe If (IFirstQ = 2) // Not able to interview respondent face-to-face And If (IProxy = 1) And If (JBHAS = 2) // Did not do any paid work last week And If (JBHAS = 1 | JBOFF = 1) // Did paid work last week or no work last week but has a job

Jbsoc00b. Duties of current main job

Source BHPS Text What does [NAME] mainly do in her/his job? Interviewer Instruction CHECK SPECIAL QUALIFICATIONS/TRAINING NEEDED TO DO THE JOB. DESCRIBE FULLY WORK DONE

Ask JBSOC00B

Modules Vodule Proxy_w1. Proxy Questionnaire

Universe If (IFirstQ = 2) // Not able to interview respondent face-to-face And If (IProxy = 1) And If (JBHAS = 2) // Did not do any paid work last week And If (JBHAS = 1 | JBOFF = 1) // Did paid work last week or no work last week but has a job

Jbsemp. Employed or self-employed: current job

Source

BHPS Text Is [NAME] an employee or self-employed? Interviewer Instruction F9 FOR HELP

Options

1 Employee 2 Self-employed

Use Ask JBSEMP

SK JESEMP

Modules Module Proxy_w1. Proxy Questionnaire

Universe

If (IFirstQ = 2) // Not able to interview respondent face-to-face And If (IProxy = 1) And If (JBHAS = 2) // Did not do any paid work last week And If (JBHAS = 1 | JBOFF = 1) // Did paid work last week or no work last week but has a job



DecimalsWidth02

Source BHPS

Text

And on what date did [NAME] start working in her/his present job? (If she/he has been promoted or changed grades, please give me the date of that change if it is known. Otherwise please give me the date when [NAME] started doing the job she/he is doing now for her/his present employer).

Interviewer Instruction ENTER DAY

Use

Ask JBBGD Modules Module Proxy_w1. *Proxy Questionnaire* Universe

If (*IFirstQ = 2*) // Not able to interview respondent face-to-face And If (*IProxy = 1*) And If (*JBHAS = 2*) // Did not do any paid work last week

And If (JBHAS = 1 | JBOFF = 1) // Did paid work last week or no work last week but has a job

Jbbgm. Month started current job

Source BHPS

Text

And on what date did [[NAME]] start working in her/his present job? (If she/he has been promoted or changed grades, please give me the date of that change if it is known. Otherwise please give me the date when [[NAME]] started doing the job she/he is doing now for her/his present employer).

Interviewer Instruction ENTER MONTH

Options

1	January
2	February
3	March
4	April
5	May
6	June
7	July
8	August
9	September
10	October
11	November
12	December

Use

Ask JBBGM

Modules

Module Proxy_w1. Proxy Questionnaire

Universe

If (IFirstQ = 2) // Not able to interview respondent face-to-face
And If (IProxy = 1)
And If (JBHAS = 2) // Did not do any paid work last week

And If (JBHAS = 1 | JBOFF = 1) // Did paid work last week or no work last week but has a job



Source

BHPS

Text

And on what date did [NAME] start working in her/his present job? (If she/he has been promoted or changed grades, please give me the date of that change if it is known. Otherwise please give me the date when [NAME] started doing the job she/he is doing now for her/his present employer). Interviewer Instruction

ENTER YEAR

Use

Ask JBBGY

Modules

Module Proxy_w1. *Proxy* Questionnaire **Universe**

If (IFirstQ = 2) // Not able to interview respondent face-to-face

And If (IProxy = 1)

And If (JBHAS = 2) // Did not do any paid work last week

And If (JBHAS = 1 | JBOFF = 1) // Did paid work last week or no work last week but has a job



Source

BHPS

Text

Does [NAME] have any managerial duties or does [NAME] supervise any other employees?

Interviewer Instruction

F9 FOR HELP

1	Manager
2	Foreman/supervisor
3	NOT manager or supervisor

Ask JBMNGR Modules Module Proxy_w1. Proxy Questionnaire Universe If (IFirstQ = 2) // Not able to interview respondent face-to-face And If (IProxy = 1)And If (JBHAS = 2) // Did not do any paid work last week And If (JBHAS = 1 | JBOFF = 1) // Did paid work last week or no work last week but has a job And If ((JBHAS = 1/JBOFF = 1) & JBSEMP = 1) // Did paid work last week or no work last week but has a job and is an employee Jbhrs. No. of hours normally worked per week Decimals Width 0 2 Source BHPS Text Thinking about [NAME]'s (main) job, how many hours, excluding overtime and meal breaks, is [he/she] expected to work in a normal week? Interviewer Instruction IF NO NORMAL HOURS ASK FOR AVERAGE HOURS IF NOT APPLICABLE CODE 97 F9 FOR HELP Use Ask JBHRS Modules Module Proxy_w1. Proxy Questionnaire Universe If (IFirstQ = 2) // Not able to interview respondent face-to-face And If (IProxy = 1)And If (JBHAS = 2) // Did not do any paid work last week

And If (JBHAS = 1 | JBOFF = 1) // Did paid work last week or no work last week but has a job And If ((JBHAS = 1 | JBOFF = 1) & JBSEMP = 1) // Did paid work last week or no work last week but has a job and is an employee

Source BHPS

-

Text

Would you say that [NAME]'s current job is part-time or full-time?

Options

1	Part-time
2	Full-time

Use

Ask PJBPTFT

Modules

Module Proxy_w1. Proxy Questionnaire

Universe

If (IFirstQ = 2) // Not able to interview respondent face-to-face
And If (IProxy = 1)
And If (JBHAS = 2) // Did not do any paid work last week
And If (JBHAS = 1 | JBOFF = 1) // Did paid work last week or no work last week but has a job
And If ((JBHAS = 1 | JBOFF = 1) & JBSEMP = 1) // Did paid work last week or no work last week or no work last week but has a job and is an employee
And If ((JBHAS = 1 | JBOFF = 1) & JBSEMP = 1 & JBHRS = DK) // Did paid work last week or no work last week but has a job and is an employee

```
Jbpl. Work location
```

employee and job hours not known

Source BHPS Text Does [NAME] work mainly... Interviewer Instruction READ OUT CODE ONE ONLY F9 FOR HELP

Options

1	At home
2	At her/his employer's premises
3	Driving or travelling around
4	Or at one or more other places?
97	SPONTANEOUS Other

Use

Ask JBPL

Modules

Module Proxy_w1. Proxy Questionnaire

Universe

If (IFirstQ = 2) // Not able to interview respondent face-to-face
And If (IProxy = 1)
And If (JBHAS = 2) // Did not do any paid work last week
And If (JBHAS = 1 | JBOFF = 1) // Did paid work last week or no work last week but has a job
And If ((JBHAS = 1 | JBOFF = 1) & JBSEMP = 1) // Did paid work last week or no work last week but has a job and is an employee

JSboss. Hires employees

Source

BHPS Text Does [NAME] have any employees? Interviewer Instruction F9 FOR HELP

Options

1	Yes
2	No

Use

```
Ask JSBOSS
```

Modules Module Proxy_w1. Proxy Questionnaire

Universe

If (*IFirstQ* = 2) // Not able to interview respondent face-to-face And If (*IProxy* = 1) And If (*JBHAS* = 2) // Did not do any paid work last week And If (*JBHAS* = 1 | *JBOFF* = 1) // Did paid work last week or no work last week but has a job And If (*JBHAS* = 1 | *JBOFF* = 1) & *JBSEMP* = 2) // Did paid work last week or no work last week but has a job and is self-employed



Source

BHPS

Text

How many people does [NAME] employ?

Options

1	1 - 2
2	3 - 9
3	10 - 24
4	25 - 49
5	50 - 99
6	100 - 199
7	200 - 499
8	500 - 999
9	1000 or more
10	Dont know but fewer than 25
11	Dont know but 25 or more

Use Ask JSSIZE Modules Vodule Proxy_w1. Proxy Questionnaire Universe If (IFirstQ = 2) // Not able to interview respondent face-to-face

```
And If (IProxy = 1)
And If (JBHAS = 2) // Did not do any paid work last week
And If (JBHAS = 1 | JBOFF = 1) // Did paid work last week or no work last week but has a job
And If ((JBHAS = 1 | JBOFF = 1) & JBSEMP = 2) // Did paid work last week or no work last week but has a job and is self-employed
And If ((JBHAS = 1 | JBOFF = 1) & JBSEMP = 2 & JSBOSS = 1) // Did paid work last week or no work last week but has a job and is
self-employed and hires employees
```

Jstypeb. S/emp: nature of employment

Source

BHPS

Text

Which of these best describes [NAME]'s employment situation...

Interviewer Instruction

READ OUT F9 FOR HELP

Options

1	Running a business or a professional practice
2	Partner in a business or a professional practice
3	Working for themselves
4	A sub-contractor
5	Doing freelance work
6	Or self-employed in some other way?

Use

Ask JSTYPEB Modules Module Proxy_w1. *Proxy Questionnaire* Universe

If (IFirstQ = 2) // Not able to interview respondent face-to-face
And If (IProxy = 1)
And If (JBHAS = 2) // Did not do any paid work last week
And If (JBHAS = 1 | JBOFF = 1) // Did paid work last week or no work last week but has a job
And If ((JBHAS = 1 | JBOFF = 1) & JBSEMP = 2) // Did paid work last week or no work last week but has a job and is self-employed

Jshrs. S/emp: hours normally worked per week

Decimals	Width
0	2
•	
Source BHPS	
Text	
How ma	ny hours
Intervie	
IF NO US	SUAL GI

Use

Ask JSHRS Modules

Module Proxy_w1. Proxy Questionnaire

Universe

If (IFirstQ = 2) // Not able to interview respondent face-to-face And If (IProxy = 1) And If (JBHAS = 2) // Did not do any paid work last week And If (JBHAS = 1 | JBOFF = 1) // Did paid work last week or no work last week but has a job And If ((JBHAS = 1 | JBOFF = 1) & JBSEMP = 2) // Did paid work last week or no work last week but has a job and is self-employed

Pjsptft. S/emp: part-time or full-time

Source

BHPS

Text

Would you say that [NAME]'s current job is part-time or full-time?

Options

1 Part-time

```
2 Full-time
```

Use Ask PJSPTFT Modules Vodule Proxy_w1. Proxy Questionnaire Universe If (IFirstQ = 2) // Not able to interview respondent face-to-face And If (IProxy = 1) And If (JBHAS = 2) // Did not do any paid work last week

And If (JBHAS = 2) " Did not do any paid work last week or no work last week but has a job And If (JBHAS = 1|JBOFF = 1) "/ Did paid work last week or no work last week but has a job And If ((JBHAS = 1|JBOFF = 1) & JBSEMP = 2) "/ Did paid work last week or no work last week but has a job and is self-employed And If ((JBHAS = 1|JBOFF = 1) & JBSEMP = 2 & JSHRS = DK) "/ Did paid work last week or no work last week but has a job and is self-employed and work hours not known

JSPI. S/emp: work location

Source

Text Where does [NAME] mainly work? Is it... Interviewer Instruction READ OUT F9 FOR HELP

Options

1	At home
2	From their own home
3	From separate business premises
4	From a van or stall
5	From client's or customer's premises
97	Or from some other place?

Use

Ask JSPL

Modules Module Proxy_w1. Proxy Questionnaire

Universe

If (IFirstQ = 2) // Not able to interview respondent face-to-face
And If (IProxy = 1)

And If (JBHAS = 2) // Did not do any paid work last week

And If (JBHAS = 1 | JBOFF = 1) // Did paid work last week or no work last week but has a job

And If ((JBHAS = 1 | JBOFF = 1) & JBSEMP = 2) // Did paid work last week or no work last week but has a job and is self-employed

Prearn. Total earnings

Source

BHPS

Text

Would you please look at this card and give me the number for the group in which you would place [NAME]'s total earnings from this job before tax and other deductions?

Interviewer Instruction

CODE WHETHER ANSWER GIVEN AS WEEKLY OR ANNUAL THEN CODE AMOUNT AT NEXT QUESTION

Showcard

TBC

Options

1	Answer in weekly amount
2	Answer in annual amount

Use Ask PREARN

Modules

Module Proxy_w1. Proxy Questionnaire

Universe

If (IFirstQ = 2) // Not able to interview respondent face-to-face And If (IProxy = 1) And If (JBHAS = 2) // Did not do any paid work last week And If (JBHAS = 1 | JBOFF = 1) // Did paid work last week or no work last week but has a job

Source BHPS

Interviewer Instruction CODE WEEKLY INCOME BEFORE TAX

Options

0	NO INCOME AT ALL
1	LESS THAN 25
2	25 - 39
3	40 - 59
4	60 - 79
5	80 - 99
6	100 - 124
7	125 - 149
8	150 - 179
9	180 - 209
10	210 - 259
11	260 - 299
12	300 - 379
13	380 - 479
14	480 OR MORE

Use

Ask PREARNW

Modules

Module Proxy_w1. Proxy Questionnaire

Universe

If (IFirstQ = 2) // Not able to interview respondent face-to-face And If (IProxy = 1) And If (JBHAS = 2) // Did not do any paid work last week And If (JBHAS = 1 | JBOFF = 1) // Did paid work last week or no work last week but has a job And If ((JBHAS = 1 | JBOFF = 1) & PREARN = 1) // Did paid work last week or no work last week but has a job and earnings reported weekly

Source

BHPS

Interviewer Instruction CODE ANNUAL INCOME BEFORE TAX

Options

0	NO INCOME AT ALL
1	LESS THAN 1299
2	1300 - 2099
3	2100 - 3099
4	3100 - 4199
5	4200 - 5199
6	5200 - 6499
7	6500 - 7799
8	7800 - 9299
9	9300 - 10999
10	11000 - 13499
11	13500 - 15999
12	16000 - 19999
13	20000 - 24999
14	25000 OR MORE

Use

Ask PREARNA Modules

Module Proxy_w1. Proxy Questionnaire

Universe

If (IFirstQ = 2) // Not able to interview respondent face-to-face And If (IProxy = 1) And If (JBHAS = 2) // Did not do any paid work last week And If (JBHAS = 1 | JBOFF = 1) // Did paid work last week or no work last week but has a job And If (JBHAS = 1 | JBOFF = 1) & PREARN = 2) // Did paid work last week or no work last week but has a job and earnings reported annually

Pbnft. Income types received

Source

BHPS

Scripting Notes Code 96 is exclusive

Text

We have found that in order to help our research we need to ask a couple of general questions about the income that [NAME] receives. I would like to remind you that anything you tell me is completely confidential.

Please look at this card and tell me which if any of the types of income listed [NAME] currently receives?

Interviewer Instruction

CODE ALL THAT APPLY

Showcard

TBC

1	NI Retirement/State Retirement (old age) Pension
2	Pension from previous employer(s)
3	Disability Living Allowance
4	Job Seekers Allowance (Unemployment) and/or Income Support
5	Employment and Support Allowance
6	Child Benefit
7	Working Tax Credit (formerly Working Family Tax Credit and Disabled Person's Tax Credit)
8	Housing Benefit/Rent Rebate
9	Incapacity Benefit (Replaces Invalidity and NI Sickness Benefit)
10	Any other state benefit
11	Child Tax Credit
12	Pension Credit
96	None of these

Drive. Driving licence

Source

UKHLS

Text

Does [NAME] have a driving licence?

Options

1	Yes
2	No

Use Ask DRIVE

ASK DRIVE

Modules

Module Proxy_w1. Proxy Questionnaire

Universe

If (IFirstQ = 2) // Not able to interview respondent face-to-face
And If (IProxy = 1)

Caruse. Has use of a car or van

Source

BHPS

Text

Does [NAME] normally have access to a car or van that she/he can use whenever she/he wants to?

Options

1	Yes
2	No

Use Ask CARUSE

Modules

Modules Wodule Proxy_w1. Proxy Questionnaire Universe If (IFirstQ = 2) // Not able to interview respondent face-to-face And If (IProxy = 1) And If (DRIVE = 1) // Has a driving licence

Mobuse. Has a mobile phone

Source

BHPS

Text Does [NAME] personally have a mobile phone?

Options

1	Yes
2	No

Use Ask MOBUSE

Modules

Module Proxy_w1. Proxy Questionnaire

Universe

If (IFirstQ = 2) // Not able to interview respondent face-to-face
And If (IProxy = 1)

Netuse. Regularly uses internet

Source UKHLS

Text

Does [NAME] regularly use the internet?

Options

1	Yes
2	No

Use

Ask NETUSE

Modules Module Proxy_w1. Proxy Questionnaire

Universe

If (IFirstQ = 2) // Not able to interview respondent face-to-face
And If (IProxy = 1)

Prfitb. Total personal income

Source

BHPS

Text

Would you please look at this card and give me the number for the group in which you would place [NAME] 's total personal income from all sources before tax and other deductions?

Interviewer Instruction

CODE WHETHER ANSWER GIVEN AS WEEKLY OR ANNUAL THEN CODE AMOUNT AT NEXT QUESTION

Showcard

TBC

Options

1	Answer in weekly amount
2	Answer in annual amount

Use

Ask PRFITB

Modules

Module Proxy_w1. Proxy Questionnaire

Universe

If (IFirstQ = 2) // Not able to interview respondent face-to-face
And If (IProxy = 1)



Source

BHPS

Interviewer Instruction CODE WEEKLY TOTAL PERSONAL INCOME BEFORE TAX

Options

-	
0	NO INCOME AT ALL
1	LESS THAN 25
2	25 - 39
3	40 - 59
4	60 - 79
5	80 - 99
6	100 - 124
7	125 - 149
8	150 - 179
9	180 - 209
10	210 - 259
11	260 - 299
12	300 - 379
13	380 - 479
14	480 OR MORE

Use Ask PRFITBW Modules

Module Proxy_w1. Proxy Questionnaire

Universe If (IFirstQ = 2) //Not able to interview respondent face-to-face And If (IProxy = 1) And If (PRFITB = 1) //Personal income reported weekly

Prfitba. Total personal income annually

Source

BHPS

Interviewer Instruction CODE ANNUAL TOTAL PERSONAL INCOME BEFORE TAX

Options

0	NO INCOME AT ALL
1	LESS THAN 1299
2	1300 - 2099
3	2100 - 3099
4	3100 - 4199
5	4200 - 5199
6	5200 - 6499
7	6500 - 7799
8	7800 - 9299
9	9300 - 10999
10	11000 - 13499
11	13500 - 15999
12	16000 - 19999
13	20000 - 24999
14	25000 OR MORE

Use

Ask PRFITBA

Modules

Module Proxy_w1. Proxy Questionnaire

Universe


If (IFirstQ = 2) //Not able to interview respondent face-to-face
And If (IProxy = 1)
And If (PRFITB = 2) //Personal income reported annually

Youth Self-Completion (10-15 yrs)

	VOUROUEST	
	question	naire
	Self-completion questionnaire (10 - 15	yrs)
•		•
	Point.No Address HH.No P.No	ChkL
	First name Int No	F/Area
	Understanding Society	ESW
		P2822 W1 10-15s

۲

21/11/08 16:06:52



COMPLETING THE QUESTIONNAIRE

The questions inside cover a wide range of subjects, but each one can be answered simply by ticking the box next to the answer, as in the example below. Next to some of the boxes are arrows and instructions. They show or tell you which question to answer next. If there are no special instructions, just answer the next question.

۲

Example Question

 (\bullet)

Q16 Did you have breakfast today?



When you have finished answering the questionnaire, please seal it in the envelope and hand it back to the interviewer. If you have any questions or need help, please ask the interviewer. Thank you again for your help.

۲

۲

1 Please write your date of birth.	
Day Month Year	
YPDOBD YPDOBM YPDOBY	
2 Please tick whether you are male or female.	
rease der whether you are male of female.	
Male Female YPSEX	
Bo you ever use a computer at home? This includes computers for playing games but not games consoles.	
YPCOMP	
Yes 🔶 4	
No 🚽 🤧 9	
Don't have a computer at home 🦳 🄶 9	
4 How often do you use a computer at home for doing schoolwork or course work?	
YPPCHW Every day	
At least once a week	
At least once a month	
Less often than once a month	
Never	

۲

	How many hours o	lo you spend using the com	anutor at		
5		james on a normal school o			
	YPCPGS	None			
		Less than an hour			
		1-3 hours			
		4-6 hours			
		7 or more hours			
6		use the computer at home cluding for playing games?	for connecting	3	
	YPCINTNT	Every day			
		At least once a week			۲
		At least once a month			
	Les	ss often than once a month			
		Never			
7	Do you belong to a	a social web-site such as B	ebo,		
	Facebook or MySp				
	YPSOCWE	Yes	\rightarrow	8	
		No	$ \rightarrow $		
DR1_SelfCompletion_	_Youth_A5_V9.indd 5	<u>(</u>		21/11/08 16:06:52	2

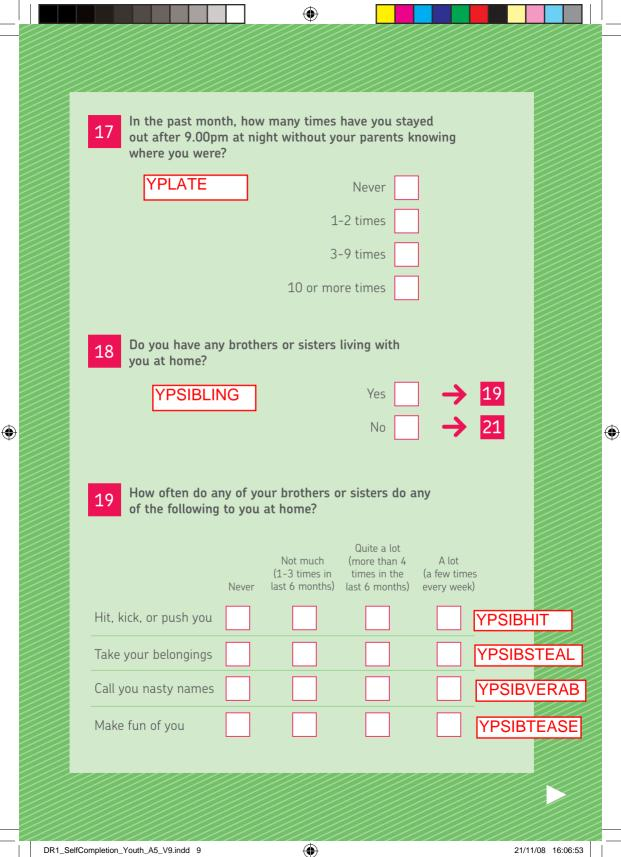
8 with fri normal	iends through a l school day?	u spend chatting or social web-site like			
19Y]	NETCHT	Non			
		Less than an hou			
		1-3 hour 4-6 hour			
		4-6 hour 7 or more hour			
			5		
		in your house have a Box, Wii or somethin		ole	
YI	PCONSOL				
		Ye	s 🔲 🗕	10	
		Ye:		10 11	
How m	anv hours do vo	Na		10 11	
				10 11	
games		No ou spend playing gan	nes on a	10	
games	console on a no	No ou spend playing gan ormal school day?	nes on a	10	
games	console on a no	Non Non	e	10	
games	console on a no	Non Du spend playing gan Dormal school day? Non Less than an hou	nes on a e s	10	

۲

	11 How many hours do you spend watching TV, including video and DVDs, on a normal school day?	
	YPTVVIDHRS None Less than an hour Image: Comparison of the second secon	
	1-3 hours	
	7 or more hours	
۲	12 Do you have your own personal mobile phone? YPMOBU Yes No	۲
	13 How many close friends do you have - friends you could talk to if you were in some kind of trouble?	
	YPNPAL Write in number	

ne next few questions	s are about you and	l your fam	ily.
	ow many times have yo lether with the rest of y		
YPEATLIVU	Non	e	
	1-2 time	S	
	3-5 time	S	
	6-7 time	S	
.5 Do you feel supporte who live with you?	ed by your family, that	is the people	е
	upported by my family i st or all of the things I d		
	l supported by my famil n some of the things I d		
	do not feel supported b / family in the things I d		
.6 and you wanted to t to first within your f	set or worried about so alk about it. Who woul amily? Please tick one	d you turn	
YPUPSET	Mum or stepmur	n	
	Dad or stepda		
	r (or step-brother/sister		
Anothe	er relative living with yo	u	
Another re	lative not living with yo	u	

۲



How often do you do any of the following to your brothers or sisters at home?

۲

	Never	Not much (1-3 times in last 6 months)	Quite a lot (more than 4 times in the last 6 months)	A lot (a few times every week)		
lit, kick, or push them					YPHITSIB	
ake their belongings					YPSTEALSIB]
Call them nasty names					YPVERABSIB]
lake fun of them					YPTEASESIB]

The next few questions are about your relationship with your parents even if either of them live in a different household to you.

21

۲

Most children have occasional quarrels with their parents. How often do you quarrel with your mother?

YPARGM	
	Most days
	More than once a week
	Less than once a week
	Hardly ever
	Don't have a mother

۲

22 How often do yo	ou quarrel with your father?		
YPARGF	Most days		
	More than once a week		
	Less than once a week		
	Hardly ever		
	Don't have a father		
23 How often do yo that matter to y	ou talk to your mother, about ou?	things	
YPTLKM	Most days		
	More than once a week		
	Less than once a week		
	Hardly ever		
	Don't have a mother		
24 How often do yo that matter to y	ou talk to your father, about t ou?	nings	
YPTLKF	Most days		
	More than once a week		
	Less than once a week		
	Hardly ever		
	Don't have a father		

()

Now for some questions about how you see yourself as a person. For each item, please tick the box for Not True, Somewhat True or Certainly True. It would help us if you answered all items as best you can even if you aren't absolutely certain. Please give your answers on the basis of how things have been for you over the last six months.

()



۲

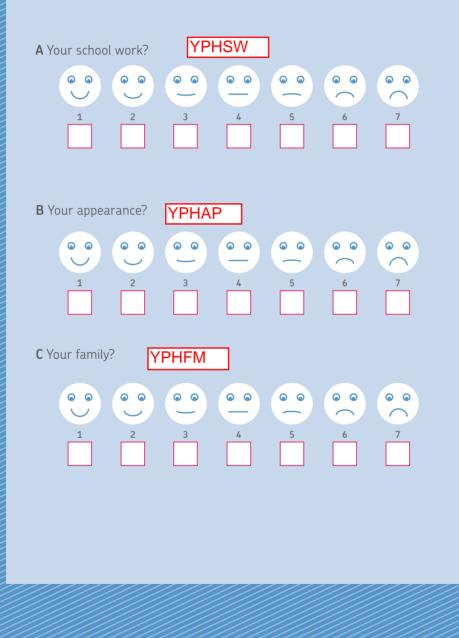
21/11/08 16:06:53



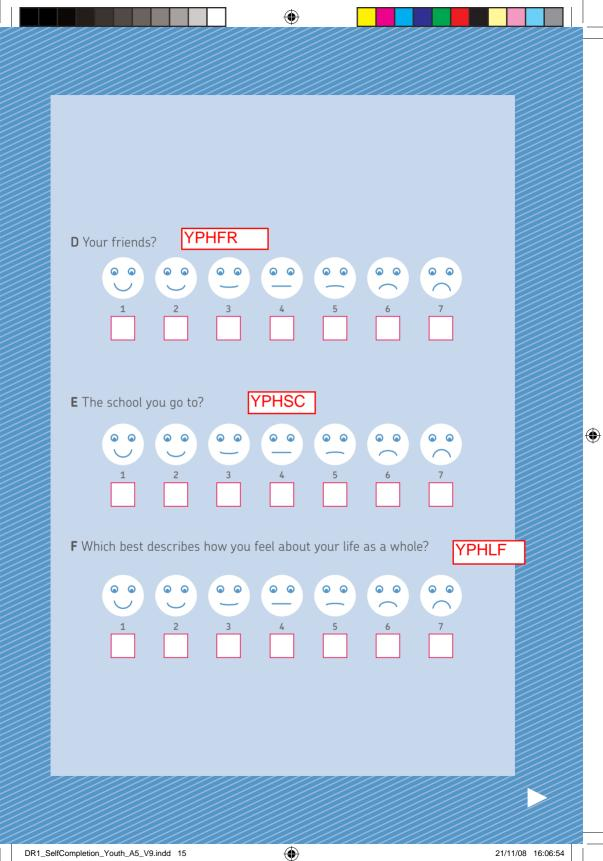
 (\bullet)

The next few questions are about how you feel about different aspects of your life. The faces express various types of feelings. Below each face is a number where '1' is completely happy and '7' is not at all happy. Please tick the box which comes closest to expressing how you feel about each of the following things....

۲



۲



///////			•				
			about school a	nd what	you		
Wa	ant to happe						
2			u think it is for yo ard Grades (if you				
	YPACVW	VELL	Very import	tant]		
			Import	tant			
			Not very import	tant			
			Not at all import	tant			
	At the men				× 1 /		
2			g people can leave like to do when y				
	YPLVSC2	DO	Get a full time	job		0	
			Study full t	ime	\rightarrow		
			Get a job and st	udy	\rightarrow		
			Do something e	else	\rightarrow		
			Don't kr	now	\rightarrow		
	Mould up	. Illia ka wa v	un ta da ƙunthan ƙ				
			on to do further f sity after you finis				
	YP2UN	11]	Mara -	l		
			-	Yes]		
				No]		
			Don't kr	now			

۲

30 My	parents are interes	ted in how I do at s	chool.	
YPI	PARSCH	ays or nearly always		
		Sometimes		
		Hardly ever		
		Never		
		Not sure		
31 My	parents come to sc	hool parent evening	IS.	
YPI	PAREVE	ays or nearly always		
		Sometimes		
		Hardly ever		
		Never		
		Not sure		
32 miss		have you ever playe permission, even if on?		
	YPTRUANT	Yes		
		No		

How often do other pupils at your school m or cause trouble in your classes?	_	POTRMISB	
	Ľ	POTRIVIISE	
In most or all of your classes			
Less often but in more than half of your classes			
In about half your classes			
Now and then			
This is not a problem at all			
And how often would you say you yourself			
34 And now often would you say you yourself misbehave or cause trouble in your class?		YPMISBSCH	
In most or all of your classes			
Less often but in more than half of your classes			
In about half your classes			
Now and then			
Never			
Now some questions about bullying at sch	ool.		
How often do you get physically bullied at s	choo		
35 for example getting pushed around, hit or threatened, or having belongings stolen?		YPFRPBULL	
Never			
Not much (1-3 times in last 6 months)			
Quite a lot (more than 4 times in last 6 months)			
A lot (a few times every week)			

36	How often do you get bullied in other ways at s such as getting called names, getting left out o or having nasty stories spread about you on pu	f games,
	YPFROBULLI	rpose:
	Never	
	Not much (1-3 times in last 6 months)	
Qı	ite a lot (more than 4 times in last 6 months)	
	A lot (a few times every week)	
37	Do you physically bully other children at school	
	hitting or pushing them around, threatening or stealing their things?	
	YPFRPBULLY	ר 🖉
	Not much (1-3 times in last 6 months)	
ul	ite a lot (more than 4 times in last 6 months)	
	A lot (a few times every week)	
20	Do you physically bully other children in other v	vays at
38	school such as calling them names, leaving the of games or spreading nasty stories about ther	
	purpose?	
	YPFROBULLY Never	
	Not much (1-3 times in last 6 months)	
Qı	ite a lot (more than 4 times in last 6 months)	
	A lot (a few times every week)	

Here are a rew	questions about health and	l nutrition.
39 you eat of	y portions of fresh fruit or vegeta n a typical day? One portion is on one serving of a vegetable or sa	ie piece
YPFRUTP	PD 5 or more portions	
	3 – 4 portions	
	1 – 2 portions	
	None	
40 food such take-away	many days in a usual week do you as McDonalds, Burger King, KFC ys like that?	
YPFFDWK	Every day, or nearly every day	
	About once a week	
	Every now and then	
	Never or hardly ever	
41 crisps or	ny days in a usual week do you ea sweets or have fizzy drinks such emonade?	
	Every day, or nearly every day	
YPJFD	About once a week	
	Every now and then	
	Never or hardly ever	

	42 How many days in a usual week do you pl do aerobics or do some other keep fit activ	
	YPPSPRT Every day	у 📃
	5-6 days	s
	3-4 days	s
	1-2 days	
	Less often than once a week	
	Never or hardly ever	:г
	43 What is the main way you usually travel to	:o school?
•	YPTRVL2SCH	
۲	Walk all the way	у 📃
	Ride a bike	
	By bus or tube	
	By car	
	By trair	
	Some other way/combination	
	44 Do you ever smoke cigarettes at all?	
	YPEVRSMO Yes	s 🔁 🔶 45
	Nc	s ↓ 45 ○ ↓ 46

	Please read the state	ements below and t t that describes you		
		IOFRQ ked only once or twi	ce	
	l used to	smoke but I don't no	w	
		ke, but not every wee		
	ally smoke between one ar usually smoke more thar			
	_	5		
46	Have you ever had a That is a whole drinl			
	YPEVRALC]	es 🗌	
47	Do you have any frie	nds who drink alcoł	nol regularly,	
	that is at least once	-		
	TFFRALCO	—	es	
		Ņ	10	
48	And would you say the least once a week?	nat you drink regula	rly, that is at	
	YPREGALCO	Ye	es	

49 How many times in an alcoholic drink?	n the last four weeks hav	e you had	
YPDKLM	Most days		
	Once or twice a week		
	2 or 3 times		
	Once only		
	Never		
Please tick one answe	er on the list for each	of the	
following questions			
50 What is your religi "No religion".	ion? If you have no religi	on tick	
YPRELIGGB	No religion		
	urch of England/Anglican		
For Northern Ireland:			
	7		
For Northern Ireland:	Roman Catholic		
For Northern Ireland:	Roman Catholic Church of Scotland		
For Northern Ireland:	Roman Catholic Church of Scotland Other Christian		
For Northern Ireland:	Roman Catholic Church of Scotland Other Christian Muslim/Islam		
For Northern Ireland:	Roman Catholic Church of Scotland Other Christian Muslim/Islam Hindu		
For Northern Ireland:	Roman Catholic Church of Scotland Other Christian Muslim/Islam Hindu Jewish		

And which of the following groups do you think you belong to? Please choose one section and tick the box that applies to you.

YPRACE	White	
	British	
	English	
	Scottish	
	Welsh	
	Northern Irish	
	Irish	
	Gypsy or Irish Traveller	
A	Any other White Background	
	Mixed	
	White and Black Caribbean	
	White and Black African	
	White and Asian	
ļ	Any other mixed background	
	Asian or Asian British	
	Indian	
	Pakistani	

	Bangladeshi			
	Chinese			
Any	other Asian background			
Black / African / Ca	ribbean / Black British			
	Caribbean			
	African			
Any	other Black background			
	Other			
	Arab			
	Any other ethnic group			
The final two question	ns are about what vo	u wan	t	
to do in the future.			-	
52 At what age would	l you like to leave home?			
YPLVHM	Please write in age:]	
				
53 What job would yo or finish full-time	ou like to do once you lea education?	ve scho	ol	
			YPSOC	
			YPSOCO	0
			YPSOC1	0

Thank you for your help

۲

Please place the questionnaire in the envelope and hand it back to your interviewer

Or please return to the address below:

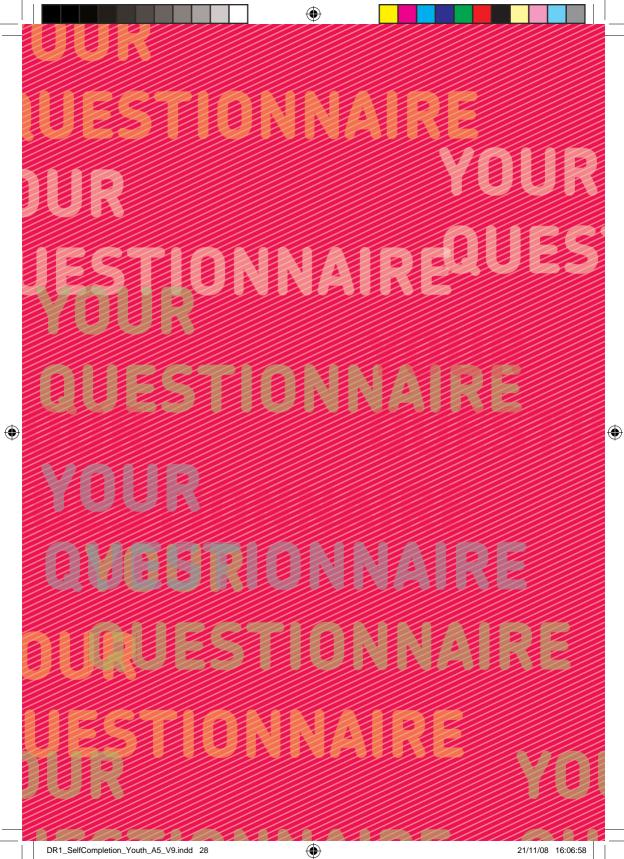
National Centre for Social Research Unit B2, Admiralty Park, Station Road, Holton Heath, Poole, BH16 6HX

۲

 (\bullet)

()





Adult Self-Completion



ADULT SELF-COMPLETION QUESTIONNAIRE (AGED 16+)

۲

Point.No	Address	HH.No	P.No	ChkL
First name		Int No		F/Area
	_			

۲

Completing the questionnaire

Please answer questions by ticking the box next to the answer, as in the example below. Some questions have instructions that show which question to answer next. If there are no instructions, just answer the next question. Please tick only one box for each question.

۲



Returning the questionnaire

If the interviewer is still in your home when you have completed the questionnaire, please hand it back to them. If not, please return the completed questionnaire in the pre-paid envelope as soon as you possibly can.

Now please go to Q1 and start filling in your answers

۲

Q1 Please write in your date of birth: 1 9 Month Day Year SCDOBD SCDOBM SCDOBY4 Q2 Are you male or female? Male SCSEX Female The first questions are about how you have been feeling recently. Have you recently... Q3 ...been able to concentrate on Better than usual whatever you're doing? Same as usual GHQA Less than usual Much less than usual Q4 ...lost much sleep over worry? Not at all GHQB No more than usual Rather more than usual Much more than usual Q5 ...felt that you were playing More so than usual a useful part in things? Same as usual GHQC Less so than usual Much less than usual

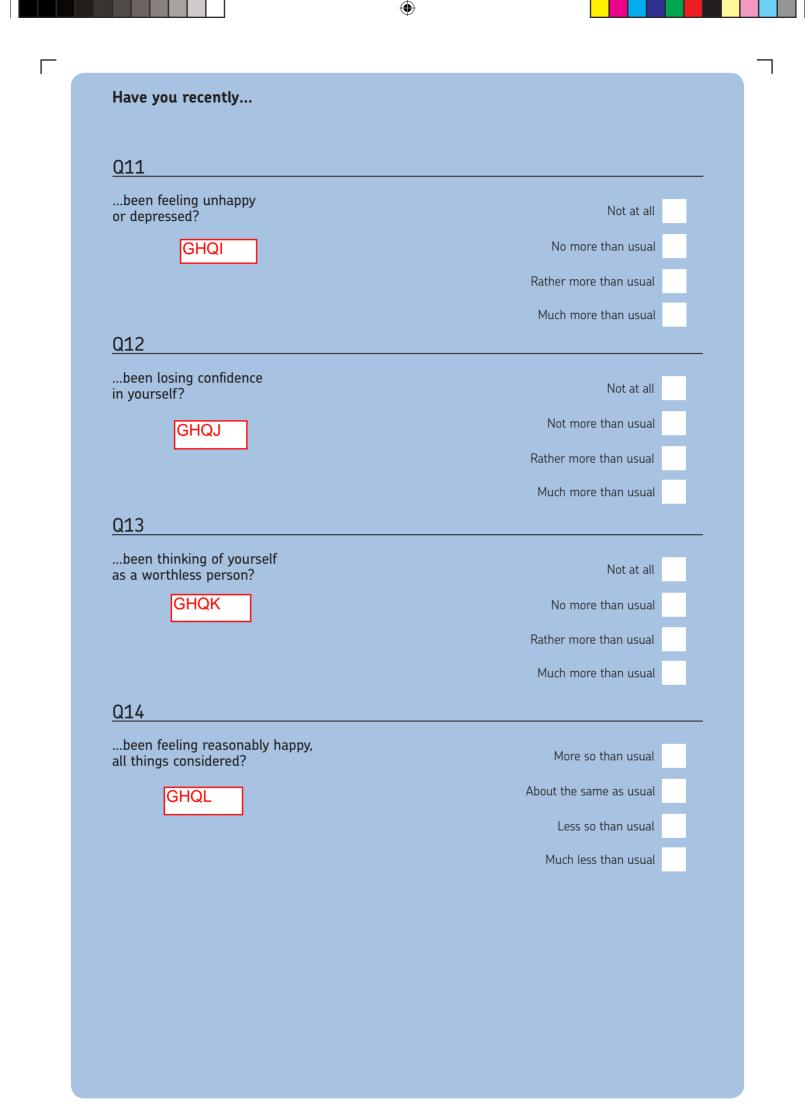
۲

۲

۲

Have you recently	
<u>Q6</u>	
felt capable of making decisions about things?	More so than usual
GHQD	Same as usual
	Less so than usual
	Much less capable
<u>Q7</u>	
felt constantly under strain?	Not at all
GHQE	No more than usual
	Rather more than usual
	Much more than usual
<u>Q8</u>	
felt you couldn't overcome your difficulties?	Not at all
GHQF	No more than usual
	Rather more than usual
	Much more than usual
<u>Q</u> 9	
been able to enjoy your normal day-to-day activities?	More so than usual
GHQG	Same as usual
	Less so than usual
	Much less than usual
Q10	
been able to face up to problems?	More so than usual
GHQH	Same as usual
	Less able than usual
	Much less able

۲

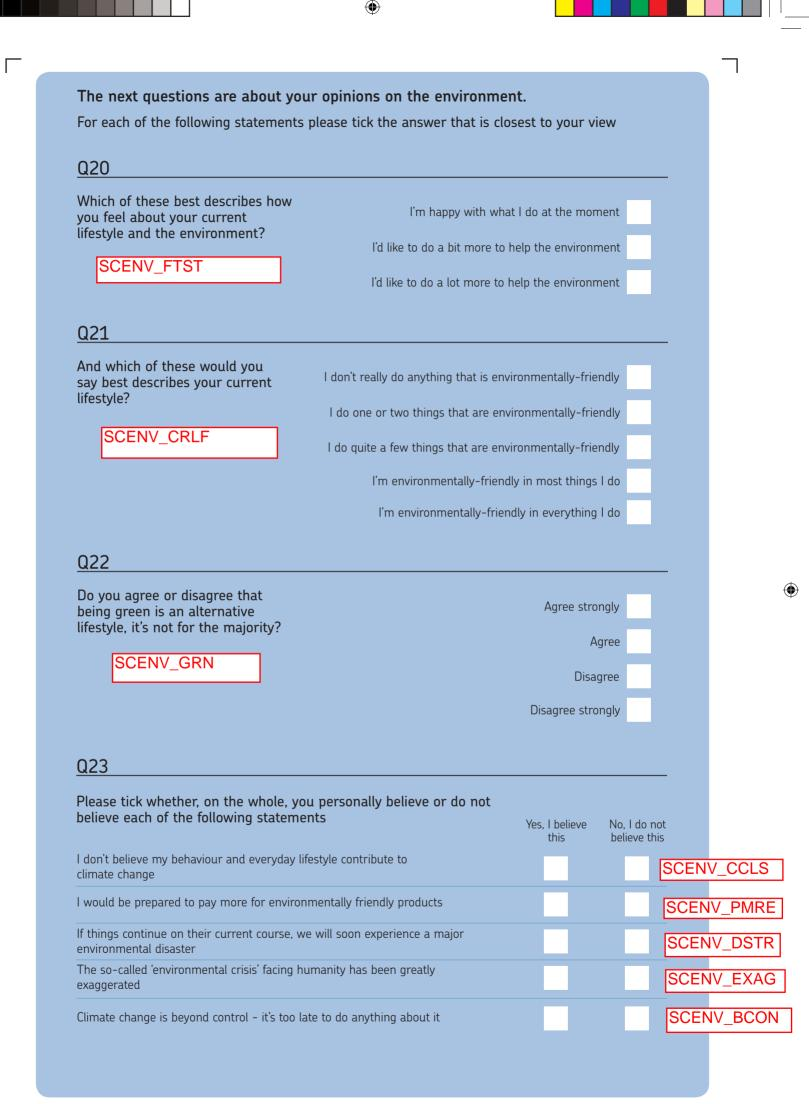


The following questions relate to your usual sleep habits during the last month. Please indicate the most accurate reply for the majority of days and nights in the past month.

۲

past month.		.,		···· ··· ··· ··· ··		
<u>Q15</u>						
How many hours of actu did you usually get at ni the last month? This may be different than th number of hours you spent in	ght during e actual	SC	Hours Hours of s	Minutes Sleep per night SCHRS	_SLPM	
<u>Q16</u>						
During the past month ,	how often have you	u had trouble sl	eeping because y	ou		
	Not during past mor		Once or Three twice a week times	or more More thar a week most nig		
cannot get to sleep within 3	30 minutes?				SCTS	LP_30M
wake up in the middle of th or early in the morning?	ne night				SCTS	LP_WAK
cough or snore loudly?					SCTS	LP_CGH
<u>Q17</u>						
During the past month, often have you taken me (prescribed or "over the to help you sleep?	edicine		Not during the Less than	e past month once a week		(
	SCMED_SLP		Once or	twice a week		
			Three or more	times a week		
<u>Q18</u>						
During the past month, have you had trouble sta awake while driving, eat	aying		Not during the	e past month		
or engaging in social act	ivity?		Less than	once a week		
	SCTSTA_AWK		Once or	twice a week		
			Three or more	times a week		
Q19						
During the past month, how would you rate you	r			Very good		
sleep quality overall?	SCSLP_QUAL			Fairly good		
				Fairly bad		
				Very bad		
						51

۲

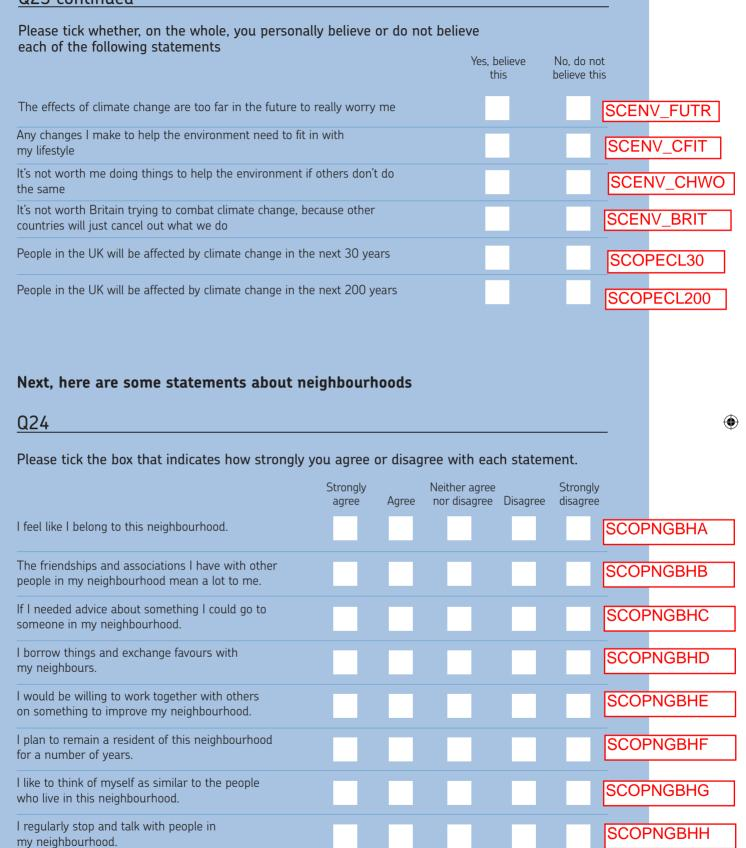


()

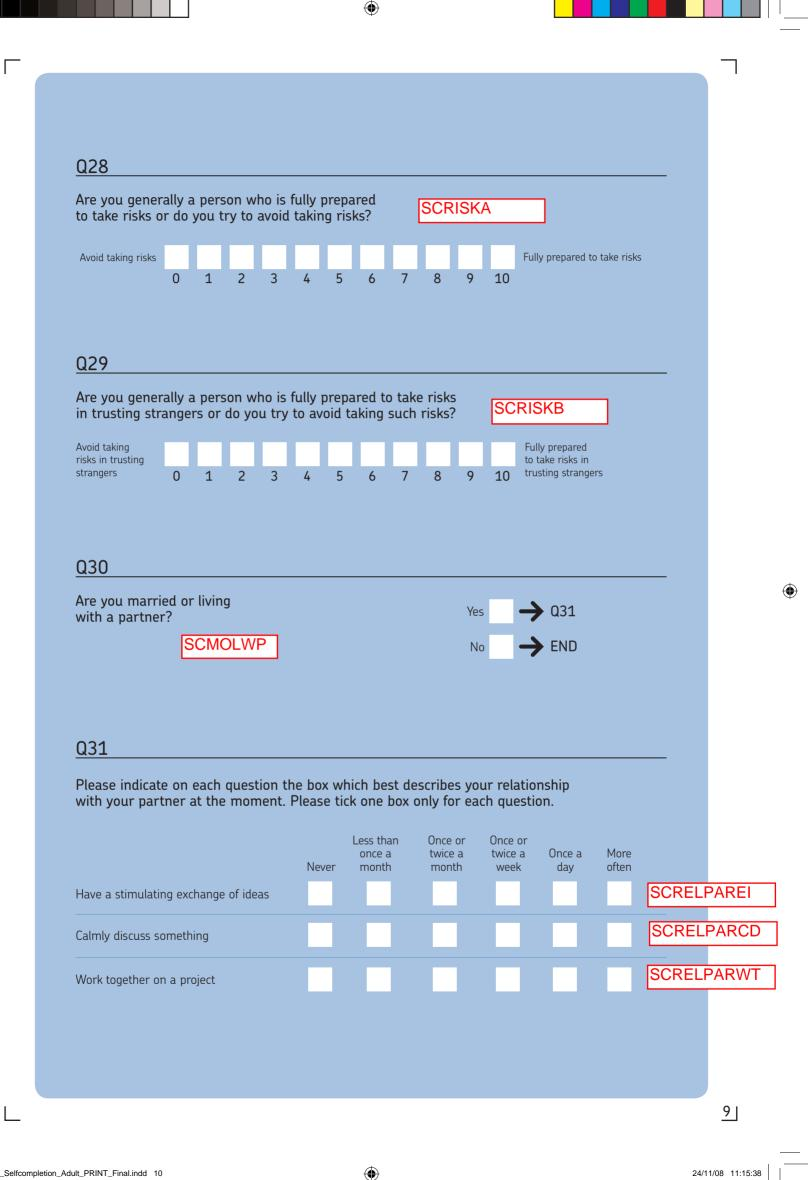
Q23 continued

Г

۲



Generally speaking would you say that most people can be trusted, or that you can't be too careful n dealing with people? Most people can be trusted SCTRUST Depends Here are some questions about how you feel about your life O26 Please tick the number which you feel best describes how dissatisfied or satisfied you are with the following aspects of your current situation. 1 2 3 4 5 6 7 Completely dissatisfied issatisfied	Can't be too careful Image: Can't be too careful In dealing with people? Depends SCTRUST Depends Please tick the number which you feel best describes how dissatisfied or satisfied you are with the following aspects of your current situation. Image: Completely Satisfied 1 = Completely Dissatisfied field dissatisfied dissatisfied field dissatisfied dissatisfied dissatisfied field dissatisfied dissatisfied dissatisfied dissatisfied dissatisfied field dissatisfied field dissatisfied field dissatisfied dinto dissatit dissatit dinto dissatisfied dissatisfied dinto dissat									
Generally speaking would you say that most people can be trusted, or that you can't be too careful n dealing with people? Most people can be trusted SCTRUST Depends Here are some questions about how you feel about your life O26 Please tick the number which you feel best describes how dissatisfied or satisfied you are with the following aspects of your current situation. 1 2 3 4 5 6 7 Completely dissatisfied issatisfied	Generally speaking would you say or that most people can be trusted or that you can't be too careful in dealing with people? Most people can be trusted or that you can't be too careful in the dealing with people? SCTRUST Depends Image: Strust in the following aspects of your current situation. Image: Strust in the following aspects of your current situation. Please tick the number which you feel best describes how dissatisfied or satisfied you are with the following aspects of your current situation. Image: Strust in the following aspects of your current situation. 1 = Completely Dissatisfied / T = Completely Satisfied dissatisfied dissatisfied dissatisfied dissatisfied dissatisfied dissatisfied dissatisfied dissatisfied in or dissatisfied satisfied satisfied satisfied in the following aspects of your current situation. Scl.FS Your health 1 2 3 4 5 6 7 Scl.FS The income of your in you have 1 2 3 4 5 6 7 Scl.FS Your life overall 1 2 3 4 5 6 7 Scl.FS Q27 2 4 5 6 7 Scl.FS 7 Your health 1 2 3 4 5 6 7 Scl.FS Your life overa									
Most people can be trusted, or that you can't be too careful n dealing with people? SCTRUST Depends Here are some questions about how you feel about your life Q26 Please tick the number which you feel best describes how dissatisfied or satisfied you are with the following aspects of your current situation. L = Completely Dissatisfied, 7 = Completely Satisfied four health 1 2 3 4 5 6 7 The income of your nousehold 1 2 3 4 5 6 7 The amount of leisure ime you have 1 2 3 4 5 6 7 four life overall 1 2 3 4 5 6 7	that most people can be trusted, or that you can't be too careful in dealing with people? Can't be too careful can't be too can't be	Q25								_
Index index propies Can't be too careful In dealing with people? Depends SCTRUST Depends Here are some questions about how you feel about your life Q26 Please tick the number which you feel best describes how dissatisfied or satisfied you are with the following aspects of your current situation. 1 = Completely Dissatisfied, 7 = Completely Satisfied Completely dissatisfied dissatisfied dissatisfied dissatisfied issatisfied assatisfied dissatisfied dissatisfied issatisfied as a satisfied assatisfied assatisfied issatisfied issat	Can't be too careful in dealing with people? SCTRUST Depends Here are some questions about how you feel about your life Q26 Please tick the number which you feel best describes how dissatisfied or satisfied you are with the following aspects of your current situation. 1 = Completely Dissatisfied, 7 = Completely Satisfied Completely Mostly Somewhat Neither Statisfied satisfied satisfied Somewhat Mostly Completely Satisfied Your health 1 2 3 4 5 6 7 The income of your household 1 2 3 4 5 6 7 Your life overall 1 2 3 4 5 6 7 Your life overall 1 2 3 4 5 6 7 Your life overall 1 2 3 4 5 6 7 SCLFS Please tick the box the future Ve been feeling optimistic about the future Ve been feeling useful Ve been feeling with problems well Ve been thinking clearly	Generally speaking wou	uld you s	say						
In dealing with people? Can't be too careful SCTRUST Depends Here are some questions about how you feel about your life Q26 Please tick the number which you feel best describes how dissatisfied or satisfied you are with the following aspects of your current situation. 1 = Completely Dissatisfied, 7 = Completely Satisfied Completely Dissatisfied dissatisfied dissatisfied dissatisfied dissatisfied dissatisfied in nor dissatisfied satisfied satisfied satisfied for a satisfied astatisfied dissatisfied dissatisfied astatisfied astatisfied in nor dissatisfied satisfied satisfied satisfied for a satisfied in the provide satisfied dissatisfied dissatisfied astatisfied astatisfied astatisfied dissatisfied astatisfied astatisfied for a satisfied astatisfied dissatisfied astatisfied astatisfied astatisfied for a satisfied astatisfied astatisfied astatisfied astatisfied astatisfied astatisfied astatisfied for a satisfied astatisfied astatisfied astatisfied for a satisfied astatisfied astatisfied astatisfied for a satisfied astatisfied astatisfied astatisfied for a satisfied for a	in dealing with people? Can't be too careful SCTRUST Depends Here are some questions about how you feel about your life Q26 Please tick the number which you feel best describes how dissatisfied or satisfied you are with the following aspects of your current situation. 1 = Completely Dissatisfied dissatisfied dissatisfied mor dissatisfied satisfied satisfied satisfied dissatisfied dissatisfied mor dissatisfied satisfied satisfied satisfied for dissatisfied dissatisfied dissatisfied mor dissatisfied satisfied satisfied for dissatisfied satisfied for dissatisfied for dis dissatisfied for dis									
Here are some questions about how you feel about your life Q26 Please tick the number which you feel best describes how dissatisfied or satisfied you are with the following aspects of your current situation. 1 = Completely Dissatisfied, 7 = Completely Satisfied Completely Mostly Somewhat Neither dissatisfied dissatisfied dissatisfied dissatisfied dissatisfied dissatisfied dissatisfied dissatisfied dissatisfied dissatisfied asset for dissatisfied dissa	Here are some questions about how you feel about your life Q26 Please tick the number which you feel best describes how dissatisfied or satisfied you are with the following aspects of your current situation. 1 = Completely Dissatisfied, 7 = Completely Satisfied Completely Mostly Somewhat dissatisfied for dissatisfied satisfied satisfied satisfied satisfied dissatisfied dissatisfied dissatisfied mor dissatisfied satisfied satisfied satisfied satisfied satisfied satisfied satisfied satisfied satisfied regression of the time for the time			_			Ca	an't be too care	ful	
Q26 Delase tick the number which you feel best describes how dissatisfied or satisfied you are with the following aspects of your current situation. Neither satisfied or satis satisfied or satisfied or satisfied or satisfied or	O26 Please tick the number which you feel best describes how dissatisfied or satisfied you are with the following aspects of your current situation. 1 = Completely Dissatisfied, 7 = Completely Satisfied Completely dissatisfied dissatisfied for dissatisfied satisfied satisfied satisfied satisfied dissatisfied dissatisfied nor dissatisfied satisfied satisfied satisfied Your health 1 2	SCIRU	51					Deper	ıds	
Q26 Delase tick the number which you feel best describes how dissatisfied or satisfied you are with the following aspects of your current situation. Neither satisfied or satis satisfied or satisfied or satisfied or satisfied or	O26 Please tick the number which you feel best describes how dissatisfied or satisfied you are with the following aspects of your current situation. 1 = Completely Dissatisfied, 7 = Completely Satisfied Completely dissatisfied dissatisfied for dissatisfied satisfied satisfied satisfied satisfied dissatisfied dissatisfied nor dissatisfied satisfied satisfied satisfied Your health 1 2									
Please tick the number which you feel best describes how dissatisfied or satisfied you are with the following aspects of your current situation. I = Completely Dissatisfied, 7 =Completely Satisfied Completely Mostly Somewhat Somewhat Somewhat Mostly Completely dissatisfied dissatisfied dissatisfied nor dissatisfied Somewhat Mostly satisfied satisfied four health 1 2 3 4 5 6 7 The income of your nousehold 1 2 3 4 5 6 7 The amount of leisure 1 2 3 4 5 6 7 SCLFSA four life overall 1 2 3 4 5 6 7	Please tick the number which you feel best describes how dissatisfied or satisfied you are with the following aspects of your current situation. 1 = Completely Dissatisfied. 7 = Completely Satisfied Completely Mostly Somewhat dissatisfied for dissatisfied for dissatisfied for dissatisfied dissatisfied dissatisfied dissatisfied for dissatisfie	Here are some ques	tions a	bout how	you feel	about yo	ur life			
ber satisfied you are with the following aspects of your current situation. I = Completely Dissatisfied, 7 =Completely Satisfied Completely Mostly Somewhat Somewhat Satisfied Somewhat Mostly Completely satisfied satisfied satisfied satisfied satisfied satisfied Somewhat Satisfied Satisfie	or satisfied you are with the following aspects of your current situation. 1 = Completely Dissatisfied, 7 = Completely Satisfied Completely dissatisfied dissatisfied dissatisfied nor dissatisfied satisfied satisfied satisfied satisfied satisfied for dissatisfied for dissatisfied dissatisf	Q26								_
I = Completely Dissatisfied, 7 = Completely Satisfied Neither satisfied Somewhat satisfied Neither satisfied Somewhat satisfied Mostly satisfied Completely satisfied Completely dissatisfied Mostly dissatisfied Somewhat dissatisfied Neither satisfied Somewhat satisfied Mostly satisfied Completely satisfied Your health 1 2 3 4 5 6 7 The income of your nousehold 1 2 3 4 5 6 7 The amount of leisure time you have 1 2 3 4 5 6 7 Your life overall 1 2 3 4 5 6 7	1 = Completely Dissatisfied, 7 = Completely Satisfied Neither satisfied Somewhat satisfied Neither satisfied Somewhat satisfied Somewhat satisfied Somewhat satisfied Completely satisfied Your health 1 2 3 4 5 6 7 The income of your 1 2 3 4 5 6 7 The income of your 1 2 3 4 5 6 7 The amount of leisure time you have 1 2 3 4 5 6 7 Your life overall 1 2 3 4 5 6 7 Your life overall 1 2 3 4 5 6 7 Q27 2 4 5 6 7 5 5 5 5 5 6 7 Ve been feeling optimistic about the future In the time <									
Completely dissatisfiedMostly dissatisfiedSomewhat dissatisfiedNeither satisfiedSomewhat satisfiedMostly satisfiedCompletely satisfiedYour health1234567The income of your nousehold1234567The amount of leisure time you have1234567Your life overall 1234567	Completely dissatisfied dissatisfied dissatisfied dissatisfied dissatisfied dissatisfied nor dissatisfied satisfied	-			-		situation.			
Completely dissatisfiedMostly dissatisfiedSomewhat dissatisfiedSomewhat satisfiedMostly satisfiedCompletely satisfied/our health1234567The income of your nousehold1234567The amount of leisure time you have1234567Your life overall 1234567	Completely dissatisfied dissatisfied dissatisfied dissatisfied dissatisfied dissatisfied dissatisfied dissatisfied dissatisfied satisfied satisfied Somewhat satisfied satisfied satisfied satisfied Completely satisfied Your health 1 2 3 4 5 6 7 The income of your household 1 2 3 4 5 6 7 The amount of leisure time you have 1 2 3 4 5 6 7 Your life overall 1 2 3 4 5 6 7 Your life overall 1 2 3 4 5 6 7 Your life overall 1 2 3 4 5 6 7 Your life overall 1 2 3 4 5 6 7 Your life overall 1 2 3 4 5 6 7 Q27 1 2 3 4 5 6 7 I've been feeling optimistic about the future 1 1 2 1 1 1 1 1 <td></td> <td> , , ,</td> <td></td> <td>, calloned</td> <td></td> <td></td> <td></td> <td></td> <td></td>		, , ,		, calloned					
1234567The income of your nousehold1234567The amount of leisure time you have1234567Your life overall 1234567	1 2 3 4 5 6 7 The income of your household 1 2 3 4 5 6 7 The amount of leisure time you have 1 2 3 4 5 6 7 Your life overall 1 2 3 4 5 6 7 Your life overall 1 2 3 4 5 6 7 Q27 C27 Secure the time Some of the time All of the time Secure Secure I've been feeling optimistic about the future I I I Secure Secure I've been feeling useful I I I I I I've been feeling with problems well I I I I I I've been thinking clearly I I I I I I									Ý
1234567The income of your nousehold1234567The amount of leisure time you have1234567Your life overall 1234567	1 2 3 4 5 6 7 The income of your household 1 2 3 4 5 6 7 The amount of leisure time you have 1 2 3 4 5 6 7 Your life overall 1 2 3 4 5 6 7 Your life overall 1 2 3 4 5 6 7 Q27 Below are some statements about feelings and thoughts. Please tick the box that best describes your experience of each over the last 2 weeks. None of the time Rarely Some of the time All of the time I've been feeling optimistic about the future 0 0 0 SCWE I've been feeling useful 0 0 0 0 SCWE I've been feeling with problems well 0 0 0 SCWE I've been thinking clearly 0 0 0 0 SCWE	Your health								SCLFS
household 1 2 3 4 5 6 7 The amount of leisure time you have 1 2 3 4 5 6 7 Your life overall 1 2 3 4 5 6 7	Interfie of your 1 2 3 4 5 6 7 The amount of leisure time you have 1 2 3 4 5 6 7 Your life overall 1 2 3 4 5 6 7 Your life overall 1 2 3 4 5 6 7 Q27 Image: Solid state in the state in		1	2	3	4	5	6	7	
The amount of leisure time you have 1 2 3 4 5 6 7 Your life overall 1 2 3 4 5 6 7	The amount of leisure Image: Constraint of the start of the sta	-	1	2	3	4	5	6	7	SCLFS
Your life overall 1 2 3 4 5 6 7	Your life overall 1 2 3 4 5 6 7 Q27 Below are some statements about feelings and thoughts. Please tick the box that best describes your experience of each over the last 2 weeks. None of the time Rarely Some of the time Often the time I've been feeling optimistic about the future I've been feeling useful I've been feeling relaxed I've been feeling relaxed I've been dealing with problems well I've been thinking clearly Below are some statements about feelings and thoughts. Please tick the box Some of the time Often All of the time Some of the time Often the time Some of th		-	_					,	SCLFS
1 2 3 4 5 6 7	1 2 3 4 5 6 7 Q27 Below are some statements about feelings and thoughts. Please tick the box that best describes your experience of each over the last 2 weeks. None of the time Some of the time All of the time I've been feeling optimistic about the future I I SCWE I've been feeling useful I I SCWE I've been feeling relaxed I I I SCWE I've been feeling relaxed I I I SCWE I've been thinking clearly I I I SCWE	time you have	1	2	3	4	5	6	7	
	Q27 Below are some statements about feelings and thoughts. Please tick the box that best describes your experience of each over the last 2 weeks. None of the time Some of the time All of the time I've been feeling optimistic about the future Image: Comparison of the time Scwee I've been feeling useful Image: Comparison of the time Scwee I've been feeling relaxed Image: Comparison of the time Scwee I've been dealing with problems well Image: Comparison of the time Scwee I've been thinking clearly Image: Comparison of the time Scwee	Your life overall	1	2	2	4	5	6	7	SCLFS
	Below are some statements about feelings and thoughts. Please tick the box that best describes your experience of each over the last 2 weeks. None of the time Rarely the time Often the time I've been feeling optimistic about the future SCWE I've been feeling useful SCWE I've been feeling relaxed SCWE I've been dealing with problems well SCWE I've been thinking clearly SCWE	027	1	2	3	4	5	0	/	
	the time Rarely the time Often the time I've been feeling optimistic about the future I've been feeling useful I've been feeling relaxed I've been dealing with problems well I've been thinking clearly I ve been	Polow are come statem						XUU		
	I've been feeling optimistic about the future SCWE I've been feeling useful SCWE I've been feeling relaxed SCWE I've been dealing with problems well SCWE I've been thinking clearly SCWE									
hat best describes your experience of each over the last 2 weeks. None of Some of All of	I've been feeling useful SCWE I've been feeling relaxed SCWE I've been dealing with problems well SCWE I've been thinking clearly SCWE					the time	riarciy chi	e unice oricen		
that best describes your experience of each over the last 2 weeks. None of Some of All of the time Rarely the time Often the time	I've been feeling relaxed SCWE I've been dealing with problems well SCWE I've been thinking clearly SCWE	that best describes you	about the	future						
that best describes your experience of each over the last 2 weeks. None of Some of All of the time Rarely the time Often the time 've been feeling optimistic about the future SCWEN	I've been dealing with problems well I've been thinking clearly	that best describes you	about the	future						SCWE
that best describes your experience of each over the last 2 weeks. None of the time Rarely Some of the time Often the time 've been feeling optimistic about the future SCWEN 've been feeling useful SCWEN	I've been thinking clearly	that best describes you I've been feeling optimistic a I've been feeling useful	about the	future		H				
Shat best describes your experience of each over the last 2 weeks. None of the time Some of the time All of the time Ve been feeling optimistic about the future SCWEN SCWEN Ve been feeling useful SCWEN SCWEN Ve been feeling relaxed SCWEN SCWEN		that best describes you I've been feeling optimistic a I've been feeling useful	about the	future		H			E	SCWE
that best describes your experience of each over the last 2 weeks. None of Some of All of the time Often the time 've been feeling optimistic about the future SCWEN 've been feeling useful SCWEN 've been feeling relaxed SCWEN	I've been feeling close to other people	that best describes you I've been feeling optimistic a I've been feeling useful I've been feeling relaxed		future						SCWE
Chat best describes your experience of each over the last 2 weeks. None of the time Some of the time All of the time 've been feeling optimistic about the future SCWEN 've been feeling useful SCWEN 've been feeling relaxed SCWEN 've been dealing with problems well SCWEN		that best describes you I've been feeling optimistic a I've been feeling useful I've been feeling relaxed I've been dealing with probl		future						SCWE SCWE



Q32

Г

۲

Please indicate on each question the box which best describes your relationship with your partner at the moment. Please tick one box only for each question.

۲

