UK Data Archive Study Number 60 Future in Britain Survey, 1970

## CONTENTS

	 	 	 	1
QUESTIONNAIRE	 	 	 •••••	. 26

# 060

.

.

## Future in Britain Survey

.

.

CARD/COLUMN	VAR. No.	TITLE	CODES	MARGINALS
1/1-3		Serial Number	3 Digit Code	
1/4		Card Number	Card 1	
1/5	1		<ul> <li>4 A great amount</li> <li>3 Quite a lot</li> <li>2 Only a little</li> <li>1 Hardly at all</li> <li>9 Don't know</li> </ul>	215 284 59 21 7
1/6	2	To the extent that life in Britain has changed how do you feel about whether taking all things together it has changed for the worse of better	5 Much better 4 A little better 3 Neither better nor worse 2 A little worse 1 Much worse 9 Don't know	152 238 72 74 42 8
1/7-10	3-6	Most people can think of things that they <u>have</u> liked and things they <u>haven't</u> liked, what are the most important changes in the past 15 years that you think have been changes for the <u>better</u>		
1/7	3	Specific mention of Nuclear War	1 Yes O Not mentioned	7 579
1 <b>/</b> 8	4	Specific mention of other general catastrophes - i.e Day of Judgement	1 Yes O Not mentioned	2 584
1/9	5	Other answers	1 Yes O Not mentioned	99 487
1/10	6	Don't krow/no answer - 1 -	1 Yes O N <sub>o</sub> t mentioned	6 580
			<u> </u>	

060 sn: \_\_\_\_\_

CARD/COLUMN	VAR. No.	TIŤLE		CODES	MARGINALS
1/11	7	Do you think about the future - what life will be like in Britain in 10, 15 or 20 years time	1 2 9	Yes No Don't know	388 193 5
1/12	8	Is it something that in- terests you or do you feel it is not worth while to look that far ahead	3 4 9	Interests Not worth while Don't know	468 114 4
1/13	9	When you think of the next 15 years in Britain do you think there will be more or less change than there has been in the past 15	1 2 3 9	More change About as much change Less change Don't know	39 123 413 11
1/14	10	Taking all things together do you think the changes will be for the better or for the worse. If 'BETTER' or 'WORSE'	1 2 3 4 5 6	<u>WORSE</u> Very certain Fairly certain Not particularly certain Don't know <u>BETTER</u> Not particularly certain Fairly certain	23 47 14 81 112 206
1/15-36	11-32	What do you feel are the things that will be worse in 15 years time than they are now	7	Very certain	103
1/15	11	Education e.g. better more schools, nursery schools	1 0	Yes Not mentioned	1D 576
1/16	12	Standard of Living e.g. wages up, improved standar of living, more variety in shops, prices down, wages rise faster than prices - 2 -	1	Yes Not mentioned	96 490

-----

Form No. \$A.1 (APR 76)

CARD/COLUMN	VAR. No.	TITLE			CODES	MARGINALS
1/17	13	Housing e.g. improved housing standards, more houses, easier mortgages, lower rents, slums elimi- nated	1 0	Yes Not	mentioned	41 545
1/18	14	Transport e.g. road build- ing, better roads, better public transport, traffic control schemes	1 0	Yes Not	mentioned	97 489
1/19	15	Immigration (hostility shown to immigrants) e.g. Entry of foreigners/col- oured people limited or stopped	1 0	Yes Not	mentioned	51 535
1/20	16	Immigration (No hostility to immigrants) e.g. im- proved race relations, removal of immigrant entry restrictions	1 0	Y <sub>e</sub> s Not	mentioned	20 566
1/21	17	<u>Social Services</u> e.g. improvements in Social Security, Welfare Services etc.	1 0	Yes Not	mentioned	1 585
1/22	18	<u>Health Services</u> e.g. improvements in Health Service	1 0	Yes Not	mentioned	6 580
1/23	19	Medical Science e.g. new treatments, new cures, increase of life span etc.		Yes Not	mentioned	2 584
1/24	20	Law and Order Demonstrations and protest e.g. less violence/disorde riots/protests etc.		Yes Not	mentioned	21 565
1/25	<sup>·</sup> 21	Law and Order e.g. control of organised crime, rob- bery, theft etc.	1 0	Yes Not	mentioned	18 568
		- 3 -				

,

CARD/COLUMN	VAR. No.	TITLE		CODES	MARGINALS
1/26	.22	Permissive Society e.g. greater freedom from old customs and outdated moral codes, sexual freedom, de- cline of marriage as an institution, less res- trictions on private con- duct, liberalisation of drug laws	1 0	Y <sub>e</sub> s Not mentioned	45 541
1/27	23	<u>Taxes</u> e.g. taxation re- duced	1 0	Yes N <sub>o</sub> t mentioned	14 572
1/28	24	Over population e.g. population of the country kept within bounds (no mention of immigration or housing)	1 0	Yes Not mentioned	42 544
1/29	25	<u>Common Market Entry</u> e.g. favourable consequences of entry, political unity with Europe etc.	1 0	Yes Not mentioned	28 558
1/30	25	<u>Leisure</u> e.g. more free time shorter working hours	1 0	Yes Not mentioned	5 581
1/31	27	<u>Old people</u> e.g. better times for old	1 0	Yes Not mentioned	3 583
1/32	28	Other "	1 0	Yes Not mentioned	103 483
1/33	<sup>·</sup> 29	No answer/Don't know	1 0	Yes Not mentioned	122 464
1/34	30	<u>Peace</u> improved relations between n tions (exclude Ireland and Common Market)	1 0	Yes Not mentioned	22 564
1/35	31	Pollution, noise, nature less air and water pol- lution, less noise, pres- ervation of nature and countryside, smokeless zones - 4 -	1 0	Yes Not mentioned	27 559

,

Form No. SA.1 (APR 76)

sn: \_\_\_\_060

CARD/COLUMN	VAR. No.	TITLE		CODES	MARGINALS
1/36	. 32	<u>Scientific and Technolo-</u> <u>gical</u> advances other than medical	1 0	Yes Not mentioned	17 569
1/37	33	Marital status	1 2	Married Single (including separated, widowed, and divorced)	443
1/38	34	Working - all informants	1 2 3	Full-time (30+ hours) Part-time (under 30 hours) Not working	327 60 199
1/39	35	If you explained your point of view to the police officers what ef- fect would this have, would they give your point of view serious consider- ation, would they only pay a little attention or would they ignore what you had to say	5 4 3 9	Serious consideration Little attention Ignore Don't know	239 254 81 12
1/40	36	If you explained your point of view to the officials, what effect would this have, would they give your point of view serious consideration would they pay only a little attention or would they ignore what you had to say	5439	Serious consideration Little attention Ignore Don't know	278 246 46 16
1/41	37	How old were you when you finished your full-time education	1 2 3 4 5 9	15 or less 16 - 18 19 - 23 24 or over Still at school or college Don't know	359 174 24 5 22 2
		- 5 -			

.

CARD/COLUMN	VAR. No.	ŤIŤLE		CODES	MARGINALS
1/42	38	What was your father's occupation when you were 15 (Registrar General Social Class classification)	1 2 3 4 5 6 7 9	Professional occupation Intermediate occupation Skilled non-manual occupations Skilled manual occupations Partly skilled occupations Unskilled occupations Never gainfully employed Don't know	
1/43	39	Suppose that your local (borough or district) council were about to take some decision of which you very strongly disapproved. Do you think there is any- thing you could do to stop this being done		Yes No Don't know	216 359 11
1/44	40	Suppose Parliament were about to take some decisio of which you very strongly disapproved. Do you think there is anything you coul do to stop this being done	Þ	Yes No Don't know	120 458 8
1/45	41	Suppose that you have some minor trouble with the police say a minor offence or a parking ticket do you think you would be given equal treatment - that is to say would you be treate as well as anyone else		Yes No Don't know	493 84 9
1/46	42	Suppose that you had a problem which you had to take to a government offic say the Ministry of Social Security or the Inland Revenue. - 6 -			

. 060

MARGINALS CARD/COLUMN VAR. No. TITLE CODES 1/46 42 continued Do you think you would get equal treatment - I mean do you think you would be treated as well as anyone else 1 Yes 488 2 No 78 q Don't know 20 1/47 43 Have you lived in Britain throughout the last 15 years (apart from short periods abroad such as holidays or business 523 journeys) 4 Yes 3 Less than 5 years 23 2 5 - 9 years 14 1 Over 10 years 26 1/48 44 What political party did you vote for in the General Election 1 Labour 195 184 2 Conservative 3 38 Liberal 3 4 S.N.P. 5 2 Plaid Cymru 6 Communist 1 Too young/did not vote 7 28 8 Refused 135 1/49 45 16 - 24204 Age group 1 25 - 34 2 190 35 - 44 3 192 1/50 46 Household status 0 Woman - housewife 249 ... 43 1 - not housewife 2 - not head 90 Man 3 - head of household 204 Man 1/51 47 Social Grade of Respondent (Registrar General Social 1 12 Class classification) Professional occupations Intermediate occupations 2 54 3 Skilled non-manual occupations 90 4 Skilled manual occupations 133 5 Partly skilled occupations 59 6 Unskilled occupations 44 7 Never gainfully 193 employed g Don't know 1 7

Form No. SA.1 (APR 76)

0	6	0
~	~	v

SI

``		· · · ·		
CARD/COLUMN	VAR. No.	TITLE	CODES	MARGINALS
1/52	48	Social Grade of Head of Household/chief wage earner	4 = AB 3 = C1 2 = C2 1 = DE	63 135 227 161
1/53	49	Composition of Household	<ol> <li>Adults 16+</li> <li>Adults and children</li> <li>5 - 15 years</li> <li>Adults and infants</li> <li>0 - 4 years</li> <li>Adults children and infants</li> </ol>	142 201 134 109
		Quota District List 1st digit - Planning Region 2nd digit - Area type i.e. 0 - Conurbation 4 - Urban 7 - Rural X4 Aberdeen C of C 90 Barking L. B. 30 Bradford C.B. 04 Cardiff C.B. 84 Clacton U.D. 20 Crompton U.D. 90 Croydon L.B. X0 Glasgow C of C - Bridget 90 Havering L.B. 44 Hereford M.B. 64 Kingslynn M.B. 20 Liverpool C.B Wavetre X0 Milngavie S.B. 87 Petworth R.D. 74 Plymouth C.B. 84 Reading C.B. 54 Rushden U.D. 34 Sheffield C.B Heely 77 Sherborne R.D. 14 Teeside C.B. 40 Walsall C.B. 90 Wandsworth L.B. 24 Warrington C.B. 87 West Ashford R.D. 37 Wharfedale R.D.	on	
1/54-55	50	Quota district <u>Region</u> (see list)	0 1 2 3 4 5	24 24 73 65 49 24
		-8		

Form No. SA 1 (APR 78)

sn: \_\_060----

	·			<u></u>	I
CARD/COLUMN	VAR. No.	TITLE		CODES	MARGINALS
1/54-55	50	continued	6 7 8 9 10		20 48 95 92 72
1/56	51	Quota district <u>Type</u> (see list)	0 4 7		240 256 90
		I am going to read out some things that people have said might change over the next 15 years. For each one please tell me whether you think it will get greater or less over the next 15 years, and how much greater or less.			
	•	Then tell me whether this change will be in your opinion for the better or worse and how much better or worse (only for items marked *)			
1/57*	52	The amount of work the average man has to do	5 4 3 2 1	Greater Don't know/no answer Less	34 42 61 320 129
1/58*	. 53		5 4 3 2 1	Better Don't know/no answer Worse	95 214 97 120 60
1/59*	54	The amount of skills that people need to have	5 4 3 2 1	Greater Don't know/no answer Less	266 183 40 70 27
1/60*	55		5 4 3 2 1	Better Don't know/no answer Worse	193 219 81 65 28
		- 9 -			
Form No. SA.1	(APR 76)				

sn: \_\_\_\_060

·					
CARD/COLUMN	VAR. No.	کی ک		CODES	MARGINALS
1/61	56	The gap between better off people and poor people	5 4 3 2 1	Greater Don't know/no answer Less	64 83 157 201 81
1/62	57	The opportunities for getting a good education	5 4 3 2 1	Greater Don't know/no answer Less	302 203 49 23 9
1/63	58	The amount of possessions the average person has	5 4 3 2 1	Greater Don't know/no answer Less	183 253 104 32 14
1/64	59	People in the same family liking each other and having respect for each other	5 4 3 2 1	Greater Don't know/no answer Less	37 70 270 154 55
1/65*	60	Freedom in attitudes to sexual behaviour by men and women	5 4 3 2 1	Greater Don't know/no answer Less	259 160 108 44 15
1/66*	61		5 4 3 2 1	Better Don't know∕no answer Worse	69 121 132 124 140
1/67	62	The amount of violence and lawlessness	5 4 3 2 1	Greater Don't know/no answer Less	229 200 73 69 15
1/68	63	The amount of noise and pollution - 10 -	5 4 3 2 1	Greater Don't know/no answer Less	243 140 44 129 30

1953 B. C. M. (1944) ---------

-----

----

, in the same many size is

sn: <u>060</u>

CARD/COLUMN	VAR. No.	्रा TITLE		CODES	MARGINALS
		· · · · · · · · · · · · · · · · · · ·			
1/69	64	The amount of stress that people feel	5	Greater	255 198
			3 2	Don't know/no answer	83 39
			.1	Less	11
1 <b>/70*</b>	65	The amount of freedom as to what can be shown or written about in the cinema, on T.V. and in newspapers, magazines and			
		books	5	Greater	302 181
			32	Don't know/no answer	70
			1	Less	7
1/71*	66		5 4	Better	115 150
			3	Don't know/no answer	116
			1	Worse	123 82
1/72*	67	The extent to which			
		ordinary people have a say in Government decisions	5	Greater	79
	•		4	Don't know/no answer	175 229
			2 1	Less	75 28
1/73*	68	· · · · · ·	5	Better	127
			43	Don't know/no answer	136 165
		1	2	Worse	90. 68
1/74*	69	The number of laws and			
-,		regulations	5	Greațer	229 214
			32	Don't know/no answer	93 39
			lī	Less	11
1/75*	70		5	Better	86 155
			4 3 2	Don't know/no answer	134
				Worse	88
		- 11 -		•	
Form No. SA.1	(ARR 76)	1			<u> </u>

Form No. SA.1 (APR 76)

-----

.....

-----

......

sn: \_\_\_\_6\_\_\_\_

CARD/COLUMN	VAR. No.	۴ <sup>۴</sup> ۳i۴LE	CODES	MARGINALS
		We have asked groups of people what they think will happen in the future and have also taken certai statements from the press and television please say how much you agree or dis- agree with each one all th statements are about what might happen over the next 15 years. Do you think that if this	e	· · ·
		happened it would be a good thing or a bad thing on the whole and how good or bad. (only for items marked*)		
1/76	71	The average working week will have been reduced to 30 hours	5 Agree 4 3 Don't know/no answer 2 1 Disagree	179 253 39 73 42
1/77	72	There will be double the present number of university students	5 Agree 4 3 Don't know/no answer 2 1 Disagree	187 240 75 60 24
1/78*	73	Women will be entirely equal with men in the education they get, the jobs they do, and the pay they get for similar jobs	5 Agree 4 3 Don't know/no answer 2 1 Disagree	250 197 44 60 35
1/79*	74		5 Good 4 3 Don't know/no answer 2 1 Bad	240 173 57 69 47
		- 12 -		

sn: \_\_\_\_060

U

·	r			·	
CARD/COLUMN	VAR. No.	ŤIŤLE	<u>-</u>	CODES	MARGINALS
1/80	75	Many people will need to be retrained several times in their working lives to keep up with changes in their jobs	5 4 3 2 1	Agree Don't know/no answer Disagree	245 222 42 52 25
2/1*	76	Immigrants will be accepte as entirely equal with British people in all kind of jobs	d 5 4 3	Agree Don't know/no_answer	115 141 55
		<b>N</b> 1	2 1	Disagree	120 155
2/2*	77		5 4 3 2 1	Good Don't know/no answer Bad	144 149 78 76 139
2/3	78	Most men will retire from work before they are 60	5 4 3 2 1	Agree Don't know/no answer Disagree	272 179 47 60 28
2/4	79	Strikes will have become very rare	5 4 3 2 1	Agree Don't know/no answer Disagree	59 89 81 158 199
2/5	80	The average standard of living will be at least double what it is now	5 4 3 2 1	Agree Don't know/no answer Disagree	155 222 59 105 45
2/6*	81	Most people will live in block of flats with many floors - 13 -	5 4 3 2 1	Agree Don't know/no answer Disagree	214 197 32 82 61

Form No. SA.1 (APR 76)

and the second secon

sn: <u>060</u>

CARD/COLUMN	VAR. No.	ŤĨŤLE		CODES	MARGINALS
2/7*	82		5 4 3 2 1	Good Don't know/no answer Bad	26 42 46 171 301
2/8	83	There will be new kinds of home machinery such as robots to do the house cleaning or cooking	5 4 3 2 1	Agree Don't know/no answer	53 149 52 128
2/9	84	There will still be people living in slums		Disagree Agree Don't know/no answer Disagree	204 277 199 17 45 48
2/10	85	People will go abroad much more than at present	5 4 3 2 1	Agree Don't know/no answer Disagree	340 196 21 22 7
2/11	86	Every family will have a car	5 4 3 2 1	Agree Don't know/no answer Disagree	197 216 41 100 32
2/12	87	Every family will have a telephone	5 4 3 2 1	Agree Don't know/no answer Disagree	146 198 44 141 57
2/13*	88	Boys and girls of 15 will be much less under the control of their parents than at present	5432	Agree Don't know/no answer	280 190 40 49
2/14*	89	- 14 -	1 5 4 3 2 1	Disagree Good Don't know/no answer Bad	27 22 53 40 146 325

٤.,

sn: \_060

	•			۱۹۹۹ - ۲۰۰۰ - ۲۰۰۰ - ۲۰۰۰ - ۲۰۰۰ - ۲۰۰۰ - ۲۰۰۰ - ۲۰۰۰ - ۲۰۰۰ - ۲۰۰۰ - ۲۰۰۰ - ۲۰۰۰ - ۲۰۰۰ - ۲۰۰۰ - ۲۰۰۰ - ۲۰۰۰	
CARD/COLUMN	VAR. No.	TITLE		CODES	MARGINALS
2/15*	90	Only half as many people as now will claim to have any religious faith	5 4 3 2 1	Agree Don't know/no answer Disagree	219 196 63 63 45
2/16*	91		5 4 3 2 1	Good Don't know/no answer Bad	40 31 141 160 214
2/17	92	Men and women will take equal shares in housework a in looking after children	nd 5 4 3 2 1	Agree Don't know/no answer Disagree	134 186 42 99 125
2/18*	93	Many couples won't bother to get married	5 4 3 2 1	Agree Don't know/no answer Disagree	229 198 32 69 58
2/19*	94		5 4 3 2 1	Good Don't know/no answer Bad	28 54 78 161 265
2/20	95	Old and retired people will be neglected by their families	5 4 3 2 1	Agree Don't know/no answer Disagree	80 165 61 146 134
2/21	96	People will expect the state to provide everything they need	5 4 3 2 1	Agree Don't know/no answer Disagree	166 221 43 80 76
2/22	97	There will be more drug addiction than there is now - 15 -	5 4 3 2 1	Agree Don't know/no answer Disagree	· 257 176 43 67 43

Form No. SA.1 (APR 76)

CARD/COLUMN	VAR. No.	TITLE		CODES	MARGINALS
2/23	98	Doctors will be able to cure all forms of cancer	5 4 3 2 1	Agree Don't know/no answer Disagree	143 169 104 114 56
2/24	99	The average person will expect to live to be 100 years old	5 4 3 2 1	Agree Don't know/no answer Disagree	46 100 64 162 214
2/25	100	Most main roads will be choked with cars at nearly all times of day	5 4 3 2 1	Agree Don't know/no answer Disagree	303 161 22 64 36
2/26	101	Nearly all local traditions and customs will have died out	5 4 3 2 1	Agree Don't know/no answer Disagree	106 162 50 166 102
2/27	102	Petrol engines in cars will have been replaced by another sort of motor that doesn't make harmful or unpleasant fumes	5 4 3 2 1	Agree Don't know/no answer Disagree	159 212 88 77 50
2/28	103	Noise from road traffic and aircraft will be much worse than at present	5 4 3 2 1	Agree Don't know/no answer Disagree	235 153 45 104 49
2/29*	104	The population of Britain will be at least 25% bigger than it is now - 16 -	5 4 3 2 1	Agree Don't know/no answer Disagree	300 146 48 65 27

Form No. SA.1 (APR 76)

\_......

CARD/COLUMN	VAR. No.	<b>∛ŤIŤLE</b>		CODES	MARGINALS
2/30*	105		5 4 3 2	Good Don't know/no answer	9 39 78 166
			1	Bad	294
2/31	106	There will be twice as many official forms for the average person to fill in as there is now	5 4 3 2 1	Agree Don't know/no answer Disagree	310 183 44 32 17
2/32*	107	There will be a Computerise Government register of all the people in Britain with all their personal details like Income Tax coding, Social Security benefits, medical history and police records (if they have any)	5	Agree	265
			4 3	 Don't know/no answer	187 55
			2 1	Disagree	33
2/33*	108		5	Good	126
			4 3 2 1	Don't know/no answer Bad	141 77 85 157
2/34*	109	Some major national decisions will be taken not by Parliament but by a national poll in which all adults will be able to vote	5	Адгее	152
			3	Don't know/no answer	80
			ĩ	Disagree	85
2/35*	110		5 4	Good	269 155
			32	Don't know/no answer	71 47
			1	Bad	. 44
2/36	111	There will be many more protest demonstrations than there are now	5 4 3 2 1	Agree Don't know/no answer Disagree	240 188 60 66 32
		- 17 -			

sN: 060

				00050	MARGINALS
CARD/COLUMN	VAR. No.	TITLE		CODES	MARGINALS
2/37	112	The British police will normally carry guns when on duty	5 4 3 2 1	Agree Don't know/no answer Disagree	96 121 50 109 210
2/38*	113	All forms of censorship will be abolished	5 4 3 2	Agree Don't know/no answer Disagree	151 149 67 147 72
2/39*	114		5 4 3 2 1	Good Don't know/no answer Bad	94 112 103 134 143
2/40	115	An ordinary person who has a complaint against a Government body will be more likely to be success- ful than at the present	5 4 3 2 1	Agree Don't know/no answer Disagree	89 165 120 110 102
2/41-62	116-137	What are the most important changes in the past 15 year that you think have been changes for the <u>better</u>			
2/41	116	Education e.g. better, more schools, nursery schools	1 0	Yes Not mentioned	165 421
2/42	117	Standard of Living e.g. wages up, improved standard of living, more variety in shops, prices down, wages rise faster than prices	1 0	Yes Not mentioned	266 320
2/43	118	<u>Housing</u> e.g. improved housing standards, more houses, easier mortgages, lower rents, slums eliminated	1 0	Yes Not mentioned	92 494
		- 18 -			

CARD/COLUMN	VAR. No.	TIŤLE			CODES	MARGINALS
2/44	119	Transport e.g. road buildin better roads, better public transport, traffic control schemes		Yes Not	mentioned	60 526
2/45	120	Immigration (hostility shown to immigrants) e.g. entry of foreigners/ coloured people limited or stopped	1 0	Yes Not	mentioned	2 584
2/46	121	Immigration (no hostility to immigrants) e.g. improved <b>race</b> relations, removal of immigrant entry restrictions	1 0	Yes Not	mentioned	5 581
2/47	122	Social Services e.g. improvements in social security, welfare services etc.	1 0	Yes Not	mentioned	52 534
2/48	123	<u>Health Services</u> e.g. improvements in health service	1	Yes Not	mentioned	51 535
2/49	124	Medical Science e.g. new treatments, new cures, increase of life span etc.	1 0	Yes Not	mentioned	27 559
2/50	125	Law and Order - Demonstrati and protests e.g. less violence/disorder/riots/ protests etc.	) 1 0	Yes	mentioned	0 586
2/51	126	Law and Order e.g. control of organised crime, robbery theft etc.	1 0	Yes Not	mentioned	4 582
2/52	. 127	Permissive Society e.g. greater freedom from old customs and outdated moral codes, sexual freedom, decline of marriage as an institution, less restricti on private conduct, liberal isation of drug laws		Yes	mentioned	28 558
		- 19 -				

Form No. SA.1 (APR 76)

Sec. 23

CARD/COLUMN	VAR. No.	TITLE			CODES	MARGINALS
2/53	128	Taxes e.g. taxation reduced	1 0	Yes Not	mentioned	 0 586
2/54	129	<u>Over-population</u> e.g. population of the country kept within bounds (no mention of immigration or housing)	1 0	Yes Not	mentioned	1 585
2/55	130	<u>Common Market Entry</u> e.g. favourable consequences of entry, political unity with Europe etc.	1 0	Yes Not	mentioned	1 585
2/56	131	Leisure e.g. more free time shorter working hours	, 1 0	Yes Not	mentioned	38 548
2/57	132	<u>Old People</u> e.g. better time for old people (financially and otherwise)	1	Yes Not	mentioned	37 549
2/58	133	Other	10	Yes Not	mentioned	95 • 491
2/59	134	Nothing/Don't know	1 0	Yes Not	mentioned	67 519
2/60	135	Peace improved relations between nations (exclude Ireland and Common Market)	10	Yes Not	mentioned	6 580
2/61	136	Pollution, Noise, Nature less air and water pollutio less noise, preservation of nature and countryside,				
		smokeless zones	1 0	Yes Not	mentioned	4 582
2/62	137	Scientific and Technologica advances other than medical		Yes Not	mentioned	25 561
2/63-80 3/1-4	138-15	What are the most important changes in the past 15 year that you think have been changes for the <u>worse</u>				
2/63	138	Education e.g. poor educational opportunities	1 0	Yes Not	mentioned	16 570
····	<u> </u>	- 20 -		<u> </u>		

an and a state to the state of the state of the

Form No. SA.1 (APR 76)

CARD/COLUMN	VAR. No.	TITLE	CODES	MARGINALS
2/64	139	<u>Standard of Living</u> e.g. prices up, prices rise faster than wages, wage f <b>reeze</b> etc.	l Yes O Not mentioned	155 431
2/65	140	<u>Housing</u> e.g. not enough progress with slum clearanc expensive mortgages, difficult to get a house, houses overcrowded	e, l Yes O Not mentioned	43 543
2/66	141	<u>Transport</u> e.g. road congestion, inferior train and bus services	l Yes O Not mentioned	49 537
2/67	142	Immigration (hostile) Too much immigration, immigrant birth rate too high	l Yes O Not mentioned	32 554
2/68	143	Immigration (no hostility) e.g. poor race relations in Britain, restriction of immigrants (if mentioned as a bad thing)	l Yes O Not mentioned	13 573
2/69	144	Social Services e.g. Social security doesn't pay enough poor care for needy people etc.		10 576
2/70	145	<u>Health Services</u> e.g. insufficient etc.	l Yes O Not mentioned	4 582 ·
2/71	146	Medical Science e.g. medicine goes too far (choice of sex of baby)	l Yes O Not mentioned	0 586
2/72	147	Law and Order e.g. too much violence/disorder/riots (mentioning demonstration riots, protests, students, hippies etc.)		34 552
2/73	148	<u>Law and Order</u> e.g. rise in <u>crime</u>	l Yes O Not mentioned	26 560
		- 21 -		
	<u> </u>		<u>, L</u> ,,,,,	l

sN: 060

					······································
CARD/COLUMN	VAR. No.	TITLE		CODES	MARGINALS
2/74	149	Permissive Society Too much of the things mentioned as favourable at (2/41-62 VARS 116-137)	1 0	Yes Not mentioned	56 530
2/75	150	Taxes - Too much taxation (income SET or any other tax)	1 0	Yes Not mentioned	76 510
2/76	151	Overpopulation e.g. population of the country gets too big (immigration or housing not mentioned)	1 0	Yes Not mentioned	9 577
2/77	152	<u>Common Market Entry</u> e.g. unfavourable consequences of entry, rise of prices etc.	1 0	Yes Not mentioned	1 585
2/78	153	Leisure e.g. too much free time, shorter working hours (unfavourably mentioned)	1 0	Yes Not mentioned	2 584
2/79	154	<u>Old people</u> e.g. old people neglected, pensions not good enough	1 0	Yes Not mentioned	.6 580
2/80	155	Other answers	1 0	Yes Not mentioned	169 417
3/1	156	Nothing/Don't know	1 0	Yes Not mentioned	106 480
3/2	157	<u>War</u> worsened relations between nations	1 0	Yes Not mentioned	10 576
3/3	158	Pollution,noise,nature - destruction of nature and countryside	10	Yes Not mentioned	10 576
3/4	.159	Scientific Advance - evil effects e.g. unemployment resulting from computer- isation - automation - new machines	1	Yes Not mentioned	7 ^ 579
•		- 22 -		···	
		1	_ <b> </b>		<u></u>

.....

•

sn: \_060

CARD/COLUMN	VAR. No.	TITLE		CODES	MARGINALS
		What do you feel are the things that will be better in 15 years time than they are now			
3/5	160	Education e.g. better, more schools, nursery schools	1 0	Yes Not mentioned	126 460
3/6	161	Standard of Living e.g. wages up, improved standard of living, more variety in shops, prices down, wages rise faster than prices	1 0	Yes Not mentioned	195 391
3/7	162	Housing e.g. improved housing standards, more houses, easier mortgages, lower rents, slums eliminated	1 0	Yes Not mentioned	132 454
3/8	163	Transport e.g. road huilding better roads, better public trasnport, traffic control schemes	1 0	Yes Not mentioned	77 509
3/9	164	Immigration (hosility shown to immigrants) e.g. entry of foreigners/coloured people limited or stopped	1 0	Yes Not mentioned	5 581
3/10	165	Immigration (no hostility to immigrants) e.g. improve race relations, removal of immigrant restrictions	1 0	Yes Not mentioned	10 576
3/11	166	Social Services e.g. improvements in social security welfare services etc.	10	Yes Not mentioned	23 563
3/12	167	Health Services e.g. improvements in health service	1 0	Yes Not mentioned	29 557
3/13	168	Medical Science e.g. new treatments, new cures, increase of life span etc.	1	Yes Not mentioned	52 534
		- 23 -			

**.....** 

محند ال

Form No. SA.1 (APR 76)

In the second second

sn: <u>060</u>

				r
CARD/COLUMN	VAR. No.	TITLE	CODES	MARGINALS
3/14	169	<u>Law and Order</u> - Demonstrations and protests e.g. less violence/disorder riots/protests etc.		⊭ 2 584
3/15	170	Law and Order e.g. control of organised crime, robbery theft etc.	) 1 Yes 0 Not mentioned	4 582
3/16	171	Permissive Society e.g. greater freedom from old customs and outdated moral codes, sexual freedom, decline of marriage as an institution, less restrictions on private conduct, liberalisation of drug laws	l Yes O Not mentioned	6 580
3/17	172	Taxes e.g. taxation reduced	l Yes O Not mentioned	11 575
3/18	173	Overpopulation e.g. population of the country kept within bounds (no mention of immigration or housing)	l Yes O Not mentioned	2 584
3/19	174	Common Market Entry e.g. favourable consequences of entry, political unity with Europe etc.	l Yes O Not mentioned	12 574
3/20	175	Leisure e.g. more free time shorter working hours	l Yes O Not mentioned	41 545
3/21	176	<u>Old People</u> e.g. better time for old people (financially and otherwise)		20 566
3/22	. 177	Other answers	l Yes O Not mentioned	66 520
3/23	178	Nothing/Don't know	l Yes O Not mentioned	90 496
······	<u> </u>	- 24 -		

Form No. SA.1 (APR 76)

----

sn: \_\_\_\_060

CARD/COLUMN	VAR. No.	TITLE		CODES	MARGINALS
3/24	179 180	<u>Peace</u> improved relations between nations (exclude Ireland and Common Market)	1 0	Yes Not mentioned	20 566
3/25	180	Pollution, noise, nature less air and water pollutio less noise, preservation of nature and countryside, smokeless zones		Yes Not mentioned	13 573
3/26	181	Scientific and Technologica advances other than medical	1 1 0	Yes Not mentioned	36 550
3/27	182 .	What political party are you inclined to support	1 2 3 4 5 6 0 9	Labour Conservative Liberal S.N.P. Plaid Cymru Communist Don't know/no answer Too young/did not vote	55 33 8 1 1 2 63 423
3/28	183	Sex	1 2	Male Female	294 292
3/29-80		UNUSED		UNUSED	·
		- 25 -			

-----

Form No. SA.1 (APR 76)

١.

-----

#### J.6869

0.U.O.

0.U.O.

17-10

3 5-26

### Research Services Limited, 20/24, Broadwick Street, London, W.1.

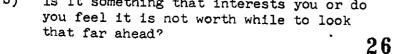
#### WHAT THE FUTURE WILL BE LIKE IN BRITAIN

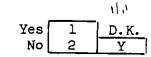
Q.1	How much do you think life in Britain has changed over the last 15 years - since 1955? (READ OUT)	A great umount Quite a lot Only a little Hardly at all	4 1/E 3 D.K. 1 Y
Q.2	To the extent that life in Britain has	Much better	5
	changed, how do you feel about whether,	A little better	4 D.K.
	taking all things together, it has	Neither better nor worse	3 Y
	changed for the worse or the better?	A little worse	2
	(READ OUT)	Much worse	1

- Q.3 Most people can think of things that they <u>nave</u> liked and things they <u>haven't</u> liked.
  - a) What are the most important changes in the past 15 years that you think have been changes for the <u>better</u>?

b) What are the most important changes in the past 15 years that you think have been 3 37-48 changes for the worse?

Q.4a) Do you think about the future - what life will be like in Britain in 10, 15 or 20 Yes years' time?
b) Is it something that interests you or do







<u>J.6869</u> - 2 -				
IF 'NOT WORTH WHILE'				-
You are most likely to be alive in 15 years' time. What makes you feel that it isn't important?		0.	.U.O.	
Britain, do you think there will be more About as			3 2 1	ν <u>3</u> D.K. Υ
Taking all things together, do you think the changes will be for the better or for the worse?			a)	
IF 'BETTER' OR 'WORSE'		Better I	).K. W	orse
How certain do you feel that they will be better (worse)? (READ OUT) 	ertain	7 6 5	4 14	1 2 3
Again, some things may get better and other things may get worse.				
What do you feel are the things that will be better in 15 years' time than they are now?	9 - fc	) 	<u>U.O.</u>	1]7-10
What do you feel are the things that will be worse in 15 years' time than they are now?			<u>U.O.</u>	1/15-36

J.6869

- Q.8 I am going to read out some things that people have said might change over the next 15 years.
  - a) For each one, please look first at CARD A and tell me whether you think it will get preater or less over the next 15 years, and how much preater or less.

ASK PART b) ONLY FOR ITEMS MARKED \*

b) Then look at CARD B and tell me whether this change will be, in your opinion, for the better or worse and how much better or worse.

* 8(1)	The amount of work the average man has $2/5$ to do $2/6$	greater better	5 5	4 4	3 3	2 2	1 1	less worse
* 8(2)	The amount of skills that people need to any have	greater better	5 5	4 4	3 3	2 2	1 1	less worse
8(3)	The gap between better off people and $2/9$ poor people	greater	5	4	3	2	1	less
8(4)	The opportunities for getting a good $z$ + education	greater	5	4	3	2	1	less
8(5)	The amount of possessions the average $\chi_{\mu}$ person has	greater	5	4	3	2	1	less
8(6)	People in the same family liking each $2/\rho$ other and having respect for each other	greater	5	4	3	2	l	less
* 8(7)	Freedom in attitudes to sexual behaviour's by men and women	greater better	5 5	4 4	3 3	2 2	l l	less worse
8(8)	The amount of violence and 2/15 lawlessness	greater	5	4	3	2	1	less
8(9)	The amount of noise and pollution	greater	5	4	3	2	1	less
8(10 <b>)</b>	The amount of stress that people feel 2	greater	5	4	3	2	1	less
* 8(11)	The amount of freedom as to what can be shown or written about in the cinema, on TV, and in newspapers, magazines and books	greater better	5 5	4 4	3 3	2	1 1	less worse
* 8(12)	The extent to which ordinary people have ' a say in Government decisions	greater better	5 5	4 4	3 3	2	] 1	less worse
* 8(13)		greater better	5 5	4 4	3 3	2	1 1	less worse

RECOVER CARDS A AND B

.

C.,

Q.9a) We have asked groups of people what they think will happen in the future, and have also taken certain statements from the press and television. As I read them out, please say how much you agree or disagree with each one. All the statements are about what might happen over the next 15 years.

(CARD C)

b) TO BE ASKED ONLY FOR ITEMS MARKED \*

Do you think that if this happened it would be a good thing or a bad thing on the whole, and how good or bad?

(CARD D)


- 9(1) The average working week will have been reduced to 30 hours.
- 9(2) There will be double the present number of university students.
- 9(3) Women will be entirely equal with \* men in the education they get, the jobs they do, and the pay they get for similar jobs.
- 9(4) Many people will need to be retrained several times in their working lives to keep up with changes in their jobs.
- 9(5) Immigrants will be accepted as
   \* entirely equal with British
   people in all kinds of jobs.
- 9(6) Most men will retire from work before they are 60.
- 9(7) Strikes will have become very rare.
- 9(8) The average standard of living will be at least double what it is now.
- 9(9) Most people will live in blocks \* of flats with many floors.
- 9(10) There will be new kinds of home machinery, such as robots to do the house cleaning or cooking.
- 9(11) There will still be people living in slums.
- 9(12) People will go abroad much more than at present.
- 9(13) Every family will have a car.
- 9(14) Every family will have a telephone.

2/24	Agree	5	4	3	2	1	Disagree
2/25	Agree	5	4	3	2	1	Disagree
8 36	Agree Good	5	<u>4</u> 4	<u>3</u> 3	2	1 1	Disagree Bad
a lak	Agree	5	4	3	2	1	Disagree
2  30 2  30	Agree Good	5 5	4 4	3	2	1 1	Disagree Bad
2/EI	Agree	5	4	3	2	1	Disagree
2.00	Agree	5	4	3	2	1	Disagree
	Agree		4	3	2	1	Disagree
	Agr <b>e</b> e Good	5 5	4	3	2	1	Disag <b>r</b> ee Bad
: [26	Agree	5	4	3	2	1	Disagree
	Agree	5	4	3	2	1	Disagree
	Agree		4	3	2	1	Disagree
	Agree		4	3	2	1	Disagree
2 UN	Agree	5	- 4	3	2	1	Disagree

29

.. ..... . .

- 9(15) Boys and girls of 15 will be much \* less under the control of their parents than at present.
- 9(16) Only half as many people as now \* will claim to have any religious faith.
- 9(17) Men and women will take equal shares in house work and in looking after children.
- 9(18) Many couples won't bother to get \* married.
- 9(19) Old and retired people will be neglected by their families.
- 9(20) People will expect the State to provide everything they need.
- 9(21) There will be more drug <u>addiction</u> than there is now.
- 9(22) Doctors will be able to cure all forms of cancer.
- 9(23) The average person will expect to live to be 100 years old.
- 9(24) Most main roads will be choked with cars at nearly all times of day
- 9(25) Nearly all local traditions and customs will have died out.
- 9(26) Petrol engines in cars will have been replaced by another sort of motor that doesn't make harmful or unpleasant fumes.
- 9(27) Noise from road traffic and aircraft will be much worse than at present.
- 9(28) The population of Britain will be \* at least 25% bigger than it is now.
- 9(29) There will be twice as many official forms for the average person to fill in as there are now.
- 9(30) There will be a computerised Government register of all the people in Britain with all their personal details like Income Tax coding, Social Security benefits, medical history and police records (if they have any).



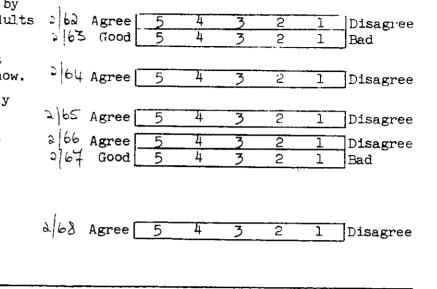
31

J.6869

- 9(31) Some major national decisions will \* be taken not by Parliament but by a national poll in which all adults will be able to vote.
- 9(32) There will be many more protest demonstrations than there are now.
- 9(33) The British police will normally carry guns when on duty.
- 9(34) All forms of censorship will be \* abolished.
- 9(35) An ordinary person who has a complaint against a Government body will be more likely to be successful than at the present.

#### RETRIEVE CARD BOOKLET

- Q.10 How old were you when you finished your full-time education?
- Q.11 What was your father's occupation when you were 15?



15 or less

Still at school or college

16-18

19**-**23 24 or over

0.U.0	
	1/60
	ł

1

2 ろ 4

5

J.6869

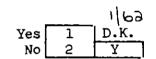
- Q.12a) Suppose that your local (borough or district) council were about to take some decision of which you very strongly disapproved. Do you think there is anything you could do to stop this being done?
  - b) IF YES. What sort of thing could you do to stop it? Anything else?

		161
Yes	1	D.K.
No	2	Y

0.	υ.	0.

Q.13a) Suppose Parliament were about to take some decision of which you very strongly disapproved. Do you think there is anything you could do to stop this being done?

b) IF YES. What sort of thing could you do to stop it? Anything else?





Q.14a)	J.6869 - 8 - Suppose that you have some minor trouble with the police, say a minor offence or a parking ticket; do you think you would be given equal treatment - that is to say, would you be treated as well as any-	Yes 1 <u>D. K.</u> No <u>2</u> Y
b)	one else? If you explained your point of view to the police officers, what effect would this have; would they give your point of view serious consideration, would they only pay a little attention, or would they ignore what you had to say?	Serious consideration 5 124 Little attention 4 D.K. Ignore 3 X
Q.15a)	Suppose that you had a problem which you had to take to a government office, say the Ministry of Social Security or the Inland Revenue. Do you think you would get equal treatment - I mean, do you think you would be treated as well as any- one else?	Yes 1 D.K. No 2 Y
b)	If you explained your point of view to the officials, what effect would this have; would they give your point of view serious conisderation, would they pay only a little attention, or would they ignore what you had to say?	Serious consideration 5 158 Little attention 4 D.K. Ignore 3 X
Q.16a)	Have you lived in Britain throughout the last 15 years (apart from short periods abroad such as holidays or business journeys)? <u>IF 'NO' ASK 25b)</u>	Yes to a) 4 (Less than 5 years 3 b) ( 5-9 years 2 ( Over 10 years 1
b)	How many years in the last 15 years have you lived abroad?	
Q.17a)	What political party did you vote for in the General Election? (IF OTHER, SPECIFY)	Lib 3 Other
b)	IF DID NOT VOTE, TOO YOUNG OR REFUSES, ASK What political party are you inclined to support? (CODE IN SAME BOX AS FOR 24a))	Too young/did not vote X Refused Y

0		CLASS	IFICATION DATA RS/FWC/004/370
INFORMANT DETAILS	Code	Col ]	IF H/H EMPLOYMENT CODE 7 OR 8 IS RINGED OR IF THERE IS NO
lu-			CHIEF WAGE EARNER THE FOLLOWING DETAILS RELATE TO THE
Exact Age "ウー	34 -		HEAD OF HOUSEHOLD
35-	24 ろ		IF H/H EMPLOYMENT CODE 9 IS RINGED THE FOLLOWING DETAILS
			RELATE TO CHIEF WAGE EARNER
- HOUSEHOLD STATUSManHead of Househo			OCCUPATION (include present part time occupation for widow/retired/
Not Head	×-	2	pensioner)
Woman-Housewife	0	,16?	
Not Housewif	₽   1 		
MARITAL STATUSMarried	2		Enter any professional gualifications/apprenticeships served for present occu- pation
Single (including separated widowed and divorced)	3	パモン	
	<u> </u>		
WORKING—ALL INFORMANTS— Full time (30+ hours)	4		
Part time (under 30 ho	urs) 5	154	INDUSTRY
Not working	6		
OCCUPATION OF INFORMANT			
			If belongs to any one of the groups below ring a code and write in the number of employees/staff for which responsible
	—		Self employed Y — No of employees
NDUSTRY OF INFORMANT			Manager senior (see F.W. manual) X
······	_		Manager junior (see F.W. manual) O
			If code X or O Size of firm/establishment Clerk of works/Foreman/Chargehand/
HEAD OF HOUSEHOLD IS-	Er	nploy-	If code X Q or 1
		ment code	Number of staff for whom responsible
CULL TIME FAIRLOVER			Net income of Head of Household or CWE SOCIAL GRADE OF
FULL-TIME EMPLOYED		7	HAND CARD
PART-TIME EMPLOYED/UNEMPLOYED/ RETIRED/WIDOWED/PENSIONER	SICK/		Which of these comes £450 Y CHIEF WAGE EARNER
With income from all sources (salary private i			closest to your £650 X (his/her) income £850 0
private pension disablement pension compen etc.) coming to £7 a week or over	sation	8	that is after £1050 1 AB 4
			deducting income£12502C13tax national£16503C22
PART-TIME EMPLOYED/UNEMPLOYED/ RETIRED/WIDOWED/PENSIONER	SICK/		insurance pension E2000 4
With income from all above sources coming	to <i>less</i>		schemes and so £2500 or over 5 DE L i on? Refused 6
then ET a week		9	Do not ask 16-20 Don t Know 7 vear old unless Under 21 8
F H/H EMPLOYMENT CODE \$ 18 RINGE	_		year old unless Under 21 8 Head of Household
PLEASE ENTER EACH MEMBER OF THE HO HOLD AGED 21 YRS AND OVER DO NOT			COMPOSITION OF HOUSEHOLD Adults 16+
LANDLORD/LANDLADY & FAMILY-			
Sex Member is	<b>F</b> ai	ter Y	0-4 (71)
(ring) Age Relationship to FT PT	Non for	Chief	Total
M F Informant ear-ear		age rner	
4 5 Informant 6 7	8		DAY (ring) M1 T2 W3 Th4 F5 S6 Su7 DATE / /7 $^{ m O}$
4 5 6 7	8		
4 5 6 7	8		QUOTA DISTRICT- 1'2, OFFICE USE
4 5 6 7	8		190 76 100 No 6 8 6 0 74-
4 5 6 7	8		INVESTIGATOR S No 1-10 - 6 JOB No 6 8 6 9 74-
		<b>/</b>	

DECLARATION I DECLARE THAT THE INFORMANT WAS UNKNOWN TO ME UNTIL THE INTERVIEW TOOK PLACE AND THAT THIS QUESTION-NAIRE HAS BEEN CONDUCTED ACCORDING TO THE MANUAL AND HAS BEEN CHECKED SIGNED

IN BLOCK CAPITALS

NAME OF INFORMANT Mrs/Miss

HOME ADDRESS

Initials

WHERE INTERVIEWED

HOME 1

WORK 2

**ELSEWHERE 3** 

IF AT WORK-ADDRESS

July\_1970 5 6869 What the future will be like in Britain Editing and coding Instructions These instructions are in addition to the signposting on the questionnaine and the instructions in the manual Description Inotes lodo Instandions Education eq. better, more schools 3a) Code in codine box from 9 Ta) the following int 1 Standard of Living eq wages up, improved 2 Standard of living, none variety in shops, prices down, wages rise faster than prices Housing eq Improved housing standards, more houses, easier montgages, lower rents, slums diminated Transport eq Road -building, better road, 4 belles public transport, traffic contine schemes Immigration (hostility shown to immigrate) or stopped. 6 Immigration (no hostility to immigranti). leg: Intrained race relations, removat of 7 Social sarvices og Improvementi in social security, welfare service etc. 8 Nealth Services equipporenents in health and

Description boll Instructions Inotes Q Medical Science eig new treatments, code in voding box from the following list 9 36) new cures, increase of the span de 9 Ta) Low and Order - Demonstrations and 0 cont. protects eq. less violence / disorder/ tiots/pitlests etc. Low and Order eq contol of organised crime, rolaberry, theft the Permissive society eq. Creater freedom 3a) code to right of box from the 17a) following hat for old customs & outdated moral codes sexual freedom, decline of maintage as an institution, here restrictions on private conduct. Liberalisation of arug laws 2 Taxes - eqtaration reduced. Overpopulation eq. Population of the country kept within bounds (no mention of monigration or howing) 4 Common market entry eg favorintle consequences of entry political unity with Europe. etc. P.70

Instanctions Instes Description Lozui 3a) lode to right of box from 5 heisune of More free time, storten morking the following list hours 7a) Old people eq. Better times for Sld 6 cont people (tinancially and otherwise) Other answers - the Nothing /DK <u>Place</u> improved relations between natione Cerechide Treland & common Racket) 8 Pohution noise, nature heas air and water pollution, less none, preservation of parture and countryside ,'smokeless zones 9 Scientific and technological advances Cother than medical) 36) lode in coding box from 1 Education og Poor educational 17b) the following het opportunitics 2 Standard of Living e.g. Prices up. knices rise taster Than wases, wage theeze etc Housing eq. hot enough progress with Stum clearance, extremente, provegages, difficult to get a house, house onererended. Transport e.g. Road Longestion, inferior train and two services Immigration (hostile) Too much 5 munigration, unnigrant birth rate Teo 070 high

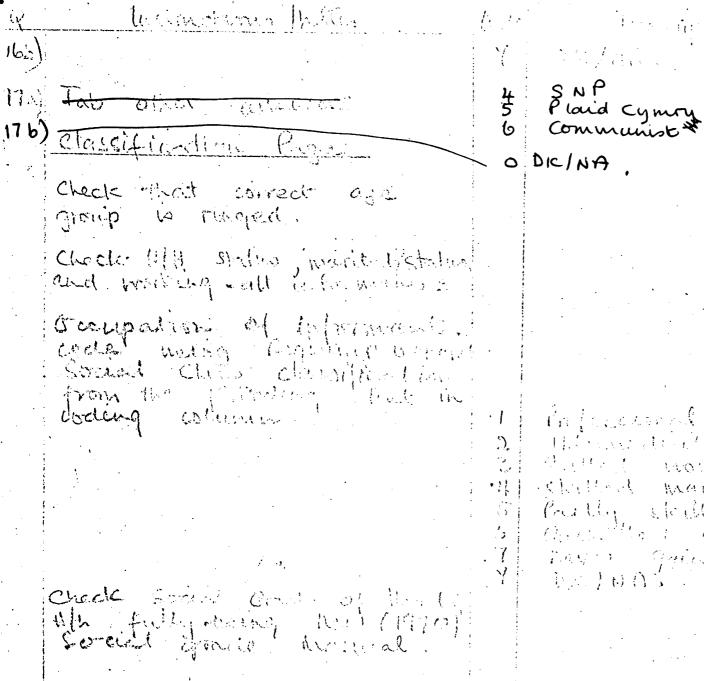
Instructions Inste lode Description 6 Immigration (no hostility) eq. Poor lode in coding box from the 36 race relations in Britain, restriction 76) forrowing hat of unnigration (if mentioned as a bad cont thing) 7 Social services eq. Social security doesn't pay enough, poor care for heedy péople étc. 8 Nealth services eq. in effectient etc. 9 Medical Science eg. Medicine gres too far (choice of sex of baby) Law and Order 19, Too much violence/ 0 disorder 1 rioto (mentioning demonstration rists, protests, students, hyppes en) haw and Order eq. Rice in chime X 3b) code to right of 17b) the following list box from 1 Permissive Society - Too much of the things mentioned as favourable at 3a/7a. Taxes. Too much fixation (income SET) or any other tox) Overpropulation eq. Population of the Tountry gets too big (chungration or housing not mentioned) Common Market entry eq. Unforstrable concequences of entry rise of parts etc. 5 heisune eq. Too much free time, shorter working hours ( unfavourably mentioned) 110

Perenpetren Instructions I hotes bola. Code to right of box from the 6 Old people eq. old people reglected 36) pensions not good enough 176) × other answers the Low nothing / DK 7 War worsened relations between nations 8 follution, noise, nature - destruction of hature ? courty side Scientifie advance - Evil effects eq. 9 unemployment resulting from computerisation - automation - new machines. 40) Code in coding box from the Specific mentions of nuclear war fortwing Specific mentions of other general 21 catactioplies - ie Day of Fully cheet Other answers DK/NA 4

Instructions Instes Inde <u>Accontion</u> 8a) On approximate line coste 3 DK/NA. 8b) On appropriate line lode 3 DK/NA On appropriate line code 3 DK INA Qa) On appropriate line code 3 DICINA 96) Y DEINA. 10) 11) code using Registian cheral Social class classification from the following hot in coding box. Professional occupations Intérmentine orcipations Ð. skilled non maninel securpations stalled manual occupations 4 Partly skilled pecupations Unskilled compations Ø Never gainfully employed DK /NA 12b) code in conting box from The 13b) following het. Coston Carriette 3 | DK/NA. ¢ ja

Instructions Instes Desamption ode DK/NA. 16/2) SNP Plaid Cymry Communist 17a) Tab other autouvers 10 176) Classification Page O DRINA. Check that correct age group is ringed. Check HIH status, marital status, and vesiling - all intermembers code using Registrar General Social Class classification from the fistionling 'lest in Professional occupation doding column Internédicité occupations skilled non-manual occupations stalled manual occupations Partly skilled occupations 5 Unskilled occupations 6 never gainfull employed DICINA. Check Social Grade of Hood & Alle fully maine new (1970)' soreiel grade marnial.

Instructions hotes Decription Corti comp of Hills, water in when to right of porces from the following Adults only Wet Adults and children 5. 15 yrs. Adults and Infants Q- 4 yrs Adults children and infants 1.1 Quota, District - vode from the following list Amen Aner. lode Lozic 40 Walsall CB Akardeen Cofc. X4 90 Wandswort LE 90 Barking LB 30 Bradford CB 24 Warring ton CB 87 West Archtord RD Oy Cardyt CB. 37 Wharfedale RD Clacton UD. 84 20 Cronvoton UD 1st digit - Planning Region 90 Croydon LE 2nd digit - area Eype. XO Glasgow Cot C. - Bridgeton 40 Havering LB 44 Hereford MB ie code O - Concerbation 4 - Orlanis 64 Kings hypen til 7 - Rurah . 20 Livépperse CEL - Waverline XO. Milliophie S.B. 87 Panärik CD The glumowith CB-Reading CB 54 Rushder US 34 Shattberne PD Louis 14 Trasidice CB



Information concernations Information concernations

Pristlend manual orangestions Pristly studied occupations Charles a correspondences payers quicked employed built NOS