Millennium Cohort Study Second Survey:

CAPI Questionnaire Documentation

Version 1

Prepared by
Mary Londra, Lisa Calderwood
and the Millennium Cohort Team

November 2007



Centre for Longitudinal Studies

Bedford Group for Lifecourse & Statistical Studies Institute of Education, University of London



Contents

| INTRODUCTION | . 3 | |
|--|-----------------|----|
| STRUCTURE OF THE QUESTIONNAIRE | . 3 | |
| QUESTIONS AND ANSWERS | . 5 | |
| ROUTING INSTRUCTIONS | . 5 | |
| Textfills | . 5 | |
| CHECKS | . 6 | |
| USING THIS QUESTIONNAIRE WITH THE DATA | . 6 | |
| MAIN RESPONDENT | . 8 | |
| Household Module | . 8 | |
| MODULE A: PARENTAL SITUATION | 20 | |
| MODULE B: PARENTING ACTIVITIES | 32 | |
| MODULE D: CHILD'S HEALTH | 41 | |
| MODULE E : CHILDCARE | 57 | |
| MODULE F: GRANDPARENTS AND FRIENDS | 69 | |
| MODULE G: PARENT'S HEALTH | 76 | |
| MODULE H: SELF-COMPLETION | 83 | |
| MODULE J: EMPLOYMENT, INCOME AND EDUCATION | 04 | |
| MODULE K: HOUSING AND LOCAL AREA | 32 | |
| MODULE L: OTHER MATTERS | 42 | |
| MODULE M: EMPLOYMENT HISTORY | | |
| MODULE N: Older Siblings | | |
| MODULE QX: NEW FAMILIES 1 | | 8 |
| APPENDIX A: CHECKS1 | 92 Deleted: 19 | 0 |
| PARTNER RESPONDENT 1 | 94, Deleted: 19 | 2 |
| MODULE A: PARENTAL SITUATION1 | 94 Deleted: 19 | 2 |
| MODULE B: PARENTING ACTIVITIES | 99 Deleted: 19 | 7 |
| MODULE F: GRANDPARENTS AND FRIENDS | T Deleted: 10 | Q |
| Module G: Parent's Health2 | 08, | • |
| MODULE H: SELF-COMPLETION | 13, | |
| MODULE J: EMPLOYMENT, INCOME AND EDUCATION | · | 1 |
| MODULE L: OTHER MATTERS | | 4 |
| MODULE M: EMPLOYMENT HISTORY | Deleteu. 23 | 8 |
| PROXY QUESTIONNAIRE | \ | 1 |
| Module APX: Parental Situation2 | | 2 |
| MODULE FPX: GRANDPARENTS AND FRIENDS2 | | 2 |
| MODULE GPX: PARENT'S HEALTH | | 6 |
| MODULE LPX: OTHER MATTERS | Dolotod: 24 | .9 |
| ALI ENDIA A. CHECKS | Deleted: 26 | 2 |
| | Deleted: 26 | 3 |

Introduction

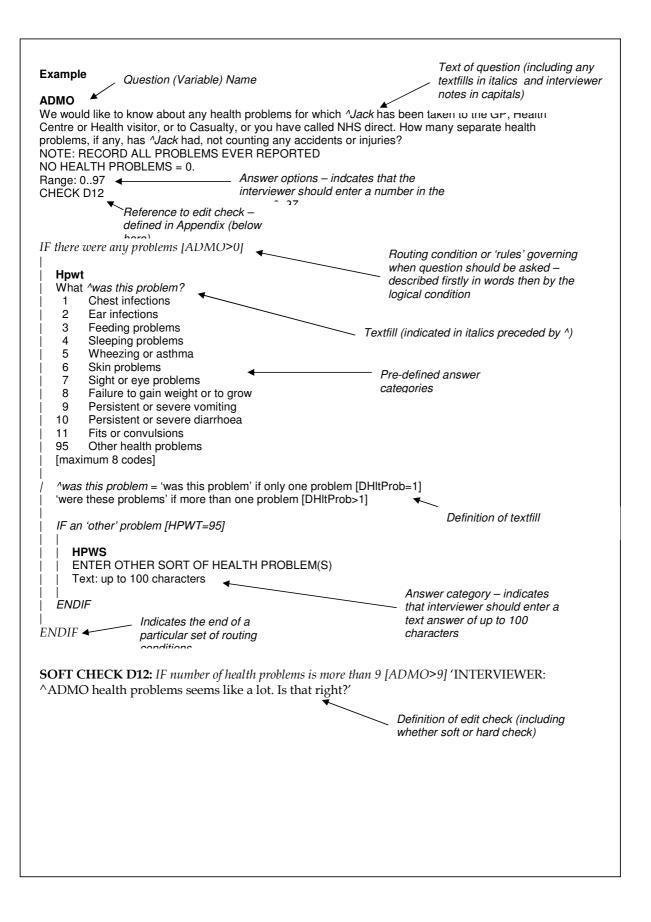
The second sweep of the Millennium Cohort Study ('Child of the New Century') was carried out using computer assisted personal interviewing (CAPI) and computer assisted self-interviewing (CASI). The survey instrument is a computer program written in a software package called Intuitive. For reasons of consistency between Sweep 1 and the forthcoming Sweep 3, the original paper representation of the CAPI and CASI instruments supplied by NOP (the survey contractor for Sweep 2) was not used. thus this document was derived to use the same CAPI naming convention and layout as in Sweeps 1 and 3. The original document as supplied by NOP is available in the Technical Report.

Structure of the questionnaire

The CAPI questionnaire for MCS Sweep 2 is divided into modules of questions according to topic. Interviews were conducted with both parents of the cohort baby (where resident). The mother was usually the 'main' respondent and the father or mother's partner was usually the 'partner' respondent. Some modules of the questionnaire were asked to both main and partner respondents; others were asked to only one of them. In this document the heading of each module gives the module title and indicates to which respondent it was asked.

Each module contains a list of all the questions (and answer options) that are included in that module and the routing conditions or 'rules' which govern when a particular question should have been asked. In some cases the text of a particular question may vary automatically to take account of particular circumstances of the respondent using a 'textfill'. These possible different wordings are defined along with the circumstances in which they were used. Most modules also contain edit checks, which highlight to the INTERVIEWER: any inconsistent or unusal answers in order that they could resolve/check them with the respondent. These are referenced in the main part of the documentation and defined in detail in Appendix A.

An example of the layout is given below.



Questions and Answers

In CAPI, rather than being numbered, questions are given a unique name — this name is usually derived from the content of the question. Questions are identified by their bold formatting. The text of the question that should be read out by the interviewer is displayed in lower case, with the end of the question usually indicated by a question mark. This may involve the interviewer reading through a list of pre-defined answers. At most questions, the respondent chooses his/her answer(s) from a pre-defined list which is either read out to him/her by the interviewer or which he/she reads from a card given to him/her by the interviewer. At other times the respondent is not offered a pre-defined choice of answer categories, instead the interviewer codes his/her spontaneous response to a pre-defined list of answers. Alternatively the interviewer may be asked to type in the answer given verbatim. At 'text' questions of this type, the number of characters allowed is limited (although interviewers can, where necessary, enter more characters in an electronic memo). At other 'OPEN' questions, there is no limit on the number of characters. Interviewer may also be asked to enter answers in the form of a date, time or number. Notes to help or instruct the interviewer are shown in upper case.

Questions at which a pre-defined list of answers is given can be split into two types: single-coded and multi-coded. Single-coded questions allow only one answer category to be chosen – unless otherwise stated, assume that the question is single-coded. Multi-coded questions are usually identified by a note to the interviewer to 'CODE ALL THAT APPLY'. At some multi-coded questions, the maximum number of codes allowed is less than the number offered. If this is the case, the maximum is stated below e.g. '[maximum 4 codes]'. In addition, at some multi-coded questions, one of the answers may be an 'exclusive code'. This means that if this answer is chosen, no others may be. These codes are identified by '[exclusive code]' after the answer category. Unless otherwise stated all questions also allow 'Don't Know' and 'Refusal' answers to be entered. Where these are not allowed, it is stated below the answers.

At various points in the CAPI program it was necessary to derive variables in order primarily to route respondents correctly to subsequent questions. In particular, several variables were derived from answers given to the household grid. These are listed at the end of the section which documents the household module. In addition, there are some derived variables listed at the beginning of the Module A which indicate key information about the main/partner respondent which is needed for routing through the questionnaire. Derived variables also occur in a number of other modules and are identified as such.

Routing instructions

Routing instructions are fully detailed in italics at appropriate points. The routing condition is both explained in words and given in terms of the logical command. The expressions '<','=', '>' are used to denote 'less than', 'equal to' and 'more than'. The term '<>' means 'not equal to'. The routing condition is displayed immediately before the first question to which it applies and is indicated by an 'IF' statement. The end of the influence of a particular routing condition is indicated by an 'ENDIF'. In some cases, where the routing is more complex a routing box is used instead of 'IF' and 'ENDIF' statements to explain when the questions are asked. For example:

ADMX to ADHS repeated for each hospital admission if more than one [ADMA>1]

or

CIPR to CICH asked to natural parents only

Textfills

Textfills are used to tailor the question wording to individual respondents circumstances (for example by including the name of their baby or using an answer they have given earlier). Textfills are indicated by ^ and the use of italics. To aid comprehension the most common version of the textfill has been included in the question text. There are some 'standard' textfills that are used repeatedly throughout the questionnaire. These are defined below:

^Jack = 'name of baby' (e.g. Jack) if one cohort baby;

'name of first baby and name of second baby' (e.g. Sophie and Emily) if two cohort babies; 'the triplets' if three cohort babies; 'the quads' if four cohort babies; 'the quins' if five cohort babies; 'the sextuplets' if six cohort babies¹. Where questions are asked separately for each baby in a multiple birth, the name of each baby is textfilled.

^is = 'is' if one cohort baby; 'are' if more than one cohort baby.

^was = 'was' if one cohort baby; 'were' if more than one cohort baby.

'he = 'he' if one cohort baby and baby is male; 'she' if one cohort baby and baby is female; 'they' if more than one cohort baby.

'his = 'his' if one cohort baby and baby is male; 'her' if one cohort baby and baby is female; 'their' if more than one cohort baby.

^him = 'him' if one cohort baby and baby is male; 'her' if one cohort baby and baby is female; 'them' if more than one cohort baby.

^husband = 'husband' if respondent is female and is married to another person in household grid; 'wife' if respondent is male and is married to another person in household grid; 'partner' if respondent had a non-married partner in household grid. Note that this is 'blank' if has a part-time resident partner.

'partner = 'partner' if respondent had a non-married partner in household grid or a part-time resident partner; 'husband' if respondent is female and is married to another person in household grid; 'wife' if respondent is male and is married to another person in household grid.

Other textfills are used at particular questions or modules. These textfills are defined below the first question in which they are used. In some cases, the most common value of the textfill may be blank i.e. words are inserted into a question only in particular circumstances. In these cases the wording of the textfill is included in the question as normal but enclosed in brackets to indicate that it does not commonly occur.

Checks

An advantage of CAPI questionnaires is that checks can be included in the program to alert interviewers when an unlikely or impossible response has been entered. Hard checks can be used to prevent logical inconsistency (for example so that a child cannot be older than is/her parents). In such circumstances, a warning screen is raised to alert the interviewer to the problem. Hard checks cannot be bypassed by the interviewer, who must identify the problem and reslove the discrepenacy before proceeding. Soft checks are used to bring improbabilities to the attention of the interviewer. For example, if the birth weight of the baby is higher or lower than expected. The interviewer is instructed to investgate the improbable answer and make any necessary corrections. If the inteviewer is confident that the information given is correct, they may suppress the warning and continue with the interview. Checks are referenced at the question at which they occur and specified in detail in Appendix A

Using this questionnaire with the data

The data collection for Sweep 2 of the Millennium Cohort Study was carried out using a Intuitive CAPI questionnaire. Additional coding and editing was carried out by NOP is detailed in the Technical Report.

¹ Although the program allowed for up to 6 babies, there were no quads, quins or sextuplets in the achieved Sweep 2 sample.

Variables in the dataset are related to the CAPI question names in this document. For an explanation of the mapping between the two, you are advised to consult the document MCS Longitudinal Variable Names - explanation.doc.

As explained above, at some questions respondents were given the opportunity to choose an 'other' answer and have this answer entered as text by the interviewer. Also at 'Open' questions, the interviewer entered the answer as text. These 'other' and 'Open' text answers have been coded. Questions which were coded post-field are indicated with a bold asterisk (*) in this document. For single coded questions which were coded post-field, the code given to the 'other' answer overwrites the 'other' code chosen originally and the variable name in the data is the same as the CAPI program. For multi-coded variables which were coded post-field, the code or codes given to the 'other' answer were added to any originally chosen by the respondent and the combined codes are stored in differently named variables in the data. In this document, the names of these variables are shown in brackets after the original question name. All answers to text questions of this kind have been coded and the original text has been removed from the data. Further details of the coding and editing can be found in the accompanying Technical Report.

Main Respondent

Household Module

IDAT (IDTD, IDTM, IDTY)

Please enter the date of the interview

CTRY

Country (from feed forward)

- 1 England
- 2 Scotland
- 3 Wales
- 4 Northern Ireland

MAIS

Main respondent type (from feed forward)

- 0 Missing
- 1 Natural Mother
- 2 Natural Father
- 3 Adoptive Mother
- 4 Foster Mother
- 9 Other

PAIS

Partner respondent type (from feed forward)

- -1 Partner gave no information
- 1 Natural Mother
- 2 Natural Father
- 4 Adoptive Father
- 6 Foster Father
- 7 Step Mother
- 8 Step Father
- 9 Other
- 10 Proxy interview for natural father
- 11 Proxy interview for natural mother
- 99 No partner

FFSP

Main respondent has sight problems (from Feed Forward)

- 1 Sight problem
- 2 Blind
- 3 No sight problem (include problems corrected by glasses/contact lenses)

STAT

Partner status (from Feed Forward)

- -1 Not applicable
- 1 No partner at MCS1 Partner alive
- 2 No partner at MCS1 Partner dead
- 3 Full-time partner at MCS1 interviewed
- 4 Part-time partner at MCS1 interviewed
- 5 Full-time partner at MCS1 not interviewed
- 6 Part-time partner at MCS1 not interviewed
- 7 Status unclear

FEAC

Economic activity (from Feed Forward)

- 1 In a job and currently working
- 2 On maternity/paternity/parental leave from a job
- 3 Self-employed
- 4 Full-time student
- 5 Looking after home and family
- 85 Doing something else

BSKL

Basic skills problems (from Feed Forward)

- 1 Had basic skill problem
- 2 No problem

FFCC

Childcare type (from Feed Forward)

- -1 Not working no care
- 1 Respondent his herself
- 2 Husband Wife Partner
- 4 Your Mother
- 6 Your partner s mother
- 10 Other relative
- 11 Friend neighbour
- 14 Registered childminder
- 15 Unregistered childminder
- 16 Workplace College day nursery creche
- 17 Local authority day nursery creche
- 18 Private day nursery creche
- 20 not working main care nk
- 21 not working no care
- 95 unspecified

Millennium Cohort Study Second Survey: CAPI Questionnaire Documentation

CNUM - CREL is repeated for each Cohort Member

CNAM

Cohort Child's Name

CSEX

Cohort Child Sex

CDOB (CDBD, CDBM, CDBY)

Cohort Child Date of Birth

NOHH

First, I'd like to ask a few questions about yourself and the people who live here. Please remember that all the answers you give will be completely confidential. Including yourself, how many people live here regularly as members of this household?

Range: 2..18

PNAM to PJOB repeated for each person in the household [except cohort members]

PNAM

INTERVIEWER: ENTER FIRST NAME – ASK IF NECESSARY Text

PSEX

INTERVIEWER: CODE SEX

- 1 Male
- 2 Female

PDOB (PDBD, PDBM, PDBY)

^And now yourself. What is your date of birth?/What is ^PNam's date of birth? DATE

```
IF date of birth is not known
|
| PAGE
| Do you know ^name given at PNam's age last birthday?
| Range: 0..997
|
ENDIF
```

CREL

CARD H1

What is your relationship to *\'Jack*?/What is *\'name given at PNAM's* relationship to *\'Jack*?

INTERVIEWER: PROMPT OR CHECK IF NECESSARY: So, ^name given at PNAM is ^Jack's ...?

CODE ONE ONLY

NOTE: BLOOD RELATIONSHIPS TAKE PRIORITY OVER FOSTERING

- 1 Husband/Wife
- 2 Partner/Cohabitee
- 3 Natural son/daughter
- 4 Adopted son/daughter
- 5 Foster son/daughter
- 6 Step-son/ step-daughter/ Child of (current/previous) partner
- 7 Natural parent
- 8 Adoptive parent
- 9 Foster parent
- 10 Step-parent/partner of parent
- 11 Natural brother/Natural sister
- 12 Half-brother/Half-sister
- 13 Step-brother/Step-sister
- 14 Adopted brother/Adopted sister
- 15 Foster brother/Foster sister
- 16 Grandchild
- 17 Grandparent
- 18 Nanny/au pair
- 19 Other relative
- 20 Other non-relative

PREL

CARD H1

And what is ^name given at PName's relationship to ^you?

INTERVIEWER: PROMPT OR CHECK IF NECESSARY: So, ^name given at PName is ^your...?

CODE ONE ONLY

NOTE: BLOOD RELATIONSHIPS TAKE PRIORITY OVER FOSTERING

- 1 Husband/Wife
- 2 Partner/Cohabitee
- 3 Natural son/daughter
- 4 Adopted son/daughter
- 5 Foster son/daughter
- 6 Step-son/ step-daughter/ Child of (current/previous) partner
- 7 Natural parent
- 8 Adoptive parent
- 9 Foster parent
- 10 Step-parent/partner of parent

Main Respondent Household Module

11

```
Natural brother/Natural sister
11
12
    Half-brother/Half-sister
13
     Step-brother/Step-sister
     Adopted brother/Adopted sister
     Foster brother/Foster sister
16
     Grandchild
17
     Grandparent
     Nanny/au pair
18
19
    Other relative
20
    Other non-relative
IF age is greater than 15 (Page>15)
  PIOB
  ^Can I check, are you currently in paid work or not?
  NOTE IF ON LEAVE, CODE 'Yes'
   1
       Yes
   2
       No
ENDIF
Ask SMAR after name of respondent entered at PNAM
SMAR
Is .... (NAME ENTERED AT PNAM) the same respondent as the previous main
respondent .... (^FED FORWARD NAME OF MAIN RESPONDENT LAST TIME
(FFMNAME))?
 1 Yes
 2No
IF different main respondent OR same main respondent who didn't report sight problems at
previous sweep [SMAR=2 OR SMAR=1 AND FFSP=3]
  REPR
  Can I just check whether you will have any problems reading these cards because
  you are unable to see properly, even with glasses on?
       Yes - has sight problem
  1
  2
       Yes - blind
  3
       No - no sight problem (include problems corrected by glasses/contact lenses)
ENDIF
IF not same respondent as previous maim respondent [SMAR=2]
Main Respondent
Household Module
                                                                              12
```

| | MRNH INTERVIEWER RECORD (PROBE IF NECESSARY): Main respondent is no longer in the household because Deceased Separated/divorced Long term absence e.g. hospital |
|---------------------|--|
| | 4 Other reason (SPECIFY) IF other answer [MRNH=4] MRNY |
| | MRNX SPECIFY OTHER REASON Text |
| | PSPD, PSPM, PSPY Would you mind telling me, when did {main respondent} {die/leave}? Date: |
| IF | NDIF respondent has a husband/wife/partner AND had a partner at MCS1 (PREL=1,2 AND AT~=1,2) |
| | SPAR INTERVIEWER: Is respondent's partner (PNAM) the same as partner at last interview (^FED FORWARD NAME OF PARTNER FROM PREVIOUS SWEEP)? 1 Yes 2 No |
| | IF not same partner as previous partner or doesn't have a partner now but had a partner at previous sweep [SPAR=2 OR PREL~=1,2 AND STAT=3,5] |
| | PRNH READ OUT: The last time we spoke to you (Partner name) was living here. Please can you tell me, is he/she no longer in the household because 1 Deceased 2 Separated/divorced 3 Long term absence (e.g. hospital) 4 Main respondent was previous partner 5 Other (specify) |

| IF other answer [PRNH=4] |
|---|
| PRNX SPECIFY OTHER REASON Text |
| |
| |
| PDSD, PDSM, PDSY Would you mind telling me when (^NAME OF PARTNER FROM MCS1) died? Date |
| |
| |
| PTSM, PTSY Would you mind telling me when (^NAME OF PT PARTNER FROM MCS1) died? Date |
| |
| ENDIF |
| ENDIF IF respondent does not have a partner in HH and partner was present at MCS1 and have took up that partner has died (PREL == 1.2 AND STAT= 2.44/5 AND PRNIM == 1) |
| hasn't told us that partner has died (PREL~=1,2 AND STAT=3/4/5 AND PRNH~=1) |
| PTPC (The last time we came to speak to you (^NAME OF PT PARTNER) was living here only one or two days a week). We would like to interview ^Jack's ^father if ^he ever lives here, so can I just check, does ^he live here at all, even if it's only for one or two days a week? 1 Yes 2 No |
| IF partner not resident part-time (PTPC=2) |
| NREL I'd like to ask you a few more questions about your relationship with Cohort |
| Main Respondent |

| Millennium Conort Study Second Survey: CAPI Questionnaire Documentation |
|---|
| Child's father. Which of these best describes your relationship? 1 Married 2 Separated 3 Divorced 4 Closely involved 5 Just friends 6 Not in any relationship ENDIF |
| ENDIF |
| PSFM Can I just check, when did ^PARTNER FROM MCS1 stop living with you full-time/part-time? ENTER MONTH AT THIS QUESTION I January February March April May June July August September October November December |
| PSFY Can I just check, when did ^PARTNER FROM MCS1 stop living with you full-time/part-time? ENTER YEAR AT THIS QUESTION Range IF any partner in the household [PREL= 1, 2] |
| PRAW Is (NAME OF PARTNER) living away from home at the moment? 1 Yes 2 No |

Main Respondent Household Module

| PRUN

| IF away from home at the moment (PRAW=1)

```
Will (NAME OF PARTNER) be living away from home until Cohort child is 3
  | years, 3 months?
  | 1 Yes
 | 2 No
  ENDIF
 IF not away from home at the moment/not away until child is 3 years, 3 months
| (PRAW=2 OR PRUN=2)|
    PRAB
    Is (NAME OF PARTNER) able to do an interview himself/herself?
    1
         Yes can do interview
         No cannot understand/answer due to language problems
         No cannot understand/answer as incapacitated
    3
  ENDIF
ENDIF
```

HLAN

Can I just check - is English the language usually spoken at home? IF YES, PROBE Is that English only, or other languages as well?

- 1 Yes English only
- 2 Yes English and other language(s)
- 3 No other language(s) only

IF language usually spoken at home is English and other language or another language [HLAN=2, 3]

OLAN

Which other language(s) are spoken at home?

CODE ALL THAT APPLY

- 1 Welsh
- 2 Gaelic
- 3 Urdu
- 4 Punjabi
- 5 Gujarati
- 6 Hindi
- 7 Bengali
- 8 Sylheti
- 9 Cantonese
- 10 Somali
- 11 Tamil

```
12
      Turkish
      Kurdish
  13
  14
      Arabic
  95
      Other
  IF another language [OLAN=95]
    OLAS
    INTERVIEWER: TYPE IN OTHER LANGUAGE(S) USUALLY SPOKEN AT
  | Text
  ENDIF
  OLAW
  Who speaks other languages?
 CODE ALL THAT APPLY
 1 Mother/mother figure
 2 Father/father figure
  3 Cohort child
  4 Other household members
 IF other languages spoken by cohort chid (OLAW=3)
    BENG
    Does {jack} read/understand a story (read in) in English?
    1 Yes
  | 2 No
 ENDIF
ENDIF
```

MNCR

Can I just check, who has the main responsibility for caring for Cohort child? CODE ONE ONLY

- 1 ^person1
- 2 ^person2
- 3 ^person3
- 4 ^person4
- 5 ^person5
- 6 ^person6
- 7 ^person7
- 8 ^person8

Millennium Cohort Study Second Survey: CAPI Questionnaire Documentation

- 9 ^person9
- 10 *^person10*
- 11 ^person11
- 12 *^person12*
- 13 *^person13*
- 14 *^person14*
- 15 *^person15*
- 16 *^person16*
- 17 *^person17*
- 18 *^person18*

HEND

INTERVIEWER: YOU MUST NOW CONDUCT THE FOLLOWING INTERVIEWS:

- ^A Main interview with ^name of main respondent
- ^A partner interview with ^name of partner respondent (if applicable)
- ^A Proxy partner interview about ^name of partner respondent (if applicable)

Millennium Cohort Study Second Survey: CAPI Questionnaire Documentation

Module A: Parental Situation

FCIN

I'd now like to ask you some questions about your family situation.

Can I just check what is your current legal marital status? INTERVIEWER – RUNNING PROMPT

- 1 Legally separated
- 2 Married, 1st and only marriage
- 3 Remarried, 2nd or later marriage
- 4 Single never married
- 5 Divorced
- 6 Widowed

CHECKS A1-A5

IF in England and new respondent [CTRY=1 AND SMAR=2]

ETHE

CARD A1

Which of the groups on this card do you regard yourself as belonging to?

- 1 White British
- 2 White Irish
- 3 Any other White background
- 4 Mixed White and Black Caribbean
- 5 Mixed White and Black African
- 6 Mixed White and Asian
- 7 Any other mixed background
- 8 Asian/Asian British Indian
- 9 Asian/Asian British Pakistani
- 10 Asian/Asian British Bangladeshi
- 11 Any other Asian background
- 12 Black/Black British Caribbean
- 13 Black/Black British African
- 14 Any other Black background
- 15 Chinese
- 16 Any other

ELSEIF in Wales and new respondent [CTRY=2 and SMAR=2]

ETHW

CARD A

Which of the groups on this card do you regard yourself as belonging to?

Main Respondent Module A: Parental Situation

20

```
White - Welsh
   1
       White - other British
   2
       White - Irish
   3
       Any other White background
       Mixed - White and Black Caribbean
   6
       Mixed - White and Black African
   7
       Mixed - White and Asian
   8
       Any other mixed background
   9
       Asian/Asian British - Indian
  10
       Asian/Asian British - Pakistani
  11
       Asian/Asian British - Bangladeshi
  12
       Any other Asian background
  13
       Black/Black British - Caribbean
       Black/Black British - African
  14
  15
       Any other Black background
  16
       Chinese
  17
       Any other
ELSEIF in Scotland and new respondent [CTRY=3 AND SMAR=2]
  ETHS
  CARD A3
  Which of the groups on this card do you regard yourself as belonging to?
       White - Scottish
   2
       White - other British
   3
       White - Irish
   4
       Any other White background
   5
       Any mixed background
       Asian/Asian Scottish/Asian British - Indian
   6
       Asian/Asian Scottish/Asian British - Pakistani
   7
   8
       Asian/Asian Scottish/Asian British - Bangladeshi
  9
       Any other Asian background
  10
       Black/Black Scottish/Black British - Caribbean
       Black/Black Scottish/Black British - African
  11
       Any other Black background
  12
  13
       Any other background
       Any other Black background
  14
       Chinese
  15
  16
       Any other
ELSEIF in Northern Ireland and new respondent [CTRY=4 AND SMAR=2]
  ETHN
  CARD A4
Main Respondent
```

```
Which of the groups on this card do you regard yourself as belonging to?
       White
   2
       Chinese
       Irish Traveller
   3
       Indian
   5
       Pakistani
   6
       Bangladeshi
   7
       Black Caribbean
       Black African
   8
       Black Other
  10
       Mixed ethnic group
       Any other ethnic group
  11
ENDIF
IF belongs to any 'other' ethnic group [ETHE =3,7,11,14,16 OR ETHW =4,8,12,15,17 OR
ETHS =4,5,9,12,13 OR ETHN =9, 10,11]
  ETHX
  INTERVIEWER: TYPE IN OTHER ANSWER
  Text:
ENDIF
IF natural parent with a new partner since MCS1 who they have married [(STAT=1,2 OR
SPAR=2) AND PREL=1]
  LIBM
  Did you and \langle Jack's father live together before you got married?
       Yes
   1
       No
   2
ENDIF
IF natural parent with a new partner since MCS1 who they live with without being married
or lived together before marriage (((STAT=1,2 OR SPAR=2) AND PREL=2) OR LIBM =1)]
  LIYR
  When did you and \`Jack's father start living together?
  ENTER YEAR
  Range: 2001...2005
  LIMT
When did you and \langle Jack's father start living together?
Main Respondent
Module A: Parental Situation
                                                                                 22
```

```
ENTER MONTH
      January
   2
       February
   3
       March
       April
   5
       May
   6
       June
   7
      July
   8
      August
   9
       September
  10
       October
  11
       November
  12
       December
  HARD CHECK A7
ENDIF
IF natural parent with a new partner since MCS1 who they have married [(STAT=1,2 OR
SPAR=2) AND PREL=1]
  MAYR
  When did you and \`Jack's father get married?
  ENTER YEAR
  Range: 2001...2005
  MAMT
  When did you and ^Jack's father get married?
  ENTER MONTH
  1 January
  2
       February
       March
  3
  4
       April
  5
       May
  6
       June
  7
       July
  8
       August
  9
       September
       October
  10
  11
       November
  12
      December
  CHECK A8
ENDIF
```

Main Respondent Module A: Parental Situation

```
IF Lone Parent at MCS1 and MCS2 [STAT=1,2 AND PREL<>1,2]
  ANLI
  Can I just check, have you lived with anyone for 1 month or more at any
  time since MCS1?
 1 Yes
 2 No
| IF lived with a partner since MCS1 [ANLI =1]
 | LIPN
How many partners have you lived with for one month or more?
 | Write in number...
  | Range: 1...10
REPEAT YSTA - MSTP FOR EACH PERSON LIVED WITH FOR ONE MONTH
OR MORE
 | YSTA
| | Thinking about the (first) person you lived with since MCS1, when did
  | you start living with them?
  | ENTER YEAR
| Range: 2001...2005
  | MSTA
 | ENTER MONTH
 | 1
         January
  | 2
         February
  | 3
         March
         April
  | 4
  5
         May
    6
         June
    7
         July
    8
         August
         September
    9
    10
         October
    11
         November
    12
         December
    CHECK A7
 | YSTP
  Thinking about the (first) person you lived with since MCS1, when did
| | you stop living with them?
| Range: 2001...2005
```

-

```
| MSTP
  | ENTER MONTH AT THIS QUESTION
 | 1
         January
  | 2
         February
    3
         March
    4
         April
    5
         May
    6
         June
    7
         July
    8
         August
    9
         September
    10
         October
    11
         November
    12
         December
    CHECK A9
  ENDIF
ENDIF
IF currently Lone Parent {PREL=2 AND PREL<>1,2]
  CLPY
  When did your current period of lone parenthood start?
  ENTER YEAR
  Range: 2001...2005
  CLPM
  When did your current period of lone parenthood start?
  ENTER MONTH
   1
      January
   2
      February
   3
      March
   4
      April
   5
      May
   6
      June
   7
      July
   8
      August
   9
      September
  10
      October
  11
      November
  12
      December
```

ENDIF

```
IF both natural parents in household [CREL=7 AND CREL=7]
 LPSI
 Can I check, have you been looking after ^Jack as a lone parent for a period
 of a month or more at any time since ^Jack was 9 months old?
 LONE PARENTHOOD BECAUSE YOU WERE NOT LIVING WITH A
  PARTNER AT THAT TIME IF RESPONDENT WAS LIVING WITH A
  PARTNER WHO WAS TEMPORARILY AWAY, CODE 'No'
   1
      Yes
   2
      No
REPEAT LPSY - APLP FOR EACH PERIOD OF LONE PARENTHOOD
  IF has been a period of a month or more when looking after cohort baby as a lone
 parent [LPSI =1]
  | LPSY
    When did this period of lone parenthood start?
    ENTER YEAR
    Range: 1999...2005
    (When did this period of lone parenthood start?)
    ENTER MONTH AT THIS QUESTION
     1
         January
     2
         February
     3
         March
     4
         April
     5
         May
     6
         June
     7
         July
     8
         August
     9
         September
    10
         October
    11
         November
    12
         December
  | LPEY
    When did this period of lone parenthood end?
  | ENTER YEAR
  | Range: 1999...2005
```

```
| LPEM
  When did this period of lone parenthood end?
 | ENTER MONTH
     1
        January
     2
        February
     3
        March
        April
     4
     5
        May
     6
        June
     7
        July
     8
        August
     9
        September
    10
        October
    11
        November
    12
        December
    CHECK A10
 ENDIF
 APLP
 Did you have another period of lone parenthood after this one?
 1 Yes
 2 No
ENDIF
```

ASK APSI-APMT TO ALL NATURAL PARENTS AND REPEAT FOR EACH COHORT CHILD

APSI

Have you and ^Jack lived apart at all since ^Jack was nine months old?

- 1 Yes
- 2 No

IF have lived apart from ^Jack [APSI=1]

LOAP

For how long did you and ^Jack live apart?

INTERVIEWER: CODE WHETHER ANSWER WILL BE GIVEN IN WEEKS

OR MONTHS

- 1 Weeks
- 2 Months

Main Respondent

Module A: Parental Situation

ASK ALL NEW FOSTER AND ADOPTIVE PARENTS [SMAR=2 AND CREL=8,9]

AGLI

How old was ^Jack when he started to live with you? IF STARTED TO LIVE WITH RESPONDENT THEN STOPPED, ASK AGE OF CHILD WHEN CURRENT PERIOD OF LIVING WITH RESPONDENT BEGAN. INTERVIEWER: CODE WHETHER ANSWER WILL BE GIVEN IN MONTHS OR YEARS

- 1 Months
- 2 Years

```
IF answer given in months [AGLI=1]

| ALIM
| ENTER NUMBER OF MONTHS
| Range: 10...39
|
ENDIF

IF answer given in years [AGLI=2]
| ALIY
| ENTER NUMBER OF YEARS
| Range: 1...3
```

Main Respondent Module A: Parental Situation **ENDIF**

COPA - SEOF ASKED ABOUT NON-RESIDENT PARENT IF RESPONDENT IS THE ONLY RESIDENT NATURAL PARENT AND REPEATED ABOUT BOTH NATURAL PARENTS IF RESPONDENT IS FOSTER PARENT

IF respondent is the only resident natural parent and other natural parent has not died and is not resident part-time OR if foster parent

| , , , , , , , , , , , , , , , , , , , |
|--|
| COPA |
| Do you have any contact with <i>\`Jack'</i> is \`mother or father? |
| IF RESPONDENT IS FOSTER PARENT AND DOES NOT HAVE |
| CONTACT BUT ^Jack DOES HAVE CONTACT, CODE AS 'YES' |
| 1 Yes |
| 2 No |
| |
| IF in contact [COPA=1] |
| |
| How much interest would you say <i>he shows in Jack</i> . Is <i>he</i> |
| READ OUT |
| 1 very interested, |
| 2 somewhat interested, |
| 3 not very interested, |
| 4 or, not at all interested? |
| |
| SEOF |
| CARD A5 |
| How often does <i>he</i> see <i>Jack</i> ? |
| 1 Every day |
| 2 5-6 times a week |
| 3 3-4 times a week |
| 4 Once or twice a week |
| 5 Less often but at least once a month |
| 6 Less often than once a month |
| |
| |
| ENDIF |
| |
| ENDIF |
| IF respondent is the only resident natural parent and other natural parent has not died OR |
| other natural parent is resident part-time |
| |
| • |
| Main Respondent |
| Mark La A. Danas del O'Unat'an |

```
COMA
  Does ^he contribute any money to ^Jack's maintenance?
  IF YES, PROBE: Does he make regular payments?
       Yes, regular payments
       Yes, irregular payments
   3
       No
  REFA
  How would you describe your relationship with \`Jack's father. Would
  you say it is ... READ OUT ...
       ... very friendly,
       friendly,
   3
       neither friendly nor unfriendly,
       unfriendly,
       or, very unfriendly?
ENDIF
ASK FOLO-WHFS TO FOSTER PARENTS ONLY [CREL=9]
FOLO
Do you know how much longer ^Jack will stay with you?
IF YES: PROBE How long?
INTERVIEWER: CODE WHETHER ANSWER WILL BE GIVEN IN WEEKS OR
MONTHS
    Weeks
 1
 2
    Months
    Don't know
IF answer given in weeks [FOLO=1]
  FOWK
  ENTER NUMBER OF WEEKS
  Range: 0...52
ENDIF
IF answer given in months [FOLO=2]
  FOMT
  ENTER NUMBER OF MONTHS
  Range: 0...97
ENDIF
Main Respondent
```

30

Module A: Parental Situation

RECH

Is it expected or hoped that ^he will return to ^his natural parents?

- 1 Yes
- 2 No

REFS

What was the reason for *\^{Jack* being fostered?

- 1 Parent(s) unable to cope/needed a break
- 2 Parent(s) mistreated cohort child/children or his/her/their siblings
- 3 Parent(s) ill in hospital
- 4 Parent(s) died
- 95 Other reason (PLEASE SPECIFY)

IF cohort child was fostered for another reason [REFS=95]

| WHFS
| WRITE IN OTHER REASON WHY CHILD FOSTERED
| Text
|
ENDIF

Module B: Parenting Activities

REPEAT MODULE FOR EACH COHORT CHILD

B1Pre

This section is about some of the things that you might do with *^Jack* and your family.

BERE

CARD B1

Does ^Jack go to bed at regular times?

- 1 Never or almost never
- 2 Sometimes
- 3 Usually
- 4 Always

MERE

CARD B1

Does *\langle Jack* have meals at regular times?

- 1 Never or almost never
- 2 Sometimes
- 3 Usually
- 4 Always

TVHO

Typically, how many hours a day does *\frac{Jack}* watch television or videos? Would you say READ OUT:

- 1 Not at all
- 2 Up to one hour
- 3 More than 1 hour, less than 3 hours
- 4 Or, more than 3 hours

B4INTRO

READ OUT:

The next section is about activities you may carry out with 1 Jack. We are interested in the various kinds of activities that children do with their families. I would like you to think about activities that 1 Jack might do with the family or at home. Please think about the usual pattern for 1 Jack at the moment.

OFRE

How often do you read to *\`Jack*? READ OUT:

Main Respondent Module B: Parenting Activities

Millennium Cohort Study Second Survey: CAPI Questionnaire Documentation 1 Every day 2 Several times a week 3 Once or twice a week 4 Once or twice a month 5 Less often 6 Not at all REEL Does anyone else at home ever read to *\landalack*? 1 Yes 2 No *IF anyone else reads to ^ [REEL=1]* REOF How often does anyone else at home read to *\landalack*? READ OUT: 1 Every day 2 Several times a week 3 Once or twice a week 4 Once or twice a month | 5 Less often 6 Not at all **ENDIF** TOLI Does anyone at home ever take ^ Jack to the library? INTERVIEWER: This does not include a school library 1 Yes 2 No *IF anyone takes ^Jack to the library [TOLI=1]* How often does someone at home take ^*Jack* to the library? READ OUT: 1 On special occasions

2 Once a month 3 Once a fortnight 4 Or, once a week

ENDIF

SDPA

Does anyone at home ever help ^Jack learn a sport, dance or physical activity?

- 1 Yes
- 2 No

ALPH

Does anyone at home ever help *\langle Jack* to learn the ABC or the alphabet?

- 1 Yes
- 2 No

IF anyone helps ^Jack learn ABC [ALPH=1]

OFAB

CARD B2

How often does someone help ^Jack to learn the ABC or the alphabet?

NOTE: Days is acceptable for times

- 1 Occasionally or less than once a week
- 2 1 2 days per week
- 3 3 times a week
- 4 4 times a week
- 5 5 times a week
- 6 6 times a week
- 7 7 times a week/constantly

ENDIF

NUMB

Does anyone at home ever teach \(^{Jack}\) numbers or counting?

- 1 Yes
- 2 No

IF anyone helps ^Jack numbers [NUMB=1]

OFCO

| CARD B2 AGAIN

How often does someone at home try to teach ^ Jack numbers or counting?

NOTE: Days is acceptable for times

- 1 Occasionally or less than once a week
- 2 1 2 days per week
- 3 3 times a week
- 4 4 times a week
- | 5 5 times a week
- 6 6 times a week
- | 7 7 times a week/constantly

Main Respondent

Module B: Parenting Activities

```
Millennium Cohort Study Second Survey: CAPI Questionnaire Documentation
ENDIF
SONG
Does anyone at home ever teach \lambda Jack any songs, poems or nursery rhymes?
1 Yes
2 No
IF anyone teaches \[^Iack songs poems or nursery rhymes [SONG=1]
  OFSO
  CARD B2 AGAIN
  How often does someone at home try to teach \(^{I}ack\) any songs, poems or
  nursery rhymes?
  NOTE: Days is acceptable for times
  1 Occasionally or less than once a week
  2 1 - 2 days per week
  3 3 times a week
  4 4 times a week
  5 5 times a week
 6 6 times a week
  7 7 times a week/constantly
ENDIF
DRAW
Does \langle Jack ever paint or draw at home?
1 Yes
2 No
IF anyone teaches \[^Iack paint or draw [DRAW=1]
  PAMA
| CARD B2 AGAIN
 How often does ^ Jack paint or draw at home?
  NOTE: Days is acceptable for times
  1 Occasionally or less than once a week
  2 1 - 2 days per week
 3 3 times a week
  4 4 times a week
| 5 5 times a week
```

Main Respondent

Module B: Parenting Activities

Millennium Cohort Study Second Survey: CAPI Questionnaire Documentation

| 6 6 times a week | 7 7 times a week/consistently | ENDIF

EATN

I would like to ask you about the sort of things you do with *^Jack* or as a family. Which of these has *^Jack* done with you (and the family) recently?

Has ^Jack eaten with you or your family members at least once in the past week?

- 1 Yes
- 2 No

BIRT

Did you do or will you do anything special for ^*Jack* on his/her third birthday, such as a cake, party, trip etc?

- 1 Yes
- 2 No

YOCH

Have you and ^*Jack* visited, or been visited by, friends who have young children in the last month?

- 1 Yes
- 2 No

OBRE-INDE ASKED TO ENGLISH SPEAKERS ONLY [HLAN=CODES 1 or 2] ORDER OF QUESTIONS WAS ROTATED

OBRE

Which of the following values would you like to instil in *\^Jack*? Obedience and respect for authority

- 1 Yes
- 2 No
- 3 Don't know

NEGO

(Which of the following values would you like to instil in ^Jack?)

The art of negotiation

- 1 Yes
- 2 No
- 3 Don't know

RESP

(Which of the following values would you like to instil in ^Jack?)

Main Respondent Module B: Parenting Activities

Respect for elders

- 1 Yes
- 2 No
- 3 Don't know

WESC

(Which of the following values would you like to instil in *\^Jack*?) Doing well at school

- 1 Yes
- 2 No
- 3 Don't know

REVA

(Which of the following values would you like to instil in *\^Jack*?) Religious values

- 1 Yes
- 2 No
- 3 Don't know

INDE

(Which of the following values would you like to instil in *\^Jack*?) Independence

- 1 Yes
- 2 No
- 3 Don't know

RULES

Some families have lots of rules and other families don't have many rules. Which kind of family are you, one with lots of rules, or not many rules?

- 1 Lots of rules
- 2 Not many rules
- 3 It varies

ENFO

Are the rules you do have strictly enforced or not very strictly enforced?

- 1 Strictly enforced
- 2 Not very strictly enforced
- 3 It varies

QUAL-LEIM ASKED TO ENGLISH SPEAKERS ONLY [HLAN=CODES 1 or 2]

QUAL

CARD B3

Main Respondent Module B: Parenting Activities If you had to choose, which quality on this list would you pick as the most important for *Alack* to learn to prepare him/her for life?

Which would be your first choice?

- 1 To be well liked or popular
- 2 To think for himself or herself
- 3 To think for himself or herself
- 4 To work hard
- 5 To help others when they need help
- 6 To obey his or her parents
- 7 To learn religious values

SEQU

CARD B3

What would be your next choice?

- 1 To be well liked or popular
- 2 To think for himself or herself
- 3 To think for himself or herself
- 4 To work hard
- 5 To help others when they need help
- 6 To obey his or her parents
- 7 To learn religious values

THQU

CARD B3

Which comes third?

- 1 To be well liked or popular
- 2 To think for himself or herself
- 3 To think for himself or herself
- 4 To work hard
- 5 To help others when they need help
- 6 To obey his or her parents
- 7 To learn religious values

LEIM

CARD B3

Which is least important?

- 1 To be well liked or popular
- 2 To think for himself or herself
- 3 To think for himself or herself
- 4 To work hard
- 5 To help others when they need help
- 6 To obey his or her parents

Main Respondent

Module B: Parenting Activities

7 To learn religious values

EATM

How important do you think it is for a family to eat meals together?

- 1 Very
- 2 Fairly
- 3 Not very
- 4 Not at all

PAST ASKED TO ENGLISH SPEAKERS ONLY [HLAN=CODES 1 or 2]

PAST

Which of these best captures your style of parenting your child/children?

- 1 Firm rules and discipline
- 2 Lots of fun
- 3 Have not really thought about it
- 4 Firm discipline plus lots of fun
- 5 Doing my best for the children
- 6 Other (specify)

```
If Other style [PAST=6]

| PASS
| Please specify?
| Text
|
ENDIF
```

Module D: Child's Health

REPEAT MODULE FOR EACH COHORT CHILD

DINTRO

READ OUT TO ALL

I'd now like to ask some questions about ^ Jack health.

IF still breastfeeding at MCS1 [BREASTFED=6 and SMAR=1] (This was not asked of anyone in the sample due to a FILTER ERROR) **BFEA** (Thinking back to when we saw you last, at that time you said you were still breastfeeding). How old was ^ Jack when s/he last had breast milk? ENTER AGE IN YEARS & MONTHS Still breastfeeding 1 2 Years 3 Months IF answer given in years [BFEA=2] **BFYR** INTERVIEWER: ENTER NUMBER OF YEARS Range: 1-3 **ENDIF** *IF answer given in months [BFEA=3]* | BFMT INTERVIEWER: ENTER NUMBER OF MONTHS Range: 9-39 **ENDIF**

DRDA

ENDIF

I just wanted to ask a couple of questions about where ^ *Jack* is with his/her potty training.

Is ^ *Jack* dry during the day? (READ OUT)

INTERVIEWER: 'Dry' means peeing on potty or toilet only

1 Always

- 2 Sometimes
- 3 Never
- 4 Don't know

CLDA

Is ^ Jack clean during the day? (READ OUT)

INTERVIEWER: 'Clean' means pooing on potty or toilet only

- 1 Always
- 2 Sometimes
- 3 Never
- 4 Don't know

EYEP

I'd now like to ask some questions about ^ *Jack's* eyesight.

Has ^ *Jack* ever had any problem(s) with his/her eyesight or his/her eyes? IF YES INTERVIEWER TO PROBE AND WRITE DOWN PROBLEM AS MAIN RESPONDENT REPORTS IT

- 1 Yes
- 2 No
- 3 Don't know

```
IF problem with eyes [EYEP=1]
 EYEX
  IF YES INTERVIEWER TO PROBE AND WRITE DOWN PROBLEM
  Text
  SEYN
  Does or did it affect one or both eyes?
  1 One
  2 Both
  3 Don't know
  EYEA
  How old was ^ Jack when this problem was first suspected?
  ANSWER CAN BE GIVEN IN YEARS OR MONTHS OR AT BIRTH
  1
       At birth
  2
       Years
      Months
 IF answer given in years [EYEA=2]
  | EYEY
  | ENTER NUMBER OF YEARS
```

```
| Range: 1...3
  ENDIF
 IF answer given in months [EYEA=3]
    EYMT
  | ENTER NUMBER OF MONTHS
    Range: 1...39
  ENDIF
 EYTO
 Has ^Jack been given any treatment for the problem? If so, what?
 MULTICODE IF YES
 1 No treatment
  2 Yes, operation
 3 Yes, patch
 4 Yes, glasses
 5 Yes, other treatment
 IF other treatment [EYTO=5]
    EYES
    Specify, including name or type of operation if appropriate?
  | Text
  ENDIF
  REGB
  Has ^ Jack been registered or offered registration as having poor vision?
  INTERVIEWER POOR VISION MEANS PARTIALLY SIGHTED OR
  BLIND
 1 Yes
 2 No
 3 Don't know
ENDIF
```

HERP

Now I'd like to ask some questions about ^ *Jack's* hearing. Has ^ *Jack* ever had a problem with his/her hearing? IF YES INTERVIEWER TO PROBE AND WRITE DOWN PROBLEM AS MAIN RESPONDENT REPORTS IT

- 1 Yes
- 2 No
- 3 Don't know

```
IF ^ [ack had a problem with his/her hearing [HERP=1]
 IF YES INTERVIEWER TO PROBE AND WRITE DOWN AS MAIN
 RESPONDENT REPORTS IT
 Text
 HERN
 Does it affect one or both of his/her ears?
 1 One
 2 Both
 3 Don't know
 HERA
 How old was ^ Jack when this problem was first suspected?
 INTERVIEWER: ANSWER CAN BE GIVEN IN YEARS OR MONTHS OR
 AT BIRTH
      At birth
 1
 2
      Years
 3
      Months
 IF answer given in years [HERA=2]
  | HRAY
    ENTER NUMBER OF YEARS
   Range: 1...3
 ENDIF
 IF answer given in months [HERA=3]
  | HRAM
    ENTER NUMBER OF MONTHS
  | Range: 1...39
  ENDIF
 HRTO
```

| | Has any treatment been given for the problem? |
|-----------|---|
| | If so, what? MULTICODE IF YES |
| i | |
| İ | 1 None |
| ĺ | 2 Yes, hearing aid(s) |
| ĺ | 3 Yes, grommets |
| ĺ | 4 Yes, other treatment |
| | IF other treatment [HRTO=4] |
| ĺ | HERS |
| ĺ | What other treatment (including name or type of operation)? |
| | Text |
| | |
| | ENDIF |
| | |
| Ε | NDIF |

EAIN

Does ^ *Jack* suffer from recurring ear infections whether or not there is any discharge? By recurring I mean three or more times.

- 1 Yes
- 2 No
- 3 Don't know

EPIL

Now I'd like to ask you about some other health problems ^ *Jack* might have had. Has a doctor ever said ^ *Jack* has had any of the following? READ OUT & CODE ALL THAT APPLY

- 1 Minor fits
- 2 Seizure
- 3 Epilepsy
- 4 Febrile fits or convulsion
- 5 Fainting
- 6 Blackouts
- 7 None of these

ASMA

Has ^ Jack ever had asthma?

- 1 Yes
- 2 No
- 3 Don't know

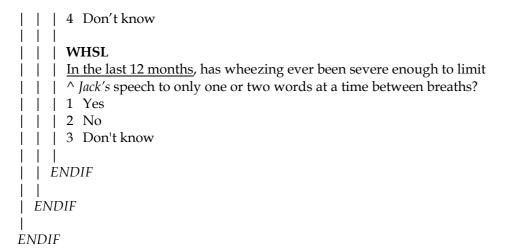
ECHA

Millennium Cohort Study Second Survey: CAPI Questionnaire Documentation Has ^ *Jack* ever had eczema or hay fever? 1 Yes 2 No 3 Don't know **WHEE** Has ^ Jack ever had wheezing or whistling in the chest at any time in the past? 1 Yes 2 No IF \ Jack has a wheezing or whistling in chest in the past [WHEE=1] Has ^ Jack had wheezing or whistling in the chest in the last 12 months? 1 Yes | 2 No IF ^ [ack has a wheezing or whistling in chest in the last 12 months [WHLY=1] | WHHM | How many attacks of wheezing has ^ Jack had in the last 12 months? INTERVIEWER: IF ONE OR MORE PLEASE RECORD NUMBER OF | ATTACKS; CODE 99 IF MORE THAN 12 ATTACKS | 0 None | 1 Number of attacks given | 2 Don't know | | 3 Refused | IF number of attacks [WHHM=1] | WHAN | | Range: 1...99 | ENDIF | IF more than one attack [WHAN>1] | | WHSD | | <u>In the last 12 months</u>, how often on average has ^ *Jack's* sleep been

Main Respondent Module D: Child's Health

| | disturbed due to this wheezing?

| 2 Less than one night per week| 3 One or more nights per week



CLSI

I'd now like to find out whether *^Jack* has any longstanding health conditions and this <u>includes</u> those you have already told me about, as not all of these may be longstanding.

Does *\`Jack* have long-term conditions that have been diagnosed by a health professional? By long-term I mean anything that *\`Jack* has had for at least 3 months or is expected to continue for at least the next 3 months.

- 1 Yes
- 2 No

```
IF ^Jack has long term condition [CLSI=1]
| CLSX
| What is this?
| WRITE IN WORDS OF MAIN RESPONDENT
| CLSL
| Does this limit him/her at play or from joining in any other activity normal | for a child his/her age?
| 1 Yes
| 2 No
| ENDIF
```

IMMU

Now I'd like to ask you about any immunisations ^ *Jack* has had, including any that s/he might have had since the last time we came to talk to you.

How many doses of the following vaccines has ^ *Jack* had? You may want to refer to your red book to check.

INTERVIEWER NOTE: Children are normally offered three doses of the following immunisations during the first year of life, usually in a combined form.

POBM

Polio (by mouth)

- 0 0
- 1 1
- 2 2
- 3 3
- 4 has had all vaccinations they should have had
- 8 Don't know

DIPH

Diphtheria

- 0 0
- 1 1
- 2 2
- 3 3
- 4 has had all vaccinations they should have had
- 8 Don't know

TETA

Tetanus

- 0 0
- 1 1
- 2 2
- 3 3
- 4 has had all vaccinations they should have had
- 8 Don't know

WHCO

Pertussis (Whooping cough)

- 0 0
- 1 1
- 2 2
- 3 3
- 4 has had all vaccinations they should have had
- 8 Don't know

HIBD

Hib

0 0

- 1 1
- 2 2
- 3 3
- 4 has had all vaccinations they should have had
- 8 Don't know

MENI

Meningitis C

- 0 0
- 1 1
- 2 2
- 3 3
- 4 has had all vaccinations they should have had
- 8 Don't know

RBCO

INTERVIEWER TO CODE:

DID RESPONDENT CONSULT HEALTH RECORD (RED BOOK)?

IF YES, WAS INFORMATION IN THE HEALTH RECORD?

- 1 consulted and information available
- 2 consulted but information NOT available
- 3 did not consult health record

REPEAT WNPO FOR EACH VACCINE NOT HAD 3 DOSES OF

WNPO

Why didn't ^ Jack have three doses of < textfill name of vaccine from POBM - MENI. WRITE IN REASON OR CODE DON'T KNOW Text

.....

- ^ *Jack* will have been due an extra dose of Hib vaccine in the last 18 months, has s/he had it?
- 1 Yes
- 2 No
- 3 Don't know

MMRL

Has ^ Jack had any vaccination against measles, mumps or rubella (including MMR)?

- 1 None
- 2 Yes, MMR

(Multicode remainder answers)

3 Yes, separate measles vaccine

Main Respondent Module D: Child's Health

49

```
Millennium Cohort Study Second Survey: CAPI Questionnaire Documentation
4 Yes, separate mumps vaccine
5 Yes, separate rubella vaccine
IF ^ Jack did not have the MMR [MMRL= 1, 3, 4, 5]
  MMRX
  Why has ^ Jack not had the combined vaccination against measles, mumps
 or rubella? WRITE IN OR CODE DON'T KNOW.
  INTERVIEWER: IF SAYS "just didn't want it' THEN DO NOT PROMPT.
  WRITE
  IN OR CODE DON'T KNOW.
  TEXT
ENDIF
BGGI
Since we last interviewed you on (DATE) has ^ Jack had any of the following
immunisations?
INTERVIEWER NOTE: BCG, HEP B AND PNEUMOCOCCAL VACCINES ARE
NOT OFFERED TO ALL CHILDREN AT THIS AGE
BCG
1 Yes
2 No
3 Don't know
HEPA
Hepatitis B
```

1 Yes

2 No

3 Don't know

PNEI

Pneumococcal

1 Yes

2 No

3 Don't know

```
IF HEP B vaccine [HEPA=1]
|
| HEPN
| How many doses of Hep B has ^ Jack had?
| WRITE IN NUMBER:
| Range: 1...4
```

| ENDIF

MEAS

Has ^ Jack ever had any of the following illnesses?

Measles

- 1 Yes
- 2 No
- 3 Don't know

TUBR

Tuberculosis

- 1 Yes
- 2 No
- 3 Don't know

CHIC

Chickenpox

- 1 Yes
- 2 No
- 3 Don't know

WHOP

Whooping cough

- 1 Yes
- 2 No
- 3 Don't know

ANBI

Was ^ *Jack* ever given a course of antibiotics before his/her first birthday?

- 1 Yes
- 2 No
- 3 Don't know

ACCA

Most children have accidents at some time. Has *^Jack* ever had an accident or injury for which *^he* has been taken to the doctor, health centre, or hospital?

IF YES: How many accidents?

Range: 1..96

IF ^[ack has ever had an accident {ACCA>1]

| ACWT

| Thinking about the most severe (or only) accident or injury, what sort of

```
accident or injury was it?
     Loss of consciousness/knocked out
     Bang on the head Injury to head without being knocked out
     Broken bone or fracture
     Near drowning
 5
     Swallowed household cleaner/other poison/pills
     Swallowed object
     Cut needing stitches or glue
     Injury to mouth or tooth
     Burn or scald
 10
     Other sort of accident
IF other sort of accident or injury [ACWT=10]
  ACCS
| ENTER OTHER SORT OF ACCIDENT OR INJURY
ENDIF
AGAC
How old was \land Jack when this accident happened?
INTERVIEWER: ANSWER CAN BE IN MONTHS OR YEARS
1 Months
2 Years
IF Months [AGAC=1]
| ACMT
| Months
| Range: 9...38
ENDIF
IF years [AGAC=2]
| ACYR
  Years
| Range: 1...3
ENDIF
ACCH
Did ^Jack go to hospital?
```

| | IF YES: Was this just to casualty or was <i>he</i> admitted to a hospital ward? No, did not go to hospital |
|---|---|
| i | 2 Yes, went to Casualty/Accident and Emergency |
| į | 3 Yes, was admitted to a Hospital Ward |
| | ACWH Where did the injury happen? 1 Own home 2 Someone else's home 3 Garden 4 Nursery or playgroup 5 Playground or park 6 Road - as a pedestrian/in a buggy/on a trike etc. 7 Road - as a passenger 8 Other place |
| İ | IF Other place [ACWH=8] |
| | ACWX Where did this take place? Text ENDIF |
| I | NDIF |
| S | DMA nce we saw you last, has ^ Jack been admitted to hospital because of an illness or ealth problem apart from any hospital admissions you have already told me about? ITERVIEWER THIS EXCLUDES ADMISSION(S) FOR INJURY, ADMISSION FOR JRGERY OR OTHER TREATMENT FOR EYES OR EARS WHICH MAIN ESPONDENT HAS ALREADY REPORTED YES: How many times? INCLUDE ADMISSIONS FOR ANY DAY SURGERY, AY CARE OR DIAGNOSIS O ADMISSIONS = 0. ange: 196 |
| | ^ Jack has been admitted to hospital [ADMA >0] ADMX Thinking about the most serious (or only) admission what was the reason. WRITE IN REASON Text |
| | ain Respondent 53 |

```
| AGAD
 How old was ^Jack when s/he was admitted on this occasion?
 INTERVIEWER: ANSWER CAN BE IN MONTHS OR YEARS
 1 Months
 2 Years
 IF answer given in months [AGAD=1]
 | ADMT
    Months
  | Range: 9...38
 ENDIF
 IF answer given in years [AGAD=2]
    ADYR
  Years
  | Range: 1...3
 ENDIF
ENDIF
```

ADMO

Apart from anything you've already told me about, have you taken ^ Jack to casualty, the health centre or a doctor OTHER THAN for minor childhood illnesses and routine health checks? IF YES: Approximately how many times have you taken ^ Jack?

```
NO = 0.
```

Range 1...96

```
IF one or more [ADMO>0]
  ADMS
  What was the reason on the most recent occasion?
  Text
ENDIF
```

WALE

Now I'd like to ask you some questions about things ^ *Jack* can do.

Is ^ Jack able to walk on the level without difficulties?

- 1 Yes
- 2 No

IF ^ [ack is unable to walk without difficulties [WALE=2]

```
WALS
```

Why is that?

Write in details of the problem

Text

ENDIF

STEP

Can ^ Jack walk UP steps like an adult, one foot on each step?

- 1 Yes, alone
- 2 Yes with help
- 3 No
- 4 Don't know

SCRI

Can ^ Jack hold a pencil and scribble?

- 1 Yes
- 2 No
- 3 Don't know

LANU

Can ^ *Jack* be understood when speaking in his/her own language? By you?

- 1 Mostly
- 2 Sometimes
- 3 Rarely

LANF

By other family and friends?

- 1 Mostly
- 2 Sometimes
- 3 Rarely

SPLO

Do you have any concerns about ^ Jack's speech and language?

IF YES: What are your concerns? MULTICODE

1 No concerns
2 His/her language is developing slowly
3 S/he doesn't seem to understand other people
4 S/he pronounces words poorly
5 S/he doesn't hear well
6 S/he stutters
7 Other
IF other concerns [SPLO=7]
| SPLR
| Please describe
| Text

WOHD

ENDIF

Do you have any other concerns about ^ *Jack's* health, development, learning or behaviour, which you have not already mentioned, including any worries about *Jack's* future?

- 1 Yes
- 2 No

IF other concerns [WOHD=1]

| WOHS
| Please describe
| Text
|
ENDIF

MODULE E: CHILDCARE

EINT

I'd now like to ask you about any regular child care arrangements you have used since ^date of last interview (if interviewed at MCS1, SMAR=1)/I'd now like to ask you about any regular child care arrangements you have used with ^Jack (if main respondent was previous partner (SMAR<>1 AND PRNH=4)/I'd now like to ask you about any regular child care arrangements you've had since you started living with ^Jack (if new respondent to household, SMAR<>1 AND PRNH<>4).

By childcare arrangement I mean for times when you may have been at work, or someone else was looking after ^ *Jack* for any other reason. By regular I mean an arrangement that normally runs for at least five hours a week and lasted for at least one month. Please include childcare provided by ^ *Jack*'s other relatives (or mother/father).

ASK LOTO IF HAS TWINS/TRIPLETS [HH2 CODES 2-6]

LOTO

Can I just check, are [twins/triplets] usually looked after together?

1 Yes

2 No

REPEAT EVCC-CCON FOR TWINS/TRIPLETS ARE NOT LOOKED AFTER TOGETHER (LOTO=2)

IF NO FEED FORWARD CHILDCARE (FFCC = -1 OR 21) OR MAIN RESPONDENT ISN'T THE SAME AS AT MCS1 (SMAR = 2) OR NEW FAMILY

| EVCC |
|---|
| (Since we last interviewed you on [FF date]) have you ever made any |
| regular arrangement for ^ Jack to be looked after, either while you |
| are at work or for any other reasons? |
| IF MAIN RESPONDENT WAS PREVIOUS PARTNER: Have you ever |
| ALL NEW RESPONDENTS TO HOUSEHOLD: Since you started living with |
| them |
| 1 Yes |
| 2 No |
| |
| IF made childcare arranagements [EVCC=1] |
| |
| YCCS |
| When did this childcare arrangement start? |

Main Respondent Module E: ChildCare

57

| INTERVIEWER: RECORD YEAR Range: 2000-2005 | |
|---|---|
| MCCS | |
| ENDIF | |
| ENDIF | |
| IF had a known type of childcare arrangement at previous sweep and not a new respondent [FFCC = 1,2,4,6,10,11,14,15,16,17,18] AND SMAR<>2 SAMC | |
| ENDIF | |
| IF had an 'other' type of childcare arrangement at previous sweep and not a new respondent [FFCC = 20, 95] AND SMAR<>2 SAMO At the time we last interviewed you on (DATE), I believe that you did have some type of childcare. Is that correct? 1 Yes | |
| Main Respondent Module E: ChildCare 55 | 8 |

| | If respondent has difficulty remembering the month try for |
|---|---|
| ١ | season. |
| | Code 02 = Winter, 05 = Spring, 08 = Summer, 11 = Autumn, or |
| | look at child's age to be marked on calendar |
| ı | 1 January |
| ĺ | 2 February |
| ĺ | 3 March |
| ĺ | 4 April |
| i | 5 May |
| i | 6 June |
| i | 7 July |
| i | 8 August |
| i | 9 September |
| i | 10 October |
| i | 11 November |
| i | 12 December |
| i | |
| i | LSTC |
| ĺ | Still going on |
| ı | |
| ĺ | IF end date for childcare episode given {YLST=RESPONSE OR |
| ĺ | MLST=RESPONSE] |
| | |
| | LSTH |
| | In general, during the entire period that you used this particular |
| | arrangement, about how many hours per week did you use it? |
| | If respondent says it changed over time, request she estimate the average |
| | across the entire period of time. |
| | ENTER WEEKLY HOURS |
| | Range: 180 |
| | |
| | OTHC |
| | Before, or after, that arrangement, or while it was still going on, did you |
| | make anyother regular arrangements for looking after ^ <i>Jack</i> ? |
| | 1 Yes |
| | 2 No |
| ļ | |
| ļ | IF made other childcare arrangement [OTHC=1] |
| | |
| | TYPC |
| | Please tell me about any other regular arrangement that you also used |
| | during the time we have just talked about. What was the |
| | arrangement? |
| | |
| | |

| | 1 Looking after the child yourself while you were working at home |
|------|---|
| | or at your workplace |
| | 2 Resident husband/wife/partner |
| | 3 Grandparent in my home |
| | 4 Other relative (including non-resident parent) in my home |
| | 5 Care in grandparent's home |
| | 6 Care in other relative's home (including non-resident parent) |
| | 7 Non-relative (including nannies and au pairs) in my home |
| | 8 Non-relative elsewhere (e.g. friend, neighbour) 9 Childminder |
| | 10 Workplace /college nursery/crèche |
| | |
| | 11 Private / independent day nursery/crèche |
| | 12 Local Authority nursery 13 Nursery School |
| | 14 Nursery or Reception class in a primary or infants' school |
| | 15 Special day school or nursery or unit for children with |
| | special educational needs |
| | 16 Playgroup |
| | 17 Combined Child/Family Centre |
| ii | 18 Other |
| ijij | |
| | CSTY |
| | When did this particular childcare arrangement start? |
| | INTERVIEWER: RECORD YEAR |
| | Range: 2000-2005 |
| | CSTM |
| | ENTER MONTH |
| | If respondent has difficulty remembering the month try for |
| | season. |
| | Code 02 = Winter, 05 = Spring, 08 = Summer, 11 = Autumn, or |
| | look at child's age to be marked on calendar |
| ii | 1 January |
| ii | 2 February |
| ii | 3 March |
| ii | 4 April |
| ii | 5 May |
| ii | 6 June |
| Ϊİ | 7 July |
| ÌÌ | 8 August |
| | 9 September |
| Ιİ | 10 October |
| | |
| | 11 November |

| | still going on? |
|---|--|
| i | INTERVIEWER: RECORD YEAR |
| i | Range: 2000-2005 |
| İ | |
| | CENM |
| ļ | ENTER MONTH |
| | If respondent has difficulty remembering the month try for |
| | Season. |
| | Code 02 = Winter, 05 = Spring, 08 = Summer, 11 = Autumn, or look at child's age to be marked on calendar |
| | 1 January |
| i | 2 February |
| i | 3 March |
| İ | 4 April |
| | 5 May |
| | 6 June |
| | 7 July |
| | 8 August |
| ļ | 9 September |
| | 10 October |
| | 11 November 12 December |
| | |
| i | STLC |
| İ | Still going on |
| | |
| | IF end date for childcare episode given [CENY=RESPONSE OR |
| | CENM=RESPONSE] |
| 1 | |
| | In general, during the entire period that you used this particular |
| i | arrangement, about how many hours per week did you use it? |
| i | If respondent says it changed over time, request she estimate the |
| İ | average across the entire period of time. |
| | |
| | |
| | |
| | ENDIF |
| | |
| | ENDIF |
| 1 | |

| | ENDIF |
|--|--|
| | IF childcare episode still going on [LSTC=1 (first episode per child only) OR STLC=1] |
| | HRCS At the time this arrangement started, for how many hours a week did you use this particular child care arrangement? PROBE FOR BEST ESTIMATE ENTER WEEKLY HOURS Range: 180 |
| | IF episode involved respondent looking after child while at work [CLST=1 (first episode per child only) OR TYPC=1] |
| | CWHR |
| | ENDIF |
| | IF episode did not involve respondent looking after child while at work [CLST<>1 (first episode per child only) AND TYPC<>1] |
| | HRCN And for how many hours a week do you use this particular childcare arrangement now? ENTER WEEKLY HOURS Range: 180 |
| | |
| | IF caring is not by respondent or partner [CLST<>1,2 (first episode per child only) AND TYPC<>1, 2. |
| | PAYC Can I just check, do you pay anything for this childcare? 1 Yes 2 No |
| | |
| | |

| | I would like to ask how much you pay for this childcare or nursery |
|---------|--|
| | education. Firstly, is it easier for you to answer in terms of amount |
| | per week, or amount per hour, or per session? |
| | DO NOT INCLUDE COSTS FOR OTHER CHILDREN. |
| 1 1 1 | INTERVIEWER: CODE WHETHER AMOUNT IS GIVEN PER |
| iiii | HOUR/WEEK/ SESSION |
| iiii | 1 Hour |
| iiii | 2 Session |
| iiii | 3 Week |
| iiii | 4 Month |
| | 5 Refused to give cost |
| | IF answer is hourly [PAYP=1] |
| | L ADGTTA |
| | AMHA |
| | How much do you pay per hour for this childcare arrangement? If the amount you pay includes money for more than just childcare - for example cleaning or food - please exclude those |
| | other costs if you can |
| | IF MORE THAN ONE CHILD UNDER 11 IN HOUSEHOLD |
| | If possible, please only give the cost <i>for</i> ^ <i>Jack</i> and not for any |
| 1 1 1 1 | other children who may have the same arrangement |
| 1 1 1 1 | ENTER COST IN POUNDS AND PENCE PER HOUR. |
| 1 1 1 1 | IF MULTIPLE BIRTHS: ENTER TOTAL COSTS |
| | COST £ |
| 1 1 1 1 | |
| | Range: 030.99 Refused |
| | · · |
| 1 1 1 1 | No idea |
| | ENDIF |
| | IF answer given per session [PAYP=2] |
| iiii | AMSA |
| iiii | How much do you pay per session for this child care |
| iiii | arrangement? If the amount you pay includes money for more |
| | than just childcare – for example cleaning or food – please |
| | exclude those other costs if you can. |
| 1 1 1 | IF MORE THAN ONE CHILD UNDER 11 IN HOUSEHOLD |
| 1 1 1 1 | · · |
| | If possible, please only give the cost for ^Jack and not for any |
| | other children who may have the same arrangement |
| | ENTER COST IN POUNDS AND PENCE PER HOUR. |
| | IF MULTIPLE BIRTHS: ENTER TOTAL COSTS |

| 1 1 1 | COST £ |
|-------|--|
| İİİ | Range: 0700 |
| | Refused |
| | No idea |
| | |
| | |
| | |
| | IF answer given weekly [PAYP=3] |
| | AMWA How much do you pay per session for this child care arrangement? If the amount you pay includes money for more than just childcare – for example cleaning or food – please exclude those other costs if you can. IF MORE THAN ONE CHILD UNDER 11 IN HOUSEHOLD If possible, please only give the cost for ^Jack and not for any other children who may have the same arrangement ENTER COST IN POUNDS AND PENCE PER HOUR. IF MULTIPLE BIRTHS: ENTER TOTAL COSTS COST IN POUNDS PER WEEK COST £ Range: 0500 Refused No idea |
| | ENDIF |
| | IF answer given monthly [PAYP=4] |
| | AMMA |

| IF MORE THAN ONE CHILD UNDER 11 IN HOUSEHOLD | |
|--|----|
| If possible, please only give the cost for ^Jack and not for any | |
| other children who may have | |
| the same arrangement | |
| | |
| IF MULTIPLE BIRTHS: ENTER TOTAL COSTS | |
| COST IN POUNDS PER MONTH | |
| | |
| | |
| | |
| | |
| ENDIF | |
| | |
| | |
| | |
| CHILDCARE INCLUDE | |
| 1 Cost for Other Child(ren) | |
| 2 Cost for other services like cleaning | |
| 3 Neither of these | |
| | |
| | |
| | |
| | |
| | |
| ENDIF | |
| GO BACK AND REPEAT OTHC-CSTO FOR UP TO 7 CHILDCARE | |
| ARRANGEMENTS PER CHILD | |
| (IF OTHC=1 (OR LSTC=1 (first episode per child only)) | |
| ASK CHWH TO ALL WHO HAVE HAD A SPELL OF CHILDCARE WHICH HA | AS |
| FINISHED - I.E. AT LEAST ONE DATE GIVEN AT YLST OR CENY. | |
| | |
| CHWH | |
| When you last changed or stopped your childcare arrangement, what was the reason for the change? | |
| 1 Too expensive/could not afford | |
| 2 Cohort child would not settle/unhappy | |
| 3 Hours too inflexible | |
| Main Respondent | |
| | |

Module E: ChildCare

```
4 Hours not sufficient
 5 Changed job and no longer convenient
 6 Not happy with number of adults
7 Not happy with other conditions or safety
 8 Opening hours not suitable
 9 Difficult journey
 10 Moved house and too far away
 11 Care not appropriate as child grew older/other care more appropriate
    for older baby/young child
 12 Preferred other provider/place came up at preferred provider
 13 Parent doing caring got a job
 14 Parent stopped work
 15 Other
 IF Other [CHWH=15]
   CHWS
 | Specify
 | Text
 ENDIF
 IF ANY CURRENT SPELL IS NURSERY OR DAYCARE [CLST = 10-17
 AND LSTC 'STILL GOING ON'] OR [IF FFCC = 16,17,18 AND SAMC
 = 1 AND LSTC = 'STILL GOING ON'] OR [IF TYPC = 10-17 AND STLC -
 'STILL GOING ON'
 | CCON
 We would like to contact the place you mentioned earlier as providing
 nursery care or education for ^Jack, just to check what type of service
 they provide.
 This will help us build up a better picture of the types of nursery
   education that people use. We will not be asking the place any
 questions about your or ^Jack, just about the type of child care or
 | nursery education they offer.
| Would this be okay?
 | 1 Agree to give details
   2 Refused to give details
 | If agreed to give details [CCON=1]
 NOTE: If child currently goes to more than one nursery etc, to take the
 details of the arrangement with longest hours.
```

| Millennium Cohort Study Second Survey: CAPI Questionnaire Documentation |
|--|
| Thank you, I'll collect this information at the end of the interview in case you need to go and look up the information. |
| ENDIF |
| |
| ENDIF |

Module F: Grandparents and Friends

PAIN

I'd now like to ask you about your own parents and the family you grew up in.

Press 1 and <Enter> to continue.

```
IF mother not reported to be dead at MCS1 [AMMUAL00=1]
| MUAL
ASK OR CODE IF OBVIOUS (IF MOTHER LIVES IN HHOLD CODE 1)
 May I just check, is your mother still alive?
  ADD IF NECESSARY: By mother I mean your natural or adoptive mother
  1
       Yes
  2
       No
       Don't know
  3
ENDIF
IF mother not reported to be dead at MCS1 [AMDAAL00=1]
  DAAL
 ASK OR CODE IF OBVIOUS (IF FATHER LIVES IN HHOLD CODE 1)
 And is your father still alive?
  ADD IF NECESSARY: By father I mean your natural or adoptive father.
  1
  2
       No
  3
       Don't know
ENDIF
```

SWEEP 1 RESPS - DO NOT ASK PASD-AGSE IF MOTHER <u>OR</u> FATHER DEAD AT MCS1 (FEED FORWARD INFO) OR MUAL <u>OR</u> DAAL = 2.

NEW RESPS - ONLY ASK PASD-AGSE IF MUAL AND DAAL = 1.

PASD

Can I check, did your parents ever permanently separate or divorce? (since MCS1 ^date of last interview?)

By parents, I mean your natural or adoptive parents.

- 1 Yes
- 2 No

Main Respondent

Module F: Grandparents and Friends

- 3 Parents never lived together
- 4 Never lived with parents/don't know

```
IF parents permanently separated or divorced [PASD=1]

| AGSE
| How old were you when this happened?
| TYPE IN AGE
| NOTE: IF PARENTS SEPARATED, THEN DIVORCED, ENTER AGE AT | WHICH SEPARATED.
| Range: 1...99
| CHECK F1
| ENDIF
```

LIAW-CASC NEW RESPONDENTS ONLY

IF answer given at PASD is anything other than never lived with parents [PASD<>4]

```
| LIAW | Before the age of 17 did you spend any time living away from both of your | parents? | NOTE: DO NOT INCLUDE HOLIDAYS | 1 Yes | 2 No | ENDIF
```

IF lived away from both parents before the age of 17 OR never lived with parents [LIAW=1 OR PASD=4]

WHLI

CARD F1

Where did you mainly live during this time?

- 1 Local authority children's home
- 2 Voluntary society children's home
- | 3 Children's home not sure which type
- | 4 Local authority foster parents
 - 5 Voluntary society foster parents
 - 6 Foster parents not sure which type
- 7 Boarding school
- 8 Living with relatives
- 9 Prison/Young Offenders Institute/Borstal
- | 10 Some other place

Main Respondent

Module F: Grandparents and Friends

```
IF mainly lived in another place [WHLI=10]
  | LIWH
    INTERVIEWER: TYPE IN OTHER ANSWER
    Text
  ENDIF
  IF mainly lived in a children's home or with foster parents [WHLI=1,2,3,4,5,6]
    TICA
    CARD F2
    Which best describes the total amount of time you spent in care?
          Under three months
          Three months, less than 1 year
          1 year, less than 2
     3
     4
          2 years, less than 5
          5 years, less than 10
      6
          10 years or more
    CASC
    Were you in care at the time you left school?
          Yes
     2
          No
  ENDIF
ENDIF
IF mother is alive [MUAL=1]
  SEMO
  How often do you see your mother?
       Every day
       3-6 times a week
   2
       Once or twice a week
       Less often, but at least once a month
       Once every few months
       Once a year
   7
       Less than once a year
   8
       Never
       (Lives with mother)
```

ENDIF

```
IF father is alive [DAAL=1]
  SEFA
  How often do you see your father?
       Every day
       3-6 times a week
       Once or twice a week
       Less often, but at least once a month
       Once every few months
       Once a year
       Less than once a year
       Never
       (Lives with father)
ENDIF
IF mother or father is alive [MUAL=1 OR DAAL=1]
  PPYK
  CARD F3
 (Does your mother/father or do your parents) do any of the following for
  you, apart from any time (she/he/they) may spend looking after your
  child? IF YES: In what ways (does she/he/do they) help you?
  CODE ALL THAT APPLY
       Buying essentials for the baby - food, clothes, nappies, etc
       Paying for other household costs - eg bills, shopping etc
       Buying gifts and extras for the baby
       Lending money
       Paying for childcare
       Other financial help
       No, does not help in any of these ways [exclusive code]
ENDIF
IF ever lived with parents and does know if Mother is alive [PASD<>4 AND MUAL<>3]
  MUJO
  Can I just check, when you were 14, did your mother work?
 1 Yes
  2 No
  3 Can't remember/Mother died before resp was aged 14
Main Respondent
```

| IF mother worked [MUJO=1} |
|--|
| MUJT What did she do? INTERVIEWER: TYPE IN ANSWER Text |
| ENDIF |
| ENDIF |
| IF ever lived with parents and does know if Father is alive [PASD<>4 AND DAAL<>3] |
| DAJO Can I just check, when you were 14, did your father work? 1 Yes 2 No 3 Can't remember/Father died before resp was aged 14 |
| IF father worked [DAJO=1] |
| DAJT What did he do? INTERVIEWER: TYPE IN ANSWER Text |
| ENDIF |
| ENDIF |
| IF ever lived with parents and does know if Mother is alive [PASD<>4 AND MUAL<>3] |
| MUBO Was your mother born in the UK? 1 Yes 2 No |
| If Mother not born in UK [MUBO=2] |
| MUWH Where was she born? INTERVIEWER: TYPE IN ANSWER Text |
| |

Main Respondent Module F: Grandparents and Friends

```
Millennium Cohort Study Second Survey: CAPI Questionnaire Documentation
  ENDIF
ENDIF
IF ever lived with parents and does know if Father is alive [PASD<>4 AND DAAL<>3]
  DABO
 Was your father born in the UK?
 1 Yes
  2 No
| If Father not born in UK [DABO=2]
    DAWH
    Where was he born?
  | INTERVIEWER: TYPE IN ANSWER
    Text
  ENDIF
ENDIF
REBO
Can I also check, were you born in the UK?
1 Yes
2 No
If respondent not born in UK [REBO=2]
  REWN
 Can I check, when did you come to the UK to live?
  Record year
  Range:
  CHECK F2
ENDIF
FRTI
I'd now like to ask you about your friends.
In the past week, how often have you spent time with friends?
 1
    Every day
 2
     3-6 times
```

Main Respondent

1-2 times Not at all

Module F: Grandparents and Friends

5 No friends

Module G: Parent's Health

GEHE

I would now like to ask about your health. How would you describe your health generally.

Would you say it is ...READ OUT...

- 1 Excellent,
- 2 Good,
- 3 Fair,
- 4 Poor

```
IF Sex=Female
  CUPR
  Can I just check, are you currently pregnant?
 1 Yes
  2 No
 IF currently pregnant [CUPR=1]
  | PRUT
  How many months pregnant are you?
    1 Weeks
    2 Months
  | IF answer given in weeks [PRUT=1]
    | PRWK
  | How many weeks pregnant are you?
      Range: 1...44
  | ELSEIF answer given in months [PRUT=2]
  | | PRMT
  | How many months pregnant are you?
 | | Range: 1...9
  | ENDIF
 ENDIF
ENDIF
```

Main Respondent Module G: Parent's Health

SFDA

CARD G1

During the past 4 weeks, how much difficulty did you have doing your daily activities because of your physical health?

- 1 Not at all
- 2 Very little
- 3 Somewhat
- 4 Quite a lot
- 5 Could not do

HEYR

CARD G2

Compared to one year ago, how would you rate your health in general now?

- 1 Much better now
- 2 Somewhat better now
- 3 About the same
- 4 Somewhat worse now
- 5 Much worse now

LOIL

Do you have a longstanding illness, disability or infirmity? By longstanding I mean anything that has troubled you over a period of time or that is likely to affect you over a period of time?

- 1 Yes
- 2 No

IF has longstanding illness, disability or infirmity [LOIL=1]

```
| LOWT | INTERVIEWER: PLEASE RECORD WHAT THE LONGSTANDING | ILLNESS, DISABILITY OR INFIRMITY IS | Text: | ENDIF
```

IF respondent is a natural mother who has had new birth/s since MCS1

LOSA

Since ^ (Name of youngest child) was born, has there ever been a time lasting two weeks or more when you felt low or sad?

- 1 Yes
- 2 No

Main Respondent

Module G: Parent's Health

```
ENDIF
DEAN
Has a doctor ever told you that you suffer from depression or serious anxiety?
    Yes
    No
IF ever suffered from depression or serious anxiety [DEAN=1]
  TRDE
  And are you currently being treated for this?
       Yes
   2
      No
ENDIF
HEIG-HECM ASKED TO NEW RESPONDENTS ONLY (SMAR=2)
HEIG
I'd now like to ask about your height. How tall are you?
INTERVIEWER: IS ANSWER GOING TO BE IN FEET AND INCHES OR
CENTIMETRES?
    Feet and inches
 2
    Centimetres
    Refusal
IF height given in feet and inches [HEIG=1]
| HEIF
 FIRST ENTER HEIGHT IN FEET
 Range: 3...8
  HEII
  NOW ENTER NUMBER OF INCHES
  Range: 0...12
ENDIF
IF height given in centimetres [HEIG=2]
  HECM
 ENTER HEIGHT IN CENTIMETRES
```

Main Respondent Module G: Parent's Health

```
Range: 90...270
ENDIF
IF currently not pregnant [CUPR<>1]
 I'd now like to ask you about your weight. What is your weight now
 without clothes?
 INTEVIEWER: IS ANSWER GOING TO BE IN STONES AND POUNDS
  OR KILOGRAMS?
      Stones and pounds
   2
      Kilograms
      Refusal
 IF weight given in stones and pounds [WEIG=1]
    WEIS
    FIRST ENTER WEIGHT IN STONES
    Range: 3...40
  | WEIP
    NOW ENTER NUMBER OF POUNDS
  | Range: 0...14
 ENDIF
 IF weight given in kilograms [WEIG=2]
    WEIK
 | ENTER WEIGHT IN KILOGRAMS
  | Range: 3...300
 ENDIF
 IF current weight was given [WEIG<>3]
    WEES
    INTERVIEWER CODE
         Respondent sure about their weight
     1
         Respondent gave estimate
```

Main Respondent Module G: Parent's Health

```
| ENDIF
ENDIF
SMUS
Do you smoke tobacco products such as cigarettes, cigars or a pipe at all nowadays?
IF YES: What do you smoke?
CODE ALL THAT APPLY
     No, does not smoke [exclusive code]
    Yes, cigarettes
    Yes, roll-ups
    Yes, cigars
 5
     Yes, a pipe
95
     Yes, other tobacco product
IF smokes cigarettes or roll-ups [SMUS=2,3]
  SMMA
  About how many cigarettes a day do you usually smoke?
  IF SMOKES ROLL-UPS, ASK FOR BEST ESTIMATE
  Range: 0..95
ENDIF
IF new respondent and does not smoke [SMUS=1 and HHG4=2]
  SMEV
  CARD G3
  Have you ever regularly smoked tobacco products. By regularly, I mean
  or more a day for 12 months or more?
          Yes
      1
      2
          No
ENDIF
SMKR
Does anyone smoke in the same room as ^Jack nowadays?
 2
    No
ALDR
CARD G3
Which of these best describes how often you usually drink alcohol?
     Every day
Main Respondent
Module G: Parent's Health
                                                                             80
```

- 2 5-6 times per week
- 3 3-4 times per week
- 4 1-2 times per week
- 5 1-2 times per month
- 6 Less than once a month
- 7 Never
- 8 Refused

ASK MYOP TO NATURAL MOTHERS AND NATURAL FATHERS ONLY (CREL=7)

MYOP

Can I just check have you ever had or been told you have Myopia or short sightedness?

Read out if necessary: Short sighted people have difficulty seeing objects in the distance without their glasses or contact lenses.

- 1 Yes
- 2 No

Module H: Self-Completion

SCAC

I now have some questions for you to answer yourself on the computer. Would you be able to read and answer these yourself or would you prefer me to read them out loud?

- 1 Self-completion accepted
- 2 Self-completion refused
- 3 Not able to do so
- 4 Self-completion administered by interviewer

```
IF refused self completion [SCAC=2]
  SCRF
  INTERVIEWER: CODE REASON(S) WHY RESPONDENT REFUSED
  CODE ALL THAT APPLY
       Didn't like computer
   2
       Child crying/needed attention etc.
       Worried about confidentiality
       Concerned because someone else was present
   5
       Couldn't be bothered
  95
       Other
  IF refused self completion for other reason [SCRF=95]
    SCRX
    REFUSED SELF-COMPLETION
    Text: up to 60 characters
  ENDIF
ENDIF
IF unable to do self completion [SCAC=3]
  SCUN
Not able to do self completion
 1 Eyesight problems
 2 Reading/literacy problems
  3 Language problems
  4 Other
 IF other [SCUN=4]
```



ASK SEWS-SDDB AND ADVI ONLY IF SELF-COMPLETION ADMINISTERED BY INTERVIEWER (SCAC=4)

ASK REST OF MODULE (SWES-HEND) IF SELF-COMPLETION ACCETPED BY RESPONDENT (SCAC=1)

REPEAT SEWS-SDDB FOR EACH COHORT CHILD

SEWS

(The next questions are for you to answer yourself. They all ask you to choose one answer from those listed on the screen.

Please choose your answer by tapping the number next to the answer you want to give and the next question will appear. If the next question doesn't appear press <NEXT> at the bottom right of the screen.

Please ask the interviewer if you want any help. Now press <NEXT>)

What's your child like? / What are your twins/triplets like?

For each item, please press the appropriate number for 'Not True', 'Somewhat True' or 'Certainly True'. It would help us if you answered all items as best you can even if you are not absolutely certain or the item seems daft!

Please give your answers on the basis of the child's behaviour over the last six months.

Likes to work things out for self; seeks help only when has to, or as a last resort

- 1 Not true
- 2 Somewhat true
- 3 Certainly true
- 4 Can't say

SEMS

Shows wide mood swings

- 1 Not true
- 2 Somewhat true

- 3 Certainly true
- 4 Can't say

SEHT

Does not need much help with tasks

- 1 Not true
- 2 Somewhat true
- 3 Certainly true
- 4 Can't say

SEOE

Gets over excited

- 1 Not true
- 2 Somewhat true
- 3 Certainly true
- 4 Can't say

SEAO

Chooses activities on their own

- 1 Not true
- 2 Somewhat true
- 3 Certainly true
- 4 Can't say

SEEF

Is easily frustrated

- 1 Not true
- 2 Somewhat true
- 3 Certainly true
- 4 Can't say

SEUQ

Gets over being upset quickly

- 1 Not true
- 2 Somewhat true
- 3 Certainly true
- 4 Can't say

SEDT

Persists in the face of difficult tasks

- 1 Not true
- 2 Somewhat true
- 3 Certainly true

Main Respondent

4 Can't say

SENA

Can move to a new activity after finishing a task

- 1 Not true
- 2 Somewhat true
- 3 Certainly true
- 4 Can't say

SEIA

Is impulsive, acts without thinking

- 1 Not true
- 2 Somewhat true
- 3 Certainly true
- 4 Can't say

SDPF

Considerate of other people's feelings

- 1 Not true
- 2 Somewhat true
- 3 Certainly true
- 4 Can't say

SDRO

Restless, overactive, cannot stay still for long

- 1 Not true
- 2 Somewhat true
- 3 Certainly true
- 4 Can't say

SDHS

Often complains of headaches, stomach-aches or sickness

- 1 Not true
- 2 Somewhat true
- 3 Certainly true
- 4 Can't say

SDSR

Shares readily with other children (treats, toys, pencils etc.)

- 1 Not true
- 2 Somewhat true
- 3 Certainly true
- 4 Can't say

Main Respondent

SDTT

Often has temper tantrums or hot tempers

- 1 Not true
- 2 Somewhat true
- 3 Certainly true
- 4 Can't say

SDSP

Rather solitary, tends to play alone

- 1 Not true
- 2 Somewhat true
- 3 Certainly true
- 4 Can't say

SDOR

Generally obedient, usually does what adults request

- 1 Not true
- 2 Somewhat true
- 3 Certainly true
- 4 Can't say

SDMW

Many worries, often seems worried

- 1 Not true
- 2 Somewhat true
- 3 Certainly true
- 4 Can't say

SDHU

Helpful if someone is hurt, upset or feeling ill

- 1 Not true
- 2 Somewhat true
- 3 Certainly true
- 4 Can't say

SDFS

Constantly fidgeting or squirming

- 1 Not true
- 2 Somewhat true
- 3 Certainly true
- 4 Can't say

SDGF

Has at least one good friend

- 1 Not true
- 2 Somewhat true
- 3 Certainly true
- 4 Can't say

SDFB

Often fights with other children or bullies them

- 1 Not true
- 2 Somewhat true
- 3 Certainly true
- 4 Can't say

SDUD

Often unhappy, down-hearted or tearful

- 1 Not true
- 2 Somewhat true
- 3 Certainly true
- 4 Can't say

SDLC

Generally liked by other children

- 1 Not true
- 2 Somewhat true
- 3 Certainly true
- 4 Can't say

SDDC

Easily distracted, concentration wanders

- 1 Not true
- 2 Somewhat true
- 3 Certainly true
- 4 Can't say

SDNC

Nervous or clingy in new situations, easily loses confidence

- 1 Not true
- 2 Somewhat true
- 3 Certainly true
- 4 Can't say

SDKY

Kind to younger children

1 Not true

- 2 Somewhat true
- 3 Certainly true
- 4 Can't say

SDOA

Often argumentative with adults

- 1 Not true
- 2 Somewhat true
- 3 Certainly true
- 4 Can't say

SDPB

Picked on or bullied by other children

- 1 Not true
- 2 Somewhat true
- 3 Certainly true
- 4 Can't say

SDVH

Often volunteers to help others (parents, teachers, other children)

- 1 Not true
- 2 Somewhat true
- 3 Certainly true
- 4 Can't say

SDST

Can stop and think things out before acting

- 1 Not true
- 2 Somewhat true
- 3 Certainly true
- 4 Can't say

SDCS

Can be spiteful to others

- 1 Not true
- 2 Somewhat true
- 3 Certainly true
- 4 Can't say

SDGB

Gets on better with adults than with other children

- 1 Not true
- 2 Somewhat true

Main Respondent

- 3 Certainly true
- 4 Can't say

SDFE

Many fears, easily scared

- 1 Not true
- 2 Somewhat true
- 3 Certainly true
- 4 Can't say

SDTE

Sees tasks through to the end, good attention span

- 1 Not true
- 2 Somewhat true
- 3 Certainly true
- 4 Can't say

SDEM

Overall, do you think that your child has difficulties in one or more of the following areas: Emotions, concentration, behaviour or being able to get on with other people?

- 1 No
- 2 Yes, minor difficulties
- 3 Yes, definite difficulties
- 4 Yes, severe difficulties
- 5 Can't say

IF child has difficulties [SDEM= 2,3,4]

SDLD

How long have these difficulties been present?

- 1 Less than a month
- 2 1-5 months
- 3 6-12 months
- 4 Over a year
- 5 Can't say

SDDD

Do the difficulties upset or distress your child?

- 1 Not at all
- 2 Only a little
- 3 Quite a lot
- 4 A great deal
- 5 Can't say

Main Respondent

SDHL

```
Do the difficulties interfere with your child's everyday life in the following
| Home life
1 Not at all
 2 Only a little
 3 Quite a lot
  4 A great deal
  5 Can't say
  SDFR
  Friendships
  1 Not at all
  2 Only a little
3 Quite a lot
  4 A great deal
  5 Can't say
  SDCL
  Learning
  1 Not at all
 2 Only a little
  3 Quite a lot
  4 A great deal
  5 Can't say
  SDLA
  Leisure Activities
 1 Not at all
  2 Only a little
  3 Quite a lot
 4 A great deal
  5 Can't say
  SDDB
  Do the difficulties put a burden on you or the family as a whole?
  1 Not at all
  2 Only a little
 3 Quite a lot
  4 A great deal
  5 Can't say
ENDIF
```

PARC

The next question is about how you feel about being a parent.

For the next statement, choose your response from the choice 1 to 5:

I feel that I am:

- 1 Not very good at being a parent
- 2 A person who has some trouble being a parent
- 3 An average parent
- 4 A better than average parent
- 5 A very good parent
- 6 Can't say

DIIG

How often do you do the following when ^*Jack* is naughty Ignore him/her/them

- 1 Never
- 2 Rarely
- 3 Once a month
- 4 Once a week or more
- 5 Daily
- 6 Cant say

DISM

Smack him/her/them

- 1 Never
- 2 Rarely
- 3 Once a month
- 4 Once a week or more
- 5 Daily
- 6 Can't say

DISH

Shout at him/her/them

- 1 Never
- 2 Rarely
- 3 Once a month
- 4 Once a week or more
- 5 Daily
- 6 Can't say

DIBN

Send him/her/them to his/her/their bedroom/naughty chair, etc.

- 1 Never
- 2 Rarely
- 3 Once a month

Main Respondent

- 4 Once a week or more
- 5 Daily
- 6 Can't say

DITR

Take away treats

- 1 Never
- 2 Rarely
- 3 Once a month
- 4 Once a week or more
- 5 Daily
- 6 Can't say

DITE

Tell him/her/them off

- 1 Never
- 2 Rarely
- 3 Once a month
- 4 Once a week or more
- 5 Daily
- 6 Can't say

DIBR

Bribe him/her/them (e.g. with sweets, or a treat)

- 1 Never
- 2 Rarely
- 3 Once a month
- 4 Once a week or more
- 5 Daily
- 6 Can't say

PHDE

The next few questions are about how you have felt over the last 30 days. During the last 30 days, about how often did you feel so depressed that nothing could cheer you up?

SINGLE CODE ONLY

- 1 All of the time
- 2 Most of the time
- 3 Some of the time
- 4 A little of the time
- 5 None of the time
- 6 Can't say

PHHO

During the last 30 days, about how often did you feel hopeless?

SINGLE CODE ONLY

- 1 All of the time
- 2 Most of the time
- 3 Some of the time
- 4 A little of the time
- 5 None of the time
- 6 Can't say

PHRF

During the last 30 days, about how often did you feel restless or fidgety? SINGLE CODE ONLY

- 1 All of the time
- 2 Most of the time
- 3 Some of the time
- 4 A little of the time
- 5 None of the time
- 6 Can't say

PHEE

During the last 30 days, about how often did you feel that everything was an effort? SINGLE CODE ONLY

- 1 All of the time
- 2 Most of the time
- 3 Some of the time
- 4 A little of the time
- 5 None of the time
- 6 Can't say

PHWO

During the last 30 days, about how often did you feel worthless? SINGLE CODE ONLY

- 1 All of the time
- 2 Most of the time
- 3 Some of the time
- 4 A little of the time
- 5 None of the time
- 6 Can't say

PHNE

During the last 30 days, about how often did you feel nervous? SINGLE CODE ONLY

- 1 All of the time
- 2 Most of the time

Main Respondent

- 3 Some of the time
- 4 A little of the time
- 5 None of the time
- 6 Can't say

PESH

The next two questions are about the personal help and support you might get. Please say how much you agree or disagree with each of the following statements. First, I have no one to share my feelings with.

- 1 Strongly agree
- 2 Agree
- 3 Neither agree nor disagree
- 4 Disagree
- 5 Strongly disagree
- 6 Can't say

PEFP

If I had financial problems, I know my family would help if they could.

- 1 Strongly agree
- 2 Agree
- 3 Neither agree nor disagree
- 4 Disagree
- 5 Strongly disagree
- 6 Can't say

ADVI

I'd like you to think about other kinds of advice you've had for yourself, your child or your family. Have you turned to any of these for help or advice in the last 12 months? PLEASE TICK ALL THAT APPLY

- 1 Someone outside home / family who looks after your child
- 2 Nurse/Midwife
- 3 The GP (Doctor)
- 4 A Health Visitor
- 5 A Chemist/Pharmacist
- 6 A Religious group
- 7 A Drop-in Centre for Families (Family Centre)
- 8 A Support Group for Parents
- 9 A Social Worker
- 10 A Baby-sitting circle
- 11 A Telephone advice line
- 12 Internet information
- 13 Person running a Toy Library
- 14 None of these

RESE - GECA ASKED TO RESPONDENTS WHO HAVE HUSBAND/WIFE/

PARTNER (HUSBAND = PREL=1 AND SEX = FEMALE, WIFE = PREL = 1 AND SEX = MALE, PARTNER = PREL = 2)

RESE

The next questions are about your relationship with your *husband*. Please say how much you agree or disagree with each of the following statements.

My ^husband is usually sensitive to and aware of my needs.

- 1 Strongly agree
- 2 Agree
- 3 Neither agree nor disagree
- 4 Disagree
- 5 Strongly disagree
- 6 Can't say

RELS

My ^husband doesn't seem to listen to me.

- 1 Strongly agree
- 2 Agree
- 3 Neither agree nor disagree
- 4 Disagree
- 5 Strongly disagree
- 6 Can't say

RELO

I sometimes feel lonely even when I am with my ^husband

- 1 Strongly agree
- 2 Agree
- 3 Neither agree nor disagree
- 4 Disagree
- 5 Strongly disagree
- 6 Can't say

RESN

I suspect we may be on the brink of separation.

- 1 Strongly agree
- 2 Agree
- 3 Neither agree nor disagree
- 4 Disagree
- 5 Strongly disagree
- 6 Can't say

REIS

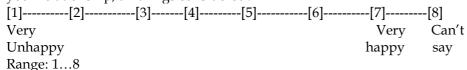
How often do you and (husband/wife/partner) disagree over issues concerning ^ *Jack*?

- 1 Never
- 2 Less than once a week
- 3 Once a week
- 4 Several times a week
- 5 Once a day
- 6 More than once a day
- 7 Can't say

HARE

Here is a scale from 1-7 where '1' means that you are very unhappy and '7' means that you are very happy.

Please enter the number which best describes how happy or unhappy you are with your relationship, all things considered?



FORC

People often use force in a relationship - grabbing, pushing, shaking, hitting, kicking etc. Has your *husband* ever used force on you for any reason?

- 1 Yes
- 2 No
- 3 Don't want to answer

COLT

How often do you and your wife/husband/partner go out together as a couple in your leisure time without *\`Jack* or any other children?

- 1 Once a week or more
- 2 Once a month or more
- 3 Less often
- 4 Hardly ever/never
- 5 Can't say

COOK

In your family, who does each of these things most of the time? First, preparing and cooking the main meal?

- 1 I do most of it
- 2 My ^husband does most of it
- 3 We share more or less equally
- 4 Someone else does it

- 5 Does not apply
- 6 Can't say

LKIL

...looking after the children when they are ill?

- 1 I do most of it
- 2 My ^husband does most of it
- 3 We share more or less equally
- 4 Someone else does it
- 5 Does not apply
- 6 Can't say

GECA

...generally being with and looking after the children?

- 1 I do most of it
- 2 My ^husband does most of it
- 3 We share more or less equally
- 4 Someone else does it
- 5 Does not apply
- 6 Can't say

CHSU

People have very different opinions about things. The following are a list of statements on different topics. For each one, please say how much you agree or disagree with it.

A child is likely to suffer if his or her mother works before he/she starts school

- 1 Strongly agree
- 2 Agree
- 3 Neither agree nor disagree
- 4 Disagree
- 5 Strongly disagree
- 6 Can't say

NOSE

Couples who have children should not separate.

- 1 Strongly agree
- 2 Agree
- 3 Neither agree nor disagree
- 4 Disagree
- 5 Strongly disagree
- 6 Can't say

ASK PIAW-PISE FOR EACH COHORT CHILD

PIAW

In this section please think about how far each of the statements currently apply to your relationship with *\^{Jack.\}*

I share an affectionate, warm relationship with ^Jack

- 1 Definitely does not apply
- 2 Not really
- 3 Neutral
- 4 Applies sometimes
- 5 Definitely applies
- 6 Can't say

PIST

^Jack and I always seem to be struggling with each other

- 1 Definitely does not apply
- 2 Not really
- 3 Neutral
- 4 Applies sometimes
- 5 Definitely applies
- 6 Can't say

PICO

^Jack will seek comfort from me

- 1 Definitely does not apply
- 2 Not really
- 3 Neutral
- 4 Applies sometimes
- 5 Definitely applies
- 6 Can't say

PIPT

^Jack is uncomfortable with physical affection or touch from me

- 1 Definitely does not apply
- 2 Not really
- 3 Neutral
- 4 Applies sometimes
- 5 Definitely applies
- 6 Can't say

PIVA

^Jack values his/her relationship with me

- 1 Definitely does not apply
- 2 Not really
- 3 Neutral
- 4 Applies sometimes

Main Respondent

- 5 Definitely applies
- 6 Can't say

PIBP

When I praise ^Jack, he/she beams with pride

- 1 Definitely does not apply
- 2 Not really
- 3 Neutral
- 4 Applies sometimes
- 5 Definitely applies
- 6 Can't say

PISI

^Jack spontaneously shares information about himself/herself

- 1 Definitely does not apply
- 2 Not really
- 3 Neutral
- 4 Applies sometimes
- 5 Definitely applies
- 6 Can't say

PIAN

^Jack easily becomes angry at me

- 1 Definitely does not apply
- 2 Not really
- 3 Neutral
- 4 Applies sometimes
- 5 Definitely applies
- 6 Can't say

PIET

It is easy to be in tune with what *^Jack* is feeling

- 1 Definitely does not apply
- 2 Not really
- 3 Neutral
- 4 Applies sometimes
- 5 Definitely applies
- 6 Can't say

PIAR

^Jack remains angry or is resistant after being disciplined

1 Definitely does not apply

- 2 Not really
- 3 Neutral
- 4 Applies sometimes
- 5 Definitely applies
- 6 Can't say

PIDE

Dealing with *\^lack* drains my energy

- 1 Definitely does not apply
- 2 Not really
- 3 Neutral
- 4 Applies sometimes
- 5 Definitely applies
- 6 Can't say

PIBD

When ^ Jack wakes up in a bad mood, I know we're in for a long and difficult day

- 1 Definitely does not apply
- 2 Not really
- 3 Neutral
- 4 Applies sometimes
- 5 Definitely applies
- 6 Can't say

PIUC

^ Jack's feelings towards me can be unpredictable or can change suddenly

- 1 Definitely does not apply
- 2 Not really
- 3 Neutral
- 4 Applies sometimes
- 5 Definitely applies
- 6 Can't say

PISM

^ Jack is sneaky or manipulative with me

- 1 Definitely does not apply
- 2 Not really
- 3 Neutral
- 4 Applies sometimes
- 5 Definitely applies
- 6 Can't say

PISE

^ *lack* openly shares his/her feelings and experiences with me

- 1 Definitely does not apply
- 2 Not really
- 3 Neutral
- 4 Applies sometimes
- 5 Definitely applies
- 6 Can't say

DRUG

As you know many people have experimented with drugs at some time. During the past year have you used any recreational drugs like cannabis, cocaine or

- 1 Occasionally
- 2 Regularly
- 3 Never
- 4 Can't say

IF drinks alcohol at all (ALDR=1-6)

```
CAAM
The next few questions are about drinking alcohol
Have you ever felt you should cut down on your drinking?
1 Yes
2 No
3 Can't say
CACR
Have people annoyed you by criticising your drinking?
1 Yes
2 No
3 Can't say
CAGU
Have you ever felt bad or guilty about your drinking?
1 Yes
2 No
3 Can't say
CAMO
Have you ever had a drink first thing in the morning to steady your
nerves or to get rid of a hangover (eye opener)?
```

Main Respondent Module H: Self-Completion

1 Yes | 2 No

| 3 Can't say | ENDIF

ASK WANT-RULI TO NEW RESPONDENTS ONLY

WANT

The last few questions are to do with how you feel about your life so far. Please enter the number next to the statement which is most true for you.

- 1 I never really seem to get what I want out of life
- 2 I usually get what I want out of life
- 3 Can't say

CONT

Please enter the number next to the statement which is most true for you.

- 1 I usually have a free choice and control over my life
- 2 Whatever I do has no real effect on what happens to me
- 3 Can't say

RULI

Please enter the number next to the statement which is most true for you.

- 1 Usually I can run my life more or less as I want to
- 2 I usually find life's problems just too much for me
- 3 Can't say

WALI

Finally,

Here is a scale from 1 - 10 where '1' means that you are completely dissatisfied and '10' means that you are completely satisfied.

Please enter the number which corresponds with how satisfied or dissatisfied you are about the way your life has turned out so far.

3 2 4 5 6 7 8 9 10 1 11 Completely Completely Can't dissatisfied satisfied say

HEnd

Thank you for answering these questions. Please tell the interviewer you have finished now and they will carry on with the interview.

Module J: Employment, Income and Education

WKWK

I'd now like to ask you some questions about paid work. Can I just check, did you do any paid work last week (that is the 7 days ending last Sunday) as either an employee or self-employed?

- 1 Yes2 No
- *IF not in paid work last week [WKWK=2]*

```
Even though you weren't working did you have a job that you were away
from last week?
  1 Yes
  2 No
IF [JBAW=1]
  AWWY
What was the main reason you were away from work last week?
| 1 Maternity Leave
| 2 Parental Leave
| 3 Paternity Leave
| 4 Other Leave/holiday
| 5 Sick/injured
| 6 Laid off/on short time
| 7 Other personal family reason
| 8 Other reasons
| LWKY
When did you last attend work in this job?
| NOTE YEAR OF LAST ATTENDING
| Range: 1999-2005
| LWKM
When did you last attend work in this job?
| NOTE MONTH OF LAST ATTENDING
| 1 January
| 2 February
| 3 March
| 4 April
| 5 May
```

Main Respondent

Module J: Employment, Income and Education

| 9 September |
|--|
| 10 October |
| 11 November |
| 12 December |
| ENDIF |
| l ENDIF |
| IF currently in paid work or on leave [WKWK=1 or JBAW=1] |
| ЈВТІ |
| What is your main job? |
| Text |
| JBDO |
| What do you mainly do/what will you mainly be doing in your job? |
| INTERVIEWER: CHECK SPECIAL QUALIFICATIONS/TRAINING NEEDED |
| TO DO THE JOB |
| Text |
| EMPS |
| Are you working as an employee or self-employed in your main job? |
| 1 Employee |
| 2 Self-employed |
| IF employee [EMPS=1] |
| SUPV |
| Do you have any managerial duties or are you supervising any other |
| employees? |
| 1 Manager |
| 2 Foreman or supervisor |
| 3 Not a manager or supervisor |
| IF manager or supervisor [SUPV=1, 2] |
| SUPN |
| Do you supervise more than 25 people? |
| 1 Yes |
| |
| |

```
1 1
 | ENDIF
ENDIF
IBSY
When did you first start your job with this employer/this period of self-
employment?
If you have had periods of working and not working for this employer, please
 give me the date on which your current period of working for this employer
started.
 ENTER YEAR HERE
 Range: 1965-2005
JBSM
INTERVIEWER ENTER MONTH HERE:
IF CAN RECALL ONLY SEASON: Winter=02, Spring=05, Summer=08,
Autumn=11
1 January
2 February
3 March
4 April
5 May
6 June
7 July
8 August
9 September
10 October
11 November
12 December
IF employee [EMPS=1]
 | EMPT
 | CARD J2
 Which type of organization do you work for in you main job?
 | 1 Private firm/company/PLC
2 Civil Service or Central Government (not armed forces)
| 3 Local government or town hall (including Local education
      Authority, fire, police)
  4 National Health Service or NHS Trust
| 5 State Higher education (university or polytechnic)
| 6 Nationalised industry
 7 Non-profit making organization (including charity, co-operative)
```

| | 8 Armed Forces |
|---|--|
| ĺ | 9 Other |
| | LEMBNI |
| | EMPN About how many manda work for your ampleyor at the place (huilding |
| 1 | About how many people work for your employer at the place (building, |
| 1 | branch or work site) where you work? 1 Works alone |
| 1 | |
| 1 | |
| 1 | 3 3-9 |
| 1 | 4 10-24 |
| 1 | 5 25-49 |
| ! | 6 50-99 |
| ! | 7 100-199 |
| ! | 8 200-499 |
| ! | 9 500-999 |
| ļ | 10 1000 or more |
| ļ | 11 DK, fewer than 25 |
| | 12 DK, 25 or more |
| | IF more than three people at workplace [EMPN=3-12] |
| i | |
| İ | EMPM |
| İ | Are the people who work at the place where you work/are the people |
| i | working for youREAD OUT |
| i | 1 Mostly women, |
| i | 2 about half women and half men, |
| İ | 3 or mostly men? |
| | į I |
| | ENDIF |
| 1 | PSYM |
| 1 | Thinking about the other people you work with, on the whole, how |
| 1 | sympathetic would you say they are to your responsibilities as a parent? |
| 1 | |
| 1 | Would you say they areREAD OUT |
| 1 | · · |
| 1 | 1 sympathetic |
| 1 | 2 unsympathetic |
| | 3 or neither? |
| | FLXW |
| | CARD J3 |
| 1 | Which, if any, of these arrangements have you made use of in you current |
| 1 | main job? Or (IF AWAY FROM WORK): Which of these arrangements do |
| 1 | you plan to make use of? |
| I | you plan to make use or: |
| | |

| 1 1 | 1 Part-time working |
|-----|--|
| Ιİ | 2 Job-sharing |
| Ϊİ | 3 Flexible working hours (flexi-time) |
| Ϊİ | 4 Working at or from home occasionally |
| | 5 Working at or from home all the time |
| | 6 Special shifts (e.g. evening, school hours) |
| | 7 School term-time contracts |
| | 8 Ability to change from full-time to part-time hours |
| | 9 None of these |
| | FLXB |
| | CARD J4 |
| | And which, if any, of these arrangements have you made use of in you |
| | current main job? Or (IF AWAY FROM WORK): Which of these |
| | arrangements do you plan to make use of? |
| | 1 Financial help with childcare/childcare vouchers |
| ii | 2 Workplace nursery or crèche |
| ii | 3 Other nurseries supported by employer |
| Ιİ | 4 Help with finding childcare facilities away from the workplace |
| Ϊİ | 5 Care for children after school hours or during school holidays |
| İ | 6 Time off for family emergencies |
| | 7 Career breaks for personal reasons |
| | 7 Paternity leave (time off work for fathers) |
| | 8 Parental Leave |
| | 9 A telephone to use for family reasons |
| | 10 None of these |
| | ЕМРВ |
| | CARD J5 |
| ii | Do you receive any of the following benefits from your employer? |
| ii | CODE ALL THAT APPLY |
| iί | 1 Company car or car allowance |
| ii | 2 Profit-related payments or bonus |
| Ϊİ | 3 Employee share ownership scheme |
| | 4 Private health insurance |
| | 5 Four or more weeks paid annual leave (excluding public holidays) |
| | 6 None of these |
| | FMDD |
| | EMPP |
| | CARD J6 CODE 6 CANNOT BE PART OF A MULTI-CODE |
| | |
| | And can you tell me which, if any, of the pensions on this card you have? 1 Employer's final salary occupational pension scheme |
| | 2 Employer's money purchase (or annuity) pension scheme |
| 1 1 | 2 Employer 5 money parenase (or annuity) pension scheme |

| | 3 Employer's other pension scheme, don't know what type 4 A personal pension scheme 5 A stakeholder pension 6 None of these |
|---|--|
| | |
| | IF self-employed [EMPS=2] |
| | SEEM |
| | |
| | WKGE Are the people working for youREAD OUT 1 Mostly women, 2 about half women and half men, 3 or mostly men? |
| | |
| | PSEM Do you have a personal pension scheme? 1 Yes 2 No 3 Is making other provision (e.g. assets, house, paintings) |
| | ENDIF |
| | WKHM Do you work mainly at or from home in your main job? 1 Yes 2 No |
| | WKHR How many hours do you usually work a week in your job, excluding meal breaks? INCLUDE USUAL OVERTIME. IF NO USUAL ASK FOR AVERAGE. Range: 1120 |
| ٨ | Main Respondent |

```
ADHR
 Do you usually work any additional weekly hours or unpaid overtime?
 Interviewer note: in main job
 1 Yes
 2 No
 IF work unpaid overtime [ADHR=1]
   NUMH
 How many hours of unpaid overtime to you usually
   work in a week?
   NOTE USUAL AVERAGE UNPAID OVERTIME HOURS PER WEEK
   Range: 1...50
 ENDIF
 CCHR
 Would you prefer to work more, the same or fewer hours than you do now
 in your main job, bearing in mind that your earnings would change
 accordingly?
 1 More than present
 2 Same
 3 Fewer
 4 Don't know
 DAYW
 How many days of the week do you work on?
 1 One
 2 Two
 3 Three
 4 Four
 5 Five
 6 Six
 7 Seven
 9 It Varies
 EVEW
 CARD J7
 In your job or jobs how often do you work in the evening after 6pm and up
| to 10pm?
| 1 Every day
2 Every week
3 At least once a month
```

- 4 Less than once per month
- 5 Never

NGTW

CARD J7 AGAIN

In your job or jobs how often do you work at night after 10pm and up to 7am?

- 1 Every day
- 2 Every week
- 3 At least once a month
- 4 Less than once per month
- 5 Never

SATW

CARD J8

In your job or jobs how often do you work on Saturday?

- 1 Every week
- 2 Every 2-3 Saturdays
- 3 At least once a month
- 4 Less than once per month
- 5 Never

SUNW

CARD 19

In your job or jobs how often do you work on Sunday?

- 1 Every week
- 2 Every 2-3 Sundays
- 3 At least once a month
- 4 Less than once per month
- 5 Never

TRAV

On a typical day, how long does it take you to get from home to work, one way?

NOTE: INCLUDE ANY DIVERSION TO DROP OFF CHILD BUT NOT INCLUDING ANY TIME ACTUALLY SPENT AT THE DROP OFF PLACE

- 1 Under 5 minutes
- 2 5, under 15 minutes
- 3 15, under 30 minutes
- 4 30, under 45 minutes
- 5 45, under 1 hour
- 6 1 under 2 hours
- 7 2 or more hours
- | 8 Works at home

Main Respondent

```
9 No fixed place of work
  10 Can't say
  RWRK
  CARD J10
  What are the main reasons you are in paid work?
  1 Financial, I am the main breadwinner
  2 Financial, I need to contribute to family finances even though I am not
     the main breadwinner
  3 Financial, for family extras
  4 Career
  5 Enjoyment
  6 To give time for myself
  7 To have adult company
  8 Other reason
  IF other reason [RWRK=8]
    RWRX
    SPECIFY
    Text
  ENDIF
ENDIF
IF not currently in paid work or on leave from a job [JBAW=2]
  NWRK
 CARD J11
  Which of these best describes your current status?
  CODE ONE ONLY
 1 Looking after the family
2 Found a job, waiting to start it
  3 Out of work and looking for a job
  4 Out of work, for reasons of poor health
  5 Taking part in the New Deal (training, task force or voluntary work)
  6 On another Government training scheme
  7 On a modern apprenticeship scheme
  8 Full-time student
  95 Not in paid work for some other reason
  IF looking after family OR on a modern apprenticeship OR full time student
  | OR other reason [NWRK=1,7,8,95]
Main Respondent
```

| | LOOK |
|------|--|
| ļ | Are you currently looking for paid work? Is that full-time work, part-time |
| | work or either of these? |
| 1 | 1 Yes - full-time |
| | 2 Yes - part-time |
| 1 | 3 Yes – either full or part time |
| 1 | 4 No- not looking for work |
| į | IF not looking for work [LOOK=4] |
| | |
| İ | CARD J12 |
| İ | Why is that? PROBE: What other reasons? |
| ĺ | 1 Prefer to be at home with the family rather than working |
| ĺ | 2 I prefer to look after my children myself |
| | 3 I cannot earn enough to pay for childcare |
| | 4 I cannot find suitable childcare |
| | 5 There are no jobs in the right place for me |
| | 6 There are no jobs with the right hours for me |
| | 7 There are no jobs available for me |
| | 8 I am on a training course |
| | 9 My family would lose benefits if I was earning |
| | 10 I am caring for an elderly or ill relative or friend |
| | 11 I prefer not to work |
| | 12 My husband/partner disapproves |
| | 13 I have a new baby |
| | 14 Other reason |
| | IF other reason (RNOT=14) |
| i | RNOX |
| | SPECIFY |
| | |
| | |
| | ENDIF |
| i | FUTR |
| ĺ | Do you plan to start looking for paid work at any time in the |
| | future? |
| | |
| | |
| | 3 Undecided |
| | |

Main Respondent Module J: Employment, Income and Education

```
| ENDIF
  ENDIF
 NSTY
  When did this period of not working start?
  IF NEVER WORKED CODE Never=1 AND RECORD DATE OF LEAVING
  FULL-TIME EDUCATION
  Range: 1964-2005
 NSTM
  When did this period of not working start?
  1 January
 2 February
 3 March
 4 April
 5 May
 6 June
 7 July
 8 August
 9 September
 10 October
  11 November
  12 December
ENDIF
IF employee (EMPS=1)
  NETA
  Last time you were paid (in your main job) what was your total take home pay
 that is after all deductions for tax, National Insurance, union dues, pension
  and so on, but including overtime, bonuses, commission and tips?
  RESPONDENTS TO CHECK PAYSLIP IF POSSIBLE
  WRITE IN: £
  Range: 1 .. 100,000
  Don't know
  Refusal
 CHECK J1
| IF gave income [NETA=RESPONSE]
    NETP
  How long a period did that pay cover?
Main Respondent
```

```
| 1 1 week
| 2 Fortnight
| 3 Four weeks
| 4 Calendar month
| 5 Year
  6 Other (specify)
| IF Other [NETP=6]
| NETO
| | Please specify
  | TEXT: UP to 60 characters
  ENDIF
| TAXC
| CARD J13
Does this amount include any tax credits?
| 1 Yes, the Child Tax Credit
  2 Yes, the Working Tax Credit (Previously Working Families Tax Credit)
| 3 Yes, the Child Care Tax Credit
| 4 Yes, the Disabled Persons Tax Credit
| 5 No (exclusive code)
6 (Spontaneous: gets Child's Tax Credit but NOT included in amount
     given)
  7 (Spontaneous: gets WTC (previously WFTC) but NOT included in
     amount given)
  8 (Spontaneous: gets DPTC but NOT included in amount given)
ENDIF
GROA
And the last time you were paid what was your gross pay - that is before any
deductions? NOTE: EXCLUDE ANY TAX CREDITS ADDED TO PAY
RESPONDENTS TO CHECK PAYSLIP IF POSSIBLE
WRITE IN: £
Range: 1 .. 70,000
Don't know
Refusal
CHECKS J2, J3
IF gross pay given [GROA=RESPONSE]
| GROP
```

Main Respondent

| How long a period did that cover? 1 week 2 Fortnight 3 Four weeks 4 Calendar month 5 Year 6 Other (specify) |
|--|
| |
| ENDIF |
| ENDIF |
| SEPA I know that it is sometimes difficult for self-employed people to give an exact figure for their income, but could you please think about your take home income in the last 12 months. That is, the amount you personally took out of the business after all taxes and costs. About how much is this? WRITE IN: £ Range: 1 999,999 Don't know Refusal |
| ENDIF |
| REIN You have already told me about income from your current job. Do you receive any other regular income from paid work at all - I mean from a second job, odd jobs, casual work and so on? 1 Yes 2 No |

ENDIF

```
IF not in paid work or on leave [JBAW=2]
  OCIN
  Do you receive any occasional income from paid work at all - I mean from
  odd jobs, casual work and so on?
 1 Yes
  2 No
ENDIF
IF received income from odd jobs [REIN=1 OR OCIN=1]
  HOWK
  How many hours do you usually work a month in your second/odd job(s),
  excluding meal breaks but including any overtime you might do? NOTE:
  IF NO USUAL HOURS ASK FOR AVERAGE
  WRITE IN HOURS:
  Range: 1.. 120
  1 Don't know
  2 Refused
  EASE
  Before tax and other deductions how much did you earn from your second
  and all other occasional jobs in the last calendar month? IF 'DON'T
  KNOW/CAN'T REMEMBER' PROBE: Can you give me an approximate
  amount?
  ENTER TO NEAREST £:
  Range: 1 .. 1200
  1 Don't know
  2 Refused
ENDIF
```

STBE

CARD J14

I now want to talk about income from sources other than work. At present, are you (or your husband/wife/partner) receiving any of the state benefits or payments shown on this card?

INTERVIEWER: PROBE FOR CHILD BENEFIT BEFORE ACCEPTING NO, AS ALL SHOULD RECEIVE THIS.

Main Respondent

INTERVIEWER: ONLY INCLUDE BENEFITS TO LIVE-IN PARTNERS

- 1 Yes
- 2 No

```
IF receiving any state benefits [STBE=1]
 STWO
| CARD J14 AGAIN
Which of these are you (or your wife/husband/partner) receiving? PROBE:
 Any others? UNTIL FINAL 'No'.
 1 Child Benefit
2 Child's Tax Credit
| 3 Working Tax Credit (previously Working Families Tax Credit)
 4 Child Care Tax Credit
5 Disabled Persons Tax Credit
6 Guardian's Allowance
 7 Income Support
8 Jobseekers Allowance
 9 Housing Benefit
 10 Council Tax Benefit
 11 Invalid Care Allowance
 12 Widow's Pension or Widowed Mother's Allowance (National Insurance)
 13 Disability Living Allowance
 14 Incapacity Benefit
 15 Maternity Allowance
 16 Statutory Maternity Pay from your employer or former employer
 17 Grant from the Social Fund for Maternity Expenses
 18 Other Care Grant from the Social Fund
 19 Some other state benefit (specify)
 IF other state benefit [STWO=19]
 | STWX
  | Specify other state benefit
  | Text
 ENDIF
 IF receives child tax credit [STWO=2]
 | CTCA
  | How much do you receive as Child Tax Credit?
| | WRITE IN AMOUNT: £
| | Range: 0 ... 6000
```

Main Respondent

| - | Don't know |
|---|---|
| İ | Refusal |
| İ | Ì |
| | CTCP |
| | What period does this cover? |
| | 1 1 week |
| - | 2 2 weeks |
| ĺ | 3 Four weeks |
| İ | 4 Calendar month |
| i | 5 Other (specify) |
| i | |
| i | IF other period [CTCP=5] |
| i | |
| ĺ | CTCX |
| i | Please specify |
| i | Text |
| i | i i |
| i | ENDIF |
| i | i i |
| i | ENDIF |
| i | |
| i | IF receives working tax credit [STWO=3] |
| ĺ | |
| 1 | WTCA |
| - | How much do you receive from Working Tax Credit (previously Working |
| ١ | Families Tax Credit)? |
| İ | WRITE IN AMOUNT: £ |
| İ | Range: 0 3000 |
| İ | Don't know |
| i | Refusal |
| i | İ |
| i | WTCP |
| İ | What period does this cover? |
| İ | 1 1 week |
| i | 2 2 weeks |
| i | 3 Four weeks |
| i | 4 Calendar month |
| i | · |
| | 5 Other (specify) |
| - | 5 Other (specify) |
| | |
| | 5 Other (specify) |
| | |
| | |
| | IF other period [WTCP=5] |

Main Respondent Module J: Employment, Income and Education

```
| \cdot |
  | ENDIF
 ENDIF
  IF receives child care tax credit [STWO=4]
 | CCTA
  | WRITE IN AMOUNT: £
  | Range: 0 .. 10,500
  | Don't know
  | Refusal
  | CCTP
  | What period does this cover?
  | 1 1 week
  1 2 2 weeks
  | 3 Four weeks
  | 4 Calendar month
  | 5 Other (specify)
  | IF other period [CCTP=5]
  | CCTX
  | | Please specify
  | | Text
  | ENDIF
  ENDIF
ENDIF
REPA
CARD J15
Do you (and your wife/husband/partner) currently receive a regular payment from
any of the sources on this card?
1 Yes
2 No
IF receives a regular payment from any source [REPA=1]
  REPO
| CARD J15 AGAIN
```

120

```
Which of these are you (or your wife/husband/partner) receiving? PROBE:
  Any others? UNTIL FINAL 'No'.
  1 Education grants/student shops or work
  2 Training/government training scheme allowance
  3 Employers maternity/paternity pay
  4 Maintenance allowance or other regular payments direct from a former
  husband or wife or partner/Maintenance allowance or other regular
  payments from CSA
  5 Regular cash help from parents
  6 Regular cash help from other relatives or friends outside the household
  7 Rent from boarders, lodgers or sub-tenants/rent from other property
  8 Other income from organisations or other persons outside the household
  9 Pension from a former employer
  10 Income from investments, including interest on savings
  11 Allowance for a foster child
  12 Any other source of regular family/household income (specify)
  IF other source [REPO=12]
    REPX
    Please specify
    Text
  ENDIF
ENDIF
```

ASK INCO TO ALL WITH A PARTNER IN THE HOUSEHOLD

INCO

CARD J16

This card shows income in amounts. Which of the groups on this card represents (you and your husband's/wife's/partner's) total take-home income from all these sources and earnings, after tax and other deductions? Just tell me the letter beside the row that applies to your joint incomes.

- 1 A. £0 £1700
- 2 B. £1700.01 £3300
- 3 C. £3300.01 £5000
- 4 D. £5000.01 £6500
- 5 E. £6500.01 £8500
- 6 F. £8500.01 £11,000
- 7 G. £11,000.01 £14,000
- 8 H. £14,000.01 £16,500
- 9 I. £16,500.01 £19,500

Main Respondent

10 J. £19,500.01 - £22,000 11 K. £22,000.01 - £28,000 12 L. £28,000.01 - £33,000 13 M. £33,000.01 - £39,000 14 N. £39,000.01 - £44,000 15 O. £44,000.01 - £50,000 16 P. £50,000.01 - £55,000 17 Q. £55,000.01 - £85,000 18 R. £85,000 and above 96 Don't know

Refused

ASK INCM TO ALL WITHOUT A PARTNER IN THE HOUSEHOLD

INCM

97

CARD J16

This card shows income in annual amounts. Which of the groups on this card represents <u>your</u> total take-home income from all these sources and earnings, after tax and other deductions? Just tell me the letter beside the row that applies to <u>you</u>.

96 Don't know97 Refused

SARE

Do you save regularly? (NOTE THIS CAN BE INTO A BANK OR BUILDING SOCIETY ACCOUNT, A CREDIT UNION, OR SOME OTHER WAY)

1 Yes

2 No

```
IF save regularly (SARE=1)
SARO
Are you saving for a particular reason, such as to pay bills or to buy something, or for no particular reason?
Putting aside money for bills
Saving for a particular purchase (e.g. car, house deposit, durable goods)
Saving for the future/long-term (e.g. for a pension)
Savings for future needs of children (e.g. university, private school fees)
Saving for a holiday
No particular purpose - just saving, a habit, etc.
Other reason
```

MAFI

Main Respondent Module J: Employment, Income and Education How well would you say you (and your wife/husband/partner are managing financially these days? Would you say you are READ OUT

- 1 Living comfortably
- 2 Doing alright
- 3 Just about getting by
- 4 Finding it quite difficult
- 5 Or, finding it very difficult

BEHB

CARD J18

Sometimes families are not able to pay every bill when it falls due. May I ask, are you up-to-date with the bills on this card, or are you behind with any of them?

- 1 Not behind with any of these
- 2 Behind with the electricity bill
- 3 Behind with the gas bill
- 4 Behind with other fuel bills like coal or oil
- 5 Behind with Council Tax
- 6 Behind with insurance policies
- 7 Behind with telephone bill
- 8 Behind with television/video rental or HP
- 9 Behind with other HP payments
- 10 Behind with water rates
- 11 Behind with credit card payments
- 12 Behind with bank or other loan repayments

IF pays rent or mortgage (ROOW=2, 3, 4, 5, 6) and STWO <> 9)

RENP

Do you consider paying your mortgage or rent to be

RUNNING PROMPT

- 1 Very easy to manage
- 2 Fairly easy to manage
- 3 Neither easy nor difficult to manage
- 4 Fairly difficult to manage
- 5 Or, very difficult to manage

ĖNDIF

STWC

I would now like to ask you about things that relate to people's standard of living. Do you have any of the following items? A warm waterproof coat for *^Jack*

- 1 Yes
- 2 No

Main Respondent

```
IF doesn't have it (STWC=2)
   WAWC
  Is this because you do not want this/these or cannot afford this/these?
  1 Does not want
  2 Cannot afford
ENDIF
STFS
New properly fitted shoes for ^Jack
1 Yes
2 No
IF doesn't have it (STFS=2)
  WAFS
  Is this because you do not want this/these or cannot afford this/these?
  1 Does not want
  2 Cannot afford
ENDIF
STFV
Fresh fruit or vegetables at least once a day for ^Jack
1 Yes
2 No
IF doesn't have it (STFV=2)
  WAFV
  Is this because you do not want this/these or cannot afford this/these?
  1 Does not want
  2 Cannot afford
ENDIF
STIS
Insurance for contents of your home
1 Yes
2 No
IF doesn't have it (STIS=2)
Main Respondent
Module J: Employment, Income and Education
```

124

```
WAIS
  Is this because you do not want this/these or cannot afford this/these?
  1 Does not want
  2 Cannot afford
ENDIF
STHL
Do you have a hobby or leisure activity
1 Yes
2 No
IF doesn't have it (STHL=2)
  WAHL
  Is this because you do not want this/these or cannot afford this/these?
  1 Does not want
  2 Cannot afford
ENDIF
STSY
Two pairs of weather-proof shoes for yourself
2 No
IF doesn't have it (STSY=2)
  WASY
  Is this because you do not want this/these or cannot afford this/these?
  1 Does not want
  2 Cannot afford
ENDIF
STMW
A small amount of money to spend on yourself weekly, not on the family
1 Yes
2 No
IF doesn't have it (STMW=2)
  WAMW
Is this because you do not want this/these or cannot afford this/these?
Main Respondent
Module J: Employment, Income and Education
```

```
1 Does not want
  2 Cannot afford
ENDIF
STAW
Holiday away from home once a year not staying with relatives
1 Yes
2 No
IF doesn't have it (STAW=2)
  WAAW
  Is this because you do not want this/these or cannot afford this/these?
  1 Does not want
  2 Cannot afford
ENDIF
STWF
The ability to replace worn out furniture
1 Yes
2 No
IF doesn't have it (STWF=2)
 WAWF
Is this because you do not want this/these or cannot afford this/these?
| 1 Does not want
  2 Cannot afford
ENDIF
ASK PAPR-WHOA IF A FULL OR PART TIME PARTNER IN HOUSEHOLD
PAPR
INTERVIEWER CODE: WAS RESIDENT PARTNER OR OTHER NON-RESIDENT/
PART-TIME RESIDENT PARENT PRESENT DURING INCOME QUESTIONS?
1 Yes
2 No
IF partner present during income question [PAPR=1]
| WHOA
Main Respondent
```

126

Module J: Employment, Income and Education

Millennium Cohort Study Second Survey: CAPI Questionnaire Documentation

```
| INTERVIEWER CODE: WHO ANSWERED THESE QUESTIONS?
| 1 Main respondent
| 2 Partner/other parent as well
|
ENDIF
```

ASK EDUS-NVCQ IF MAIN RESPONDENT SAME AS MCS1 OR IF MAIN RESPONDENT WAS PARTNER AT MCS1 (SMAR = 1) OR (PRNH = 4 AND STAT = 3/4)

EDUS

I'd now like to ask a few questions about your education and qualifications since ^*lack* was aged 9 months.

Have you acquired any new qualifications?

- 1 Yes
- 2 No

IF acquired new qualifications [EDUS=1]

NACQ

CARD J19

Please tell me which of these qualifications on this card you have gained since

^ Jack was 9 months old?

| CODE ALL THAT APPLY

- 1 Higher degree
- 2 First degree
- | 3 Diplomas in higher education
- 4 A / AS / S levels
- 5 O level / GCSE grades A-C
- 6 GCSE grades D-G
- 7 Other academic qualifications (incl. Overseas)
- 8 None of these qualifications EXCLUSIVE CODE

NVCQ

CARD J20

Please tell me which of these qualifications on this card you have gained since

^Jack was 9 months old?

CODE ALL THAT APPLY

- 1 Professional qualifications at degree level
- 2 Nursing / other medical qualifications
- 3 NVQ / SVQ / GSVQ level 3
- 4 Trade apprenticeships
- 5 NVQ / SVQ / GSVQ level 2
- 6 NVQ / SVQ / GSVQ level 1

Main Respondent

- 7 Other vocational qualifications (incl. overseas)
- 8 None of these qualifications EXCLUSIVE CODE

ENDIF

INTR

Are you linked to the internet at work, college or at home?

- 1 Yes, at work or college
- 2 Yes, at home
- 3 Yes, both
- 4 Yes, elsewhere
- 5 No neither

IF had difficulty at MCS1 with reading/filling out forms/dealing with numbers [FFBSKILL=1 and HHQL=1]

COSI

Since we last interviewed you when ^*Jack* was 9 months old, have you ever been on any courses to improve your reading or number skills?

- 1 Yes, reading
- 2 Yes, number
- 3 Yes, both
- 4 No, neither

ENDIF

ASK LFTE-COUR TO NEW RESPONDENTS ONLY (SMAR=2 AND PRNH=1,2,3,5) OR (SMAR=2 AND PRNH=4 AND STAT=5,6,7)

LETE

I'd now like to ask a few questions about your education. First, how old were you when you left full-time continuous education?

IF LEFT AND LATER RETURNED TO BECOME A FULL-TIME STUDENT, ASK: How old were you when you <u>first</u> left?

IF SANDWICH COURSE OR GAP YEAR TREAT AS FULL-TIME CONTINUOUS EDUCATION, IF STILL IN FULL-TIME EDUCATION, CODE 0

WRITE IN Range: 14-35

ACQU

CARD J19 AGAIN

Please tell me whether you have any of the qualifications on this card. IF YES: Please look down the list starting from the top and tell me the first one you come to that you have. CODE ONE ONLY

Main Respondent

- 1 Higher degree
- 2 First degree
- 3 Diplomas in higher education
- 4 A / AS / S levels
- 5 O level / GCSE grades A-C
- 6 GCSE grades D-G
- 7 Other academic qualifications (incl. overseas)
- 8 None of these qualifications

VCQU

CARD J20 AGAIN

And please tell me whether you have any of the qualifications on this card. IF YES: Please look down the list starting from the top and tell me the first one you come to that you have.

- 1 Professional qualifications at degree level
- 2 Nursing / other medical qualifications
- 3 NVQ / SVQ / GSVQ level 3
- 4 Trade apprenticeships
- 5 NVQ / SVQ / GSVQ level 2
- 6 NVQ / SVQ / GSVQ level 1
- 7 Other vocational qualifications (incl. overseas)
- 8 None of these qualifications

READ

As you may know, many people have problems with reading. Can I just check, can you read aloud to a child from a children's storybook (in your own language)? IF YES: Can you usually read this easily or with difficulty?

- 1 Yes, easily
- 2 Yes, with difficulty
- 3 No

FORM

Can you usually read and fill out forms you might have to deal with (in your own language)? IF YES: Can you usually read this easily or with difficulty?

- 1 Yes, easily
- 2 Yes, with difficulty
- 3 No

MATH

When you buy things in shops with a five or ten pound note, can you usually tell if you have the right change? PROBE IF YES: Can you usually do this easily or with difficulty?

- 1 Yes, easily
- 2 Yes, with difficulty

Main Respondent

3 No

IF have difficulty with reading aloud, filling in forms, checking change in shops [READ=2 or 3 or FORM=2 or 3 or MATH=2, 3]

MANA Do problems with reading, writing or maths make it difficult to manage day to day activities, like paying bills, writing letters and so on? 2 No IF have difficulty managing day to day activities [MANA=1] **COUR** Have you ever been on any courses to improve your reading or number | skills? | 1 Yes, reading 2 Yes, number Yes, both | 3 4 No, neither **ENDIF ENDIF**

Module K: Housing and Local Area

DO NOT ASK ADSA-MOFL IF BOTH PARENTS IN HH ARE NEW OR IF LONE PARENT WHO IS NEW (SMAR <> YES AND SPAR <> MAIN RESPONDENT WAS PREVIOUS PARTNER)

```
ADSA
```

```
Interview check: Is address same as on (date of last interview)
```

- 1 Yes
- 2 No

```
IF address is different [ADSA=2]
```

MOAD

Now some questions about where you live.

When did you move to this address?

INTERVIEWER: FIRST ENTER YEAR

Range 1920-2005

CHECK K1

MOMO

NOW ENTER MONTH MOVED TO THIS ADDRESS

- 1 January
- 2 February
- 3 March
- 4 April
- 5 May
- 6 June
- 7 July
- 8 August
- 9 September
- 10 October
- 11 November
- 12 December

MOTY

CODE OR ASK: Is this accommodation ... READ OUT...

- 1 ...a house or bungalow,
- 2 a flat or maisonette,
- 3 a studio flat.
- 4 or, room(s) or a bedsit?
- 95 Other (specify)

Main Respondent

```
IF other kind of accommodation [MOTY=95]
  MOAX
   INTERVIEWER: TYPE IN OTHER TYPE OF ACCOMMODATION
  ENDIF
 IF accommodation is flat or bedsit [MOTY=2, 3, 4]
  | MOFL
  On what floor of this building is your main living accommodation?
    CODE LOWEST FLOOR WITH LIVING ACCOMMODATION.
         Basement/semi-basement
         Ground floor/street level
  2
  3
         1st floor
         2nd floor
    4
    5
         3rd floor
         4th - 9th floor
 6
         10th floor or higher
  7
 ENDIF
ENDIF
```

ROMA

How many rooms do you and your family have here excluding bathrooms, toilets, halls and garages?

ENTER NUMBER OF ROOMS

Range: 1...99 CHECK K2

ROOW

CARD K1

Do you *^or your ^partner* own or rent your home or have some other arrangement?

- 1 Own outright
- 2 Own mortgage/loan
- 3 Part rent/part mortgage (shared equity)
- 4 Rent from local authority
- 5 Rent from Housing Association
- 6 Rent privately
- 7 Living with parents
- 8 Live rent free
- 9 Squatting

Main Respondent

95 Other

```
If address is different from last interview [ADSA=2]
  MOWH
  CARD K2
  What were the main reasons you moved to this address?
  CODE ALL THAT APPLY
       Wanted to buy
  1
  2
       Wanted larger home
  3
       Wanted better home
  4
       Job change/nearer work
  5
       Spouse or partner job change
  6
       To be nearer relative(s)
  7
       Could no longer afford it
  8
       Evicted/repossessed
       Relationship breakdown
  9
  10
       New relationship
  11
       Wanted to move to better area
  12
       For children's education
  13
       Just wanted a change
       Wanted place of my own
  14
  15
       Problem with neighbours
  95
       Other (specify)
  IF other reason for moving [MOWH=95]
    INTERVIEWER: TYPE IN OTHER REASON RESPONDENT MOVED
  | Text
  -
  ENDIF
  OTPL
  Is this the only other place you and Cohort Child have lived at since
  we last interviewed you on (date of last interview)?
  1 Yes
  2 No
  IF not only other place lived since last interview [OTPL=2]
    OTPM
```

Main Respondent

| How many other places have you lived at? |
|---|
| Range 1-97 |
| CHECK K3 |
| |
| ENDIF |
| |
| HOMS |
| Since (date of last interview) has there been a time when you were |
| homeless, by that I mean you had to move out of a place and had nowhere |
| permanent to live? |
| 1 Yes |
| 1 2 No |
| |
| IF has been homeless since MCS1 [HOMS=1] |
| |
| HOSS |
| Are you still homeless? |
| 1 Yes |
| 2 No |
| |
| HOMP |
| What was the main reason you moved out of the place you |
| were living in before you became homeless? |
| 1 Tenancy came to an end |
| 2 Home repossessed |
| 3 Evicted |
| 4 Fell out with parents |
| 5 Marriage/relationship broke down |
| 95 Other reason |
| |
| IF moved out for other reason [HOMP=95] |
| |
| |
| INTERVIEWER: TYPE IN OTHER REASON |
| RESPONDENT MOVED OUT |
| Text |
| |
| |
| |
| STWH |
| Where ^(are you staying while you look for/Where did you stay while |
| you are looking for somewhere to live? |
| CODE ALL THAT APPLY |
| 1 Bed and breakfast |
| 1 Dea and Decaration |

```
3
       Homeless hostel
       Friend/relative's house
   4
   5
       Women's refuge
  95
       Other
  IF other place [STWH=95]
  | STWX
  | INTERVIEWER: TYPE IN OTHER PLACE
    RESPONDENT STAYED
| | Text
| ENDIF
| HOHW
  And how long were you/have been homeless?
  INTERVIEWER: IS ANSWER GOING TO BE IN WEEKS OR
  MONTHS
  IF LESS THAN ONE WEEK, CODE WEEKS
       Weeks
   1
   2
       Months
  IF answer given in weeks [HOHW=1]
  | HOWK
  | INTERVIEWER: ENTER NUMBER OF WEEKS
  | HOMELESS
  | IF LESS THAN ONE WEEK, CODE 0 WEEKS
    Range: 1...52
| ELSEIF answer given in months (HOWK=2]
  | HOMT
  | INTERVIEWER: ENTER NUMBER OF MONTHS
    HOMELESS
  | Range: 1...28
| ENDIF
ENDIF
GDAC
Now I'd like to ask about your home itself
First, do you have access to a garden?
IF YES, ASK: Is that for your sole use or shared with anyone else?
```

| 1 Yes, sole use | 2 Yes, shared | 3 No | ENDIF

HEUS

CARD K3

^(Can I check what sort of heating are you using now?/What kind of heating do you use?)

PROBE: What else?

IF HEATING DOES NOT WORK CODE AS NO HEATING

CODE ALL THAT APPLY

- 1 No heating [exclusive code]
- 2 Central heating
- 3 Coal fires
- 4 Wood fires or stoves
- 5 Gas fires
- 6 Electric fires
- 7 Paraffin heaters
- 95 Other

DAMP

How much of a problem do you have with damp or condensation on the walls in your home, apart from in the kitchen or bathroom?

- 1 No damp
- 2 Not much of a problem
- 3 Some problems
- 4 Great problem

If new address or had no phone at MCS1

PHON

Is there a working telephone in your home, including mobiles?

IF YES: Probe for incoming/outgoing?

- 1 Yes for incoming and outgoing calls
- 2 Yes, incoming only
- 3 No

ENDIF

Main Respondent

CARU

```
Do you (or your wife/husband/partner) have the regular use of a car or van as a
passenger or driver?
    Yes
 2
    No
IF have regular use of a car or van [CARU=1]
  CARN
  How many cars or vans do you ^(and your wife/husband/partner) have
 TYPE IN NUMBER OF CARS/VANS
  Range: 1...99
  CHECK K3
ENDIF
PETH
Which of the following pets do you keep in your home at present?
READ OUT AND CODE ALL THAT APPLY.
1 Dog
2 Cat
3 Other furry pets
4 Bird
5 Any other? Write in
6 None
7 Don't know
If pets currently kept at home [PETH=5]
  PETN
  INTERVIEWER: TYPE IN OTHER ANSWER
  Text
ENDIF
IF NOT NEW PARENTS (SMAR<>1 AND SPAR<>4)
  PETB
  And which of the following pets did you keep in your home during \(^{Jack's}\)
 first year of life?
  READ OUT AND CODE ALL THAT APPLY.
| 1 Dog
```

Main Respondent

| 2 Cat |
|---|
| 3 Other furry pets |
| 4 Bird |
| 5 Any other? Write in |
| 6 None |
| 7 Don't know |
| |
| If pets kept at home during first year [PETB=5] |
| |
| PETS |
| INTERVIEWER: TYPE IN OTHER ANSWER |
| Text |
| |
| ENDIF |
| |
| ENDIF |

HOSA

CARD K4

Which of these phrases best describes how you feel about your home?

- 1 Very satisfied
- 2 Fairly satisfied
- 3 Neither satisfied nor dissatisfied
- 4 Fairly dissatisfied
- 5 Very dissatisfied

AREA

CARD K4 AGAIN

And how satisfied or dissatisfied are you with the area you live in. By your area, I mean within about a mile or 20 minutes walk of here?

- 1 Very satisfied
- 2 Fairly satisfied
- 3 Neither satisfied nor dissatisfied
- 4 Fairly dissatisfied
- 5 Very dissatisfied

ARGD

CARD K5

Is this a good area to bring up children?

- 1 Excellent
- 2 Good
- 3 Average
- 4 Poor
- 5 Very poor

Main Respondent

6 SPONTANEOUS ONLY: Don't know

ARAR

CARD K6

Which of these phrases best describes how safe you feel the area you live in is?

- 1 Very safe
- 2 Fairly safe
- 3 Neither safe nor unsafe
- 4 Fairly unsafe
- 5 Very unsafe

HODI

CARD K7

Every household is different from one another in many ways. The next set of question deals with how much activity or calmness there is in your home. Can you choose your answer from this card.

INTERVIEWER: 'sometimes' = 'neither agree not disagree'

It's really disorganised in your home:

- 1 Strongly agree
- 2 Agree
- 3 Neither agree nor disagree
- 4 Disagree
- 5 Strongly disagree

HOTH

CARD K7 AGAIN

You can't hear yourself think in your home:

- 1 Strongly agree
- 2 Agree
- 3 Neither agree nor disagree
- 4 Disagree
- 5 Strongly disagree

HOCA

CARD K7 AGAIN

The atmosphere in your home is calm:

- 1 Strongly agree
- 2 Agree
- 3 Neither agree nor disagree
- 4 Disagree
- 5 Strongly disagree

Main Respondent

Module L: Other Matters

VOTE- RSMA ASKED TO NEW RESPONDENTS ONLY (SMAR=2)

VOTE

I'd like to ask a few more questions about some other issues. Talking to people about the General Election on the 7th of June 2001 we have found that a lot of people didn't manage to vote. How about you? Did you manage to vote in the General Election?

NOTE: IF NOT ELIGIBLE OR TOO YOUNG TO VOTE, CODE AS NO.

- 1 Yes
- 2 No

POIT

How interested would you say you are in politics. Would you say you were

...READ OUT...

- 1 very interested,
- 2 fairly interested,
- 3 not very interested,
- 4 or, not at all interested?

RELG

Do you regard yourself as belonging to any particular religion? IF YES: Which?

- 1 No religion
- 2 Christian, no denomination
- 3 Roman Catholic
- 4 Church of England/Ireland/Anglican/Episcopal
- 5 United Reformed Church (URC)/Congregational
- 6 Baptist
- 7 Methodist
- 8 Presbyterian/Church of Scotland
- 9 Free Presbyterian
- 10 Other Christian
- 11 Hindu
- 12 Jew
- 13 Muslim/Islam
- 14 Sikh
- 15 Buddhist
- 16 Other non Christian

Main Respondent Module L: Other Matters

```
IF Other Christian or Other non Christian [RELG=10, 16]
  RELX
  INTERVIEWER: TYPE IN OTHER RELIGION
  Text
ENDIF
IF does belong to any particular religion
[RELG=2,3,4,5,6,7,8,9,10,11,12,13,14,15,16]
  RSMA
  How often, if at all, do you attend services or meetings connected with
  your religion.
  Do you attend ...READ OUT...
       ...once a week or more,
  1
  2
       less often but at least once a month,
  3
        sometimes, but less than once a month,
  4
       or, very rarely or never?
ENDIF
```

CHTI

I'd just like to ask a few more questions about *^Jack*. A lot of parents nowadays feel they don't have enough time to spend with their children. How do you feel about the amount of time you have to spend with *^Jack*.

Would you say you have ... READ OUT...

- 1 ... plenty of time with \(^{Jack}\),
- 2 just enough,
- 3 not quite enough,
- 4 or, nowhere near enough?
- 5 Don't know

IF nowhere near enough time [CHTI=4]

CHTN

Why do you feel you do not have enough time to spend with ^Jack?

CODE ALL THAT APPLY

- 1 Works long hours
- 2 Works away from home
- 3 Other work reasons
- 4 Demands of domestic work

Main Respondent

Module L: Other Matters

| 5 Demands of other children | 6 Respondent is in poor health | 95 Other | IF other reason [CHTN=95] | | CHTX | | INTERVIEWER: SPECIFY | Text | ENDIF

Module M: Employment History (same mother as mcs1 only)

ASK WRKC

IF IN PAID WORK/ON LEAVE (WKWK=1 OR JBAW=1) AND CURRENT JOB STARTED BEFORE DATE OF LAST INTERVIEW (JBSY<DATE OF LAST INTERVIEW)

OR

IF NOT IN PAID WORK/ON LEAVE (JBAW=2 AND CURRENT PERIOD OF NOT WORKING STARTED BEFORE DATE OF LAST INTERVIEW (SRTY<DATE OF LAST INTERVIEW)

WRKC

We were interested in what you were doing between the last interview and today, but I see from what you told me earlier, you have been (employed in the same job/not employed) all the time since we last interviewed you. Is this correct?

1 Yes - employed all the time

2 Yes- not working all the time

3 No

IF no [WRKC=3]

J10_ovey/J38_ovey

Correct the date of the start of the current activity i.e. job or not working

period

INTERVIEWER: RECORD YEAR

ENTER Range:

J10_ovem/J38_ovem

ENTER MONTH

- 1 January
- 2 February
- 3 March
- 4 April
- 5 May
- 6 June
- 7 July
- 8 August
- 9 September
- 10 October
- 11 November
- 12 December

Main Respondent

| M | lillennium Cohort Study Second Survey: CAPI Questionnaire Documentation |
|-------|--|
| E | NDIF |
| | F employed in same job throughout [WRKC=1] |
| | MLPL Did you have any periods of maternity leave or parental leave while you have been working with this employer? 1 Yes 2 No |
| E | NDIF |
| | F NOT employed in the same job or in same period of not working since the last interview WRKC<>1,2] |
| | INTRO GIVE OUT PRINTED CALENDAR I would like to ask you about jobs and spells of employment since the last interview when Cohort Child was 9 months old. Can you take this Calendar to help you think back over time. Mark on it when Cohort child was 9 months old and what you were doing then. |
| | You also told me that your current (job/not working period) started in (DATE AT JBSY or DATE AT SRTY or DATE at YRST). You could mark that on the Calendar. |
| | IF HAS HAD ANOTHER BABY/BABIES SINCE COHORT MEMBER (FROM HOUSEHOLD GRID - INCLUDE ADOPTIONS) (CREL CODES 11-15 AND HHQ12 AGE = <3): You also told me earlier you now have another baby/other babies born on (DATE FROM HHQ12). It will be important for us to fit this birth/ these births into the picture you give us. Can you mark on the Calendar this other birth date/these other birth dates. |

I would like you to mark on all the changes in your employment you have had since the last interview and until your current job/not working period started. We can go over each change and get the details and timing straight. We would like to get as complete a picture as possible. This means we are interested in

SHOW CARD M1 AND READ OUT:

- periods of paid work (even if they were very short);
- changes of jobs within the same employer, like promotions or just a

Main Respondent Module M: Employment History change of job;

- periods of maternity leave or parental leave;
- periods on training schemes or in full time education as a student; and periods out of work, as unemployed, or sick leave, or looking after the family.

IF HAS HAD/ADOPTED ADDITIONAL BABY/BABIES SINCE COHORT MEMBER (CREL=11-15 AND PAGE <3)

We are particularly interested in whether you took any maternity or parental leave, if you were working around the time you were pregnant with children born after Cohort child.

REPEAT PSTA-STJB UNTIL DATE REPORTED AT PSTA IS BEFORE DATE OF LAST INTERVIEW

PSTA

I'll start by asking you what you were doing immediately before your (current spell of employment/not working) which you told me earlier started on (IF WKWK = 2 USE DATE FROM NSTY/NSTM ELSE DATE FROM JBSY/JBSM)

SHOW CARD M2

Can you look at this card please and tell me which of the descriptions comes closest to what you were doing immediately before then? Please don't forget to mention any periods of parental leave or maternity leave lasting four weeks or more.

- 1 Doing a different job for same employer
- 2 Either working for a different employer OR In paid employment (not self employed) OR Working for myself (self employed)
- 3 Unemployed/looking for work
- 4 Retired from work altogether
- 5 Having a baby or on maternity leave
- 6 On parental leave
- 7 Looking after family or home
- 8 In full-time education/student
- 9 Long term sick or disabled
- 10 On government training scheme
- 11 Something else (WRITE IN)

IF doing something else (PSTA=11)
|
| PSTX
| Please specify

Main Respondent

Text

```
ENDIF
 YRST
 On what date did you start doing that?
 IF DON'T KNOW MONTH ENTER '98' or try for season as in main q're
 IF CAN RECALL ONLY SEASON: Winter = 02, Spring = 05, Summer = 08,
 Autumn = 11
 INTERVIEWER: RECORD YEAR
 Range: 1964-2005
 MSRT
 ENTER MONTH
 IF DON'T KNOW MONTH ENTER '98' OR TRY FOR SEASON
 IF CAN RECALL ONLY SEASON: Winter=02, Spring=05, Summer=08,
 Autumn=11
 1 January
 2 February
 3 March
 4 April
 5 May
 6 June
 7 July
| 8 August
9 September
|10 October
|11 November
12 December
 IF paid employment spell [PSTA=1, 2]
 | JHSJ
   Could you give me some details of that job which you started in (DATE
 | AT YRST). Please tell me the exact job title and describe fully the sort of
 | work you did.
 | NB: IF MORE THAN ONE JOB, MAIN=MOST HOURS
   IF EQUAL HOURS THEN HIGHEST PAID
 | ENTER JOB TITLE
 | Text
   JHSD
   ENTER FURTHER DETAILS OF JOB
```

| | Text |
|----------|---|
| | FTPT Were you a full-time employee, a part-time employee or self-employed? 1 F/T Employee 2 P/T Employee 3 Self-employed |
| | <pre>IF self-employed[FTPT=3] EMPA Did you have any employees? 1 Yes 2 No</pre> |
| | I ENDIF |
| | IF F/T or P/T employee [FTPT=1,2] |
| | SUPM Did you have any managerial duties, or did you supervise any other employees? 1 Manager 2 Foreman/Supervisor 3 Not Manager or Supervisor |
| | ENDIF |
| E | NDIF |
| IF | doing a different job for same employer [PSTA=1] |
| | SAMW Was this job at the same workplace as the job you told me about before? Same Different |
| Ë | NDIF |
| | doing a different job for same employer OR either working for a different apployer [PSTA=1 OR 2] |
| | STJB Would you look at this card please and tell me which of the statements |

```
on the card best describes why you stopped doing that job?
    1
         Promoted
    2
         Left for better job
    3
         Made redundant
         Dismissed/sacked
    5
         Temporary job ended
         Took retirement
    6
    7
         Health reasons
    8
         Left to have baby (not on maternity leave)
         Left to have baby by going on maternity leave
    9
         Look after own children
    10
         Look after older adult
    11
         Left because could not have hours flexibility I wanted
    12
         Left because could not have extended leave I wanted
    13
    14
         Other reason
  ENDIF
  SHIS
  Here is a summary of what you have told us you have been doing since
  (^date last interview).
  Present: (DATE FROM JBSY OR SRTY OR YRST) - Present (Employment
  status from PSTA, "period of not working" if JBAW=2 OR
  "EMPLOYMENT" if EMPS=1/2
  Previous: (MOST RECENT DATA FROM YRST) - (MOST RECENT
  Employment status FROM PSTA (ALL PERIODS TO BE LISTED
  STARTING WITH MOST RECENT, WITH CORRESPONDING
  EMPLOYMENT STATUS)
  Is there anything that we have missed?
  1 Yes, something missed
  2 No, nothing missed
REPEAT PSTA-STJB UNTIL SHIS=2
ENDIF
IF FEED FORWARD ECONOMIC STATUS IS "ON LEAVE FROM JOB"
(FEAC=2) OR ANY OTHER NON-WORKING STATUS (FEAC=4/5/85/86/95/-1/-
8/-9) AND THERE HAS BEEN ANY SPELL OF EMPLOYMENT
(PSTA=1 OR 2) WHERE START DATE AT YRST IS AFTER COHORT MEMBER
DOB
Main Respondent
Module M: Employment History
                                                                      150
```

| СНКН |
|--|
| Can I just confirm that the first time you returned to work (from leave – if |
| FEAC=2) after Cohort child was born was (Date at PSTA for earliest occasion where PSTA = 01 or PSTA = 02) |
| where 131A = 01 01 131A = 02) |
| Note to CAPI: Date at PSTA for first occasion PSTA=01 or 02 is first after birth cohort child not necessarily first in sequence of history's collection which is |
| going backwards in time. |
| 1 Yes 2 No |
| 2 110 |
| IF date not correct[CHKH=2] |
| WRWY |
| INTERVIEWER CODE REASON FOR ERROR: |
| 1 Whole job missed out |
| 2 Start date of job needs to be corrected |
| |
| ENDIF |
| |
| IF WRWY=1 GO BACK TO SHIS AND ADD JOB |
| IF start of job needs to be corrected [WRWY=2] |
| |
| So when was the first time you returned to work after Cohort child was |
| born? |
| |
| INTERVIEWER: RECORD YEAR |
| Range: 1964-2005 |
| |
| ENTER MONTH |
| IF DK MONTH ENTER '98' OF SEASON: WINTER=-2, SPRING=05, |
| SUMMER=08, AUTUMN=11 |
| 1 January |
| 2 February |
| 3 March |
| |
| |
| |
| 8 August |
| 1 10 |

of

```
9 September
  | 10 October
    11 November
  | 12 December
  ENDIF
ENDIF
IF working in same job since last interview [WRKC=1]
  YRTN
  GIVE OUT PRINTED CALENDAR
  I'd like to ask you now about any spells of maternity or parental leave you
  may have had since we last interviewed you in (date from feed forward)
  We can mark that date on this calendar.
  IF HAS HAD/ADOPTED ANOTHER BABY/BABIES SINCE COHORT
  MEMBER (CREL CODES 11-15 AND PAGE = <3): You also told
  me earlier you now have another baby/other babies born on .... (DATE
  FROM HOUSEHOLD GRID). It will be important for us to fit this
  birth/these births into the picture you give us. Can you mark on the
  Calendar the other birth date(s).
  Can I just check, when did you go back to work after the birth of (Cohort
  Child)?
  INTERVIEWER: RECORD YEAR
  Range: 2000-2005
  MRTN
  ENTER MONTH
  IF DK MONTH ENTER '98' OF SEASON: WINTER=-2, SPRING=05,
  SUMMER=08, AUTUMN=11
  1 January
  2 February
  3 March
  4 April
  5 May
  6 June
  7 July
  8 August
  9 September
```

Main Respondent

Millennium Cohort Study Second Survey: CAPI Questionnaire Documentation

Main Respondent

```
7 July
  8 August
  9 September
  10 October
  11 November
  12 December
  PARL
  Apart from any maternity leave did you take any spells of parental leave
  lasting 4 weeks or more?
 1 Yes
  2 No
  IF had spells [PARL=1]
  | NWKP
  | How many weeks did you take altogether?
    ENTER NUMBER OF WEEKS
  | Range: 4...110
  ENDIF
ENDIF
FSTS
Can I also ask you, after you first left full time education, what was your first ever
main job? Please exclude any part time or vacation jobs held while in full-time
education.
WRITE IN
99=NEVER HAD JOB
Text
FSTD
DETAILS OF WHAT MAINLY DID IN JOB
Text
IF has ever had a job (FSTS<>99)
  FSTY
  When did you start that job?
  INTERVIEWER: RECORD YEAR
  Range: 1900...2005
```

Main Respondent Module M: Employment History

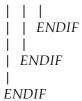
FSTM

```
ENTER MONTH
1 January
2 February
3 March
4 April
5 May
6 June
7 July
8 August
9 September
10 October
11 November
12 December
FSTC
Can I check was cohort child your first child?
1 Yes
2 No
IF not first born [FSTC=2]
| CJBS
What job were you doing immediately before you had your first child?
| 1 Same job as first ever main job (at FSTS)
2 At school when first pregnant
   3 Job Given
  IF job given [CJBS=3]
     CJOB
     WRITE IN DETAILS OF JOB
 | | Text
 | ENDIF
  IF same job as first ever main job or job written in [CJBS=1 or 3]
     CJBY
     When did you stop work before your first birth?
     Don't know/can't remember=01
     INTERVIEWER: RECORD YEAR
     Range: 1960...2000
 | CJBM
```

| 1 | ENTER MONTH |
|--------|---|
| i | 1 January |
| Ĺ | 2 February |
| ĺ | 3 March |
| ĺ | 4 April |
| | 5 May |
| | 6 June |
| | 7 July |
| | 8 August |
| | 9 September |
| | 10 October |
| | 11 November |
| | 12 December |
| | |
| | MATB |
| | Did you take maternity leave for that birth? |
| | 1 Yes |
| | |
| | IF took maternity leave [MATB=1] |
| | |
| | Did you return to work after that first birth before cohort child was |
| l I | born? |
| 1 | |
| l | INTERVIEWER: RECORD YEAR |
| | Range: 1960-2000 |
| i | |
| İ | CRTM |
| ĺ | ENTER MONTH |
| İ | 1 January |
| | 2 February |
| | 3 March |
| | |
| | |
| | |
| | |
| | |
| | 9 September |
| | |
| | |
| ļ | 12 December |
| | |
| - 1 | |

Main Respondent Module M: Employment History

Millennium Cohort Study Second Survey: CAPI Questionnaire Documentation



Main Respondent Module M: Employment History

MODULE N: Older Siblings

(Older siblings of cohort member aged 15 or less)

A number of questions relating to the National Evaluation of the Children's Fund (NECF) were conducted at this point. These formed the basis of a report from the NECF to the DFES. These questions are not included as they relate to specific services undertaken within wards. On the data file associated with the Older Siblings, there is a flag to indicate which older siblings participated in this element of the questionnaire.

IF there are older siblings in household **OSOS** The last set of questions are about [^Cohort child's name or twins names etc]'s older brothers and sisters. There are some questions for you to answer by yourself on the computer and then there will be a few more for the interviewer to ask you. Are you happy to answer them? 1 Yes 2 No END IF IF OSOS=1 **OSAC** The next questions are for you to answer yourself on the computer. (Will you be able to read and answer these yourself or would you prefer me to read them out loud?) INTERVIEWER CODE: HAS RESPONDENT ACCEPTED THE SELF-**COMPLETION** 1 Self-completion accepted 2 Self-completion refused 3 Not able to do self completion 4 Self-completion administered by interviewer | 3 Refused self completion IF self completion refused [OSAC =2] **OSRR** | 1 Didn't like computer 2 Child crying / needed attention etc

158

Main Respondent Module N: Older Siblings

| 3 Worried about confidentiality |
|--|
| 4 Concerned as someone else present |
| 5 Couldn't be bothered |
| 6 Other |
| ENDIF |
| IF not able to do self completion [OSAC =3] |
| |
| 1 Eyesight problems |
| 2 Reading / literacy problems |
| 3 Language problems |
| ENDIF |
| ENDIF |
| IF NOT accepted previous self-completion module [ScAc <> 1], but has accepted this older siblings self-completion [OSAC = 1] |
| OSST |
| **** START OF SELF-COMPLETION QUESTIONS **** |
| The next questions are for you to answer yourself. They all ask you to choose one answer from those listed on the screen. |
| Please choose your answer by pressing the number next to the answer you wan to give and then press the large key with the red sticker (the <enter key).<="" td=""></enter> |
| Please ask the interviewer if you want any help. Now press 1 and THEN the key with the red sticker to continue 1 Press 1 and <enter continue.<="" td="" to=""></enter> |
| ENDLE |
| ENDIF |

MAIN RESPONDENT ANSWERS QUESTIONS <SDOP> TO <SDOE> FOR EACH OLDER SIBLING AGED 15 YEARS OR LESS ALL COUNTRIES MAX 2 OLDER SIBLINGS, SELECTED BY COMPUTER

SDOP Please give your answers on the basis of the child's behaviour over the last six months. Now thinking about [^name of older sibling] [^name of older sibling] is considerate of other people's feelings 1 Not true 2 Somewhat true 3 Certainly true 4 Can't say **SDOR** Please give your answers on the basis of the child's behaviour over the last six months. [^name of older sibling] is restless, overactive, cannot stay still for long 1 Not true 2 Somewhat true 3 Certainly true 4 Can't say **SDOH** Please give your answers on the basis of the child's behaviour over the last six months. [^name of older sibling] often complains of headaches, stomach-aches or sickness 1 Not true 2 Somewhat true 3 Certainly true 4 Can't say **SDOS** Please give your answers on the basis of the child's behaviour over the last six months.

[^name of older sibling] shares readily with other children (treats, toys, pencils

Main Respondent Module N: Older Siblings

etc.) 1 Not true

- 2 Somewhat true
- 3 Certainly true
- 4 Can't say

SDOT

Please give your answers on the basis of the child's behaviour over the last six months.

[^name of older sibling] often has temper tantrums or hot tempers

- 1 Not true
- 2 Somewhat true
- 3 Certainly true
- 4 Can't say

SDOX

Please give your answers on the basis of the child's behaviour over the last six months

[^name of older sibling] is rather solitary, tends to play alone

- 1 Not true
- 2 Somewhat true
- 3 Certainly true
- 4 Can't say

SDOB

Please give your answers on the basis of the child's behaviour over the last six months.

[^name of older sibling] is generally obedient, usually does what adults request

- 1 Not true
- 2 Somewhat true
- 3 Certainly true
- 4 Can't say

SDOW

Please give your answers on the basis of the child's behaviour over the last six months.

[^name of older sibling] has many worries, often seems worried

- 1 Not true
- 2 Somewhat true
- 3 Certainly true
- 4 Can't say

SDOU

Please give your answers on the basis of the child's behaviour over the last six months.

[^name of older sibling] is helpful if someone is hurt, upset or feeling ill

- 1 Not true
- 2 Somewhat true
- 3 Certainly true
- 4 Can't say

SDOQ

Please give your answers on the basis of the child's behaviour over the last six months.

[^name of older sibling] is constantly fidgeting or squirming

- 1 Not true
- 2 Somewhat true
- 3 Certainly true
- 4 Can't say

SDOG

Please give your answers on the basis of the child's behaviour over the last six months.

[^name of older sibling] has at least one good friend

- 1 Not true
- 2 Somewhat true
- 3 Certainly true
- 4 Can't say

SDOC

Please give your answers on the basis of the child's behaviour over the last six months.

[^name of older sibling] often fights with other children or bullies them

- 1 Not true
- 2 Somewhat true
- 3 Certainly true
- 4 Can't say

SDOD

Please give your answers on the basis of the child's behaviour over the last six months.

Millennium Cohort Study Second Survey: CAPI Questionnaire Documentation [^name of older sibling] is often unhappy, down-hearted or tearful 1 Not true 2 Somewhat true 3 Certainly true 4 Can't say **SDOI** Please give your answers on the basis of the child's behaviour over the last six months. [^name of older sibling] is generally liked by other children 1 Not true 2 Somewhat true 3 Certainly true 4 Can't say **SDOY** Please give your answers on the basis of the child's behaviour over the last six months. [^name of older sibling] is easily distracted, concentration wanders 1 Not true 2 Somewhat true 3 Certainly true 4 Can't say **SDON** Please give your answers on the basis of the child's behaviour over the last six [^name of older sibling] is nervous or clingy in new situations, easily loses

confidence

1 Not true 2 Somewhat true

3 Certainly true

4 Can't say

Main Respondent Module N: Older Siblings

SDOK

Please give your answers on the basis of the child's behaviour over the last six months.

[^name of older sibling] is kind to younger children

- 1 Not true
- 2 Somewhat true
- 3 Certainly true
- 4 Can't say

SDOL

Please give your answers on the basis of the child's behaviour over the last six months.

[^name of older sibling] often lies or cheats

- 1 Not true
- 2 Somewhat true
- 3 Certainly true
- 4 Can't say

SDOZ

Please give your answers on the basis of the child's behaviour over the last six months.

[^name of older sibling] is picked on or bullied by other children

- 1 Not true
- 2 Somewhat true
- 3 Certainly true
- 4 Can't say

SDOV

Please give your answers on the basis of the child's behaviour over the last six months.

[^name of older sibling] often volunteers to help others (parents, teachers, other children)

- 1 Not true
- 2 Somewhat true
- 3 Certainly true
- 4 Can't say

SDTH

Please give your answers on the basis of the child's behaviour over the last six months.

[^name of older sibling] thinks things out before acting

- 1 Not true
- 2 Somewhat true
- 3 Certainly true
- 4 Can't say

SDST

Please give your answers on the basis of the child's behaviour over the last six months.

[^name of older sibling] steals from home, school or elsewhere

- 1 Not true
- 2 Somewhat true
- 3 Certainly true
- 4 Can't say

SDOA

Please give your answers on the basis of the child's behaviour over the last six months.

[^name of older sibling] gets on better with adults than with other children

- 1 Not true
- 2 Somewhat true
- 3 Certainly true
- 4 Can't say

SDOF

Please give your answers on the basis of the child's behaviour over the last six months.

[^name of older sibling] has many fears, is easily scared

- 1 Not true
- 2 Somewhat true
- 3 Certainly true
- 4 Can't say

| | SDOE Please give your answers on the basis of the child's behaviour over the last six months. |
|---|--|
| | [^name of older sibling] sees tasks through to the end, has good attention span 1 Not true 2 Somewhat true 3 Certainly true 4 Can't say |
| E | ENDIF |
| C | MAIN RESPONDENT ANSWERS QUESTIONS <sdop> TO <sdoe> FOR EACH DLDER SIBLING AGED 10 YEARS OR LESS ENGLAND ONLY MAX 2 OLDER SIBLINGS, SELECTED BY COMPUTER</sdoe></sdop> |
| | SDSC Does [^name of older sibling] sometimes go to sports classes or sports clubs that are not connected to their school to do sport, gymnastics, swimming, martial arts, horse riding, chess and so on? 1 Yes 2 No |
| | SDCB Does [^name of older sibling] sometimes go to cubs, brownies, scouts, guides, boys brigades or woodcraft folk? 1 Yes 2 No |
| | SDAN Does [^name of older sibling] sometimes go to dance classes on any kind outside school? 1 Yes 2 No |
| | SDDP Does [^name of older sibling] sometimes go to classes outside of school to do drawing, painting, making pots or anything like that? 1 Yes 2 No. |

| SDML Does [^name of older sibling] have any music lessons, or sing in a choir or outside school? 1 Yes 2 No | groups |
|---|--------|
| SDAR Does [^name of older sibling] sometimes go to any clubs connected with the Army, Royal Air Force or Royal Navy? 1 Yes 2 No | ne |
| SDPC Does [^name of older sibling] sometimes go to the local playcentre or adversal playground? 1 Yes 2 No | enture |
| SDPL Does [^name of older sibling] sometimes go to the local public library? 1 Yes 2 No | |
| SDSH During school holidays does [^name of older sibling] sometimes go to a lo summer holiday or play scheme? 1 Yes 2 No | cal |
| Now some questions about whether [^name of older sibling] goes to any e activities run by their school | xtra |
| SDBC Does [^name of older sibling] sometimes go to a breakfast clubs before sch starts? 1 Yes 2 No 3 Not at school | ool |

| SDHC Does [^name of older sibling] sometimes go to a homework club? 1 Yes 2 No 3 Not at school |
|---|
| SDAS Does [^name of older sibling] sometimes go to an after school club? 1 Yes 2 No 3 Not at school |
| SDPS Does [^name of older sibling] sometimes stay on after school to play in a sports team or to play organised games? 1 Yes 2 No 3 Not at school |
| SDBO Does [^name of older sibling] sometimes stay on after school to play in a band or orchestra, or sing in a choir or group? 1 Yes 2 No 3 Not at school |
| Some young people go to other kinds of classes outside school |
| SDLL Does [^name of older sibling] sometimes go to classes outside school to learn a language? 1 Yes 2 No |
| SDSW Does [^name of older sibling] sometimes go to classes for school work at the weekend? 1 Yes 2 No |
| · |

| SDPT Does [^name of older sibling] have a private tutor for any school lessons? 1 Yes 2 No |
|--|
| SDRC Does [^name of older sibling] sometimes go to classes connected with his/her religion or his / her culture ? 1 Yes 2 No |
| Now some questions about [^name of older sibling] health |
| SDDT Has [^name of older sibling] ever been to see a dentist? 1 Yes 2 No |
| SDDF Has [^name of older sibling] ever had any dental fillings? 1 Yes, more than one 2 Yes, one 3 No |
| ENDIF |
| INTERVIEWER ASKS QUESTIONS <scam> TO <lesc> FOR EACH OLDER SIBLING AGED 15 YEARS OR LESS FOR ENGLAND ONLY MAXIMUM 4 OLDER SIBLINGS, AS SELECTED BY COMPUTER,</lesc></scam> |
| SCAM Does attend school? 1 Yes 2 No |
| ASK QUESTIONS <ossa> TO <cosc> IF OLDER SIBLING ATTENDS SCHOOL</cosc></ossa> |
| OSSA Does attend the same school as [^Cohort child's name or twins names etc]? 1 Yes 2 No |
| IF does NOT attend same school [OSSA <> 1] |
| Main Respondent Module N: Older Siblings 169 |

| | OSNM What is the full name of the school that is at now? ENTER NAME OF SCHOOL ENDIF |
|---|--|
| | SCCX Do you pay school fees for to go to this school? |
| | INTERVIEWER: DO NOT INCLUDE 'TOP UP' FEES 1 Yes 2 No |
| | IF pay school fees [SCCX = 1] |
| | LESU Does the school tell you what level is at in English, Maths and Science? By level we mean National Curriculum Level which help teachers assess pupils work and monitor their progress. You may have been told this at parents evening or in your child's report. 1 Yes 2 No |
| | |
| | |
| | LEMA What level is [^name of older sibling] at in: Maths? Range: 18 |
| | LESC What level is[^name of older sibling] at in: Science? Range: 18 |
| | |
| | |
| _ | == += == |

INTERVIEWER ASKS <TEEX> TO <POYR> FOR EACH OLDER SIBLING AGED 15 YEARS OR LESS FOR ENGLAND ONLY MAXIMUM 2 OLDER SIBLINGS, AS

Main Respondent Module N: Older Siblings

SELECTED BY COMPUTER

```
TEEX
 In the last 12 months, has [^name of older sibling] been temporarily excluded from
 school, that is 'suspended', even for a day?
 1 Yes
 2 No
TEXW
 Have you or your partner spoken to any of the people listed belows about this?
 1 Teacher from your child's school
 2 GP (family doctor)
 3 Health visitor or practice nurse
 4 Consultant or specialist doctor
 5 Child psychologost or psychiatrist
 6 Social worker
 7 Police officer
 8 Education welfare officer
 9 School counsellor
 10 Other counsellor or support worker
 11 Family or friends
 12 Any other
 13 None of these
 IF [TEXW <> 11,13] FOR EACH OF THE SERVICES USED
 | TEXX
| | Was it your or your partner's idea to speak to [^SERVICE USED]
| | 1 Me / Partner
| 2 Outside family
| | TEXZ
| Overall how satisfied were you with the contact with [^SERVICE USED]
| | 1 Very satified
| 2 Fairly satisfied
| | 3 Neither satisfied or dissatisfied
| | 4 Rather dissatified
| | 5 Very dissatified
| ENDIF
```

```
PEEX
 In the last 12 months, has [^name of older sibling] been permanently excluded
 from school, that is 'expelled'?
 1 Yes
  2 No
  3 Not at school
 Have you or your partner spoken to any of the people listed belows about this?
 1 Teacher from your child's school
 2 GP (family doctor)
 3 Health visitor or practice nurse
 4 Consultant or specialist doctor
 5 Child psychologost or psychiatrist
 6 Social worker
 7 Police officer
 8 Education welfare officer
 9 School counsellor
 10 Other counsellor or support worker
 11 Family or friends
 12 Any other
 13 None of these
 IF [PEXW <> 11,13] FOR EACH OF THE SERVICES USED
 | PEXX
| | Was it your or your partner's idea to speak to [^SERVICE USED]
| | 1 Me / Partner
| | 2 Outside family
| | PEXZ
| Overall how satisfied were you with the contact with [^SERVICE USED]
| | 1 Very satified
| 2 Fairly satisfied
| | 3 Neither satisfied or dissatisfied
| | 4 Rather dissatified
| | 5 Very dissatified
 ENDIF
```

```
BUSC
 In the last 12 months, has [^name of older sibling] been bullied, either in or out of
  1 Yes
 2 No
 3 Not at school
 BUSW
 Have you or your partner spoken to any of the people listed belows about this?
  1 Teacher from your child's school
 2 GP (family doctor)
  3 Health visitor or practice nurse
  4 Consultant or specialist doctor
  5 Child psychologost or psychiatrist
  6 Social worker
  7 Police officer
  8 Education welfare officer
  9 School counsellor
  10 Other counsellor or support worker
  11 Family or friends
  12 Any other
 13 None of these
 IF [BUSW <> 11,13] FOR EACH OF THE SERVICES USED
 | BUSX
| | Was it your or your partner's idea to speak to [^SERVICE USED]
| | 1 Me / Partner
| 2 Outside family
| | BUSZ
| Overall how satisfied were you with the contact with [^SERVICE USED]
| | 1 Very satified
| | 2 Fairly satified
| | 3 Neither satisfied or dissatisfied
| | 4 Rather dissatified
| | 5 Very dissatified
  ENDIF
 COSC
In the last 12 months, has the school had to contact you [^or your husband/wife]
Main Respondent
```

173

Module N: Older Siblings

```
about because of [^name of older sibling] 's behaviour at school?
  1 Yes
  2 No
 CSCW
  Have you or your partner spoken to any of the people listed belows about this?
  1 Teacher from your child's school
  2 GP (family doctor)
  3 Health visitor or practice nurse
  4 Consultant or specialist doctor
  5 Child psychologost or psychiatrist
  6 Social worker
  7 Police officer
  8 Education welfare officer
  9 School counsellor
  10 Other counsellor or support worker
  11 Family or friends
 12 Any other
  13 None of these
  IF [CSCW <> 11,13] FOR EACH OF THE SERVICES USED
 | CSCX
| | Was it your or your partner's idea to speak to [^SERVICE USED]
| | 1 Me / Partner
   2 Outside family
| | CSCZ
| Overall how satisfied were you with the contact with [^SERVICE USED]
| | 1 Very satisfied
| 2 Fairly satified
| | 3 Neither satisfied or dissatisfied
| | 4 Rather dissatified
| | 5 Very dissatified
| ENDIF
ENDIF
IF older sibling is aged 8 - 15 years
| COAT
```

```
In the last 12 months, has the school or anyone else had to contact you
 [^or your husband/wife] about because [^name of older sibling] haven't been
 attending school
 when should have been?
  1 Yes
  2 No
 CATW
 Have you or your partner spoken to any of the people listed belows about this?
 1 Teacher from your child's school
 2 GP (family doctor)
 3 Health visitor or practice nurse
 4 Consultant or specialist doctor
 5 Child psychologost or psychiatrist
 6 Social worker
 7 Police officer
 8 Education welfare officer
 9 School counsellor
 10 Other counsellor or support worker
 11 Family or friends
 12 Any other
 13 None of these
 IF [CATW <> 11,13] FOR EACH OF THE SERVICES USED
 | CATX
| | Was it your or your partner's idea to speak to [^SERVICE USED]
| | 1 Me / Partner
| 2 Outside family
| | CATZ
| Overall how satisfied were you with the contact with [^SERVICE USED]
| | 1 Very satified
| | 2 Fairly satified
| | 3 Neither satisfied or dissatisfied
| | 4 Rather dissatified
| | 5 Very dissatified
 ENDIF
 SMYR
 In the last 12 months, do you think that [^name of older sibling] has had a
```

```
problem with smoking?
  1 Yes
  2 No
 SMYW
 Have you or your partner spoken to any of the people listed belows about this?
 1 Teacher from your child's school
 2 GP (family doctor)
 3 Health visitor or practice nurse
 4 Consultant or specialist doctor
 5 Child psychologost or psychiatrist
 6 Social worker
 7 Police officer
 8 Education welfare officer
 9 School counsellor
 10 Other counsellor or support worker
 11 Family or friends
 12 Any other
 13 None of these
 IF [SMYW <> 11,13] FOR EACH OF THE SERVICES USED
| | SMYX
| | Was it your or your partner's idea to speak to [^SERVICE USED]
| | 1 Me / Partner
   2 Outside family
| | SMYZ
| Overall how satisfied were you with the contact with [^SERVICE USED]
| | 1 Very satified
| 2 Fairly satified
| | 3 Neither satisfied or dissatisfied
| | 4 Rather dissatified
| | 5 Very dissatified
 ENDIF
 ALYR
 In the last 12 months, do you think that [^name of older sibling] has had a
 problem with drinking
 alcohol?
  1 Yes
```

```
2 No
 ALYW
Have you or your partner spoken to any of the people listed belows about this?
 1 Teacher from your child's school
 2 GP (family doctor)
 3 Health visitor or practice nurse
 4 Consultant or specialist doctor
 5 Child psychologost or psychiatrist
 6 Social worker
 7 Police officer
 8 Education welfare officer
 9 School counsellor
 10 Other counsellor or support worker
 11 Family or friends
 12 Any other
 13 None of these
 IF [ALYW <> 11,13] FOR EACH OF THE SERVICES USED
 | ALYX
| | Was it your or your partner's idea to speak to [^SERVICE USED]
| | 1 Me / Partner
| 2 Outside family
| | ALYZ
| Overall how satisfied were you with the contact with [^SERVICE USED]
| | 1 Very satisfied
| | 2 Fairly satified
| 3 Neither satisfied or dissatisfied
| | 4 Rather dissatified
 | 5 Very dissatified
 ENDIF
 DRYR
 In the last 12 months, do you think that [^name of older sibling] has had a
 problem with taking
 drugs?
  1 Yes
  2 No
```

```
DRYW
  Have you or your partner spoken to any of the people listed belows about this?
  1 Teacher from your child's school
  2 GP (family doctor)
  3 Health visitor or practice nurse
  4 Consultant or specialist doctor
  5 Child psychologost or psychiatrist
  6 Social worker
  7 Police officer
  8 Education welfare officer
  9 School counsellor
  10 Other counsellor or support worker
  11 Family or friends
  12 Any other
  13 None of these
  IF [DRYW <> 11,13] FOR EACH OF THE SERVICES USED
 | SMYX
| | Was it your or your partner's idea to speak to [^SERVICE USED]
| | 1 Me / Partner
   2 Outside family
| | DRYZ
 Overall how satisfied were you with the contact with [^SERVICE USED]
| | 1 Very satified
| | 2 Fairly satified
| | 3 Neither satisfied or dissatisfied
| | 4 Rather dissatified
| | 5 Very dissatified
  ENDIF
  POYR
  In the last 12 months, have the police had to contact you [^or your husband/wife]
  about because they thought [\^name of older sibling] had done something wrong?
  1 Yes
  2 No
  POYW
  Have you or your partner spoken to any of the people listed belows about this?
  1 Teacher from your child's school
Main Respondent
                                                                              178
```

```
2 GP (family doctor)
  3 Health visitor or practice nurse
  4 Consultant or specialist doctor
 5 Child psychologost or psychiatrist
  6 Social worker
  7 Police officer
  8 Education welfare officer
  9 School counsellor
  10 Other counsellor or support worker
  11 Family or friends
 12 Any other
  13 None of these
  IF [POYW <> 11,13] FOR EACH OF THE SERVICES USED
| | POYX
| | Was it your or your partner's idea to speak to [^SERVICE USED]
| | 1 Me / Partner
 | 2 Outside family
| | POYZ
| Overall how satisfied were you with the contact with [^SERVICE USED]
| | 1 Very satified
| 2 Fairly satisfied
| | 3 Neither satisfied or dissatisfied
| | 4 Rather dissatified
| | 5 Very dissatified
| ENDIF
ENDIF
```

Module QX: New Families (Natural mothers only)

ASK NATURAL MOTHERS ONLY (PSEX= 2 AND CREL = 7)

PLBI

We would like to ask you a few questions about [Cohort Child]'s birth. Was [Cohort Child] born ... READ OUT 1 ...in hospital 2 At home

IF baby was born somewhere other than hospital or at home [PLBI=95]

| PLBS
| Where was [Cohort Child] born?
| Text
|
ENDIF

ASK ALL NATURAL MOTHERS

95 Or somewhere else?

LAIN

Was the labour induced or attempted to be induced?

NOTE: INDUCED LABOUR = ANY ATTEMPT TO START LABOUR (INC. INJECTIONS, PESSARIES, BREAKING THE WATERS)

1 Yes
2 No

DEWT

What type of delivery did you have. Was it ...READ OUT...
CODE ALL THAT APPLY
1 ... a normal delivery
2 assisted with forceps
3 assisted vacuum extraction
4 assisted breach
5 a planned Caesarian
6 an emergency Caesarian
7 or, another type of delivery

IF another type of delivery [DEWT=95]
|
| DEWS

Main Respondent Module QX: New Families

180

ASK ALL NATURAL MOTHERS

ICUN

Main Respondent Module QX: New Families

181

Was [Cohort Child] taken to the special care or neo-natal or Intensive care unit after birth? 1 Yes 2 No IF baby was taken to special care, neo-natal or intensive care unit after birth [ICUN=1] **ICSH** Was this in the same hospital he/she was born or another hospital? IF BORN AT HOME OR ELSEWHERE, USE CODE 2 1 Same hospital 2 Transferred to a different hospital *IF a different hospital to the one in which baby was born [ICSH=2]* | | ICHN What is the name and town of the hospital(s)? INTERVIEWER: IF | MORE THAN ONE, ENTER DETAILS ABOUT ALL HOSPITALS. | Text **ENDIF ENDIF**

ASK ALL NATURAL MOTHERS

BETE

And which of the groups on this card do you regard [Cohort Child] as belonging to?

- 1 White British
- 2 White Irish
- 3 Any other White background
- 4 Mixed White and Black Caribbean
- 5 Mixed White and Black African
- 6 Mixed White and Asian
- 7 Any other mixed background
- 8 Asian/Asian British Indian
- 9 Asian/Asian British Pakistani
- 10 Asian/Asian British Bangladeshi
- 11 Any other Asian background
- 12 Black/Black British Caribbean
- 13 Black/Black British African
- 14 Any other Black background
- 15 Chinese
- 16 Any other

Main Respondent

Module QX: New Families

```
IF belongs to any 'other' ethnic group [BETE=3,7,11,14, 16]
  BETX
  INTERVIEWER: TYPE IN OTHER ANSWER
  Text
ENDIF
IF RESPONDENT IS THE ONLY RESIDENT NATURAL PARENT AND HAS
NOT ALREADY SAID THAT THE OTHER NATURAL PARENT HAS
DIED(CREL=7 AND CREL~=7 AND PRNH~=1)
NRAG
I'd like to ask you a few questions about [Cohort Child]'s father /mother. Do you
know how old he/she was when [Cohort Child] was born
ENTER AGE OR Don't know CODE 98
IF FATHER/MOTHER DIED, CODE 97
Range: 0..98
IF don't know cohort baby's other natural parent's age when [cohort child] was born
[NRAG=98]
 NRAE
Was he/she ... READ OUT ...
 1 ... under 16
  2 between 16 and 24
  3 between 25 and 34
  4 between 35 and 44
  5 between 45 and 54
  6 or, 55 or over?
ENDIF
IF other natural parent is alive [NRAG=01-96 OR NRAG=98]
  NETE
  And which of the groups on this card do you regard [Cohort Child]'s
  father/mother as belonging to?
       White - British
  1
       White - Irish
  2
  3
       Any other White background
       Mixed - White and Black Caribbean
  4
       Mixed - White and Black African
  5
```

Main Respondent

Module QX: New Families 183

```
Mixed - White and Asian
  6
  7
       Any other mixed background
       Asian/Asian British - Indian
  8
  9
       Asian/Asian British - Pakistani
  10
       Asian/Asian British - Bangladeshi
       Any other Asian background
  11
  12
       Black/Black British - Caribbean
  13
       Black/Black British - African
  14
       Any other Black background
  15
       Chinese
       Any other
  16
  IF belongs to any 'other' ethnic group [NETE=3,7,11,14, 16]
    NETX
    INTERVIEWER: TYPE IN OTHER ANSWER
  ENDIF
ENDIF
IF [cohort child]'s other natural parent is alive [NRAG=01-96 or NRAG=98]
  NREL
  I'd like to ask you a few questions about your relationship with [Cohort
  Child|'s father/mother. Which of these best describes your relationship?
  READ OUT...
| 1 .. married but separated,
  2 divorced,
  3 lived together then separated,
  4 or, never lived together?
  5 DK/Refused
ENDIF
IF other natural parent has died and respondent is female [NRAG=97 AND PSEX=2]
  Can I just check, did [Cohort Child]'s father/mother die before or after
  he/she was born?
  1 Before
  2 After
Main Respondent
```

ENDIF

```
IF other natural parent is resident part-time [PRAW=1]
  PREL
  I'd like to ask you a few more questions about your relationship with
  [Cohort Child]'s father/mother. Which of these best describes your
  relationship? READ OUT ...
 1 ... married,
  2 separated,
 3 divorced,
 4 closely involved,
 5 just friends,
  6 or, not in any relationship?
ENDIF
IF natural parents are married, separated or divorced [CREL=7 AND CREL=7
AND PREL=1 OR NREL=1,2 OR PREL=1,2,3]
  LIBM
  Did you and [Cohort Child]'s father/mother live together before you got
  married?
  1 Yes
  2 No
ENDIF
IF natural parents currently live together and aren't married, are married, separated
or divorced but lived together before marriage or never married but used to live
together then separated [CREL=7 AND CREL=7 AND PREL=02;OR LIBM=1; OR
NREL=31
  LIYR
  When did you and [Cohort Child]'s father/mother start living together?
  ENTER YEAR AT THIS QUESTION
  Range: 1900..2003
  When did you and [Cohort Child]'s father/mother start living together?)
  ENTER MONTH AT THIS QUESTION
  1 January
 2 February
| 3 March
Main Respondent
Module QX: New Families
                                                                           185
```

```
4 April
  5 May
  6 June
 7 July
  8 August
  9 September
  10 October
  11 November
  12 December
ENDIF
IF natural parents are married, separated or DIVORCED [CREL=7 AND CREL=7 AND
PREL=1; OR NREL=1,2; OR PREL=1,2,3]
  MAYR
  When did you and [Cohort Child]'s father/mother get married
  ENTER YEAR AT THIS QUESTION
  Range: 1900..2003
 MAMT
  (When did you and [Cohort Child]'s father/mother get married?)
  ENTER MONTH AT THIS QUESTION
 1 January
  2 February
  3 March
  4 April
  5 May
  6 June
| 7 July
 8 August
  9 September
  10 October
  11 November
  12 December
ENDIF
IF only one natural parent is resident but used to live with other natural parent or if didn't
know/refused to say what relationship with other natural parent is or if other natural parent
is currently resident part-time [CREL=7 AND CREL~=7 AND NREL=3; OR NREL=95
OR DK; OR PRAW=1]
 LIBO
Main Respondent
Module QX: New Families
                                                                         186
```

```
And can I check, when [Cohort Child] was born were you and his/her
  father/mother living together at all? IF YES PROBE: Was this all of the
  time or just some of the time?
 1 All of the time
 2 Some of the time
  3 Not living together at all
ENDIF
IF respondent is the only resident natural parent and other natural parent is not dead
[CREL=7 AND CREL~=7 AND PRNH~=1]
  RELP
 And what was your relationship with [Cohort Child]'s father/mother at
 the time he/she was born ... READ OUT ... CODE FIRST TO APPLY
 1 married and living together,
  2 cohabiting/living as married,
  3 separated,
 4 divorced,
| 5 closely involved,
 6 just friends,
  7 or, not in any relationship?
ENDIF
IF was not married and living with cohort baby's other natural parent when cohort baby was
born [RELP~=1]
  NACE
  Is his/her name on [Cohort Child]'s birth certificate?
  2 No
ENDIF
IF natural parents were living together all or some of the time when cohort baby was born
(but no longer living together full time) OR IF other natural parent is not currently resident
part-time [LIBO=1,2 OR PRAW=2]
  When did you and [Cohort Child]'s father/mother stop living together? ENTER
 YEAR AT THIS QUESTION
| Range: 1900..2004
Main Respondent
Module QX: New Families
                                                                               187
```

```
IF year given [SLYR=RESPONSE]
  | SLMT
 When did you and [Cohort Child]'s father/mother stop living together
  | ENTER MONTH AT THIS QUESTION
  | 1 January
  | 2 February
  | 3 March
  | 4 April
  | 5 May
  | 6 June
  | 7 July
  | 8 August
  9 September
  | 10 October
  | 11 November
    12 December
  ENDIF
ENDIF
IF currently living together part-time and lived together all of the time when cohort baby was
born [PRAW=1 AND LIBO=1]
  PLYR
When did you and [Cohort Child]'s father/mother stop living together all of the
| time? ENTER YEAR AT THIS QUESTION
 Range: 1900..2004
| IF year given [PLYR=RESPONSE]
  | PLMT
  When did you and [Cohort Child]'s father/mother stop living together
 | ENTER MONTH AT THIS QUESTION
  | 1 January
  | 2 February
  | 3 March
  | 4 April
  | 5 May
  | 6 June
| | 7 July
| | 8 August
```

Main Respondent Module QX: New Families

```
| 9 September
  | 10 October
  | 11 November
  | 12 December
  ENDIF
ENDIF
IF only one natural parent is resident and they are married to/cohabiting with someone other
than the baby's other natural parent [CREL=7 AND CREL~=7 AND PREL=1,2]
  CLYR
  Can I just check, when did you and your husband/wife/partner start
  living together? ENTER YEAR AT THIS QUESTION
  Range: 1900..2004
 IF year given [CLYR=RESPONSE]
  | CLMT
  When did you and [Cohort Child]'s father/mother stop living together?
    ENTER MONTH AT THIS QUESTION
    1 January
  | 2 February
  | 3 March
  | 4 April
  | 5 May
  | 6 June
  | 7 July
  | 8 August
  | 9 September
  | 10 October
    11 November
  | 12 December
  ENDIF
ENDIF
IF respondent is natural parent and currently living with a new husband/wife/partner and
was living with other natural parent at time of baby's birth [CREL=7 AND CREL~=7 AND
PREL=1,2 AND LIBO=1,2]
  QX29 (derived)
```

Main Respondent Module QX: New Families

Main Respondent Module QX: New Families

APPENDIX A: CHECKS

Module A

SOFT CHECK A1: IF respondent's marital status is single and was reported to have a spouse in the household questionnaire [QA0=Code 4 AND Q14=Code 1] 'INTERVIEWER: Are you sure they are single? They said they had a husband/wife in the household grid. Please check.'

SOFT CHECK A2: If respondent's marital status is divorced and was reported to have a spouse in the household questionnaire [QA0=Code 5 AND Q14 Code 1] 'INTERVIEWER: Are you sure they are divorced? They said they had a husband/wife in the household grid. Please check.'

SOFT CHECK A3: If respondent's marital status is widowed and was reported to have a spouse in the household questionnaire [QA0=Code 6 AND Q14 Code 1] 'INTERVIEWER: Are you sure they are widowed? They said they had a husband/wife in the household grid. Please check.'

SOFT CHECK A4: If respondent's marital status is single never married and was reported to be married in the household questionnaire [QA0=Code 4 AND Q21 Code 1] 'INTERVIEWER: Are you sure they have never married? They said they had a husband/wife in the household grid. Please check.'

SOFT CHECK A5: If respondent's marital status is single never married and was reported to be divorced in the household questionnaire [QA0=Code 4 AND Q21 Code 1] 'INTERVIEWER: Are you sure they are single? They said they had been divorced in the household grid. Please check.'

HARD CHECK A7: Date cannot be before the date of MCS1 interview

HARD CHECK A8: Cannot be before the date of MCS1 interview if didn't live together before marriage

HARD CHECK A9: Cannot be before the date at A6e

HARD CHECK A10: Cannot be before the date at A9b

Module F

HARD CHECK F1: If age> current age (from HH section):'INTERVIEWER: The age given is greater than the respondent's age. Please check and amend.'

Main Respondent Appendix A: Checks **HARD CHECK F2:** *If year is before the DOB given in the HH section): 'INTERVIEWER: The age given is prior to the respondent's date of birth. Please amend*

Module J

SOFT CHECK J1: *IF amount given at NETA* is greater than £70,000. Interviewer – please confirm that total take home pay is over £70,000. Please check.

SOFT CHECK J2: *IF amount given at GROA* is greater than £70,000. Interviewer – please confirm that total gross pay is over £70,000. Please check.

SOFT CHECK J3: *IF amount given at GROA* is less than amount given at *NETA*. Interviewer – the amount given for gross pay is less than the amount given for net pay. Please check.

Module K

HARD CHECK K1: *Interviewer - date in MOAD must be no earlier than date of last interview [FFDATE] and no later than date of interview.* Please check.

SOFT CHECK K2: If number of rooms given in ROMA is greater than 10. *Interviewer* – *This seems rather a lot.* Please check.

SOFT CHECK K3: If number is greater than 5 in either OTPM or CARN. *Interviewer – This seems rather a lot*. Please check.

Partner respondent

Module A: Parental Situation

FCIN

I'd now like to ask you some questions about your family situation.

Can I just check what is your current legal marital status?

INTERVIEWER - RUNNING PROMPT

- 1 Legally separated
- 2 Married, 1st and only marriage
- 3 Remarried, 2nd or later marriage
- 4 Single never married
- 5 Divorced
- 6 Widowed

CHECKS A1-A5

```
IF in England and new respondent [CTRY=1 AND SMAR=2]
  ETHE
  CARD A1
  Which of the groups on this card do you regard yourself as belonging to?
       White - British
       White - Irish
   3
       Any other White background
       Mixed - White and Black Caribbean
       Mixed - White and Black African
       Mixed - White and Asian
   7
       Any other mixed background
       Asian/Asian British - Indian
   8
   9
       Asian/Asian British - Pakistani
  10
       Asian/Asian British - Bangladeshi
  11
       Any other Asian background
  12
       Black/Black British - Caribbean
  13
       Black/Black British - African
  14
       Any other Black background
  15
       Chinese
  16
       Any other
ELSEIF in Wales and new respondent [CTRY=2 and SMAR=2]
```

Partner Respondent Module A: Parental Situation

ETHW CARD A2

```
Which of the groups on this card do you regard yourself as belonging to?
       White - Welsh
   2
       White - other British
   3
       White - Irish
       Any other White background
   5
       Mixed - White and Black Caribbean
   6
       Mixed - White and Black African
   7
       Mixed - White and Asian
   8
       Any other mixed background
   9
       Asian/Asian British - Indian
  10
       Asian/Asian British - Pakistani
       Asian/Asian British - Bangladeshi
  11
  12
       Black/Black British - Caribbean
       Black/Black British - African
  13
  14
       Any other Black background
  15
       Chinese
  16
       Any other
ELSEIF in Scotland and new respondent [CTRY=3 AND SMAR=2]
  ETHS
  CARD A3
  Which of the groups on this card do you regard yourself as belonging to?
       White - Scottish
   2
       White - other British
   3
       White - Irish
   4
       Any other White background
   5
       Any mixed background
   6
       Asian/Asian Scottish/Asian British - Indian
   7
       Asian/Asian Scottish/Asian British - Pakistani
   8
       Asian/Asian Scottish/Asian British - Bangladeshi
   9
       Any other Asian background
  10
       Black/Black Scottish/Black British - Caribbean
  11
       Black/Black Scottish/Black British - African
       Any other Black background
  12
  13
       Any other background
  14
       Chinese
ELSEIF in Northern Ireland and new respondent [CTRY=4 AND SMAR=2]
  ETHN
  CARD A4
  Which of the groups on this card do you regard yourself as belonging to?
       White
   1
Partner Respondent
```

```
2
       Chinese
   3
       Irish Traveller
       Indian
   4
   5
       Pakistani
       Bangladeshi
   6
   7
       Black Caribbean
       Black African
   9
       Black Other
  10
       Mixed ethnic group
  11
       Any other ethnic group
ENDIF
IF belongs to any 'other' ethnic group [ETHE=3,7,11,14, 16 OR ETHW=4,8,12,15, 17 OR
ETHS=4,5,9,12,13 OR ETHN=9, 10,11]
  ETHX
  INTERVIEWER: TYPE IN OTHER ANSWER
ENDIF
```

Module B: Parenting Activities

B1Pre

READ OUT:

This section is about some of the things that you might do with *^Jack*. We are interested in the various kinds of activities that children do with their families. I would like you to think about activities that *^Jack* might do with the family or at home. Please think about the usual pattern for *^Jack* at the moment.

LOAF

CARD B1

Now Id like to ask you some questions about *\`Jack.\'* Please say how often you do each of the things I am going to read out.

First, how often do you think you look after ^Jack on your own?

- 1 Never or almost never
- 2 Sometimes
- 3 Usually
- 4 Always

OFRE

How often do you read to \[^{Iack}?\]

READ OUT:

- 1 Every day
- 2 Several times a week
- 3 Once or twice a week
- 4 Once or twice a month
- 5 Less often
- 6 Not at all

PLAY

CARD B5

And how often do you play with him/her?

- 1 Not at all
- 2 Less than once a week
- 3 Once or twice a week
- 4 A few times a week
- 5 Once a day
- 6 More than once a day

BEDR

CARD B5

And how often do you get him/her ready for bed or put him/her to bed?

1 Not at all

Partner Respondent Module B: Parenting Activities

- 2 Less than once a week
- 3 Once or twice a week
- 4 A few times a week
- 5 Once a day
- 6 More than once a day

PAST ASKED TO ENGLISH SPEAKERS ONLY [HLAN=CODES 1 or 2]

PAST

CARD B4

Which of these best captures your style of parenting your child/children?

- 1 Firm rules and discipline
- 2 Lots of fun
- 3 Have not really thought about it
- 4 Firm discipline plus lots of fun
- 5 Doing my best for the children
- 6 Other (specify)

```
If Other style [PAST=6]

| PASS
| Please specify?
| Text
|
ENDIF
```

Module F: Grandparents and friends

F1 Intro

 $I^{\prime}d$ now like to ask you about your own parents and the family you grew up in.

1 Press 1 and <Enter> to continue.

```
IF mother not reported to be dead at MCS1 [AHMRNC00 =1]
| MUAL
  ASK OR CODE IF OBVIOUS (IF MOTHER LIVES IN HHOLD CODE 1)
  May I just check, is your mother still alive?
  ADD IF NECESSARY: By mother I mean your natural or adoptive mother
  1
       Yes
  2
       No
  3
       Don't know
ENDIF
IF father not reported to be dead at MCS1 [BHPRNC00=1]
  DAAL
 ASK OR CODE IF OBVIOUS (IF FATHER LIVES IN HHOLD CODE 1)
 And is your father still alive?
  ADD IF NECESSARY: By father I mean your natural or adoptive father.
  1
       Yes
  2
       No
  3
       Don't know
ENDIF
```

SWEEP 1 RESPS - DO NOT ASK PASD-AGSE IF MOTHER <u>OR</u> FATHER DEAD AT MCS1 (FEED FORWARD INFO) OR MUAL <u>OR</u> DAAL = 2. NEW RESPS - ONLY ASK PASD-AGSE IF MUAL <u>AND</u> DAAL = 1.

PASD

Can I check, have your parents permanently separate or divorce? By parents, I mean your natural or adoptive parents.

- 1 Yes
- 2 No
- 3 Parents never lived together
- 5 Never lived with parents/don't know

Partner Respondent

Module F: Grandparents and Friends

6 Yes- before (date of last interview)

IF parents permanently separated or divorced [PASD=5]
|
| DIYR
| Can you please tell me which year they divorced?
| TYPE IN YEAR
|
ENDIF

IF parents permanently separated or divorced [PASD=2, 3, 5]

AGSE

How old were you when this happened?

TYPE IN AGE

NOTE: IF PARENTS SEPARATED, THEN DIVORCED, ENTER AGE AT

WHICH SEPARATED.

Range: 1...99 CHECK F1

ENDIF

LIAW-CASC NEW RESPONDENTS ONLY

LIAW

Before the age of 17 did you spend any time living away from both of your parents? NOTE: DO NOT INCLUDE HOLIDAYS

- 1 Yes
- 2 No

IF lived away from both parents before the age of 17 OR never lived with parents [LIAW=1 OR PASD=4]

WHLI

CARD F1

Where did you mainly live during this time?

1 Local authority children's home

- 2 Voluntary society children's home
- 3 Children's home not sure which type
- 4 Local authority foster parents
- 5 Voluntary society foster parents
- 6 Foster parents not sure which type
- | 7 Boarding school

Partner Respondent

Module F: Grandparents and Friends

```
8 Living with relatives
  9 Prison/Young Offenders Institute/Borstal
  10 Some other place
  IF mainly lived in another place [WHLI=10]
    LIWH
  | INTERVIEWER: TYPE IN OTHER ANSWER
  -
  ENDIF
  IF mainly lived in a children's home or with foster parents [WHLI=1,2,3,4,5,6]
    TICA
    CARD F2
    Which best describes the total amount of time you spent in care?
          Under three months
     2
          Three months, less than 1 year
     3
          1 year, less than 2
          2 years, less than 5
          5 years, less than 10
          10 years or more
    CASC
     Were you in care at the time you left school?
          Yes
     1
          No
      2
  ENDIF
ENDIF
IF mother is alive [MUAL=1]
  SEMO
  How often do you see your mother?
   1
       Every day
       3-6 times a week
       Once or twice a week
       Less often, but at least once a month
       Once every few months
   5
   6
       Once a year
```

```
7
       Less than once a year
   8
       Never
   9
       (Lives with mother)
ENDIF
IF father is alive [DAAL=1]
  SEFA
  How often do you see your father?
   1
       Every day
       3-6 times a week
       Once or twice a week
       Less often, but at least once a month
       Once every few months
   5
   6
       Once a year
   7
       Less than once a year
   8
       Never
   9
       (Lives with father)
ENDIF
IF mother or father is alive [MUAL=1 OR DAAL=1]
  PPYK
  CARD F3
  (Does your mother/father or do your parents) do any of the following for
  you, apart from any time (she/he/they) may spend looking after your
  child? IF YES: In what ways (does she/he/do they) help you?
  CODE ALL THAT APPLY
       Buying essentials for the baby - food, clothes, nappies, etc
       Paying for other household costs - eg bills, shopping etc
       Buying gifts and extras for the baby
       Lending money
       Paying for childcare
   5
       Other financial help
       No, does not help in any of these ways [exclusive code]
ENDIF
IF ever lived with parents and does know if Mother is alive [PASD<>4 AND MUAL<>3]
  MUIO
  Can I just check, when you were 14, did your mother work?
Partner Respondent
Module F: Grandparents and Friends
                                                                              204
```

| 1 Yes 2 No |
|--|
| 3 Can't remember/Mother died before resp was aged 14 |
| IF mother worked [MUJO=1} |
| MUJT What did she do? INTERVIEWER: TYPE IN ANSWER Text ENDIF |
| ENDIF |
| IF ever lived with parents and does know if Father is alive [PASD<>4 AND DAAL<>3] |
| DAJO Can I just check, when you were 14, did your father work? 1 Yes 2 No 3 Can't remember/Father died before resp was aged 14 |
| IF father worked [DAJO=1] |
| |
| ENDIF |
| IF ever lived with parents and does know if Mother is alive [PASD<>4 AND MUAL<>3] |
| MUBO Was your mother born in the UK? 1 Yes 2 No If Mother not born in UK [MUBO= 2] |
| |
| Partner Respondent Module F: Grandparents and Friends 205 |

Millennium Cohort Study Second Survey: CAPI Questionnaire Documentation

| Where was she born?
| INTERVIEWER: TYPE IN ANSWER
| Text
| ENDIF
| ENDIF

IF ever lived with parents and does know if Father is alive [PASD<>4 AND DAAL<>3] **DABO** Was your father born in the UK? 1 Yes 2 No *If Father not born in UK [DABO= 2]* | DAWH | Where was he born? INTERVIEWER: TYPE IN ANSWER | Text **ENDIF ENDIF REBO** Can I also check, were you born in the UK? 2 No *If respondent not born in UK [REBO= 2]* **REWN** Can I also check, when did you come to the UK to live? Record year Range: CHECK F2 ENDIF

Partner Respondent Module F: Grandparents and Friends

Module G: Parent's Health

GEHE

I would now like to ask about your health. How would you describe your health generally.

Would you say it is ...READ OUT...

- 1 Excellent,
- 2 Good,
- 3 Fair,
- 4 Poor

```
IF Sex= Female
  CUPR
  Can I just check, are you currently pregnant?
  1 Yes
  2 No
 IF currently pregnant [CUPR=1]
  | PRUT
    How many months pregnant are you?
    1 Weeks
    2 Months
  | IF answer given in weeks [PRUT =1]
    | PRWK
  | How many weeks pregnant are you?
      Range: 1...44
  | ELSEIF answer given in months (PRUT =2]
  | | PRMT
  | How many months pregnant are you?
 | | Range: 1...9
  | ENDIF
  ENDIF
ENDIF
```

HEYR

CARD G2

Compared to one year ago, how would you rate your health in general now?

- 1 Much better now
- 2 Somewhat better now
- 3 About the same
- 4 Somewhat worse now
- 5 Much worse now

LOIL

Do you have a longstanding illness, disability or infirmity? By longstanding I mean anything that has troubled you over a period of time or that is likely to affect you over a period of time?

- 1 Yes
- 2 No

IF has longstanding illness, disability or infirmity [LOIL=1]

```
| LOWT | INTERVIEWER: PLEASE RECORD WHAT THE LONGSTANDING | ILLNESS, DISABILITY OR INFIRMITY IS | Text | ENDIF
```

HEIG-HECM ASKED TO NEW RESPONDENTS ONLY (SMAR=2/3)

HEIG

I'd now like to ask about your height. How tall are you without shoes? INTERVIEWER: IS ANSWER GOING TO BE IN FEET AND INCHES OR CENTIMETRES?

- 1 Feet and inches
- 2 Centimetres
- 3 Refusal

```
IF height given in feet and inches [HEIG=1]

| HEIF
| FIRST ENTER HEIGHT IN FEET
| Range: 3...8
| HEII
```

```
NOW ENTER NUMBER OF INCHES
  Range: 0...12
ENDIF
IF height given in centimetres [HEIG=2]
 HECM
 ENTER HEIGHT IN CENTIMETRES
 Range: 90...270
ENDIF
IF currently not pregnant [CUPR <>1]
 WEIG
 I'd now like to ask you about your weight. What is your weight now
 without clothes?
 INTEVIEWER: IS ANSWER GOING TO BE IN STONES AND POUNDS
 OR KILOGRAMS?
      Stones and pounds
      Kilograms
  2
      Refusal
  3
 IF weight given in stones and pounds [WEIG=1]
    WEIS
   FIRST ENTER WEIGHT IN STONES
  | Range: 3...40
    WEIP
  | NOW ENTER NUMBER OF POUNDS
  | Range: 0...14
 ENDIF
 IF weight given in kilograms [WEIG=2]
   WEIK
  | ENTER WEIGHT IN KILOGRAMS
    Range: 3...300
 ENDIF
```

```
IF current weight was given [WEIG<>3]
  | WEES
  | INTERVIEWER CODE
         Respondent sure about their weight
     1
         Respondent gave estimate
  ENDIF
ENDIF
SMUS
Do you smoke tobacco products such as cigarettes, cigars or a pipe at all nowadays?
IF YES: What do you smoke?
CODE ALL THAT APPLY
    No, does not smoke [exclusive code]
    Yes, cigarettes
    Yes, roll-ups
 3
    Yes, cigars
    Yes, a pipe
95
    Yes, other tobacco product
IF smokes cigarettes or roll-ups [SMUS=2,3]
  SMMA
  About how many cigarettes a day do you usually smoke?
  IF SMOKES ROLL-UPS, ASK FOR BEST ESTIMATE
  Range: 0..95
ENDIF
IF new respondent and does not smoke [SMUS=1 AND SMAR=2]
  SMEV
  CARD G3
 Have you ever regularly smoked tobacco products. By regularly, I mean
  or more a day for 12 months or more?
      1
         Yes
     2
         No
ENDIF
ALDR
```

CARD G3

Which of these best describes how often you usually drink alcohol?

- 1 Every day
- 2 5-6 times per week
- 3 3-4 times per week
- 4 1-2 times per week
- 5 1-2 times per month
- 6 Less than once a month
- 7 Never
- 8 Refused

ASK TO NATURAL MOTHERS AND NATURAL FATHERS ONLY (CREL=7)

MYOP

Can I just check have you ever had or been told you have Myopia or short sightedness?

Read out if necessary: Short sighted people have difficulty seeing objects in the distance without their glasses or contact lenses.

- 1 Yes
- 2 No

Module H: Self-completion

SCAC

I now have some questions for you to answer yourself on the computer. Would you be able to read and answer these yourself or would you prefer me to read them out loud?

- 1 Self-completion accepted
- 2 Self-completion refused
- 3 Not able to do so

Partner Respondent Module H: Self-Completion

4 Self-completion administered by interviewer

```
IF refused self completion [SCAC=2]
  SCRF
  INTERVIEWER: CODE REASON(S) WHY RESPONDENT REFUSED
  CODE ALL THAT APPLY
       Didn't like computer
       Child crying/needed attention etc.
       Worried about confidentiality
       Concerned because someone else was present
   5
       Couldn't be bothered
  95
      Other
  IF refused self completion for other reason [SCRF=95]
    SCRX
    REFUSED SELF-COMPLETION
    Text
  ENDIF
ENDIF
IF unable to do self completion [SCAC=3]
  SCUN
Not able to do self completion
 1 Eyesight problems
 2 Reading/literacy problems
  3 Language problems
  4 Other
 IF [SCUN =4]
```

213

```
| | SCRX | Specify | Text | ENDIF |
| ENDIF |
| SCIN | The next questions are for you to answer yourself. They all ask you to choose one answer from those listed on the screen. | Please choose your answer by tapping the number next to the answer you want to give and the next question will appear. If the next question | doesn't appear press <NEXT> at the bottom right of the screen. | Please ask the interviewer if you want any help. Now press <NEXT>
```

LICO

ENDIF

Apart from your (husband/wife/partner) have you ever lived as a couple with anyone (else) for a month or more?

1 Yes

2 No

```
IF yes [LICO=1]

| LIPN
| How many other partners have you lived with?
| RANGE: 1...99
|
ENDIF
```

OTCH

The next few questions are about any other children you may have had. Have you (given birth to) any children who do not live with you now? Please do not include children away at boarding school (if mother/step mother say 'given birth to, if father/step father say 'fathered') 1 Yes 2 No

```
IF other children not living here = Yes [OTCH = 1]
  OTCN
How many children have you had who do not live here with you now?
 Range: 1..10
REPEAT OTYR to OTMA FOR EACH CHILD
 If one child at OTCN: Thinking about that child, what year was s/he born
 in?/If more than one child at OTCN: starting with the oldest child, what year
 was s/he born in etc?
  OTYR
  [^Thinking about the] child who does not live here with you, what
  year was he/she born in?
  Range: 1950..2050
  OTWH
  Where is he/she now?
  1 He/She died
  2 With his/her other parent
 3 With other relatives
 4 With an unrelated adoptive family
  5 In care/with foster parents
  6 Living independently
  7 In hospital
  8 Somewhere else
  9 Don't know
  IF whereabouts other child <> Died [OTWH <> 1]
 | OTSE
| | (Do) you ever see him/her?
 | (Do if one child, if more than one child say' still thinking about the first
  [^Thinking about the] you ever see him/her?
 | 1 Yes
  | 2 No
  | IF other child ever seen = Yes [OTSE = 1]
  | OTSO
  | How often do you see him/her?
  | | 1 Every day
```

| | 2 Less often but more than once a week |
|--------|--|
| ĺ | 3 Once a week |
| i | 4 Less often but at least once a month |
| i | 5 Less often than once a month |
| I | |
| | ENDIF |
| | |
| l I | IF other children= Yes [OTCH = 1] |
| i | OTLI |
| ĺ | Did this child ever live with you? |
| ĺ | 1 Yes |
| ĺ | 2 No |
| İ | i i |
| į | ENDIF |
| | IF Yes [OTWH= 2-8] |
| İ | |
| İ | OTMA |
| i | Do you make regular maintenance payments for this child? |
| i | 1 Yes |
| i | 2 No |
| i | |
| i | ENDIF |
| i | |
| İ | ENDIF |
| I | |
| I E | NDIF |
| - | 1211 |

PARC

Thinking particularly about *^Jack* can you choose your response to the following statements:

I feel that I am:

- 1 Not very good at being a parent
- 2 A person who has some trouble being a parent
- 3 An average parent
- 4 A better than average parent
- 5 A very good parent
- 6 Can't say

ASK PIAW-PISE FOR EACH COHORT CHILD

PIAW

In this section please think about how far each of the statements currently apply to your relationship with *\lambda Jack*.

I share an affectionate, warm relationship with ^Jack

- 1 Definitely does not apply
- 2 Not really
- 3 Neutral
- 4 Applies sometimes
- 5 Definitely applies
- 6 Cant say

PIST

^Jack and I always seem to be struggling with each other

- 1 Definitely does not apply
- 2 Not really
- 3 Neutral
- 4 Applies sometimes
- 5 Definitely applies
- 6 Cant say

PICO

^Jack will seek comfort from me

- 1 Definitely does not apply
- 2 Not really
- 3 Neutral
- 4 Applies sometimes
- 5 Definitely applies
- 6 Cant say

PIPT

^Jack is uncomfortable with physical affection or touch from me

- 1 Definitely does not apply
- 2 Not really
- 3 Neutral
- 4 Applies sometimes
- 5 Definitely applies
- 6 Cant say

PIVA

^Jack values his/her relationship with me

- 1 Definitely does not apply
- 2 Not really
- 3 Neutral
- 4 Applies sometimes
- 5 Definitely applies

6 Cant say

PIBP

When I praise ^Jack, he/she beams with pride

- 1 Definitely does not apply
- 2 Not really
- 3 Neutral
- 4 Applies sometimes
- 5 Definitely applies
- 6 Cant say

PISI

^Jack spontaneously shares information about himself/herself

- 1 Definitely does not apply
- 2 Not really
- 3 Neutral
- 4 Applies sometimes
- 5 Definitely applies
- 6 Cant say

PIAN

^Jack easily becomes angry at me

- 1 Definitely does not apply
- 2 Not really
- 3 Neutral
- 4 Applies sometimes
- 5 Definitely applies
- 6 Cant say

PIET

It is easy to be in tune with what ^Jack is feeling

- 1 Definitely does not apply
- 2 Not really
- 3 Neutral
- 4 Applies sometimes
- 5 Definitely applies
- 6 Cant say

PIAR

^Jack remains angry or is resistant after being disciplined

- 1 Definitely does not apply
- 2 Not really
- 3 Neutral
- 4 Applies sometimes
- 5 Definitely applies

6 Cant say

PIDE

Dealing with *\^lack* drains my energy

- 1 Definitely does not apply
- 2 Not really
- 3 Neutral
- 4 Applies sometimes
- 5 Definitely applies
- 6 Cant say

PIDB

When ^Jack wakes up in a bad mood, I know we're in for a long and difficult day

- 1 Definitely does not apply
- 2 Not really
- 3 Neutral
- 4 Applies sometimes
- 5 Definitely applies
- 6 Cant say

PIUC

^Jack's feelings towards me can be unpredictable or can change suddenly

- 1 Definitely does not apply
- 2 Not really
- 3 Neutral
- 4 Applies sometimes
- 5 Definitely applies
- 6 Cant say

PISM

^ Jack is sneaky or manipulative with me

- 1 Definitely does not apply
- 2 Not really
- 3 Neutral
- 4 Applies sometimes
- 5 Definitely applies
- 6 Cant say

PISE

^Jack openly shares his/her feelings and experiences with me

- 1 Definitely does not apply
- 2 Not really
- 3 Neutral
- 4 Applies sometimes

- 5 Definitely applies
- 6 Can't say

PHDE

The next few questions are about how you have felt over the last 30 days. During the last 30 days, about how often did you feel so depressed that nothing could cheer you up?

SINGLE CODE ONLY

- 1 All of the time
- 2 Most of the time
- 3 Some of the time
- 4 A little of the time
- 5 None of the time
- 6 Can't say

PHHO

During the last 30 days, about how often did you feel hopeless? SINGLE CODE ONLY

- 1 All of the time
- 2 Most of the time
- 3 Some of the time
- 4 A little of the time
- 5 None of the time
- 6 Can't say

PHRF

During the last 30 days, about how often did you feel restless or fidgety? SINGLE CODE ONLY

- 1 All of the time
- 2 Most of the time
- 3 Some of the time
- 4 A little of the time
- 5 None of the time
- 6 Can't say

PHEE

During the last 30 days, about how often did you feel that everything was an effort? SINGLE CODE ONLY

- 1 All of the time
- 2 Most of the time
- 3 Some of the time
- 4 A little of the time
- 5 None of the time
- 6 Can't say

PHWO

During the last 30 days, about how often did you feel worthless? SINGLE CODE ONLY

- 1 All of the time
- 2 Most of the time
- 3 Some of the time
- 4 A little of the time
- 5 None of the time
- 6 Can't say

PHNE

During the last 30 days, about how often did you feel nervous? SINGLE CODE ONLY

- 1 All of the time
- 2 Most of the time
- 3 Some of the time
- 4 A little of the time
- 5 None of the time
- 6 Can't say

RESE - FORC ASKED TO RESPONDENTS WHO HAVE HUSBAND/WIFE/PARTNER (HUSBAND = PREL=1 OR PRAW= 1 AND PSEX = 2 WIFE = PREL= 1 AND PSEX = 1, PARTNER = PREL=2)

RESE

The next questions are about your relationship with your ^ husband/ wife/partner. Please say how much you agree or disagree with each of the following statements. My ^husband is usually sensitive to and aware of my needs.

- 1 Strongly agree
- 2 Agree
- 3 Neither agree nor disagree
- 4 Disagree
- 5 Strongly disagree
- 6 Can't say

RELS

My ^ husband/wife/partner doesn't seem to listen to me.

- 1 Strongly agree
- 2 Agree
- 3 Neither agree nor disagree
- 4 Disagree
- 5 Strongly disagree

6 Can't say

RELO

I sometimes feel lonely even when I am with my ^ husband/wife/partner

- 1 Strongly agree
- 2 Agree
- 3 Neither agree nor disagree
- 4 Disagree
- 5 Strongly disagree
- 6 Can't say

RESN

I suspect we may be on the brink of separation.

- 1 Strongly agree
- 2 Agree
- 3 Neither agree nor disagree
- 4 Disagree
- 5 Strongly disagree
- 6 Can't say

REIS

How often do you and (husband/wife/partner) disagree over issues concerning ^ Jack?

- 1 Never
- 2 Less than once a week
- 3 Once a week
- 4 Several times a week
- 5 Once a day
- 6 More than once a day
- 7 Can't say

HARE

Here is a scale from 1-7 where '1' means that you are very unhappy and '7' means that you are very happy.

Please enter the number which best describes how happy or unhappy you are with your relationship, all things considered?

| [1] | [2] | [3] | [4] | [5] | [6] | [7] | [8] |
|----------|-----|-----|-----|-----|-----|-------|-------|
| | [-] | [~] | [-] | [-] | [~] | | |
| Very | | | | | | Very | Can't |
| Unhapp | y | | | | | happy | say |
| Range: 1 | 8 | | | | | | |

FORC

People often use force in a relationship - grabbing, pushing, shaking, hitting, kicking etc. Has your *husband/partner* ever used force on you for any reason?

- 1 Yes
- 2 No
- 3 Don't want to answer

CHSU

People have very different opinions about things. The following are a list of statements on different topics. For each one, please say how much you agree or disagree with it.

A child is likely to suffer if his or her mother works before he/she starts school

- 1 Strongly agree
- 2 Agree
- 3 Neither agree nor disagree
- 4 Disagree
- 5 Strongly disagree
- 6 Can't say

NOSE

Couples who have children should not separate.

- 1 Strongly agree
- 2 Agree
- 3 Neither agree nor disagree
- 4 Disagree
- 5 Strongly disagree
- 6 Can't say

CHFA

Children need their father to be as closely involved in their upbringing as their mother

- 1 Strongly agree
- 2 Agree
- 3 Neither agree nor disagree
- 4 Disagree
- 5 Strongly disagree
- 6 Can't say

DRUG

As you know many people have experimented with drugs at some time. During the past year have you used any recreational drugs like cannabis, cocaine or ecstasy?

- 1 Occasionally
- 2 Regularly
- 3 Never
- 4 Can't say

```
IF drinks alcohol at all (ALDR=1-6)
  CAAM
  The next few questions are about drinking alcohol
  Have you ever felt you should cut down on your drinking?
  1 Yes
  2 No
  3 Can 't say
  CACR
  Have people annoyed you by criticising your drinking?
  2 No
  3 Can't say
  Have you ever felt bad or guilty about your drinking?
    1 Yes
    2 No
    3 Can't say
  CAMO
  Have you ever had a drink first thing in the morning to steady your
  nerves or to get rid of a hangover (eye opener)?
 1 Yes
| 2 No
  3 Can't say
ENDIF
```

ASK WANT-WALI TO NEW RESPONDENTS ONLY

WANT

The last few questions are to do with how you feel about your life so far. Please enter the number next to the statement which is most true for you.

- 1 I never really seem to get what I want out of life
- 2 I usually get what I want out of life
- 3 Can't say

CONT

Please enter the number next to the statement which is most true for you.

- 1 I usually have a free choice and control over my life
- 2 Whatever I do has no real effect on what happens to me
- 3 Can't say

WALI

Finally,

Here is a scale from 1 - 10 where '1' means that you are completely dissatisfied and '10' means that you are completely satisfied.

Please enter the number which corresponds with how satisfied or dissatisfied you are about the way your life has turned out so far.

1 2 3 4 5 6 7 8 9 10 11 Completely Can't satisfied say

SCEN

Thank you for answering these questions. Please tell the interviewer you have finished now and they will carry on with the interview.

Module J: Employment, Income and Education

WKWK

I'd now like to ask you some questions about paid work. Can I just check, did you do any paid work last week (that is the 7 days ending last Sunday) as either an employee or self-employed?

- 3 Yes4 No
- IF not in paid work last week [WKWK=2]

```
Even though you weren't working did you have a job that you were away
from last week?
  1 Yes
  2 No
IF [JBAW=1]
  AWWY
| CARD J1
What was the main reason you were away from work last week?
| 1 Maternity Leave
| 2 Parental Leave
| 3 Paternity Leave
| 4 Other Leave/holiday
| 5 Sick/injured
| 6 Laid off/on short time
7 Other personal family reason
  8 Other reasons
| LWKY
When did you last attend work in this job?
| NOTE YEAR OF LAST ATTENDING
  Range: 1995-2005
| LWKM
When did you last attend work in this job?
| NOTE MONTH OF LAST ATTENDING
| 1 January
  2 February
| 3 March
| 4 April
```

| 5 May |
|--|
| 6 June |
| 7 July |
| 8 August |
| 9 September |
| 10 October |
| 11 November |
| |
| 12 December |
| ENDIF |
| ENDIF |
| If currently not in work [JBAW=2] |
| EVRW |
| Have you ever had a paid job since full-time education? |
| 1 Yes |
| 2 No |
| 3 Not yet finished full-time education |
| |
| ENDIF |
| If currently in paid work or on leave or in paid work since full-time education [WKWK=1 OR JBAW=1 OR EVRW=1] |
| JBTI What is/was your main job? Text |
| JBDO What do/did you mainly do in your job? Text |
| EMPS |
| IF employee [EMPS=1] |
| |
| SUPV |
| Do you have any managerial duties or are you supervising any other |
| employees? |
| Deutona Deanondent |
| Partner Respondent Module L: Other Matters 227 |

| 1 Manager |
|---|
| 2 Foreman or supervisor |
| 3 Not a manager or supervisor |
| |
| |
| Do you supervise more than 25 people? |
| |
| |
| |
| |
| ENDIF |
| |
| IF employee or self – employed [EMPS=1,2] |
| JBSY |
| When did you first start your job with this employer/this period of self- |
| employment? |
| If you have had periods of working and not working for this employer, |
| please give me the date on which your current period of working for this |
| employer started. ENTER YEAR HERE |
| Range: 1965-2005 |
| |
| JBSM |
| INTERVIEWER ENTER MONTH HERE: |
| IF CAN RECALL ONLY SEASON: Winter=02, Spring=05, Summer=08, Autumn=11 |
| 1 January |
| 2 February |
| 3 March |
| 4 April |
| |
| |
| 8 August |
| 9 September |
| 10 October |
| 11 November |
| 12 December |
| ENDIF |
| • |

| | IF employee [EMPS=1] |
|------|---|
| | EMPT |
| | CARD J2 |
| | Which type of organization do you work for in you main job? |
| 1 | 1 Private firm/company/PLC |
| 1 | 2 Civil Service or Central Government (not armed forces) |
| | 3 Local government or town hall (including Local education |
| i | Authority, fire, police) |
| i | 4 National Health Service or NHS Trust |
| i | 5 State Higher education (university or polytechnic) |
| i | 6 Nationalised industry |
| i | 7 Non-profit making organization (including charity, co-operative) |
| İ | 8 Armed Forces |
| į | 9 Other |
| | IF not currently working but has had job since full time education [EVRW=1] |
| 1 | |
| İ | I would like to ask about the last paid job you did. Was this full time or |
| İ | part-time? |
| | 1 Full- time (30 or more hours a week) |
| | 2 Part-time (under 30 hours a week) |
| | ENDIF |
| 1 | EMPN |
| ĺ | About how many people work for your employer at the place (building, |
| | branch or work site) where you work? |
| | 1 Works alone |
| | 2 1-2 |
| | 3 3-9 |
| | 4 10-24 |
| | 5 25-49 |
| | 6 50-99 |
| | 7 100-199 |
| | 8 200-499 |
| | 9 500-999 |
| | 101000 or more |
| | 11 DK, fewer than 25 |
| 1 | 12 DK, 25 or more |
| i | EMPP |

| CARD J6 CODE 6 CANNOT BE PART OF A MULTI-CODE And can you tell me which, if any, of the pensions on this card you have? Employer's final salary occupational pension scheme Employer's money purchase (or annuity) pension scheme Employer's other pension scheme, don't know what type A personal pension scheme A stakeholder pension None of these |
|---|
| ENDIF |
| IF self-employed [EMPS=2] |
| SEEM |
| PSEM Do you have a personal pension scheme? 1 Yes 2 No 3 Is making other provision (e.g. assets, house, paintings) |
| ENDIF |
| ENDIF |
| IF currently in work or on leave [WKWK=1 or JBAW=1] |
| WKHM Do you work mainly at or from home in your main job? 1 Yes 2 No |
| WKHR How many hours do you usually work a week in your job, excluding meal breaks? INCLUDE USUAL OVERTIME. IF NO USUAL ASK FOR AVERAGE. Range: 1120 |
| CCHR |

| Would you prefer to work more, the same or fewer hours than you do now, bearing in mind that your earnings would change accordingly? 1 More than present 2 Same 3 Fewer 4 Don't Know |
|---|
| ENDIF |
| IF not currently in paid work or on leave from a job [JBAW=2] |
| NWRK |
| CARD J11 |
| Which of these best describes your current status? |
| CODE ONE ONLY |
| 1 Looking after the family |
| 2 Found a job, waiting to start it |
| 3 Out of work and looking for a job 4 Out of work, for reasons of poor health |
| 5 Taking part in the New Deal (training, task force or voluntary work) |
| 6 On another Government training scheme |
| 7 On a modern apprenticeship scheme |
| 8 Full-time student |
| 95 Not in paid work for some other reason |
| |
| IF looking after family OR on a modern apprenticeship OR full time student |
| OR other reason [NWRK=1,7,8,95] |
| |
| LOOK |
| Are you currently looking for paid work? Is that full-time work, part-time |
| work or either of these? |
| 1 Yes - full-time |
| 2 Yes - part-time |
| 3 Yes - either full or part time |
| 4 No- not looking for work |
| IF not looking for work [LOOK=4] |
| |
| |
| Why is that? |
| Text |
| |
| |
| Partner Respondent |

Module L: Other Matters

```
| ENDIF
  ENDIF
  NSTY
  When did this period of not working start?
  IF NEVER WORKED CODE Never=1 AND RECORD DATE OF LEAVING
  FULL-TIME EDUCATION
  Range: 1964-2005
 NSTM
 When did this period of not working start?
 1 January
 2 February
| 3 March
 4 April
 5 May
 6 June
 7 July
 8 August
 9 September
 10 October
  11 November
  12 December
ENDIF
IF employee (EMPS=1)
  NETA
 Last time you were paid (in your main job) what was your total take home pay
 that is after all deductions for tax, National Insurance, union dues, pension
 and so on, but including overtime, bonuses, commission and tips?
  RESPONDENTS TO CHECK PAYSLIP IF POSSIBLE
  WRITE IN: £
  Range: 1 .. 100,000
  Don't know
  Refusal
 IF gave income [NETA=RESPONSE]
    NETP
  | How long a period did that pay cover?
  | 1 1 week
```

```
| 2 Fortnight
| 3 Four weeks
 | 4 Calendar month
| 5 Year
| 6 Other (specify)
 | IF Other [NETP=6]
| NETO
| | Please specify
| | Text
 | ENDIF
| TAXC
| CARD J13
Does this amount include any tax credits?
| 1 Yes, the Child Tax Credit
| 2 Yes, the Working Tax Credit (Previously Working Families Tax Credit)
 | 3 Yes, the Child Care Tax Credit
 | 4 Yes, the Disabled Persons Tax Credit
| 5 No (exclusive code)
 6 (Spontaneous: gets Child's Tax Credit but NOT included in amount
     given)
 7 (Spontaneous: gets WTC (previously WFTC) but NOT included in
     amount given)
   8 (Spontaneous: gets DPTC but NOT included in amount given)
ENDIF
GROA
And the last time you were paid what was your gross pay - that is before any
deductions? NOTE: EXCLUDE ANY TAX CREDITS ADDED TO PAY
RESPONDENTS TO CHECK PAYSLIP IF POSSIBLE
WRITE IN: £
Range: 1.. 70,000
Don't know
Refusal
IF gross pay given [GROA=RESPONSE]
| GROP
How long a period did that cover?
| 1 1 week
```

| 2 Fortnight | |
|---|-----|
| 3 Four weeks | |
| 4 Calendar month | |
| 5 Year | |
| 6 Other (specify) | |
| | |
| | |
| Please specify | |
| Text | |
| į į i | |
| ENDIF | |
| ENDIF | |
| ENDIF | |
| IF self-employed [EMPS=2] | |
| SEPA I know that it is sometimes difficult for self-employed people to give ar figure for their income, but could you please think about your take hor income in the last 12 months. That is, the amount you personally took of the business after all taxes and costs. About how much is this? WRITE IN: £ Range: 1 999,999 Don't know Refusal | ne |
| ENDIF | |
| If currently in paid work or on leave [WKWK=1 OR JBAW=1] | |
| REIN You have already told me about income from your current job. Do you receive any other regular income from paid work at all - I mean from a second job, odd jobs, casual work and so on? 1 Yes 2 No | |
| ENDIF | |
| IF not in paid work or on leave [JBAVV=2] | |
| Partner Respondent Module L: Other Matters | 234 |

```
OCIN
  Do you receive any occasional income from paid work at all - I mean from
 odd jobs, casual work and so on?
 1 Yes
  2 No
ENDIF
IF received income from odd jobs [REIN=1 OR OCIN=1]
  HOWK
  How many hours do you usually work a month in your second/odd job(s),
  excluding meal breaks but including any overtime you might do? NOTE:
  IF NO USUAL HOURS ASK FOR AVERAGE
  WRITE IN HOURS:
  Range: 1 .. 120
  1 Don't know
  2 Refused
 EASE
  Before tax and other deductions how much did you earn from your second
  and all other occasional jobs in the last calendar month? IF 'DON'T
  KNOW/CAN'T REMEMBER' PROBE: Can you give me an approximate
  amount?
  ENTER TO NEAREST £:
 Range: 1 .. 1200
  1 Don't know
  2 Refused
ENDIF
```

ASK EDUS-NVCQ IF MAIN RESPONDENT SAME AS MCS1 OR IF MAIN RESPONDENT WAS PARTNER AT MCS1 (SMAR = 1) OR (PRNH = 4 AND STAT = 3/4)

EDUS

I'd now like to ask a few questions about your education and qualifications since ^*lack* was aged 9 months.

Have you acquired any new qualifications?

- 1 Yes
- 2 No

```
IF acquired new qualifications [EDUS=1]
  NACQ
  CARD J19
  Please tell me which of these qualifications on this card you have gained since
 ^lack was 9 months old?
 CODE ALL THAT APPLY
 1 Higher degree
  2 First degree
 3 Diplomas in higher education
 4 A / AS / S levels
  5 O level / GCSE grades A-C
  6 GCSE grades D-G
  7 Other academic qualifications (incl. Overseas)
  8 None of these qualifications – EXCLUSIVE CODE
  NVCQ
  CARD I20
  Please tell me which of these qualifications on this card you have gained since
  ^Jack was 9 months old?
 CODE ALL THAT APPLY
 1 Professional qualifications at degree level
  2 Nursing / other medical qualifications
 3 NVQ / SVQ / GSVQ level 3
 4 Trade apprenticeships
 5 NVQ / SVQ / GSVQ level 2
  6 NVQ / SVQ / GSVQ level 1
 7 Other vocational qualifications (incl. overseas)
  8 None of these qualifications - EXCLUSIVE CODE
ENDIF
```

ASK LFTE-COUR TO NEW RESPONDENTS ONLY (SMAR=2 AND PRNH=1,2,3,5) OR (SMAR=2 AND PRNH=4 AND STAT=5,6,7)

LFTE

I'd now like to ask a few questions about your education. First, how old were you when you left full-time continuous education?

IF LEFT AND LATER RETURNED TO BECOME A FULL-TIME STUDENT, ASK: How old were you when you <u>first</u> left?

IF SANDWICH COURSE OR GAP YEAR TREAT AS FULL-TIME CONTINUOUS EDUCATION, IF STILL IN FULL-TIME EDUCATION, CODE 0

WRITE IN Range: 14-35

ACQU

CARD J19

Please tell me whether you have any of the qualifications on this card. IF YES: Please look down the list starting from the top and tell me the first one you come to that you have. CODE ONE ONLY

- 1 Higher degree
- 2 First degree
- 3 Diplomas in higher education
- 4 A / AS / S levels
- 5 O level / GCSE grades A-C
- 6 GCSE grades D-G
- 7 Other academic qualifications (incl. overseas)
- 8 None of these qualifications

VCQU

CARD J20 AGAIN

And please tell me whether you have any of the qualifications on this card. IF YES: Please look down the list starting from the top and tell me the first one you come to that you have.

- 1 Professional qualifications at degree level
- 2 Nursing / other medical qualifications
- 3 NVQ / SVQ / GSVQ level 3
- 4 Trade apprenticeships
- 5 NVQ / SVQ / GSVQ level 2
- 6 NVQ / SVQ / GSVQ level 1
- 7 Other vocational qualifications (incl. overseas)
- 8 None of these qualifications

USCO

Do you use a computer at work, college or at home?

- 1 Yes, at work or college
- 2 Yes, at home
- 3 Yes, both
- 4 No, neither

READ

As you may know, many people have problems with reading. Can I just check, can you read aloud to a child from a children's storybook (in your own language)? IF YES: Can you usually read this easily or with difficulty?

1 Yes, easily

- 2 Yes, with difficulty
- 3 No

FORM

Can you usually read and fill out forms you might have to deal with (in your own language)? IF YES: Can you usually read this easily or with difficulty?

- 1 Yes, easily
- 2 Yes, with difficulty
- 3 No

MATH

When you buy things in shops with a five or ten pound note, can you usually tell if you have the right change? PROBE IF YES: Can you usually do this easily or with difficulty?

- 1 Yes, easily
- 2 Yes, with difficulty
- 3 No

IF have difficulty with reading aloud, filling in forms, checking change in shops [READ=2 or 3 or FORM=2 or 3 or MATH=2, 3]

MANA Do problems with reading, writing or maths make it difficult to manage day to day activities, like paying bills, writing letters and so on? 1 Yes 2 No *IF have difficulty managing day to day activities* [MANA=1] | COUR Have you ever been on any courses to improve your reading or number | skills? | 1 Yes, reading | 2 Yes, number Yes, both 3 4 No, neither **ENDIF ENDIF**

Module L: Other Matters

VOTE-RSMA ASKED TO NEW RESPONDENTS ONLY (SMAR=2)

VOTE

I'd like to ask a few more questions about some other issues. Talking to people about the General Election on the 7th of June 2001 we have found that a lot of people didn't manage to vote. How about you? Did you manage to vote in the General Election?

NOTE: IF NOT ELIGIBLE OR TOO YOUNG TO VOTE, CODE AS NO.

- 1 Yes
- 2 No

POIT

How interested would you say you are in politics. Would you say you were

...READ OUT...

- 1 very interested,
- 2 fairly interested,
- 3 not very interested,
- 4 or, not at all interested?

RELG

Do you regard yourself as belonging to any particular religion? IF YES: Which?

- 1 No religion
- 2 Christian, no denomination
- 3 Roman Catholic
- 4 Church of England/Ireland/Anglican/Episcopal
- 5 United Reformed Church (URC)/Congregational
- 6 Baptist
- 7 Methodist
- 8 Presbyterian/Church of Scotland
- 9 Free Presbyterian
- 10 Other Christian
- 11 Hindu
- 12 Iew
- 13 Muslim/Islam
- 14 Sikh
- 15 Buddhist
- 16 Other non Christian

IF Other Christian or Other non Christian [RELG=10, 16]

```
RELX
  INTERVIEWER: TYPE IN OTHER RELIGION
  Text
ENDIF
IF does belong to any particular religion
[RELG=2,3,4,5,6,7,8,9,10,11,12,13,14,15,16]
  RSMA
  How often, if at all, do you attend services or meetings connected with
  your religion.
  Do you attend ...READ OUT...
       ...once a week or more,
       less often but at least once a month,
  3
       sometimes, but less than once a month,
  4
       or, very rarely or never?
ENDIF
```

CHTI

I'd just like to ask a few more questions about *^Jack*. A lot of parents nowadays feel they don't have enough time to spend with their children. How do you feel about the amount of time you have to spend with *^Jack*.

Would you say you have ...READ OUT...

- ... plenty of time with ^Jack,
- 2 just enough,
- 3 not quite enough,
- 4 or, nowhere near enough?
- 5 Don't know

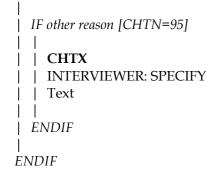
IF nowhere near enough time [CHTI=4]

CHTN

Why do you feel you do not have enough time to spend with *\^{Jack*?

CODE ALL THAT APPLY

- 1 Works long hours
- 2 Works away from home
- 3 Other work reasons
- 4 Demands of domestic work
- 5 Demands of other children
- 6 Respondent is in poor health
- 95 Other



Module M: Employment History

ASK EXCEPT IF EVRW=2/3

EMST

SHOW CARD M5

Between leaving full-time education and the start of your current job (if working) / period of not working (if not working), were you always or mostly employed, or not employed?

- 1 Always employed
- 2 Mostly always employed with one or two short periods of unemployment or not working (excluding sick leave)
- 3 Employed for half the time and unemployed for half the time
- 4 Unemployed for most of the time
- 5 Other

| ΙF | other [EMST=5] |
|----|----------------|
| | |
| | EMSS |
| | Please specify |
| | Text |
| | |
| EN | NDIF |

Proxy Questionnaire

MAIN RESPONDENTS QUESTIONED ABOUT ABSENT/INCAPACITATED PARTNER ONLY

Module APX: Parental Situation

PXST

Time at start of proxy interview (set by Proxwarn)

PXRE

Why is a proxy interview rather than a personal interview being conducted? CODE ONE ONLY

- 1 Father / Mother / Partner away in forces
- 2 Father/ Mother/ Partner working away
- 3 Father/ Mother / Partner away in hospital
- 4 Father/ Mother / Partner away in prison
- 5 Father/ Mother / Partner away for some other reason (specify)
- 6 Father/ Mother / Partner incapacitated (unable to understand and answer questions for themselves)
- 7 Other (specify)

PXIN

ENDIF

As your [wife/husband/partner] is (away at the moment (if pxre=1,2,3,4,5)/ unable to answer any questions about him/herself (if pxre=6,7)). I would like to ask you a few questions about [him/her]

Proxy Questionnaire Module APX:Parental Situation

FCIN

CARD APX1

Can I just check what is [name's] current legal marital status? INTERVIEWER – PROMPT IF NECESSARY, CODE FIRST THAT APPLIES

- 1 Legally separated
- 2 Married, 1st and only marriage
- 3 Remarried, 2nd or later marriage
- 4 Single never married
- 5 Divorced
- 6 Widowed
- 8 Don't know
- 9 Refused

ETHE AND ETHX ASKED TO ALL RESPONDENTS IN NEW FAMILIES

IF in England and new respondent [CTRY=1 AND SMAR=2]

```
ETHE
 CARD APX1
 Which of the groups on this card do you regard yourself as belonging to?
       White - British
       White - Irish
       Any other White background
       Mixed - White and Black Caribbean
   5
       Mixed - White and Black African
       Mixed - White and Asian
   7
       Any other mixed background
       Asian/Asian British - Indian
   9
       Asian/Asian British - Pakistani
  10
       Asian/Asian British - Bangladeshi
  11
       Any other Asian background
  12
       Black/Black British - Caribbean
  13
       Black/Black British - African
       Any other Black background
  14
  15
       Chinese
  16
       Any other
ELSEIF in Wales and new respondent [CTRY=2 and SMAR=2]
 ETHW
 CARD APX2
Which of the groups on this card do you regard yourself as belonging to?
```

Proxy Questionnaire Module APX:Parental Situation

```
White - Welsh
   1
       White - other British
   2
       White - Irish
   3
       Any other White background
       Mixed - White and Black Caribbean
   6
       Mixed - White and Black African
   7
       Mixed - White and Asian
   8
       Any other mixed background
   9
       Asian/Asian British - Indian
  10
       Asian/Asian British - Pakistani
  11
       Asian/Asian British - Bangladeshi
  12
       Black/Black British - Caribbean
       Black/Black British - African
  13
       Any other Black background
  14
  15
       Chinese
  16
       Any other
ELSEIF in Scotland and new respondent [CTRY=3 AND SMAR=2]
  ETHS
  CARD APX3
  Which of the groups on this card do you regard yourself as belonging to?
       White - Scottish
   2
       White - other British
   3
       White - Irish
       Any other White background
   5
       Any mixed background
       Asian/Asian Scottish/Asian British - Indian
   6
   7
       Asian/Asian Scottish/Asian British - Pakistani
   8
       Asian/Asian Scottish/Asian British - Bangladeshi
   9
       Any other Asian background
  10
       Black/Black Scottish/Black British - Caribbean
  11
       Black/Black Scottish/Black British - African
  12
       Any other Black background
       Any other background
  13
  14
       Chinese
ELSEIF in Northern Ireland and new respondent [CTRY=4 AND SMAR=2]
  ETHN
  CARD APX4
  Which of the groups on this card do you regard yourself as belonging to?
       White
   2
       Chinese
Proxy Questionnaire
```

```
Irish Traveller
   3
   4
       Indian
   5
      Pakistani
   6
       Bangladeshi
       Black Caribbean
       Black African
   8
   9
       Black Other
       Mixed ethnic group
  10
  11
       Any other ethnic group
ENDIF
IF belongs to any 'other' ethnic group [ETHE=3,7,11,14,16) OR ETHW=4,8,12,15, 17 OR
ETHS=4,5,9,12,13) OR ETHN=9, 10,11]
  ETHX
  INTERVIEWER: TYPE IN OTHER ANSWER
  Text
ENDIF
```

Module FPX: Grandparents and Friends

PAIN

READ OUT:

I'd now like to ask you about [name's] parents.

IF mother not reported to be dead at MCS1 [FFMUMAL2=1] Comment [L1]: Same issue **MUAL** ASK OR CODE IF OBVIOUS May I just check, is [name's] mother still alive? ADD IF NECESSARY: By mother I mean natural or adoptive mother. 1 Yes 2 No 3 Don't know 4 Refused **ENDIF** IF father not reported to be dead at MCS1 [APMUAL00=1] DAAL ASK OR CODE IF OBVIOUS And is [name's] father still alive? ADD IF NECESSARY: By father I mean natural or adoptive father. 1 Yes 2 No 3 Don't know 4 Refused **ENDIF** *IF mother is alive* [MUAL=1] **SEMO** CARD FPX1 How often does [name] see [his/her] mother nowadays? 1 Every day 2 3 - 6 times a week 3 Once or twice a week 4 Less often, but at least once a month Once every few months 5 6 Once a year

Proxy Questionnaire

Module FPX:Grandparents and Friends

```
7
       Less than once a year
  8
       Never
  9
       (Lives with mother)
  10
       Don't know
  11
       Refused
ENDIF
IF Father is alive [DAAL=1]
  SEFA
  CARD FPX1
  How often does [name] see [his/ her] father nowadays?
       Every day
  1
  2
       3 - 6 times a week
       Once or twice a week
  3
  4
       Less often, but at least once a month
  5
       Once every few months
       Once a year
  6
  7
       Less than once a year
  8
       Never
       (Lives with mother)
  9
  10
       Don't know
  11
       Refused
ENDIF
IF Mother OR Father is alive [MUAL=1 or DAAL=1]
  PPYK
  CARD FPX2
  Do/Does [name's] parents/mother/father do any of the following for you,
  apart from any time they/she/he may spend looking after your child? IF
  YES: In what ways do they/she/he help you? CODE ALL THAT APPLY
       Buying essentials for the child - food, clothes, etc.
  1
  2
       Paying for other household costs - e.g. bills, shopping, etc.
  3
       Buying gifts and extras for the child
  4
       Lending money
       Paying for childcare
  5
  6
       Other financial help
  7
       No, does not help in any of these ways (exclusive code)
       Don't know (exclusive code)
  8
```

```
| 9
       Refused
ENDIF
REBO
Can I also check, was [name] born in the UK?
1 Yes
2 No
3 Don't know
4 Refused
IF not born in UK [REBO=2]
  REWN
  When did [name] come to the UK to live?
| RECORD YEAR:
  Don't know
  Refused
ENDIF
```

Module GPX: Parent's health

GEHE

I would now like to ask about [name's] health. How would you describe [his/her] health generally? Would you say it is READ OUT

- 1 Excellent
- 2 Good
- 3 Fair
- 4 Or, poor
- 5 Don't know
- 6 Refused

LOIL

Does [name] have a longstanding illness, disability or infirmity? By longstanding I mean anything that has troubled [him/her] over a period of time or that is likely to affect [him/her] over a period of time.

- 1 Yes
- 2 No
- 3 Don't know
- 4 Refused

IF has illness/disability [LOIL=1]

LOWT

Interviewer: Please record what the longstanding illness, disability or infirmity is.

Text

ENDIF

HEIGH TO HECM ASKED TO ALL RESPONDENTS IN NEW FAMILIES

IF asking about new partner [SPAR=2]

HEIG

I'd now like to ask about [name's] height and weight. First, how tall is [he she] without shoes? INTERVIEWER: IS ANSWER GOING TO BE IN FEET AND INCHES OR CENTIMETRES?

- 1 Feet and inches
- 2 Centimetres
- 3 Don't know
- 4 Refused

Proxy Questionnaire Module GPX:Parent's Health

WEIG

I'd now like to ask you about [name's] weight. What is [his /her] weight now without clothes?

INTERVIEWER: IS ANSWER GOING TO BE IN STONES AND POUNDS OR KILOGRAMS?

- 1 Stones and pounds
- 2 Kilograms
- 3 Don't know
- 4 Refused

```
IF weight given in stones and pounds [WEIG = 1]

| WEIS
| FIRST ENTER WEIGHT IN STONES
| Range: 3..40
|
| WEIP
| NOW ENTER NUMBER OF POUNDS
| Range: 0..14
|
ENDIF
```

Proxy Questionnaire Module GPX:Parent's Health Millennium Cohort Study Second Survey: CAPI Questionnaire Documentation

IF weight given in kilograms [WEIG= 2]

| WEIK
| ENTER WEIGHT IN KILOGRAMS
| Range: 3..300
|
ENDIF

WEES

INTERVIEWER CODE:

- 1 Respondent sure about their weight
- 2 Respondent gave estimate

Module JPX: Employment and Education

NATURAL MOTHERS/FATHERS ONLY

NWRK

CARD JPX1

I'd now like to ask you some questions about paid work.

Which of these things on this card best describes what [name] is currently doing? SINGLE CODE

- 1 Full time paid employee (30 or more hours per week)
- 2 Part time paid employee (under 30 hours per week)
- 3 On maternity/ paternity/ parental leave from an employer
- 4 Full time self-employed
- 5 Part-time self-employed
- 6 Out of work and looking for a job
- 7 Out of work, for reasons of poor health
- 8 Taking part in the New Deal (training, task force or voluntary work)
- 9 On another Government training scheme
- 10 On a modern apprenticeship scheme
- 11 Full-time student
- 12 Wholly retired
- 13 Found a job, waiting to start
- 14 looking after family fulltime
- 15 Not in paid work for some other reason
- 16 Don't know
- 17 Refused

IF not currently in paid work/ on leave [NWRK =6-17]

```
| JBSI | Has [name] done any paid work since [name of cohort child] was 9 months | old either as an employee or self employed? | 1 Yes | 2 No | 3 Don't know | 4 Refused | | IF No,Don't know or refused [JBSI=2,3,4] | | | EVRW | Has [name] ever done a paid job? | 1 Yes | 2 No
```

EMPS

Text

Did [name] work/ Is [name] working as an employee or selfemployed (in[his/her] main job)?

- | 1 Employee
 - 2 Self-employed

NEEDED TO DO THE JOB.

- 3 Don't know
- 4 Refused

ENDIF

IF employee [EMPS=1]

SUPV

Does [name] /Did [name] have any managerial duties, or is [he/she] supervising any other employees?

- | 1 Manager
- 2 Foreman or supervisor
- 3 Not a manager or supervisor
- 4 Don't know
- 5 Refused

IF manager or supervisor [SUPV=1/2]

| | SUPN

Proxy Questionnaire
Module JPX:Employment and Education

IF employee or self-employed [EMPS=1 OR EMPS=2]

JBSY

ENDIF

ENDIF

When did [name] first start his/her job with this employer?/When did [name] first start his/her self-employed job?

If [he/she] has had periods of working and not working for this employer, please give me the date on which their current period of working for this employer started.

OR

If [he/she] has had periods of being self-employed and being an employee, please give me the date on which current period of self-employment started.

ENTER YEAR

Range: 1965...2005

JBSM

ENTER MONTH:

IF CAN RECALL ONLY SEASON: Winter=02, Spring=05, Summer=08,

Autumn=11

- 1 January
- 2 February
- 3 March
- 4 April
- 5 May
- 6 June
- 7 July
- 8 August
- 9 September
- 10 October
- 11 November
- 12 December

ENDIF

IF employee [EMPS=1]

Proxy Questionnaire Module JPX:Employment and Education

```
EMPN
  About how many people work/worked for [name's] employer at the
 workplace (building, branch or work site) where [he/she] works/worked?
 1 works/ed alone
  2 1-2
  3 3-9
  4 10-24
  5 25-49
  6 50-99
 7 100-199
  8 200-499
  9 500-999
  10 1000 or more
 11 DK, fewer than 25
  12 DK, 25 or more
  13 DK, at all
  14 Refused
ENDIF
IF not currently in work [NWRK <>1/2/3/4/5]
  STJY
  When did this job end?
  ENTER YEAR
  Range: 1965...2005
  STJM
  ENTER MONTH:
  IF DK MONTH ENTER '98' OR SEASON: Winter=02, Spring=05,
 Summer=08, Autumn=11
| 1 January
| 2 February
  3 March
  4 April
 5 May
  6 June
 7 July
 8 August
 9 September
  10 October
  11 November
  12 December
Proxy Questionnaire
```

```
Millennium Cohort Study Second Survey: CAPI Questionnaire Documentation
ENDIF
IF currenly in work as an employee [NWRK=1/2/3 AND EMPS=1]
  EMPP
  CARD JPX2
 Can you tell me which, if any, of the pensions on this card [name] has?
 CODE 6/7 CANNOT BE PART OF A MULTICODE
  1 Employer's final salary occupational pension scheme
  2 Employer's money purchase (or annuity) pension scheme
 3 Employer's other pension scheme, don't know what type
 4 A personal pension scheme
  5 A stakeholder pension
  6 None of these
  7 Don't know
  8 Refused
ENDIF
IF is or was self-employed [EMPS=2]
  SEEM
 About how many people work/worked for [name?]
| 1 Works alone or only with partner
  2 Less than 25 employees
 3 25 or more employees
  4 Don't know
  5 Refused
ENDIF
IF currently in work and self-employed [NWRK=4/5 OR (NWRK=3 AND EMPS=2]
  PSEM
  Does [name] have a personal pension scheme?
  1 Yes
| 2 No
3 Is making other provision (e.g. assets, house, paintings)
  4 Don't know
  5 Refused
ENDIF
```

```
IF currently in work or on leave [NWRK=1-5]
  WKHR
  How many hours does [name] usually work in [his/her] job?
  INCLUDE USUAL OVERTIME. IF NO USUAL ASK FOR AVERAGE.
  NOTE: IN MAIN JOB
  RANGE: 1...120
  Don't know
  Refused
  WKAW
  Card IPX3
  In [his/her]main job how often does [name] work away from home
  overnight?
  1 Every week
  2 At least once per month
  3 Less than once per month
  4 Never
  5 Don't know
ENDIF
If currently in work and an employee [NWRK=1 or 2]
  NETA
Last time [name] was paid (in [his/her] main job) what was [his/her] total | take
home pay - that is after all deductions for tax, National Insurance,
  union dues, pension and so on, but including overtime, bonuses,
  commission and tips?
  RESPONDENTS TO CHECK PAYSLIP IF POSSIBLE
  WRITE IN: £
  Range: 1...70,000
  Don't know
  Refused
  IF gave income [NETA=RESPONSE]
  | NETP
    How long a period did that pay cover?
  | 1 1 week
  | 2 Fortnight
  | 3 Four weeks
  | 4 Calendar month
  | 5 Year
```

| 6 Other (specify) |
|---|
| 7 Don't know |
| 8 Refused |
| |
| NETO |
| INTERVEWER: TYPE IN OTHER ANSWER |
| Text |
| |
| ENDIF |
| GROA |
| And the last time [name] was paid what was [his/her] gross pay - that is before any deductions? NOTE: EXCLUDE ANY TAX CREDITS ADDED TO PAY RESPONDENTS TO CHECK PAYSLIP IF POSSIBLE |
| WRITE IN: £ |
| Range: 1 100,000 |
| Don't know Refusal |
| Kerusai |
| IF amount given [GROA] |
| GROP |
| How long a period did that cover? |
| 1 1 week |
| 2 Fortnight |
| 3 Four weeks |
| 4 Calendar month |
| 5 Year |
| 6 Other |
| 7 Don't know |
| 8 Refused |
| |
| |
| GROS |
| Please specify |
| Text |
| |
| |

```
97 Don't know
    98 Refused
  | NVCQ
  | CARD JPX5
  Please tell me which, if any of these qualifications on this card [name]
  has gained since [name of cohort child] was 9 months old?
  | CODE ALL THAT APPLY
  1 Professional qualifications at degree level
  | 2 Nursing / other medical qualifications
 | 3 NVQ / SVQ / GSVQ level 3
  | 4 Trade apprenticeships
  | 5 NVQ / SVQ / GSVQ level 2
  6 NVQ / SVQ / GSVQ level 1
  | 95 Other vocational qualifications (incl. overseas)
  | 96 None of these qualifications – EXCLUSIVE CODE
    97 Don't know
    98 Refused
  ENDIF
ENDIF
IF NEW PARTNER [SPAR=2] OR NEW FAMILY
| LFTE
I'd now like to ask a few questions about [name's] education. First, how
old was [he/she] when [he/she] left full-time continuous education?
 IF LEFT AND LATER RETURNED TO BECOME A FULL-TIME
| STUDENT, ASK: How old was [he/she] when they first left?
  IF SANDWICH COURSE OR GAP YEAR TREAT AS FULL-TIME
  CONTINUOUS EDUCATION. IF STILL IN FULL-TIME EDUCATION,
  CODE 0
  RANGE: 0 to 35
  ACOU
  CARD JPX4
  Please tell me whether [name] has any of the qualifications on this card. IF
  YES: Please look down the list starting from the top and tell me the first
  one you come to that [he/she] has.
 1 Higher degree
 2 First degree
| 3 Diplomas in higher education
```

```
4 A / AS / S levels
  5 O level / GCSE grades A-C
  6 GCSE grades D-G
  95 Other academic qualifications (incl. Overseas)
  96 None of these qualifications
  VCQU
  CARD JPX5
  And please tell me whether [he/she] has any of the qualifications on this
  card. IF YES: Please look down the list starting from the top and tell me
 the first one you come to that they have.
  1 Professional qualifications at degree level
  2 Nursing / other medical qualifications
  3 NVQ / SVQ / GSVQ level 3
  4 Trade apprenticeships
  5 NVQ / SVQ / GSVQ level 2
  6 NVQ / SVQ / GSVQ level 1
  7 Other vocational qualifications (incl. Overseas)
  8 None of these qualifications
  9 Don't know
  10 Refused
ENDIF
```

Module LPX: Other Matters

OTCH TO OTMA ASKED TO ALL NEW RESPONDENTS

OTCH

As far as you know, has [name] (given birth to/fathered) any other children who do not live with [him/her]? Please do not include children away at boarding school.

- 1 Yes
- 2 No

```
IF has children who don't live with them [OTCH =1]
  OTSE
  Does [he/she] see the child/these children at all?
  1 Yes
  2 No
 3 Don't know
  4 Refused
 IF sees this child/these children [OTSE=1]
  | OTSO
  | How often?
  | 1 Every day
  2 Less often but more than once a week
  | 3 Once a week
  | 4 Less often but at least once a month
  | 5 Less often than once a month
    6 Don't know
  | 7 Refused
  ENDIF
  OTMA
  Does [name] make regular maintenance payments for this child/these
  children?
  1 Yes
  2 No
  3 Don't know
  4 Refused
ENDIF
```

APPENDIX A: CHECKS

MODULE A

SOFT CHECK A1: IF respondent's marital status is single and was reported to have a spouse in the household questionnaire [QA0=Code 4 AND Q14=Code 1] 'INTERVIEWER: Are you sure they are single? They said they had a husband/wife in the household grid. Please check.'

SOFT CHECK A2: If respondent's marital status is divorced and was reported to have a spouse in the household questionnaire [QA0=Code 5 AND Q14 Code 1] 'INTERVIEWER: Are you sure they are divorced? They said they had a husband/wife in the household grid. Please check.'

SOFT CHECK A3: If respondent's marital status is widowed and was reported to have a spouse in the household questionnaire [QA0=Code 6 AND Q14 Code 1] 'INTERVIEWER: Are you sure they are widowed? They said they had a husband/wife in the household grid. Please check.'

SOFT CHECK A4: If respondent's marital status is single never married and was reported to be married in the household questionnaire [QA0=Code 4 AND Q21 Code 1] 'INTERVIEWER: Are you sure they have never married? They said they had a husband/wife in the household grid. Please check.'

SOFT CHECK A5: If respondent's marital status is single never married and was reported to be divorced in the household questionnaire [QA0=Code 4 AND Q21 Code 1] 'INTERVIEWER: Are you sure they are single? They said they had been divorced in the household grid. Please check.'

MODULE F

HARD CHECK F1: If age> current age (from HH section):'INTERVIEWER: The age given greater than the respondent's age. Please check and amend.'

HARD CHECK F2: *If year is before the DOB given in the HH section): 'INTERVIEWER: The age given is prior to the respondent's date of birth. Please amend*