35 NORTHAMPTON SQUARE

LONDON ECIVOAX



TELEPHONE 071-250 1866 FAX 071-250 1524

BRITISH GENERAL ELECTION STUDY

1992

Technical Notes

April 1993

The British General Election Surveys 1992

Technical Notes

1. Introduction

The British General Election Surveys (BGES) constitute the longest academic series of nationally representative probability sample surveys in this country. They have taken place immediately after every general election since 1964, giving a total of nine so far. There have also been two non-election year surveys (in 1963 and 1969), a postal referendum study in 1975, additional or booster Scottish studies in 1974, 1979 and 1992, an additional Welsh study in 1979 and campaign studies in 1987 and 1992.

The series was originated by David Butler (Nuffield College, Oxford) and Donald Stokes (University of Michigan), who continued to direct the studies until 1970. The series then passed on to Ivor Crewe, Bo Sarlvik and James Alt at the University of Essex (later joined by David Robertson) who organised the two 1974 surveys and the 1979 one. The 1983, 1987 and 1992 studies were directed by Anthony Heath (Jesus and Nuffield Colleges, Oxford), Roger Jowell (SCPR) and John Curtice (Universities of Liverpool and Strathclyde). And as in 1983 and 1987, fieldwork and data preparation were carried out by SCPR. The research team for the 1992 study included Lindsay Brook, Bridget Taylor and Gillian Prior.

Nuffield College found the bulk of the funds for the fieldwork for the early Butler and Stokes surveys. The Economic and Social Research Council (formerly the Social Science Research Council) then became the major funding agency, wholly supporting the Essex surveys. The 1983 study was jointly funded by the Economic and Social Research Council, Pergamon Press and Jesus College, Oxford, and the 1987 study by the ESRC¹, Pergamon Press and the Sainsbury Family Charitable Trusts. The 1992 cross-section study was also funded jointly by the ESRC and the Sainsbury Trusts, which again generously allowed their core-funding of the British Social Attitudes survey series to be devoted to the BGES series in election year. The panel study was funded by the ESRC through its grant to the Joint Unit for the Study of Social Trends (JUSST), an ESRC Research Centre linking SCPR and Nuffield College, Oxford.

In 1992, a grant by the ESRC to the University of Strathclyde enabled the representation of Scottish electors in the sample to be boosted substantially. This `oversampling' of the Scots was undertaken in order to permit more detailed investigation of voting behaviour in Scotland than has usually been the case with the British General Election Surveys. The principal investigators were Jack Brand and James Mitchell.

These technical notes accompanying the datasets and codebooks briefly describe the structure, methodology and timing of the latest studies in the BGES series, and provide details of response rates achieved and weights applied to the datasets.

2. The Cross-section survey

¹ ESRC Grant No. Y304 25 3011

2.1 The sample

The survey was designed to yield a representative sample of eligible voters in Great Britain. It is not a random sample of *all* resident adults, but only of those on the electoral register and eligible to vote in the general election of April 1992. Those electors living in institutions were eligible for selection.

As with previous surveys in the election study series, electors living in Northern Ireland were excluded from the BGES survey because the party composition and particular concerns of the province required a separately-designed study. In 1992, for the first time, such a study among the Northern Ireland electorate was conducted, by a separate team of investigators. Again, the ESRC provided the funding.

A three-stage selection procedure was used. First, a sample of 218 constituencies was selected (159 in England and Wales and 59 in Scotland²), with probability proportionate to size of electorate. Before selection, the constituencies had been stratified according to the following factors, in order:

- ? Registrar General's Standard Region
- ? population density band (persons per hectare)
- ? percentage of dwellings owner-occupied as in the 1981 Census.

In order to make the strata fairly equal in size, the population density banding varied according to Standard Region.

Second, all polling districts within the selected constituencies were ordered in a logical sequence associated with the particular labelling system used within the constituency. Any polling district with fewer than 500 electors was combined with the one following it in this (circular) list to form one unit, so that addresses in any constituency would not be too tightly clustered.

In anticipation of an election being called for November 1991 at the latest, the second stage of sample selection was carried out using the electoral registers current between February 1991 and February 1992. Indeed, a sample of electors was drawn from these registers so that SCPR would be ready to begin fieldwork immediately after election day. When it became evident, however, that the election was likely to be in April 1992, the research team applied to, and obtained from, the ESRC extra funding to allow SCPR to draw a fresh sample of electors from the new registers when they started to become available in mid-February 1992.

In the course of selecting constituencies, a random elector had been picked. The polling district within which the preselected elector lived was the selected polling district, so that its probability of selection was proportionate to the size of electorate.

At the third stage, within each of the 218 selected polling districts, a sample of 24 electors was selected with equal probability, a random starting point being selected from random number tables and every *n*th elector chosen. Any selected elector ineligible to

² Previous BGES surveys have excluded electors living in the five constituencies in the Scottish highlands and islands north of the Caledonian Canal because the small and scattered electorate there cannot be interviewed cost-effectively. In the 1992 BGES survey, however, these constituencies *were* included in the sampling frame.

vote in the general election (peers and those whose eighteenth birthday took place after April 9th) were replaced with an eligible elector (again selected by means of random number tables). Overall, a sample of 5,232 names was selected in this way (3,816 in England and Wales and 1,416 in Scotland).

2.2 Fieldwork and response

A small-scale pilot was carried out in early December 1991. Six interviewers carried out 48 interviews between them, and administered a short self-completion questionnaire to respondents. The interviewers attended a debriefing afterwards, conducted by members of the research team.

All interviewers undertaking assignments at the main fieldwork phase were personally briefed by three of the SCPR research team then working on the project (Roger Jowell, Lindsay Brook and Gillian Prior). A small number of supplementary briefings were later given by experienced regional field supervisors. Fieldwork in England and Wales began on 10th April, and in Scotland on 14th April; 217 SCPR interviewers worked on the cross-section survey (163 in England and Wales, and 54 in Scotland).

The names of some potential respondents who had been difficult to find at home, or had moved, or had refused, or had broken appointments, were re-issued to interviewers (usually interviewers who had not made the initial calls) during the later phases of fieldwork. In addition, movers who were traced to new addresses were followed up and interviewed. This reissue phase resulted in 282 productive interviews and raised response by 6.3 per cent. The final response rate achieved was 73 per cent (72 per cent in England and Wales and 73 per cent in Scotland).

Eighty eight per cent of the total number of interviews achieved were obtained by the end of May 1992 and 97 per cent by the end of June. The remaining three per cent were conducted during July, mainly following recalls on respondents who were unable or unwilling to be interviewed earlier. The response breakdown is shown in the following table.

	England and Wales		Scotland		TOTAL	
	n	%	n	%	n	%
NAMES ISSUED:	3816		1416		5232	
Addresses out-of-scope						
(empty, demolished, no trace)	45		12		57	
Named person:						
dead	28		17		45	
emigrated	25		5		30	
under age	-		3		3	
mover-address unknown	144		84		228	
TOTAL FOUND OR ASSUMED TO BE						
OUT OF SCOPE OR UNTRACEABLE	242		121		363	
TOTAL IN SCOPE	3574	100	1295	100	4869	100
Interview obtained	2577	72	957	74	3534	73
Of which:						
with self-completion	2415	68	89	69	3304	68
without self-completion	162	6	68	7	230	5
Interview not obtained	997	28	338	26	1335	27
Of which:						
refusal	607		192		799	
refusal by someone else in						
household (proxy)	78		26		104	
broken appointment	35		11		46	
refusal to office			1		2	
not contacted - never in	86		31		117	
senile/incapacitated	53		25		78	
away or in hospital	42		19		61	
ill at home	21		7		28	
Other (incl. complete refusal					100	
of information at address)	74		26		100	

Response varied somewhat between Standard Regions, ranging from 78 per cent in Yorkshire and Humberside to 65 per cent in Greater London. Weights were applied to restore the sample to represent the correct proportion of electors in each Standard Region (see below).

2.3 Weighting

Weighting had been carried out on BGES 1983 and 1987, and the equivalent exercise was repeated in 1992. This included, in 1992, the downweighting of the Scottish booster sample to form a representative British sample. The following table shows the weights

applied to cases in each Standard Region.

Standard Region	Electora	te		al cases eighted)	Weigl fact	0	Total cases (weighted)
		No.	%	No.	%	No.	%
Scotland	3,927,475	9.23	957	27.1	x 0.276	264	9.2
North	2,391,410	5.62	177	5.0	x 0.907	161	5.6
North West	4,825,960	11.34	296	8.4	x 1.085	321	11.3
Yorks & Humb	er3,827,212	8.99	267	7.6	x 0.962	257	9.0
West Midlands	4,013,421	9.43	293	8.3	x 0.920	270	9.4
East Midlands	3,092,711	7.27	214	6.1	x 0.971	208	7.5
East Anglia	1,573,318	3.70	94	2.7	x 1.124	106	3.7
South West	3,639,627	8.55	250	7.1	x 0.978	245	8.6
South East	8,133,367	19.12	534	15.1	x 1.023	546	19.1
Greater Londo	n 4,910,855	11.55	303	8.6	x 1.089	330	11.5
Wales	2,217,713	5.21	149	4.2	x 0.999	149	5.2
-							
TOTALS	42,553,069	100.01	3,534	100.2		2,857	99.9

Data on the number of electors are taken from *Electoral Statistics* 1992 (OPCS, 1992)

It is essential, therefore, to weight the sample using the variable *WtFactor*; this weights the number of respondents in each Standard Region to the proportions of registered electors in each Region.

2.4 Self-completion supplement

Following the successful introduction of a self-completion questionnaire on the 1987 BGES Cross-section survey, respondents were again asked to complete a questionnaire after the interview, either for collection by the interviewer or to return by post. In all, 93 per cent of respondents interviewed with the main questionnaire completed the supplement. The supplement contained (among other items) a set of questions designed to explore the relative importance of different sources of political information, fielded as part of the Cross-National Election Programme (CNEP).

The cases of respondents to the face-to-face interview who did not complete a selfcompletion supplement appear as missing on these variables in the SPSSX system file.

2.5 The split-sample experiment

A split-sample experiment was conducted to find out whether or not there was a question-order effect according to whether respondents were asked first about their vote and then about their party identification or *vice-versa* (see Heath and Pierce, 1992). Respondents with even serial numbers were asked the question on party identification before being asked about their vote, whereas the respondents with odd serial numbers were asked the question on party identification afterwards. Thus this series of questions appears twice in the questionnaire, with the following question numbers:

	Even serial numbers	Odd serial numbers	Derived variables
Party identification	A6a	B13a	PartyId
[if no Party Id] closer to which party?	A6b	B13b	PtyCls
Strength of Party Id	A6c	B13c	IdStrng
Main aim of party	A6d	B13d	Comprom

The derived variables *PartyId* and so on combine the responses of the two half-samples. These derived variables should be used in the analysis.

2.6 Variable names

In most cases variable names are based on question number and consist of question number preceded by the letter V. Variables in the classification section at the end of the face-to-face interview are numbered from V901 (thus V901a, V901b ... V902a and so on); variables on the self-completion supplement are numbered from V201 (thus V202a, V201b and so on). Other variable names, which do not follow the question-number convention - such as occupation and class variables - should be self-explanatory.

The SPSSX system file also contains a small number of derived variables.

2.7 Other conventions employed

Filters or skips

At various points in the survey, questions were asked of subsamples of respondents while others were routed past such questions. On a small number of variables more than one filter operated simultaneously. Cases which were filtered out (or skipped) are defined as -1 (or -2 or -3) and are labelled "Skipped" and the reasons for the skip given (as space permits).

`Not answereds'

Where a case was productive but there are no data for a particular variable (i.e. a particular question was not answered), it can be identified by code 9 (or 99 or 999 or 9999) on each variable that was "Not answered".

Don't knows

"Don't know" responses are usually coded 8 (or 98 or 998); these should be treated as valid categories.

2.8 Constituency numbers

All selected constituencies in England, Wales and Scotland have been allocated their new and old Press Association (PA) Number. All selected constituencies can also be identified by their old OPCS Constituency Number, and all those in England and Wales have also been allocated their new OPCS Number. But new OPCS Constituency Numbers have not been assigned for Scotland, and so are missing from the dataset.

3. The Panel survey

Respondents to the 1987 BGES Cross-section survey provided the sample for the 1992 Panel survey. The aim was to interview as many of them as could be traced, once by telephone during the election campaign (that is, between 19 March and 8 April inclusive), again by telephone in the days immediately after the election (10 to 14 April inclusive), and finally face-to-face in the weeks following the election.

3.1 Tracing panel members

Of the 3,826 respondents to the 1987 survey, 363 said they were unwilling to be reinterviewed and so were excluded from the panel survey. Attempts were made to trace all the remaining 3,463 respondents. In May/June 1991, these respondents were sent a letter and form asking about their willingness to be reinterviewed at the time of the forthcoming election, and checking their current address and telephone number. The form provided space for entering the new address, or a new contact address, to cater for those who had moved since 1987.

Those cases from which no reply was received were sent a `reminder' letter and form in June/July 1991. Those cases for which we had been given a new address or new contact address at Stage 1 of the tracing exercise, or where a contact address had been supplied in 1987, were also sent forms. Finally, those cases from which a reply still had not been received were telephoned in October/November 1991. If a telephone number had not been provided, we endeavoured to trace it. In February 1992, all respondents who we had succeeded in contacting were sent a postcard in order to maintain contact and to check for any recent changes of address.

As a result of this exercise, the names of 1,631 respondents with known telephone numbers were issued for the telephone campaign and post-election survey waves, and 2,062 (including those without telephones or whose 'phone numbers we could not trace) remained in the sample for a face-to-face interview. A small-scale pre-test of the campaign survey of the questionnaire was carried out in December 1991. Five interviewers working at SCPR's telephone interviewing unit carried out a total of 32 interviews among a sample of respondents to the 1991 *British Social Attitudes* survey. As a result, the questionnaire was shortened considerably to meet its target length of around six minutes.

The election was called on Wednesday 11 March. The campaign phase of the survey began on Thursday 19 March and continued until Wednesday 8 April, the day before polling day, giving three full weeks of interviewing (excluding Sundays). Fieldwork was carried out from SCPR's telephone interviewing unit by 12 trained SCPR interviewers. Each panel member was allocated to one of the eighteen interviewing days, the 1st, 19th, 37th etc. person being allocated to Day 1, the 2nd, 20th, 38th etc. person to Day 2 and so on. In practice, numbers for each day were made up from subsequent days' batches to compensate for unproductives. In addition, interviewers continued throughout the fieldwork period to try those individuals not contacted on the day to which they had originally been allocated. The gross response rate for the campaign survey interviewing was 81 per cent (n=1323), the net response rate was 89 per cent and an average of 74 interviews were carried out each day.

Respondents who were successfully interviewed in the campaign survey were telephoned again after the election and asked to give a further (2-3 minute) interview.³ A total of 1,203 interviews were achieved, representing 96 per cent of the issued sample. The aim was to conduct interviews immediately after the election. In the event, most of the interviewing (80 per cent) was carried out on Friday 10 April, the day following the election. Fourteen per cent of respondents were interviewed on the second day after the election, with the remaining 6 per cent of interviews taking place between 12th and 14th April.

Response to the telephone surveys was as follows:

³ With the exception of 71 cases not issued for post-election interview due to administrative error.

(1) Campaign survey	n	%	%
Names issued:	1631	100	
Found to be out of scope			
- telephone number unobtainable	84	5	
- moved and could not be traced	52	3	
- died	7	*	
- emigrated	3	*	
Total out of scope	146	9	
Total in scope	1485	91	100
Interview obtained	1323	81	89
Interview not obtained	162	10	11
Of which:			
- refused	92	6	6
- not contacted	57	3	4
- other reasons	3	*	*
= less than 0.5 per cent			

2) Post-election survey	n	%	%
Names in sample	1323	100	
Names not issued	71	5	
Names issued	1252	95	
Total out of scope	1	*	
Total in scope	1251	95	100
Interview obtained	1203	91	96
Interview not obtained	48	4	4
of which:			
- not contacted	43	3	3
- refused	2	*	*
- other reasons	3	*	*

3.3 The panel face-to-face interview survey

The largest possible number of panel members (2,062) were approached for a face-toface interview after the election. This included all those already interviewed by telephone, those who had been approached but who had declined to participate in the telephone interview, those who responded positively to the tracing exercise but for whom we had no telephone number, and those from whom we had no reply during the tracing exercise.

Main fieldwork was preceded by a small-scale pilot, carried out in December 1991 (see section 2.2 above). This was used to test not only new questions asked in the Cross-section survey, but also certain aspects of the panel survey - in particular, the `life-history' questions.

Interviewers were drawn from SCPR's trained fieldforce, and were briefed by members of the research team. (Since the great majority of interviewers had also been allocated addresses on the Cross-section sample, both parts of the survey were briefed at the same time.) 192 interviewers carried out face-to-face interviews with panel members.

Interviewing of panel members began on 13 April 1992 (by which time virtually all the telephone interviewing had been completed), and 96 per cent of interviews took place before the end of May; the last interview was conducted on 7 August. The face-to-face interview lasted on average between 55 and 56 minutes. Panel members who had agreed to a face-to-face interview were also asked to fill in a short self-completion supplement; over 97 per cent of them did so.

As in the Cross-section survey, respondents either gave the supplement to the interviewer to return to the office, or returned it themselves in the pre-paid, pre-addressed envelope provided. The cases of respondents to the face-to-face interview who did not fill in a self-completion supplement appear as missing on the relevant variables in the SPSSX system file (as for the Cross-section survey).

A total of 1,608 panel members were interviewed face-to-face, and 1,565 of these returned a self-completion questionnaire. The names of some potential respondents who were proving elusive, or (less frequently) reluctant to be interviewed, were reissued during the final weeks of fieldwork. The reissue phase resulted in 56 productive interviews and raised response by 3.2 per cent. The final response rate achieved was 87 per cent net and 78 per cent gross. The full response breakdown is as follows:

BGES Panel face-to-face su	rvey: respon	se summa	ary
	n	%	%
Names issued	2062	100	
Addresses out-of-scope			
(empty, demolished, no trace)	25	1	
Named person:			
moved to unknown address	160	8	
died	22	1	
emigrated	10	*	
Total-out-of-scope/untracable	217	11	
Total in scope	1845	89	100
Interview obtained	1608	78	87
of which:			
- with self-completion	1565	76	85
- without self-completion	43	2	2
Interview not obtained:	237	11	13
of which:		_	_
- refused	173	8	9
- not contacted	33	2	2
- other	31	2	2
= less than 0.5 per cent			

3.4 Weighting

The Panel dataset was weighted to compensate to some extent for the effects of differential attrition. The aim was to make the various groups of respondents at the different panel stages representative of the 1987 cross-sectional sample simply in terms of voting behaviour in the 1987 General Election (as reported in the 1987 cross-section survey).

There are several potential limitations to this. One is the necessary assumption underlying the weighting, that people who stayed in the panel are representative of those who did *not*. Even if this assumption is correct, the effectiveness of the weighting will also depend on the strength of the relationship between voting behaviour in 1987, and the panel variables of interest.

The (merged 1987/92) SPSS system file now consists of a 5-wave panel:

Wave 1	N=3,826	1987 cross-section
Wave 2	N=1,323	1992 March/April: Stage 1 - election campaign ('phone)
Wave 3	N=1,203	1992 April: Stage 2 - post-election ('phone)
Wave 4	N=1,608	1992 April/May/June: Stage 3 - face-to-face

The principle employed is that the weight will depend on the particular group of cases of interest to data analysts. These have been identified as members of:

Waves 1 and 2 Waves 1, 2 and 3 Waves 1, 2 and 3 and 4 Waves 1, 2, 3, 4 and 5 Waves 1 and 4 Waves 1, 4 and 5

Weights for these six groups have been added to the SPSS-x system file; they are named *Wt12*, *Wt123*, *Wt1234*, *Wt12345*, *Wt14* and *Wt145*.

Note that the 1987 cross-section data should itself be weighted, to offset differential levels of response between the regions. This weight is already incoporated into the weights names above. If data from 1987 are used alone, they must be weighted using the variable *weight*. The weighting for 1987 must also be incorporated into any additional weights constructed by users themselves.

As explained, the basic weighting policy has been to use the voting profile of Wave 1 respondents (that is voting behaviour in 1987) as a benchmark. So in analysing Wave 2, for example, the distribution of Wave 2's 1987 vote is adjusted to replicate the distribution in Wave 1.

The weighting variable is voting behaviour in 1987 (*V8a* in the system file). For the weighting of the panel data, this is recategorised into a simplified variable, *vote87*. The distribution of *vote87* in the 1987 cross-section was:

Respondents: Category	Original codes	New Code	Ν	%
Did not vote/DK	-1,98	-1	536	14.01
Conservative	1	1	1413	36.93
Labour	2	2	994	25.98
Liberal/SDP	3	3	751	19.63
Other party	5,6,7,8,9	4	44	1.15
Refused to say	97	97	89	2.33

Note: this is based on the 1987 data weighted to Region.

The final column (% distribution) is the numerator used in calculating the weight.

The denominator is found from the distribution of this recoded variable for the panel group of interest. For example, for respondents to Waves 2 and 3, the distribution of *vote87* was:

	Ν	%
Did not vote/DK	106	8.80
Conservative	479	39.78
Labour	285	23.67
Liberal/SDP	294	24.42
Other party	15	1.25
Refused to say	26	2.16

Note: this, too, is based on the 1987 data weighted to Region.

So to calculate the weight, the % column is the denominator - for example, the weight for non-voters is 14.01/8.80 (=1.59), for Conservatives 36.93/39.78 (=0.928), and so on.

To make analysis more straightforward, the cases for which the weight is not applicable - in the above example, cases which are *not* members of Waves 2 and 3 - should be given a zero weight.

3.5 Variable names

Variable names are based on question number in most cases, and consist of question number preceded by a letter:

V - 1987 survey
W - 1992 Stage 1 Campaign telephone interview
X - 1992 Stage 2 Post-election telephone interview
Y - 1992 Stage 3 Post-election face-to-face and self-completion

In the 1987 survey, variables on the self-completion supplement are numbered V101 (thus V101a, V101b ... V102 and so on).

In Stage 3 of the 1992 survey (the face-to-face interview), variables in the classification section at the end are numbered from Y301 (thus Y301a, Y301b ... Y302 and so on); variables on the self-completion supplement are numbered from Y201, Y202 and so on.

Other variable names, which do not follow the question-number convention - such as occupation and class variables - should be self-explanatory. The dataset also contained a small number of derived variables.

3.6 Other conventions employed

BGES panel datasets and SPSSX set-up files

The combined 1987/1992 SPSSX system file contains 1987 data for all cases that were productive in the 1987 survey and 1992 data for those cases that were productive in at least one stage of the 1992 panel survey. Cases have the same serial number in 1987 and 1992. The panel file contains 3,826 cases.

The derived variable *Panel* provides a summary of the stages of the 1992 part of the panel in which respondents participated. The codes and SPSS value labels are:

Code	SPSS value labels	Panel waves
1	Camp,post,f-f,s-c	1,2,3,4,5
2	Camp,post,f-f	1,2,3,4
3	Camp,post	1,2,3
4	Campaign only	1,2
5	Camp,f-f,s-c	1,2,4,5
6	Camp,f-f	1,2,4
7	Post-elctn only	1,3
8	Post,f-f,s-c	1,3,4,5
9	Post,f-f	1,3,4
10	F-f,s-c	1,4,5
11	Face-to-face only	1,4

SPSS `missing' cases

The cases of panel members who did not participate at all in a particular stage of the panel surveys (1987 self-completion; 1992 stage 1, 2 or 3 or the self-completion supplement) appear as missing on the relevant variables in the system file; SPSS does not treat them as valid. To exclude them altogether, data users use the *Panel* variable to select only those cases productive in the stages in which they are interested.

Skips

At various points in the survey, questions were asked of subsamples of respondents while others were routed past such questions. On some variables more than one filter operated simultaneously. Cases which were filtered out (or skipped) are defined as -1 (or -2 or -3) and are labelled "Skipped" with the definition of the skip (as space allows).

`Not answereds'

Where a case was productive at one or more stages of the survey but there are no data on a particular variable (ie, a particular question was not answered) the case is defined as 9 (or 99 or 999 or 9999) on each variable that was "Not answered"

Don't knows

"Don't know" responses are usually coded 8 (or 98 or 998); these should be treated as valid categories.

3.7 Constituency numbers

Thirteen cases are missing all constituency numbers (old and new OPCS, old and new PA); these cases are coded 999. New OPCS constituency numbers are missing for all cases in Scotland. (See section 2.8 above)

References

Heath, A. and Pierce, R., (1992) 'It was Party Identification all along: Question Order Effects on Reports of Party Identification in Britain', *Electoral Studies* (1992), 11:2, 93-105.

OPCS (1992), Electoral Statistics, series EL no.19, London: HMSO.

Hend Office 33 NORTHAMPTON SQUARE LONDON ECTV 045 Telephone 071 250 1866



Field and DP Office BRENTWOOD FSSEX Northern Field Office DARLINCTON (O DURHAM

P 1151 (England and Wales) P 1185 (Scotland

April 1992

1

1

BRITISH GENERAL ELECTION SURVEY (BGES) NEW SAMPLE

Project Instructions

Contents

- 1 Background
- 2 Special Scottish extension
- 3 Supplies of survey materials
- 4 Notifying the police
- 5 The sample
- 6 Contacting procedures
- 7 Introducing the survey
- 8 Questions you may be asked
- 9 Address Record Form (ARF)
- 10 The interview questionnaire general guidelines
- 11 The interview questionnaire particular points
- 12 The self-completion questionnaire

1_

۰.

1. Background

In the summer of 1987 SCPR interviewed about 4000 people immediately after the general election. This was part of a series of post-election surveys, going back to the general election of 1964. The series seeks to understand more clearly the reasons why people vote as they do, looking at views on current election issues, general political attitudes and preferences, and personal circumstances and backgrounds. These studies are well known, and are much used by journalists, political scientists and politicians themselves.

The book from the 1987 survey was published last year Entitled 'Understanding Political Change', it was written by members of the research team from Oxford University and SCPR and was very well received with a lot of coverage in newspapers, radio and even on television

Three of the book's authors, Anthony Heath, John Curtice and Roger Jowell are again members of the current BGES team The other members are Lindsay Brook and Gillian Prior of SCPR A book on the results of the 1992 study is planned for next year

This year's study is in three parts

- 1 Very short telephone interviews, during and immediately after the election campaign, with people whom we interviewed in 1987 (P 1160)
- 2 Face-to-face interviews with the same sample of electors, beginning on the Monday after the election Around 2,000 names have been issued These respondents (we call them **panel** sample members) will also be asked to fill in a short self-completion questionnaire This is P 1155 for which there is a separate set of Project Instructions
- Face-to-face interviews with a new sample of electors drawn from the current electoral registers We hope to interview about 3800 people in England, Scotland and Wales These respondents will also have a self-completion questionnaire to fill in. These instructions deal with this part of the study (P 1151 in England and Wales and P 1185 in Scotland) Most interviewers, however, will have both panel and new sample addresses in their assignments

The new sample study is funded jointly by the Sainsbury Family Charitable Trusts and by the Economic and Social Research Council (ESRC) Instead of carrying out the annual British Social Attitudes (BSA) survey (on which some interviewers will have worked), the 1991/92 grant from the Sainsbury Family Trusts is being used to carry out this study. So this study, like BSA and all the BGES studies, is academically based and impartial. It is completely independent of political parties and interest groups, the government or the media

2. Special Scottish extension

This year there is a special Scottish extension to the BGES Colleagues in the Department of Government at the University of Strathclyde have obtained additional funding from the ESRC to carry out extra interviews in Scotland 950-1000 interviews, instead of the 250-300 we might expect had we not sampled extra addresses Also, respondents in Scotland are being asked some 30 or so extra questions (not asked in England and Wales) This means that the BGES team of researchers and our colleagues in Glasgow will be able to examine in much more depth issues

-.

that are particularly relevant to the Scottish people at this time Our colleagues in Scotland (with whom we have worked closely in developing the extra questions) will be producing a book of their own which will concentrate on Scottish issues

Most of the survey materials are the same, whether you are interviewing north or south of the border But a few supplies are different

- the explanatory letter
- the scale booklets
- the show cards

(see next section) But the face-to-face interview questionnaire is the same there are clear filter instructions for the extra questions asked only in Scotland The self-completion questionnaires too are identical, and there is just one set of Project Instructions

We are asking interviewers working in Scotland to claim fees and expenses under Project No. P.1185 This will help us in our cost control over the survey budget

3. Supplies of survey materials

These are the materials you will need for your new sample assignment

- 1 Address Record Forms (white) 1 for each elector in your assignment.
- 2 Explanatory letter
 - white for England and Wales leave one behind with
 - green for Scotland each respondent
- 3 Interview questionnaire (white) 1 for each respondent
- 4 Scale booklet
 - white for England and Wales 1 for each - green for Scotland respondent
- 5 Show cards
 A-P, X1-X9 for England and Wales (white front card) 1 per
 A-P, SA-SK, X1-X9 for Scotland (green front card) interviewer
- 6 Address Record Forms for movers (pink front page) use as necessary
- 7. Self-completion questionnaire (white) 1 for each respondent
- 8 Pre-paid A5 envelopes (for respondents to return their self-completion questionnaires to the Office, in case you cannot pick them up yourself)

- -

- 9 Project Instructions (this document)
- 10 Book notification form (same for both panel and new samples) use as necessary

. . . .

÷.,

11 Non-response form (white) - use when needed

The Field Office will have supplied you with the other documents and forms you need, including appointment cards, a Police Notification Form and the Admin Note. Please check your pack to make sure you have all the supplies you need before starting work

Please ensure too that you take the right documents with you for **new sample** interviews If you use the wrong interview questionnaire, or leave behind the wrong self-completion questionnaire, **neither can be used**

4. Notifying the police

You must notify the local police station in the area where you will be working You should complete a copy of the Police Notification Form that has been included in your supplies. This explains, among the other things, how long you will be working in the area, how you can be contacted, and includes your car registration number. Attach a copy of both of the explanatory letters for respondents to the form and hand it in to the police. (You might try and see if it is possible to record these details in the day book at the station desk.) Make a note of the name of the officer to whom you speak, and the date of your call, so that in the event of any query or complaint to the police, you are fully covered. It is reassuring for elderly or suspicious informants to be told that the police know about you and the survey, and that they can check with the police station.

Please do not start until you have done this

5. The sample

The new sample of addresses is drawn from the current electoral registers. Since these came into force only a few weeks before the start of fieldwork, there should be relatively few movers or other sorts of deadwood in your sample. The names of 24 electors in each of 218 constituencies have been drawn at random. So the issued sample sizes are

England and Wales 159 constituencies x 24 = 3,816 names Scotland \cdot 59 constituencies x 24 = 1,416

All the addresses should be fairly close together, as they usually fail within one Polling District The exceptions are some rural areas where two adjacent Polling Districts have been combined to give a better spread of respondents This will be especially true of rural Scotland where we have included in the sample constituencies normally excluded because the population is generally very sparse and scattered

You must try to interview ONLY the person named on the Address Record Form. No substitutes can be accepted in any circumstances.

Since we are interested only in people who are eligible to vote, we are able to select directly from electoral registers, it is the named people, not the addresses, we are interested in But some special cases arise which you should be aware of

19

ر به

Į

ł

I

4

- Institutions Some selected electors may be resident in institutions, such as old people's homes, sheltered housing and so on These people are also eligible for interview and should be followed-up in the normal way
- Movers People who have moved from the address we have given you are still entitled to vote So it is vital that we follow up movers whenever possible

Instructions are given in Section 9 below

Under 18s To be eligible to vote, a person must have had their 18th birthday on or before the date of an election Young people whose 18th birthday falls within the year that the particular register is in force are listed in the register and have their date of birth entered

If in any doubt about the named elector's eligibility to vote, check his or her age before beginning the interview For example, "May I just check that you are over 18?"

Peers Peers can vote in local elections but not general elections, and should not have been drawn at the sampling stage

Electors on two or more registers Some people are legitimately on the electoral registers of more than one constituency e g students at their home address and registers at their college address, and owners of second homes In local elections, they are entitled to vote in both constituencies Similarly, movers also sometimes appear on two registers, having put themselves down in their new area, without having had their.mames removed from the registers in their old area. In a general election, each elector is entitled to only one vote But if you find that any respondent voted in a constituency other than the one through which he/she was selected (and in which you are interviewing), the interview should still be taken and a note made on the questionnaire

6. Contacting procedures

As with any SCPR survey, it is very important that we achieve a high response rate, so that we can feel confident in the representativeness of our findings. So you must attempt to contact every name in your assignment. You must call on at least 4 occasions, at different times of day and at suitably spaced times before you classify the address as unproductive At least one of these calls should be in the evening (after 6 p m.) and one at the weekend

As usual, we want to reduce the number of non-contacts to a minimum, please keep calling on non-contacts as long as you are interviewing in the area. And remember we have found that many refusals are circumstantial, if you sense a respondent may be about to refuse, it often helps if you withdraw, offering to call again at a more convenient time, before a refusal is actually given. If someone refuses by saying they're too busy, about to go on holiday and so on, you may be able to call back later and explain that you realised they were too busy before, but as you were in the area you wondered if you might arrange an appointment for a more convenient time.

.

.

Please contact your Field Controller before returning any Address Record Form (ARF) for untraceable addresses We may well be able to provide some information which will help you locate addresses that are hard to find

But please return completed ARFs for all other deadwood addresses to the Brentwood Field Office as soon as possible Also return the ARFs for all firm refusals (those that you think you yourself have no chance of converting), together with a Non-response form.

The interview should last, on average, around an hour, but a little longer with Scottish respondents

7. Introducing the survey

Show your Identity Card when you introduce yourself If you think you are likely to get an interview, you can give the person you first contact a copy of the explanatory letter, or the SCPR leaflet, as part of your introduction You **must** leave a copy of the letter and the SCPR leaflet with each respondent you interview

We have found that the best introduction for interviewers to use is the one they feel most comfortable with And it is vital to start at the beginning and explain the purpose of the survey to each person you see at an address, don't assume a husband, wife or parent of the selected respondent has passed the information on

Here is an introduction you may wish to use as the basis for your own

"Good morning/afternoon/evening My name is _____, and I work for Social and Community Planning Research, a non-profit social research institute. (SHOW IDENTITY CARD) We are carrying out a special study about the general election we have just had It is the latest in a series of studies that have taken place after every general election since 1964 After each one, a book is published about people's views on election issues and what sorts of things influenced their decisions about voting The book is based on interviews with people selected at random from the electoral register, and gives a representative view of what people in Britain think and feel about the election Your name has been selected - and I'd like to ask you to take part If it isn't convenient now, I can call back at some other time"

Don't press the respondent for an appointment if he or she is vague or reluctant, leave the letter and leaflet and call back unannounced.

8. Questions you may be asked

Here are some of the sorts of questions you may be asked, and suggestions about how to answer them

Q How do I know that what I tell you will be treated in confidence?

A First, SCPR makes every effort to keep the information you give us confidential Your rights as a respondent, and the way in which we honour those rights are set out in the

21

1

. .

,

leaflet about SCPR that I've given you (SCPR is registered under the Data Protection Act)

1

Q Why should I take part?

- A Surveys are voluntary but it is important that a true cross-section of the public takes part if we are to get an accurate picture of people's views This means that we want to know the views of everyone in our sample If a lot of people refuse to take part, then we cannot be sure that our results really reflect the views of all people, not just those with particular viewpoints No special knowledge is needed Even if you have no strong views, we want your opinions, as that too is representative of public attitudes
- Q I'm not sure ...
- A. Even if you're not sure, do please allow the interview to start and see how you get along You can stop at any stage if you wish to

Q How do I know you are a genuine researcher/research organisation?

A. First, you have a letter from the research team at SCPR The letter describes the survey and explains why your co-operation is important There are telephone numbers at which you can contact the researchers at SCPR if you have any further questions to ask

Second, we are leaving you a leaflet about SCPR which is an independent non-profit making institute for survey research

Third, you can check with the _____ police station.

Finally, you have seen my Identity Card

Q. What happens to the results?

A. The results of the 1987 survey were published as a book about the election called 'Understanding Political Change'

In it, results are presented only in summary or statistical form, revealing no individual views or identities The book was well received, and widely reviewed in newspapers, television and on radio A book on this year's survey will be published next year. If you like, I can give you a form to fill in, so that you will be notified when it comes out Your local library will be able to get a copy

Q I'm too old/not interested enough in politics

A We want to get the view of everybody No special knowledge is necessary and we want to talk to people who are not particularly interested in politics as well as those who are There are some questions about matters besides politics which we would like to get your views on

Q Can't you ask someone else?

A Because this sample was selected to be a cross-section of people in Britain, I can only interview the people who are named in my assignment I am not allowed to take substitutes

9. Address Record Form

This is the form on which your assignment of addresses is issued For the new sample (P 1151 and P 1185), it is white

Besides giving the named elector's address, the ARF has two other purposes

- it provides space for you to record details of all the calls you make, and the outcomes
- * and in case you do not achieve an interview you use it to code the reason.

It works just like a normal questionnaire and you should follow the filter instructions in the normal way

You will see that the named elector, his or her address and the serial number are given on labels on the first page of the ARF NO SUBSTITUTE MAY BE TAKEN UNDER ANY CIRCUMSTANCES

The label at the top left of the page also contains the address serial number, SN (4 digits plus a check letter), the Field Office area, FA (1 digit) and the sample point no SP (3 digits)

Also on the first page, you will see that there is space for you to keep a note of the times, dates and results of all your calls Please remember to fill this in at each separate visit: it will help you to plan any further visits you may have to make and helps other interviewers in case of reissues (There are spaces for you to fill in the exact time of each call, if it helps.)

From here on, you fill in the ARF just like a questionnaire. Among the points to note are:

- Q.6 If your named elector has moved and there is a chance of following him or her up, ring either code A or code 32 and go to Q 12.
- Q.7 A partial interview (code 52) is one where at least half of the main part of the questionnaire (up to p 20) is filled in, plus most or all of the classification section (pp.41-58)
- Q.8 Please give reasons (as fully as possible) for all **unproductive** cases For most unproductives, we are asking you to fill in a Non-response form (see below)
- Q.9 How the self-completion questionnaire is being returned (see Section 12 of these Instructions)
- Q.11 At Q 924d on the interview questionnaire, you will be asking for a 'stable address', that

t

. ...

is an address of someone who might know of the respondent's whereabouts if he or she has moved when we try to get in contact with that person again (perhaps the address of a friend or relative who is unlikely to move)

Details should be entered at Q 11 of the ARF (including a telephone number, if volunteered) '

Q.12 This part of the ARF should be filled in only if you find that the named elector has moved If he or she has moved locally, please record the new address and follow up the named elector yourself, using a pink ARF

If the named elector has moved **outside** your calling area, please record any information you do have, and return the ARF to the Field Office It will be sent to another interviewer to follow up

- If you obtain an interview with the named respondent, please return the ARF in a separate envelope from the questionnaire(s) relating to this respondent
- If you do **not** obtain an interview with the named respondent, complete all you can of the ARF and return it to the Field Office **as soon as you possibly can** We are also asking you to fill in a Non-response form for all named electors coded 72, 73 and 74 (refusals and broken appointments) coded 71 (non-contacts) and 75 and 76 (ill, away or in hospital) Please attach this to your ARF and return them both to the Office.

THE ARF MUST BE RETURNED TO THE FIELD OFFICE IN ORDER FOR YOUR WORK TO BE BOOKED IN

10, The interview questionnaire : general guidelines

- 1 A feature of such a wide-ranging questionnaire is that people are likely to be more interested in some questions than in others The particular interviewing challenge is to establish the right speed at which to progress through the questions Rushing the respondent must clearly be avoided, but an over-deliberate approach would be equally inadvisable. It may be that some respondents want to give a great deal of thought to some of the issues, but we are seeking to capture present attitudes, not to enter into a discussion. If they cannot answer the question as posed, it is quite acceptable to code or enter DK or an 'other answer', and move on to the next question.
- 2 At questions where a space has been provided for 'other answers', they should be recorded verbatim There is also a code that should be ringed when an 'other answer' is entered.

In the questions where there is no specific provision for 'other answers', none is anticipated But should they occur, they should be entered somewhere near the question. As a general rule for questions where no 'other answer' space is provided, first repeat the question with appropriate emphasis before accepting an 'other answer' You can also use phrases like "Generally", "In general", etc as probes, otherwise repeating the question wording exactly

3 Questions at which you read out the code list as part of the question are clearly indicated

۰.

as " READ OUT " Read out the full list until you reach the question mark Do not read out the precodes at other questions

- 4 At many questions there is an explicit instruction "DO NOT PROMPT"/ These are mainly questions to which the answer will be the name of a political party In no circumstances should you read out any part of the code list in those questions - code the answer as given
- 5 Whenever a general phrase is used, and a respondent asks for explanation, you should follow normal SCPR practice and re-read the question, explaining to the respondent that he or she should answer in terms of whatever he or she understands by the phrase
- 6 Where a 'don't know' code is included among the precodes, this generally means that 'don't know' is a legitimate and acceptable response Practically no-one can be expected to have a view about every political issue covered in the questionnaire, and we certainly do not want to push anyone into stating a view that he or she does not really hold Be sure you give respondents time to consider their answers, and use your interviewing skills to judge when a gentle (unpushy!) probe may be appropriate
- 7 We are asking respondents to fill in a 'scale booklet' themselves, merely by ticking boxes We hope this will add variety to the interview, as well as speed it up But please be sure to carry a pencil with you, so that you have one to hand to the respondent.
- 8 The questionnaire has been divided into sections, each of which deals with a broadly defined group of subjects However, respondents do not need to be made aware of the different sections of the questionnaire, since it is designed to be administered as a single unit. But knowing about the structure may help you to find your way through it

10. The interview questionnaire

Most of the questions are very straightforward This section of the Instructions draws attention only to those that need some comment.

- Q 2b Code one newspaper only in each column at b. If more than one paper is read equally frequently, write the papers in as "Other" and code 16 in the appropriate column The question asks about **daily morning** papers only not Sunday, or weekly or evening papers Be sure to record the name in full if a **regional** or **local** daily morning paper is named
- Q A6 Ask this question if the respondent's serial number is even If it is odd, skip to Q.7. Please enter the serial number in the boxes provided at Q 5 to make sure that you are asking the correct question of each respondent
- Q 7a This question is carefully worded to avoid making anyone feel that it is wrong not to vote Be sure that you do not convey that impression
- Q 7b Make sure you probe fully for reasons, getting information that clarifies each reason and getting all reasons that apply Record verbatim, but remember that office coders will be reading the answers so clarify words like "them", "that lot" and so on, as necessary

25

۰.

- Q 9a Check that any party coded at Q 9a is not also coded at c
- Q 9c Please note that this is a question about voting at the general election The answer could be quite different from the party that the respondent usually supports or feels close to
- Q 10 Code 3 at a. is likely to pick up 'tactical' or 'protest' voters If asked, you may confirm that we are interested in tactical voting
- Q 11 If asked, you may say that the question is about proportional representation
- Q B13 Ask this question if the respondent's serial number is odd If it is even, skip to Q 14 Please enter the serial number in the boxes provided at Q 12 to make sure that you are asking the correct questions of each respondent

Respondents whose serial numbers are even will have already been asked these questions (Qs.5 and 6).

- Q 14 England ask a -d only Scotland - ask a -d and e Wales - ask a -d and f
- Qs.16 Do not read out the precodes in brackets
- -20 Ask these 5 questions, about all the parties before going on to the next question

Scotland - ask d about the Scottish National Party as well

- Q 21 Ask this question about the SNP in Scotland only
- Qs 22 Again, do not read out the precodes in brackets.
- -25 Ask each of these 4 questions about all three party leaders in turn before going on to the next question
- Q 26 Read out a -j. carefully If a respondent misunderstands any item, you may need to reread it slowly, asking the full question again. In any event, please repeat the question where you see a broken line across the page.
- Q.29a Show the appropriate card AND read out the questions
- Q.30
- Q.31ab
- Q 34 At this point the questionnaire divides. Enter the respondent's serial number in the boxes provided. If it is even, administer scale booklet pages A1 to A5, if it is odd, skip to Q B40 and administer booklet pages B1 to B3 Booklet pages B1 to B3 have a yellow stripe at the bottom, to enable you to flip to these pages more easily

Scale booklet

- Q A35 Unemployment and inflation
- Q.A36 Taxation and government services

6

÷ .

- Q A37 Nationalisation and privatisation
- Q A38 Redistribution
- Q A39 European Community
- Q B40 Defence
- Q B41 Welfare
- Q B42 Women's rights

These eight questions make use of the scale booklet The first five have an eleven point scale, and the last three a seven point scale Otherwise they are identical in format

Important. The scales are different from those used in the panel sample questionnaire. Please make sure you use the correct scale booklet (white) in England and Wales, or green in Scotland.

The instructions at the top of each page should be read out in full to respondents to explain the use of the scales As will be seen, they are self-completion scales, but ask the respondent to read out the answers at the end of each question so that you can ring the appropriate codes in the grid One code is to be ringed in each column, i.e. four codes in all for each question or five for respondents in Scotland who are asked about the SNP as well.

It is at these questions that the respondent will need a pencil (or pen)

At the first of these questions (A 35 or B 40), please ensure that the respondent has grasped the principle of what he or she has to do Otherwise re-explain it as necessary Unless the principle is grasped at this question, you will have problems at each of the following scales You may have to reassure respondents that we are interested only in approximate locations so that they need not worry too much about precision. Also it is their opinions we are seeking, not factual information

Get the respondent to tick all the scales on each page before asking f As they tell you the letter codes, repeat them to the respondent while you code. This will minimise errors due to mishearing Then remember to also ask g

Please see the Interviewer Note at the bottom of each question - if asked, you may confirm that 'F' is the centre (the middle box) on pages A1 to A5, and 'D' is the centre on pages B1 to B3

Particular points to note at these questions

- 1) **MOST IMPORTANT** Do not forget to put respondent's serial number on the front of the booklet before returning it to the office together with the appropriate questionnaire.
- When pointing along the scales at each of these questions, make sure you point literally from left to centre (A-F or A-D) and from right to centre, (K-F or G-D) without stopping on end- or mid-points Otherwise you may (without meaning to) indicate a particular box to the respondent

1

1

. ...

- 1v) If the respondent feels their own, or a party's, position is beyond the end of a scale, use code 12 or 13 as appropriate
- v) These scale questions worked well in 1983 and 1987 They should work for almost all respondents though there will inevitably be a few (partially sighted, etc.) for whom they will be difficult. It may be possible to take these respondents through the scales orally, but if not, you will have to enter DK codes (98) throughout Where an oral explanation is necessary, you may tell respondents that there are five (or three) boxes to the left of centre and five (or three) to the right of centre
- vi) In the rare cases where, for one reason or another, a respondent can understand the task, but cannot do it by self-completion methods, you should fill in both the booklet and the ring codes on your questionnaire, and make a note on the booklet that you have done so If the respondent cannot, or refuses to, do any of the scale questions, write the reason at A 35 and ask all the other (non-scale) questions
- vii) Some people will grasp the principle very quickly and begin filling in the boxes for the remaining scale questions before you can finish reading out the contents of the box. If this happens, it does not matter PROVIDED that you have pointed out the two statements clearly to them before they rush into filling them in And remember they have to tell you after each page which boxes they have ticked, so that you can ring the codes for that question before going on to the next
- Q 50 Read out a -1 carefully If a respondent misunderstands any item, you may need to reread slowly, asking the full question again In any event, please repeat the question where you see the broken line across the page.
- Q54a Vary the question wording as instructed, according to whether you are interviewing in England, Scotland or Wales
- Q 57 This question is asked in Scotland only. At Q 55a. or 55b, you will almost certainly have coded either 'middle class' or 'working class' If 'middle class', the question would read "Would you say you had more in common with middle class English people or working class Scottish people?"
 If 'working class', vice versa
 If neither class was named at Q 55a. or b, omit the question.
- Q 60a Ask in Scotland and England only
- Q.60b Ask in Wales only At both these questions, show the appropriate card AND read out the response options
- Qs 63 Ask these questions in Scotland only In England and Wales, skip to the Classification
- to 79 Section The section of 'Scotland only' questions is marked with a green stripe at the edge of the page, to enable you to skip to the Classification Section more easily

l

-.

ą

Scottish Section

Q 63 Ask only if the respondent has said, in reply to Q 61, that he or she feels Scottish Otherwise go to Q 64 If you skip Q 62 remember to show the respondent/card SB (not card SA) at Q 64 Probe with 'Any others?' until the answer is 'no' Code all that apply ' The rest of the section is straightforward

Classification

Q901a If the respondent names two or more parties, repeat the question stressing the 'usually' &b If two or more parties still given, code 08 ('varied')

Qs902 At these questions, we wish to collect occupational details of the respondent's father, the 905 & respondent and the respondent's spouse Please probe fully for all relevant details, 908 if any are missing, we may not be able to code occupations accurately

Qs902e 'Self-employed' refers to work done on the person's own account, not being taxed 905e & through PAYE Some self-employed persons will have their own business, some will 908e have casual or intermittent work A person in a one-man business is not necessarily self-

employed, if the business is a company, he or she may well be an employee of the company, drawing a salary and being taxed through PAYE

Qs902g At this question and elsewhere, the place of work is the establishment at or from which

- 905h the respondent works This will ordinarily have a single address. The respondent's 908h employer may of course run several establishments but the others are not relevant Several questions refer to the workplace so it must be clearly established at this question
- Q903a Economic Position The respondent may well choose several items on Card XI showing various types of economic activity undertaken 'last week' that is the seven days ending last Sunday. These should all be coded on Column I The highest on the list (the first that applies) or the one category, if there is only one, should then be transferred to Column II (ECONOMIC POSITION) If you interview on a Sunday, the seven days are the ones ending the previous Sunday

The following notes explain the items on CARD XI at Q 901a a little more fully

A/01 In full-time education (not paid for by employer, including on vacation).

All students, even those doing vacation jobs during the last week, are to be coded in this category If the student is on vacation and will continue to be a student only if he or she passes an exam, assume that the exam will be passed and still treat the respondent as in full-time education People on government training programmes (ET, etc) are EXCLUDED from this category They should be counted as B/02

B/02 On government training/employment programme

People on government-sponsored training or employment programmes should be coded here They should **not** be coded as 'In paid work' or 'In full-time education' (even if they are doing the educational part of the programme)

۰.

C/03 In paid work for at least 10 hours in the week (or away temporarily from that work) This category includes all types of paid work, whether for an employer, or on the respondent's own account as self-employed It includes casual, part-time and temporary work provided that it amounts to at least 10 hours in the week /

Voluntary work, or work carried out where only expenses are reimbursed, or work paid for in kind (eg receiving board and lodging only) where there is no financial transaction, are EXCLUDED from this category

People temporarily away would include those who were absent from work last week because of sickness or injury, holiday, compassionate leave, or maternity leave, provided that they have a job to go back to with the same employer, or as self-employed, in the same field It would also include people who were temporarily laid off, or on strike, or locked out, again provided that they have a job with the same employer to go back to, or to the same self-employed status (eg an actor 'resting' between jobs)

People whose contract of employment incorporates regular but intermittent work are included in this category Examples are some staff in educational institutions, or professional sportsmen, whose wages are paid only during term-time or in the season (and who therefore may not have worked last week)

D/04 Waiting to take up paid work already accepted

This category covers people not in work last week but who have a definite agreement to start work on a set date It does not include people who have been given a vague promise of a job if and when a vacancy occurs

E/05 Unemployed and registered at a benefit office

This category covers those who are both unemployed and registered as unemployed for **benefit purposes** It does not cover those unemployed and registered only through the central or local government employment service (eg Jobcentres, local government careers offices)

F/06 Unemployed, not registered but actively looking for a job

This category includes all unemployed, not registered for benefit, but who are actively looking for a job This would include people seeking work through central or local government employment service (Jobcentres, local authority careers offices, etc.), people registered with private employment agencies, people answering advertisements for work, advertising for work or even people just actively looking around for opportunities

G/07 Unemployed, wanting a job but not actively looking for a job

Include here any unemployed (again not registered for benefit), but who are not actively looking for a job at the moment. People who, for instance, have given up looking for work would be included here, or those who are ill and temporarily unable to look for work Respondents should normally be left to decide for themselves whether an illness in this case is temporary or not If in doubt, include it if it has lasted less than six months

The remaining four categories cover those members of the population who are generally considered to be economically inactive

۰.

4

4

- H/08 Permanently sick or disabled covers people of out work and not seeking work because of permanent (or indefinite) sickness or disability People who have never worked because of disability are included Do not include retired people in poor health who would not be seeking work even if they were healthy In cases of doubt over whether an illness or disability is permanent, treat it as permanent if it has lasted continuously for six months or more
- J/09 Wholly retired from work covers people who have retired from their occupation at approximately the normal retirement age or who have taken 'early retirement', and are not seeking further employment of any sort Retired people who are permanently sick or have become disabled still count as retired

Women who leave work on marriage to look after the home or to raise a family and who have not worked for many years, should be classified as 'looking after the home' rather than as retired But it is difficult to define retirement exactly. Apart from the proviso made about women, the respondent's description from the card should generally be accepted

- K/10 Looking after the home covers anyone more or less wholly involved in domestic duties There can be more than one person in a household in this category But at Q 301a. we are concerned only with the respondent's position
- L/11 Doing something else is not on the showcard It covers anyone who does not fit into any of the eleven categories on the card But remember that people who are in any kind of paid work (including casual jobs) or more than 10 hours in the week should not be included here
- Q 903c The staff association referred to at these questions is an organisation of &d employees recognised, like a union, by management for the negotiation of pay and other conditions of employment In certain professions (eg banking) staff associations exist alongside or instead of trade unions
- Qs 904 We wish to collect occupational details of almost all respondents, excluding only those & 905 who have never had a job. Ask everyone else about their current, future or last job, as directed If the respondent has never worked, write in at a.
- Q905f If the respondent is in any doubt about how to classify his or her employer's organisation, write in a description at 'other' and code 07.
- Q906a At this question you need not read out all the answer categories, if the respondent says 'widowed' (for example), you need not read out 'divorced or separated' and 'not married'
- Q906b See Notes on Economic Position at Q 903a above
- Q907We need to collect occupational details for the respondent's spouse or partner. The same& 908principles apply as at Qs 904 and 905
- Q909b We are asking these questions about schemes (eg BUPA and PPP) which provide for,

÷ .

and cover the cost of, private medical treatment and facilities. Do not include simple insurance schemes where the insured person receives a cash benefit when sick

- Q910a We do not need to know which recently privatised company's shares respondents own or owned - we are only interested in whether they have bought any If they currently hold any shares they should be coded '1'. This takes priority over codes 2, 3 or 4 You may need to probe to establish which of codes 1-3 apply Use code 4 only if this information is volunteered and none of 1-3 apply
- Qs 912 If a respondent has a qualification, he or she should be able to identify it from the show & 913 cards Code all that apply You should write in under 'other' any others the respondent mentions, but we are interested only in educational or vocational examinations or qualifications not professional society memberships, leisure activities or St John's Ambulance first-aid certificates and so on
- Q914b Refers to any children including step-children or adopted children "Yes" may still be the correct answer even if the child(ren) are not living at home (eg. at boarding school, away at college, living with divorced or separated spouse/partner) as long as the respondent has some responsibility for them
- Qs 916 Note that the first set of codes (01-11) all relate to different denominations of the Qs 917 Christian religion Codes 12-17 relate to other (non-Christian) religions If none of the pre-coded categories exactly corresponds with the respondent's religion, the answer should be written in as 'Other Protestant', 'Other Christian' or 'Other non-Christian' as appropriate
- Q 919b **Tenure** Note that this question applies to the whole accommodation that the respondent's household occupies, not just to the respondent's part of that accommodation, or to his or her relationship with the person(s) in the household who is/are legally responsible for the accommodation.

Own leasehold or freehold outright those whose accommodation is wholly owned, i e they are not buying on a mortgage or with a loan.

Buying leasehold or freehold those buying with a mortgage or loan, from a bank, insurance company, building society or other organisation Also includes those buying as part of a co-ownership scheme, or those buying leasehold property when the lease is 21 years or more

Rented property includes leases of fewer than 21 years The rent need not be paid by a household member it could be paid by another member of the family (e g son on behalf of mother) or by income support direct to the landlord.

Q 919d & e Note that 'local authority' at this question includes those who have bought from the local council, or the GLC, the London Residuary Body or New Town Development Corporations That is, it includes anyone who has bought housing that was previously owned by a public-sector body And the ownership relates to the accommodation as a whole - as owned by the person responsible for the mortgage - not to the respondent's own ownership

32

Q 921 The figure needed is the total income of the household from all sources before tax Income includes not only earnings, but also state benefits, occupational and other pensions, unearned income such as interest from savings, rent and so on ¹

The household income figure we want is gross, that is before the deduction of income tax, national insurance and other deductions The question refers to current level of income or to the nearest tax or other period for which the respondent is able to answer (if that is more convenient)

- Q923b If the respondent does give a telephone number, record the number on the label on page 1 of the ARF, not on the questionnaire But remember to code '1' here too
- Q 923c Similarly, you need not ask this if you already have the respondent's postcode But again, if you ask for it and are given it, record it on the ARF label, not on the questionnaire
- Q924b Similarly, if a 'stable address' is given, write it on the ARF (at Q 11), not on the questionnaire
- Qs 925a Remember to code both parts of this question as appropriate, to let us know if and how the self-completion questionnaire is going to be returned And remember to code Q 9 on the ARF
- Qs 925c Code the time you finished the interview (using the 24 hour clock), how long the interview lasted (in minutes), your interviewer number, and the date

PLEASE REMEMBER TO ENTER THE RESPONDENT'S SERIAL NUMBER, THE SAMPLE POINT NUMBER AND YOUR INTERVIEWER NUMBER ON THE SELF-COMPLETION QUESTIONNAIRE BEFORE YOU GIVE IT TO THE RESPONDENT.

ALSO PUT A '1', '2' OR '3' IN THE 'Rec' BOX TO TELL US HOW YOU PLAN FOR THE SELF-COMPLETION QUESTIONNAIRE TO BE RETURNED

If you have any queries or problems, please telephone Lindsay Brook or Gillian Prior at SCPR (071 250 1866)

33

- .

٦

When you have finished
PLEASE MAKE SURE THAT THE ARF IS COMPLETELY FILLED IN
RETURN THE COMPLETED ARF TO THE BRENTWOOD FIELD OFFICE SEND THE ARF IN A SEPARATE ENVELOPE, NOT WITH THE QUESTIONNAIRE
CHECK THE MAIN QUESTIONNAIRE, AND THE SELF-COMPLETION QUESTIONNAIRE (IF YOU HAVE COLLECTED IT)
DOUBLE-CHECK THAT YOU HAVE FILLED IN ALL THE IDENTIFICATION NUMBERS ON BOTH THE QUESTIONNAIRES, THE SCALE BOOKLET, AND THE ARF
THEN RETURN BOTH QUESTIONNAIRES TO THE BRENTWOOD FIELD OFFICE AS SOON AS YOU CAN

12. The self-completion questionnaire

Respondents may fill in the self-completion questionnaire either

- Immediately after the interview, before you leave and while you are checking the first questionnaire Ideally, we would prefer it to be filled in then
- In the respondent's own time, after the interview In this case you will need either to call back to pick up the questionnaire, or to arrange for the respondent to post it back to Brentwood, in which case you must leave one of the A5 prepaid addressed envelopes

You should never give the self-completion questionnaire to the respondent to fill in before the interview

Before handing over the self-completion questionnaire, there are some important things to remember

1 You should write the respondent's Serial Number, the Sample Point Number and your Interviewer Number in the boxes provided, **before** you hand over the questionnaire We strongly advise you to enter your Interviewer Number and Sample Point Number on all questionnaires before your first day in the field.

Without the respondent's Serial Number, the self-completion questionnaire cannot be used - and we will not be able to pay you for a completed questionnaire!

19

Please also write a code number in the 'Rec' box on the front cover, as follows

- if you yourself are sending the self-completion questionnaire and the interview questionnaire back to the Office together Also ring code '1' at Q 9' on the ARF
- 2

3

1

- If you yourself are sending back the self-completion question naire separately (after the main questionnaire) Also ring code '2' at Q 9 on the ARF
- if you leave the questionnaire with the respondent for him or her to return direct
- to the Office Also ring code '3' at Q 9 on the ARF If you leave the self-completion questionnaire at an address after the interview, leave it
- 2 If you leave the self-completion questionnaire at an address after the interview, leave it only with the named respondent - the person you interviewed The self-completion questionnaire (like the interview) may be filled in only by the named respondent No substitute is acceptable
- 3 If the respondent cannot fill in the questionnaire by the end of the visit at which you carry out the interview, please arrange to call back for it - provided you are still interviewing in that area (you could use one of your appointment cards to remind the respondent of when you are calling for the questionnaire) This helps remind the respondent how important the self-completion questionnaire is If this is not possible, you should leave a pre-paid A5 envelope and ask the respondent to post the self-completion questionnaire back to the office. If you do this please remember to ring code '3' at Q 9 on the ARF (We will then know whether or not to send out reminders to respondents whose questionnaires have not arrived)
- 4 Never leave the respondent in any doubt as to how he or she should return the questionnaire. If you have arranged to call back for it, make sure that your respondent realises this and that you keep your appointment. If you cannot arrange to call back, make sure that the respondent knows it is to be posted back, and stress the need for (reasonable) speed
- 5 If you do wait for the self-completion questionnaire or call to collect it later, please try to spend a minute checking through to see that it has all been filled in Any gaps can then be tactfully pointed out to the respondent and he or she should be asked to fill them in, even if it means writing in 'don't know' where appropriate
- 6 On rare occasions, it might be clear that a willing respondent needs your help to complete the questionnaire, because of, say, poor eye-sight or illiteracy In such cases, treat the questionnaire as if it were an extension of the interview, and tick the boxes accordingly, with the respondent at your side

こうていらう

SOCIAL AND COMMUNITY PLANNING RESEARCH and THE UNIVERSITY OF OXFORD, NUFFIELD COLLEGE Head Office 35 Northampton Square, London, EC1V 0AX Telephone 071-250 1866

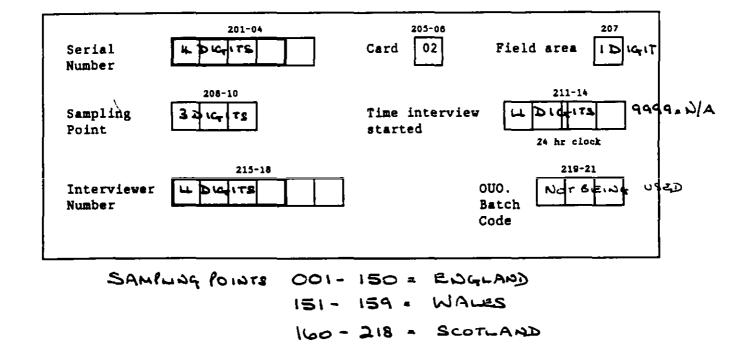
P 1151 (E and W) P.1185 (Scotland)

l,

April 1992

BRITISH GENERAL ELECTION SURVEY 1992

NEW SAMPLE



The following papers are all <u>daily morning</u> newspapers, and so should be coded 02a/b '15', and final listed with serial numbers.

Please <u>delete</u> any mentions of evening newspapers (eg. Liverpool Echo) or free sheets. Please TAB any other newspapers that come up as 'Others', as they need to be checked to make sure that they are daily morning newspapers.

Birmingham Post Daily Post Dundee Courier Eastern Daily Press Liverpool Post Newcastle Journal Western Daily Press Western Mail Western Morning News Yorkshire Post

ASK ALL				
Would you say you cared a good party won the recent general el	ection or			
that you didn't care very much $q = \omega/A$	which party won?			
7=0/A		good deal		
	Didn't care v	very much	2	
Do you regularly read one or mo	ore daily morning			
newspapers?	9=N/A	Yes		SK Ъ.
	·	No		O TO Q4.
IF YES (CODE 1) AT a. IF 223	./.			
Which <u>daily morning</u> newspaper d which do you read <u>next most</u> oft	Io you read <u>most</u>	often ⁹ A	nd	
ONE CODE IN EACH COLUMN BELOW				Next
			Most often 224-25	nost often 226-27
	(Scottish) Daily	y Express	01	01
	Da	aily Mail	02	02
NEU CODE	Daily Mirro	or/Record	03	03
14 on cons 224.225 +226.	227 Da	ally Star	04	04
1700 COLS 224.225 +226. = MORE THAN ONE MEN	LINONZD	The Sun	05	05
		Today	06	06
	Daily 1	Celegraph	07	07
	Financ:	al Times	08	08
	The	Guardian	09	09
	The Inc	iependent	10	10
	•	The Times	11	11
		Scotsman		12
	The Glasge			13
		i Journal	14	14
Other Scottish/Welsh/region paper (WRITE IN) <u>See se</u>	al or local <u>daily</u> Darava attuch	ed inst	ruchor	2
			15	15
Other (WRITE IN)			16	16
		None	-	00
			99. 0/6	A 99= N/A
			-	

2 IF 223/1 ASK ALL WHO READ ANY NEWSPAPER 3a. About how often do you read (NEWSPAPER READ MOST OFTEN)? 9=N/A CODE IN COLUMN a. IF ANY NEWSPAPER READ NEXT MOST OFTEN IF 226 224/01-17 . ъ. b. And about how often do you read Next ---- 9=N/A (NEWSPAPER READ NEXT MOST OFTEN)? Most most often often CODE IN COLUMN b. 228 220 NEN CODE ON COLS 228, 229 Every day 1 1 5 - MORE THAN ONE MENTIONED 2 4 or 5 days a week 2 3 2 or 3 days a week 3 4 4 1 day a week or less ASK ALL WHO READ ANY NEWSPAPER IF 223 (1 Which political party do you think (NEWSPAPER c. READ MOST OFTEN) favoured in this election, or did it not favour any one political party? ONE CODE ONLY IN COLUMN c. ALGEP IF ANY NEWSPAPER READ NEXT MOST OFTEN JF 226.224/01-17 d. d. And which political party do you think (NEWSPAPER с. Next READ NEXT MOST OFTEN) favoured in this election, most or did it not favour any one political party? Most ONE CODE ONLY IN COLUMN d. often often 9-N/A 230 231 0 0 Did not favour a political party NEW CODE ON COLS 230 + 2 Equoured the Conservative Party 1 1 S-MOLE THAN CAG NEW FLOOD Favoured the Labour Party 2 2 3 3 Favoured the Liberal Democrats 4 4 Favoured the SNP/Plaid Cymru 7 7 Favoured another party 8 Don't know - 8 ALL WHO READ ANY NEWSPAPER IF 223] e. Leading up to a general election, a lot of articles in the newspapers are about politics and the election campaign. How much attention do you generally pay to these articles ... READ OUT ... $q_= N/A$ quite a bit, 1 2 3 some, a little, 4 or, none? - 5 (Don't know) 8 ASK ALL 4. Which do you think would generally be better for Britain nowadays ... READ OUT ... $Q_{=N}|A$... to have a government formed by one political party on its own, 1 or, to have a government formed by two political parties together - in coalition? 2 (Don't know) 8

39

232

$$\frac{1}{11. \text{ VOTING/PARTY PREFERENCE}}$$
A.

III. VOTING/PARTY PREFERENCE

A.

INTERVIENCE: WRITE IN SERIAL NO.

INTERVIENCE: WRITE IN SERIAL NO.

WIT IS SODE

IF IT IS IT IS SODE

IF IT IS IT

ł

ı.

	4		1
7a.	ASK ALL Talking to people about the general election, we have found that a lot of people didn't		
	manage to vote. How about you - did you manage to vote in the general election?		
	9=NA Yes, voted	1 GO TO 0.8	241
	No	2 ASK b.]
		L	-1
	IF NO (CODE 2) AT a., IF 241/2		
ь.	Why was that? Any other reason?		242-5
	PROBE FULLY FOR REASONS WHY RESPONDENT DIDN'T VOTE. RECORD VERBATIM		
	SEE OPEN CODING INSTRUCTIONS		
ļ		r	-
		NOW GO TO 0.11	-
	ASK ALL WHO VOTED (CODE 1) AT Q.74. IF 241 /;		
8.	How long ago did you decide that you would definitely vote the way you did: was it READ OUT		
	$9=\lambda_1A$ a long time ago,	1	252
ļ	sometime last year,	2	
	sometime this year,	3	ł
	or, during the election campaign?	4	{
	(Don't know)	8	1 I
			ł
İ			Í
			ł
			{
			}
ļ			ļ
ł		41	I
-			

-

I I

5 ASK ALL WHO VOTED (CODE 1) AT Q7a. IF 2ul Which party did you vote for in the general election? 9a. DO NOT PROMPT. CODE ONE IN COLUMN a. BELOW. 99= NR IF 25-255/01-08 ASK ALL EXCEPT CODES 97 OR 98 AT a. Was there any time during the general election campaign ь. when you seriously thought you might vote for another party? 9=NIA Yes 1 253 No 2 If the voting paper had required you to give two с. votes, in order of preference, which party would you have put as your second choice? 99=N/A DO NOT PROMPT с. ٤. Voted 2nd Choice CODE ONE IN COLUMN c. for 256-57 254-55 08 : NATIONAL FRONT | BRITISH NATIONAL PARTY / 01 01 BRITISH NOVENENT Conservative 02 02 Labour 03 03 Liberal Democrat 04) ASK b. Scottish National Party 04 05 Plaid Cymru 05 06 06 Green Party Other (WRITE IN) a. LECODE IF POSSIBLE OR FINAL LIST WITHS NOT c._ ~ --07 --CO TO 97 Refused to disclose voting 0.10 00 None GO TO 98 98 Don't know 0.10

ASK ALL WHO VOTED (CODE 1 AT Q.7.) IF 2011 5 - NOTED AGAINST PARTY PARTIES OR CANDIDATE CARD A 6 . VOTED FOR CANDIDATE, RATHER THAN PARTY Which one of the reasons on this card T. TACTICAL VOTING IF GIVEN AS DEPLICIT ANSWE 10a. comes <u>closest</u> to the main reason you voted for the party you chose? 9=NA 258 I always vote that way 1 CO TO Q.11 I thought it was the best party I really preferred another party but it had no chance ASK b. of winning in this constituency Other (WRITE IN) RECODE OR FINAL LIST WITH S NO GO TO Q.11 8 None of these/Don't know IF CODE 3 AT .. IF 2.58/3 Which was the party you really preferred? ь. 259-60 ONE CODE ONLY 01 Conservative 414 . PP DO NOT PROMPT 02 Labour 08: NATIONAL FRONT BRITISH NATIONAL PARTY LIberal Democrat 03 BRITISH MOJEHANT 04 Scottish National Party 05 Plaid Cymru Green Party 06 Other (WRITE IN) RECODE OR FINAL LIST WITH SNO 07 97 Refused 98 Don't know ASK ALL 11. Some people say that we should change the voting system to allow smaller political parties to get a fairer share of MPs. Others say that we should keep the voting system as it is to produce effective government. Which view comes closer to your own ... READ OUT ... IF ASKED: THIS REFERS TO 'PROPORTIONAL ... that we should change the 261 1 **REPRESENTATION'** voting system, 9-NIA or, keep it as it is? 2 (Don't know) 8 43

7 CHECK COL204 INTERVIEWER: WRITE IN SERIAL NO. 12. IF IT IS EVEN 262 SKIP TO 0.14 IF IT IS ODD 2 ASK Q.B13a ODD SERIAL NUMBERS IF 262/2 Generally speaking, do you think of yourself as Conservative, B13a. Labour, Liberal Democrat, (IF SCOTLAND: Nationalist/IF WALES: Plaid Cymru), or what? 99. N/A CODE ONE ONLY IN COLUMN a. IF 263-264/00 or 98 IF NONE/DON'T KNOW (CODE 00 OR 98) AT a. Do you generally think of yourself as a little Ъ. closer to one of the parties than the others? ь. . 99= N/A 263-64 265-66 IF YES: Which party? 01 01 CODE ONE ONLY IN COLUMN b. Conservative 08: NATIONAL FRONT BRITISH NATIONAL PALTY/ 02 02 Labour BRITISH MOJEHENT 03 03 Liberal Democrat 09 - COMMUNIST PARTY GO TO 04) 04 ASK Scottish National Party 10 = SOCIALIST c. с. Plaid Cymru 05 05 11 = FLOATING VOTER 06 06 Green Party 94 - LEFUSED TO DISCLOSIE RECODE OR FINAL LAST WITH SNO 07 Other (WRITE IN) a. (07 b... _ CO TO 00 ASK 00 I None/No Q.14 ъ. 98 98 Don't know 2 65-266 01-10 IF ANY PARTY CODED AT a. OR b. IF/263-264/01-10) OR Would you call yourself very strong с. (NAME PARTY AT a. OR b.), fairly strong 267 or not very strong? Very strong 1 9=NIA Fairly strong 2 Not very strong 3 (Don't know) R Which of these two statements comes closest d. to you own view? ... READ OUT ... 9=N/A NEW CODES (PARTY AT a. OR b.) ... the main aim of the should be to win votes, even if it means compromising للعاما وتستع IT O 268 what it stands for, 5. IT derense (on THE _ (PARTY AT a. OR b.) ... or, the main aim of the _ should be to campaign for what it stands for, 6 NEITHER even it it means losing votes? Other answer (WRITE IN) TAB ALL OTHER ANSWERS 3 RECODELE POSSIE OTHER DISE FINAL LIST WITH S.NO 8 (Don't know)

ASK ALI CARD B Please choose a phrase from this card to say how 14. you feel about ... READ OUT ... Neither 9=N/A FOR EACH COWMN (Don't 20 know/ Strongly favour Strongly Can't 11 In nor favour favour against Against against say) 8 5 269 2 3 4 a. ... the Conservative Party? 1 5 8 270 2 3 4 ... the Labour Party? 1 ь. 3 5 8 271 ... the Liberal Democrats? 1 2 4 ٤. 8 272 2 3 d. ... the Green Party? 1 4 S ---------IF 208 210/160.218 SCOTLAND ... the Scottish National e. 5 8 273 Party? 1 2 3 4 IP 208-200/151-159 WALES 5 8 274 2 3 4 ... Plaid Cymru? f. 1 ASK ALL 15a. Generally speaking, do you think of the Liberal Democrats as being closer to the Conservative Party or closer to the Labour Party? 275 9-NIA Closer to Conservatives 1 Closer to Labour 2 No difference/neither 3 Don't know 8 Ъ. Now, considering everything the Conservative and Labour Parties stand for, would you say that ... READ OUT ... 9=NIA 276 ... there is a great difference between them, 1 some difference, 2 or, not much difference? 3 (Don't know) R Do you think there is more difference с. now between the Conservative and Labour Parties than there was at the 1987 election, less difference or about the same amount? 9=NIA 277 More now L 2 Same Less now 3 (Don't know) 8 45

9 PARTY/LEADERSHIP IMAGES III. ANY NUNTION OF "SOME MODERATE, SOME EXTERNE (03 ASK ALL On the whole, would you describe the OR "IN BERNELA" SHOULD BE RECENT?___ 16**z**. A& COD= 3 Conservative Party nowadays as SCOTLAND ... READ OUT ... ONLY 9=NA d. ٤. Ъ. ċ. And the Labour Party Conserь. Labour Lib.Dem nowadays, 15 1t ... 9 . NA vative SNP 307 308 309 310 READ OUT ... 1 1 1 1 ... extreme, And the Liberal Democrats, c. are they ... or, moderate? 2 2 2 2 9. NA READ OUT ... 3 3 3 (Neither or both) 3 SCOTLAND ONLY TE 208 210/160-218 d. (Don't know) 8 8 8 8 And the <u>Scottish National</u> <u>Party</u>, 18 1t... A/G =P READ OUT ... RECORD IN APPROPRIATE COLUMN ASK ALL 17a. And would you describe the SCOTLAND Conservative Party nowadays as ... READ OUT ... 9= NA ONLY Ъ. d. 8. с. Conserь. And the Labour Party Labour Lib.Dem. SNP nowadays, is it ... vative A NA 313 314 READ OUT ... 311 312 ... united, 1 1 1 1 And the Liberal Democrats, 2 are they ... READ OUT ... 2 2 or, divided? 2 9=NIA 3 3 3 (Neither or both) 3 d. SCOTLAND ONLY IF 205 210/160 215 And the Scottish National (Don't know) 8 8 8 8 <u>Party</u>, 15 1t ... 9=N/A READ OUT ... RECORD IN APPROPRIATE COLUMN ASK ALL ~ 18a. On the whole, would you describe the Conservative Party nowadays as SCOTLAND ONLY ... READ OUT ... 9- N/A d. ь. ٤. с. And the Labour Party Conser-Ъ. nowadays, is it ... vative Labour Lib.Dem. SNP A. NA 317 318 READ OUT ... 315 316 ... good for one 1 1 1 And the Liberal Democrats, class, 1 are they... 9=2)2 READ OUT ... or, good for all classes? 2 2 2 2 SCOTLAND ONLY IF 208 210/160 218 d. And the Scottish (Neither or both) 3 3 3 3 National Party, 1s it... READ OUT... (Don't know) 8 8 8 8 9=N/A 46 RECORD IN APPROPRIATE COLUMN

ASK ALL " And on the whole, would you describe the 19a. SCOTLAND Conservative Party nowadays as ONLY ... READ OUT ... 9-NA d. ь. ċ. 4. Conser-And the Labour Party ь. SNP Labour Lib.Dem. vative nowadays, 15 it ... 321 322 320 319 READ OUT ... q = N | A... capable of being a 1 1 1 1 strong government, And the Liberal c. Democrats, are 9=N/Ar, not capable of being . they... 2 2 2 a strong government? 2 READ OUT SCOTLAND ONLY IF 205 200/ (Neit 3 3 3 3 (Neither or both) d. And the Scottish 8 8 8 8 (Don't know) National Party, is it 92 NA READ OUT ... RECORD IN APPROPRIATE COLUMN ASK ALL And on the whole, would you describe the 20... SCOTLAND Conservative Party nowadays as ONLY ... READ OUT ... 9= ~1A đ. Ъ. с. 4. Conser-And the Labour Party ь. SNP nowadays, 1s 1t ... 9= N/A Labour Lib.Dem. vative 325 326 323 324 READ OUT ... 1 1 1 1 ... caring, And the Liberal Democrats, 2 2 2 2 are they ... or, uncaring? 9=NIA READ OUT ... 3 3 3 3 (Neither or both) d. SCOTLAND ONLY IF 205 210 160 218 8 8 8 8 (Don't know) And the Scottish National Party, 16 1t ... 14=D READ OUT RECORD IN APPROPRIATE COLUMN ASK Q.21 IN SCOTLAND ONLY IN ENGLAND AND WALES, GO TO Q.22 TF 208-210/160-218 And on the whole, would you describe 21. the SNP nowadays as ... READ OUT... ... left wing, 1 9=NA 2 or, right wing? (Neither or both) 3 (Don't know) 8 47

----- -----

ASK ALL
Now some similar questions, but this time
Nould you describe lahn Hainr
a... READ OUT....
$$Q_{a,b}|_{A}$$

And Neil Kinnock, would you
describe him as... READ OUT...
 $Q_{a,b}|_{A}$
And Neil Kinnock, would you
 $Q_{a,b}|_{A}$
And Neil Kinnock, would you
 $Q_{a,b}|_{A}$
 - ---- ---

11

48

- -

IV CAMPAIGN ISSUES AND IDEOLOGY ASK ALL CARD C 26. Since the last general election in June 1987, would you say that prices have increased or fallen? Please choose a phrase from the card. REPEAT FOR ITEMS b.-1 BELOW 9- NA FOR EACH COLUMN Increased Stayed (Don't Increased the Fallen Fallen a lot a little a lot know) a little same 8 340 4 5 1 2 3 ... (PRICES) 4. 5 8 341 2 3 4 What about unemployment? 1 ъ. 2 3 4 5 8 342 Taxes? 1 с. d. The standard of the 5 8 343 2 3 4 health service? 1 8 344 Crime? 1 2 3 4 5 e. 8 3 4 5 345 The quality of education? 2 f. 1 ______ Britain's safety from the 8. 3 4 5 8 346 threat of war? 1 2 5 8 347 3 4 Strikes? 1 2 h. Your own standard of 1. 8 5 348 2 3 4 living? 1 The general standard ٦. 8 3 5 349 2 4 of living? 1 ALL 27. Do you think Britain should continue to be a member of the European Community or should it withdraw? 8 DK A/ h = P 350 Continue 1 Withdraw 2 28. On the whole, do you think Britain's interests are better served by ... READ OUT ... $9_{a}N|A$... closer links with Western Europe, 1 351 or, closer links with America? 2 (Both equally) 3 (Neither) 4 (Don't know) 8

13 Q29-30 IF ANY COMMENTS WRITTEN IN BY INTERVIEWER-16 CARD D Do you think Britain's long-term policy should be ... READ OUT ... ONE CODE ONLY ... to leave the European Community, 1 352 to stay in the EC and try to reduce its powers, 2 9=NA to leave things as they are, 3 to stay in the EC and try to increase its powers, 4 or, to work for the formation of a single European government? 5 (Don't know) 8 CARD E And here are three statements about the future of the pound in the European Community. Which one comes closest to your view? ONE CODE ONLY 9=N/A Replace the pound by a single currency 153 1 Use both the pound and a new European 2 currency in Britain 3 Keep the pound as the only currency for Britain (Don't know) 8 CARD F 'lease say, from this card, how much you agree or lisagree with each of the following statements ... EAD OUT ... 7= N/A FOR EACH COLUMN Neither Agree agree nor Dis- Disagree (Don't strongly Agree disagree. agree strongly know If we stay in the European Community, Britain will lose control over decisions that affect Britain 2 1 3 4 5 8 54 The competition from other EC countries is making Britain more modern and 2 5 1 3 4 55 efficient 8 Lots of good British traditions will have to be given up if we stay in the EC 1 2 3 4 5 R 56

١.

1

CARD G 31. Please use this card to say whether you think the government should or should not do each of the following things, or doesn't it matter either way? ... READ OUT a. THEN b. BELOW AND CODE FOR EACH Defin-9=NA FOR EACH COLUMN Defin-Prob-Doesn't Probably itely should should (Don't itely. ably matter know) not should should either way not ... Pull British troops a. out of Northern Ireland 357 immediately? 1 2 3 4 5 8 ... Spend less on ь. 8 358 defence? 1 2 3 4 5 CARD H 32. Which of these statements comes closest to what you yourself feel should be done? If you don't have an opinion just say so. 9= V)A Britain should keep her own nuclear weapons, 350 independent of other countries 1 Britain should have nuclear weapons only as part of a Western defence system 2 Britain should have nothing to do with nuclear weapons 3 under any circumstances (No opinion/Don't know) 8 33a. Do you think the long-term policy for Northern Ireland should be for it ... READ OUT ... A [G = P ... to remain part of the United Kingdom, ASK b. 360 1 or, to reunify with the rest of Ireland? 2 ASK c. RECODE OR FINAL LIST WITH S NO Other (WRITE IN) * 3 GO TO Q.34 4. = Northern Ireland independent state 8 (Don't know) = Northern Ireland should be split into two රාන්දු 🍯 = Up to Irish to decide IF REMAIN PART OF THE UK (CODE 1 AT Q.334) TF 3001 ь. How important do you think it is that Northern Ireland should remain part of the UK? Is it ... READ OUT very important, 1 361 416-9 2 quite important, GO TO Q.34 3 not very important, 4 or, not at all important? (Don't know) 8 51

	. 15		1	
	TF 3602 IF REUNIFY WITH THE REST OF IRELAND (CODE 2 AT Q.334)			
33c.	Ireland should reunify with the rest of Ireland?			
	Is it READ OUT $9 = N A$ very important,	1	36	67
		2		16
	not very important,	- 3		
	or, not at all important?	4		
	(Don't know)	8		
		-		
	Λ			
34.	INTERVIEWER: WRITE IN SERIAL NO. CHECK COL 204			
34.	IF IT IS EVEN		Qs.A35-A39, 36	53
		- PACE	S 16 - 20	
	IF IT IS ODD		0 Qs.B40-B42	
		- PAGE	S 21 - 23	
	New code 3 - Serial			
		- A39 A		
	4 = SERIAL			
		u2 Anis.	1	
			(
			{	
			l	
			52	
			J & '	

I	ALSCALE QUESTIONS BLANK	Sá	= S.	EPARATE 1	NSTEUCTION	35 (LASS	5-A	39, Bu
	Except 15 380/2	<u>-</u> ۹	10					
	TF 363 1 OLS UNEMPLOY CHECK SCALE B	Yme	nt and	I Inflation		TAR A	Γи	
	EVEN SERIAL NUMBERS. SHOW FOOKLET	QC.		AND GIVE P	ENCIL	Disc	RE	PANCIE
A35.		_		SCALE BOOK		הייה דא ה	5	PAG
	Some people feel that getting people top priority. These people would	ople i pu	<u>e back</u> it the	<u>to work sh</u> mselves in 1	ould be th Box A. (P	<u>le governm</u> POINT)	<u>ent'</u>	<u>'s</u>
	Other people feel that <u>keeping prority</u> . These people would put	-10	es dow	m should be	the gover	nment's to	<u>0</u> 0	
	And other people have views somew	vhei	re <u>11-</u>				r	ł
	A-F) or along here (POINT RIGHT K		,	91. 8250	SED FOR	EACH S	TAT	ENENT(
а.	· •			chever				
	box comes closest to your own view unemployment and inflation. $99_{\pm}N/N$	~s 2 A		ODING: RING	ONE IN EA	CH COLUMN		SCOTLA
	Now where do you think the		a .	b .	с.	ď.		ONLY
\downarrow	Conservative and Labour parties stand:		Own Views		Labour	Liberal Democra		e. SNP
ь.	First the Conservative Party.	A	364-65 = 01	6 366-67 01	368-69 01	370-71 01 =	A	372 7. = 01
1	In the next row of boxes, please	В	= 02	02	02	02 =	В	= 02
	tick whichever box you think comes closest to the views	c	= 03	03	03	03 =	с	= 03
	of the <u>Conservative Party</u> ² 99= λ A	-	= 04	04	04	04 =	D	= 04
v c.	Now in the next row please	-	= 05	05	05	05 =	E	= 05
	tick whichever box you think	_	= 06	06	06	06 =	F	= 06
	comes closest to the views of the Labour Party? $99 = \sqrt{A}$	-	= 07	07	07	07 =	G	= 07
Y	,	-	= 08	08	08	08 =	-	
d.	And now, please tick whichever box you think			08	08	09 =		
	comes closest to the views		× 09		10	10 =	-	
	of the Liberal Democrats? 99: NA			10				1
e.	IN SCOTLAND ONLY IF 208-20/160- Now tick whichever box you 218	к 3	≝ <u> </u> 	11	11	11 =	K	= 11
	think comes closest to the						Lef	e
,	views of the <u>Scottish</u> National Party? 993NA Left of	•	= 12	12	12	12 =		A = 12
							Rig	zht
	ASK-ALL IF 363 locs Right of Excert if Basics	K	= 13	13	13	13 =	-	K ≠ 13
£.	Now please tell me the	-					Dor	
{	letters of the boxes Don't kn you ticked in each row,	OW	= 98	98	98	98 =	kno	89 = wo
	starting with the first row?							
	RING CODES IN GRID AS APPROPRIATE			<u></u>				
	INTERVIEWER: You may change any	cod	e alr	eady ringed	ıf, on re	flection,	a	
	respondent wants to change his o	r h	er mi	nd. Ensure	that fina	l entries	are	2
\downarrow	clear on grid and in scale bookle F is the middle box.	et.	11 . 	asked you mu	y confirm			<u> </u>
g.	When you were deciding about voting this issue to you? Was it REAN							
	O 111			ely importan	374 1. 1			
	•••			importan 1mportan	_			
		1	not ve	ery importan	· _			
	or,			all importan				53
				/Did not vot				00

	TF 363 1023 CHECK SCALE		20	verní ar	nent Servic Pace An End		ENTE	J		CD 04
	EVEN SERIAL NUMBERS. SHOW BOOKLET	PAC	E	A2	TA	6 ANY 7	الادالة ا	<u>Pan</u>	sςι	<u>در</u>
A36.	Please look at this page.				SCALE	BOOKET	ALISSIN	 ۵۰	<u>،</u>	AB
	Some people feel that government health and social services. These	sho se r)u be	ld pu	it <u>up taxes</u>	a lot and	spend	muc	:h_0	<u>nore on</u>
	Other people feel that government health and social services. These	: st	10	uld g	<u>ut taxes a</u>	lot and s	pend mu	ch	les	is on
	And other people have views some									
	or along here (POINT RIGHT K-F)				a	f - REFUS	r) <u> </u>	 0		SUL STATES
а. 	In the first row of boxes, please ever box comes closest to your own				:h-	f - 1(21 031			-	e -e)
	taxes and government spending. $99_3 \lambda A$		1	f. CC	DING: RING	ONE IN EA	CH COLU	MN		SCOTLAND
	Now where do you think the			a. Dwn	b. Conser-	с.	d. Liber			ONLY e.
	Conservative and Labour parties stand:		v	lews	vative	Labour	Democ	rat	:	SNP
V -	- First the Conservative Party.	۵		07-08 01	409-10 01	411-12 01	413-1 01			415-16 = 01
Ъ.	In the next row of boxes, please				• -	-				
	tick whichever box you think			02	02	02	02	=	B	≈ 02
	comes closest to the views	С	-	03	03	03	03	=	C	= 03
	of the Conservative Party 99-NA	D	=	04	04	04	04	=	D	= 04
v c.	Now in the next row please	E	=	05	05	05	05	=	E	≈ 05
1	tick whichever box you think	F		06	06	06	06	=	F	≈ 06
()	comes closest to the views of the <u>Labour Party</u> ? 99=1/A	c	_	07	07	07	07	Ξ	G	≈ 07
V	·	•		•	-	-			Ĩ	•
d.	And now, please tick	Н	Z	80	08	08	08	Ħ	н	= 08
	whichever box you think comes closest to the views $Q_{2,N}/A$	I	=	09	09	09	09	Ξ	I	≈ 09
	of the Liberal Democrats?	J	=	10	10	10	10	=	J	≈ 10
	IN SCOTLAND ONLY IF 208 210/160	K	=	11	11	11	11	=	ĸ	= 11
e.	Now tick whichever box you / -20	8							1	
	think comes closest to the views of the <u>Scottish</u>								Lef	·+
	National Party? 99-N/A Left of	Å	=	12	12	12	12			A = 12
									Rig	tht
	ASK ALL IF 363 Ice 3 Right of Receipt 10 380			13	13	13	13	=	of	K = 13
f.	Now please tell me the		•	00	98	98	98		Don	i't w = 98
	letters of the boxes Don't kn you ticked in each row,	WO	•	90	90	30	90	-	KIIÇ	W - 90
	starting with the first row?									
	RING CODES IN GRID AS APPROPRIATE									
			_				flootio			
	INTERVIEWER: You may change any respondent wants to change his o	r h	e ei	aire c min	d. Ensure	that fina	l entri	es	a are	
	clear on grid and in scale bookl	et.		If a	sked you ma	y confirm	that l	ett	er	
	F is the middle box.		-							
\forall	When you were deciding about votin	a	he	י שר	portant was	1				
8.	this issue to you? Was it REA					417				
	9=2 A ··									
Í	1= NIV				importan	-				
			nc)t ve	ry importan					
	07				ll importan					
	_				Did not vot					54
		-	-	- 1						VI

Tr 363/1 013 Nationalisa CHECK SCALE BOOK			CORLECT	ENTRY	
EVEN SERIAL NUMBERS. SHOW BOOKLET	PAGE A				-
Please look at this page.		The sc	ALE BOOK	LUET MISSI	74 !
Some people feel that government <u>companies</u> . These people would pu					
Other people feel that government <u>industries</u> . These people would p					
And other people have views somew $A-F$) or along here (POINT RIGHT K	here <u>1</u> -F)				
In the first row of boxes, please	tick w	hich- 94=	REFUSED	FOR EACH	STATEN
ever box comes closest to your own	Views				(a -
nationalisation and privatisation. $99_{\pm}N$	f.	CODING: RING	; ONE IN E.	ACH COLUMN	SCOT
Now where do you think the		. b.	c.	d.	ON
Conservative and Labour	Ow			Liberal	e
parties stand:	V10 418-		Labour 422-23	Democrat 424-25	SN 426
First the Conservative Party.	A = 0	1 01	01	01 =	A = 0
In the next row of boxes, please	B = 0	2 02	02	02 =	$\mathbf{B} = 0$
tick whichever box you think comes closest to the views	C = 0	3 03	03	03 =	c = 0
of the <u>Conservative Party</u> ?	D = 0		04	- •	$\mathbf{D} = 0$
99=21A			-	-	
Now in the next row please tick whichever box you think	$\mathbf{E} = 0$		05	05 =	
comes closest to the views	$\mathbf{F} = 0$	6 06	06	06 =	$\mathbf{F} = 0$
of the <u>Labour Party</u> ? $99 = \lambda A$	G = 0	7 07	07	07 =	G = 0
And now, please tick	H = 0	8 08	08	08 =	H = 0
whichever box you think	I = 0	9 09	09	09 =	I = 0
comes closest to the views of the <u>Liberal Democrats</u> ? 99: JA	J = 1	0 10	10	10 =	J = 1
IN SCOTLAND ONLY TE 205 210/160 218			11	11 =	-
Now tick whichever box you		+			
think comes closest to the				_	
views of the <u>Scottish</u> <u>Vational Party</u> ? 99:0 A Left of	A = 1	2 12	12		eft of A =
ALTONAL PARLY, 143 OF LETE OF	A - 1	2 12	12		
NON MEL TE 363 loes Right of		3 13	13	13 = c	light of K =
	- 9	5 15			on't
Now please tell me the Letters of the boxes Don't know	ow = 98	8 98	98		
you ticked in each row,	•		• -		
starting with the first row?					
LING CODES IN GRID AS APPROPRIATE					
INTERVIEWER: You may change any o	ode e	leady runged	if on re	flection	L
respondent wants to change his on					
clear on grid and in scale bookle	et. Ii	f asked you m	ay confirm	that lette	r
F is the middle box.	·		<u></u>		
Then you were deciding about voting	3, how	important wa	5		
.his issue to you? Was it REAL	OUT .	• • •	428		
9=NA	extre	emely importan	nt, 1		
		importai	-		
	not	very importai			
		• •			5
or,	not at	: all importai	16 · · · ·		

EVEN SERIAL NUMBERS. SHOW BOOM	KLET PAG	GE A4			DISCREPAN	
Please look at this page.		IF	 ۲ ScAu	BOOK	T MISSING	TA
Some people feel that governme people's incomes more equal.	ment sho The se	ould <u>mai</u> people	<u>ke much gro</u> would put	eater_effo themselve	erts to make s in Box A.	(POIN
Other people feel that govern equal people's incomes are.	nment sl	hould be	e <u>much les</u>	concerne	d about how	
And other people have views s or along here (POINT RIGHT K-	somewhei		etween, alo	ong here (POINT LEFT A	-F)
		-1	97. RE	FJSZD FO	R EACH STAT	ENZ
In the first row of boxes, ple ever box comes closest to your						(a -
redistributing income. $9q=\lambda A$			DING: RING	ONE IN EA	CH COLUMN	SCOT
Now where do you think the		4.	ь.	с.	d.	ON
Conservative and Labour		Own	Conser-		Liberal	9
parties stand:		V18W\$ 429-30	Vative 431-32	Labour 433-34	Democrat 435-36	SN 437
First the Conservative Party.	A	= 01	01	01	01 = A	
In the next row of boxes, plea	ase "	= 02	02	02	02 = B	= 0
tick whichever box you think	_	•-	-			-
comes closest to the views	C	= 03	03	03	03 = C	
of the <u>Conservative Party</u> ? イタェンム	D	= 04	04	04	04 = D	= 0
Now in the next row please	•	= 05	05	05	05 = E	= 0
tick whichever box you think	P	= 06	06	06	06 = F	= 0
comes closest to the views	-	= 07	07	07	07 = G	}
of the <u>Labour Party</u> ? $99 = \lambda/2$	-1	•	-			
And now, please tick	Н	= 08	08	08	08 = H	= 0
whichever box you think comes closest to the views	I	= 09	09	09	09 = I	= 0
of the Luberal Democrats?	J	= 10	10	10	10 = J	=]
			11	11	11 = K	= 1
IN SCOTLAND ONLY IF 208 20/ Now tick whichever box you	160-218	- II 	· ·	• • 		1
think comes closest to the	_					
views of the Scottish 99=~				••	Le.	
National Party? Lei	ft of A	= 12	12	12	12 = of	A =
						ght
ANK ALL IF 363 1063 Righ	ht of K		13	13	13 = of	
Now please tell me the	•			~~	-	n't_
	't know	= 98	98	98	98 = kn	ow =
you ticked in each row, starting with the first row?						
RING CODES IN GRID AS APPROPRI	IATE					
			4		£1	
INTERVIEWER: You may change respondent wants to change f						e
clear on grid and in scale b						
F is the middle box.			• •	-		
		.				
When you were deciding about v this issue to you? Was it			portant was			
LIIS ISSUE LU YUU, MAB IL				439		
9=N/A		extremel	y importan			
11			importan	· _		
			y importan			
	or, no	ot at al	l importan	it? 4		
		_	oid not vot	e) 8		

•

•

oa 3 Excelf if Sto/o-9 Community TF 36311 PAGE AS FOR CORRECT CHECK SCALE BOOKLET ENTRY EVEN SERIAL NUMBERS. SHOW BOOKLET PAGE AS DISCREPANCIES TAB A39. ANY IF SCALE BOOKLET MUSSING TAB Please look at this page. Some people feel that Britain should <u>do all it can to unite fully with the</u> European Community. These people would put themselves in BOX A. (POINT) Other people feel that Britain should do all it can to protect its independence from the European Community. These people would put themselves in BOX K. (POINT) Other people have views somewhere in between, along here (POINT LEFT A-F) or along here (POINT RIGHT K-F). 94. REFUSED FOR EACH STATEMENT In the first row of boxes, please tick whichа. (- 2) ever box comes closest to your own views about the European Community. 99-N/A f. CODING: RING ONE IN EACH COLUMN SCOTLA d. ONLY Now where do you think the . ь. c. Conservative and Labour Liberal e. Own Conser~ SNP Democrat vative Labour parties stand: views 444-45 446-47 448-4 440-41 442-43 01 01 = 01 $\mathbf{A} = 01$ 01 = A First the Conservative Party. ь. In the next row of boxes, please 02 = В = 02 B = 0202 02 tick whichever box you think = 0303 = С comes closest to the views C = 0303 03 of the Conservative Party? 99= NA 04 D = 04 D = 0404 04 = 05 E = 05 05 05 E = 05Now in the next row please с. tick whichever box you think = 06 06 = F F = 06 06 06 comes closest to the views 99=NA of the <u>Labour Party</u>? G = 0707 07 07 = G = 07 = 08 08 80 = H H = 0808 And now, please tick whichever box you think = 0909 09 Ι 09 = I = 09comes closest to the views 10 10 10 Ξ J = 10 of the Liberal Democrats? 99=NA J = 10IN SCOTLAND ONLY IF 208 210/160. **K** = 11 11 11 11 = K = 11 218 Now tick whichever box you е. think comes closest to the views of the Scottish Laft National Party? 99=N/A Laft of A = 12 = of A = 1212 12 12 Right ≠ of K = 13 ASK-ALL IF 363 1 OC 3 Right of K = 1313 13 13 KLAT (F 380/0-9 Now please tell me the Don't f. 98 98 **= know =** 98 Don't know = 98 98 letters of the boxes you ticked in each row, starting with the first row? RING CODES IN GRID AS APPROPRIATE INTERVIEWER: You may change any code already ringed if, on reflection, a respondent wants to change his or her mind. Ensure that final entries are clear on grid and in scale booklet. If asked you may confirm that letter F is the middle box. When you were deciding about voting, how important was g٠ this issue to you? Was it ... READ OUT ... 450 9=NA ... extremely important, 1 2 important, NOW SKIP TO 3 not very important, Q.43 ON PAGE 24 4 or, not at all important? 5 8 (Don't know/Did not vote)

?0-

CHECK SCALE GOOKLET /AC				SCALES	ect ent	ey - Ta	.5 A	2	Y DI	.sci	t£
SHOW BOOKLET PAGE B1 AND GIVE PENCI				IF SCAL				_			
Please look at this page.					F				•		
Some people believe that we should Suppose these people are at one en	is ndi	o o	end m f the	uch less m scale at	oney on d point A.	efence	•				
Others feel that defence spending Suppose these people are at the ot						•					
And of course, some other people h at points B, C, D, E, or F.	av	/e									_
			9	7. REFUSA	D FOR C	ACTI S	7A7	ے ا	ene	ఎ7	0
Where would you place yourself on t scale, or haven't you thought much	hı: hı	l S	u t								
this? $99_{2} N A$	au			DING: RING	ONE IN E	ACH CO	LUMA	1	Ī	SCO	
Where would you place the Con-			4 .	b. Concern	с.	d Liber					e
servative Party on this scale? $99 = N A$			Own 1ews	Conser- vative	Labour	Demo	crat	-			SI
			451-52 01	453-54 01	455-56 01		7-58 1 =		A	Ξ	45 ⁰
Labour Party on this scale?			02	02	02	0:		:	_	=	
44 = N A	-		02	03	03	0:		= 1		=	0
Liberal Democrate on this	-								-	_	04
scale? 99= NA	_		04	04	04	04					-
IN SCOTLAND ONLY 16 208 20/160-218	3		05	05	05	0		= `		=	0:
Santtach National Party	-		06	06	06	06				=	06
on this scale?	G	-	07	07	07	0	/ =	= I	G 	=	07
-									Left		
ASK-ALL IF 363 2024 Left of				08	08	08	3 =	=	of A	. =	08
Now please tell me the the the start of all of the boxes					••		-		Righ		~
you ticked in each row,	G	=	09	09	09	05) =		of G		05
starting with the first row? Don't kno RING CODES IN GRID	W	-	98	98	98	98	3 =		Don' know		98
AS APPROPRIATE											

•

TF 363/2 OR + Excert 1 Bao/0-9)DD SERIAL NUMBERS. SHOW BOOKLET PAGE B2 **B4**: Please look at this page. CHECK SCALE LOOKER PAGE 62 FOR CORRECT ENTRY- TAB ANY DISCREPAN Some people feel the government should see to it that IF SCALE BOOKNER MISSINGevery person has a job and a good standard of living. Suppose these people are at one end of the scale at point A.)thers think the government should just let each person get ahead in their own. Suppose these people are at the other end, at point G. Ind of course, some other people have views somewhere in-between, it points B, C, D, E, or F. 97- REFUSED FOR EACH STATEMENT & - 9 there would you place yourself on this cale, or haven't you thought much about SCOTLAN :his? 99=216 f. CODING: RING ONE IN EACH COLUMN ONLY b d. **e** . There would you place the Con-۸. ь. c. Liberal **→ v →** ervative Party on this scale? Own Conser-SNP 99= NA Labour Democrat vlews vative 461-62 463-64 465-66 467-68 469-70 A = 01 01 01 01 = A Ŧ 01 There would you place the abour Party on this scale? 02 $\mathbf{B} = \mathbf{02}$ 02 02 = B02 = 99= JIA C = 0303 03 03 = C03 here would you place the ÷ here would , כבי iberal Democrats on this קק=גאא D = 0404 04 04 = D 04 cale? N SCOTLAND ONLY IF 205 210/160 218 = 05 05 05 05 05 = E= here would you place the F = 0606 06 06 = F = 06 e cottish National Party 99-N/A G = 0707 07 07 = G 07 n this scale? Left ow please tell me the the Stole -9 RER ALL IF 363 2064 08 = of A = 0880 08 f Right etters of the boxes 09 = of G = 09Right of G = 0909 09 ou ticked in each row, Don't tarting with the first 98 98 98 = know = 98 **nw**? Don't know = 98 ING CODES IN GRID S APPROPRIATE INTERVIEWER: You may change any code already ringed if, on reflection, a respondent wants to change his or her mind. Ensure that final entries are clear on grid and in scale booklet. If asked you may confirm that letter D is the middle box.

	IF 363/2064 Except 18 350/	<u>me</u> i	<u>n'</u> s	<u>_ r1</u>	<u>ghts</u>						
	ODD SERIAL NUMBERS. SHOW BOOKLET PA	-									
B42	Please look at this page. <u>CHECK SCALE BOOKLET P</u> Recently there has been discussion Some people feel that women should men in running business, industry a Suppose these people are at one end	al hi anc	bou ave d g	it wo an jover	omen's right equal role rnment.	s. with IP		ß	001	زرة	
	Others feel that a woman's place is Suppose these people are at the oth	s : hei	ın r e	the nd,	home. at point G.						
	And of course some other people hav in between, at points B, C, D, E or				somewhere ‡-REFUSæD	For Eac	A STATE	ومد	ent	6	e)
a ——>	Where would you place yourself on t scale, or haven't you thought much this? 9ຊະພູໄA	thi at	bou	t	DDING: RING						OTLANI ONLY
α (Where would you place the Con- servative Party on this scale? 99=2 A		0	A. Wii ews	b. Conser- vative	c. Labour	d. Libera Democr	-			e.
V			47	1-72 01	473-74 01	475-76 01	477-71 01	-		=	479-80 01
u	Labour Party on this scale?	•	=	-	02	02	02		B	=	02
v d	Where would you place the	C	=	03	03	03	03	¥	С	=	03
	Liberal Democrats on this scale? $99 = \lambda/\Lambda$	D	=	04	04	04	04	=	D	=	04
		E	= (05	05	05	05	=	E	=	05
e.	Where would you place the		=	06	06	06	06	-	F	Ŧ	06
	Scottish National Party on this scale? $99 \pm 2/3$	G	=	07	07	07	07	=	G	Ŧ	07
f	Now please tell me the Except of	A ••/1	-	 08 9	08	08	08	=	Lef of A	A =	08
	<u>letters</u> of the boxes you ticked in each row, Right of				09	09	09	=	Rigi of (; =	09
	starting with the first row? Don't kno RING CODES IN GRID AS APPROPRIATE	.	= (98	98	98	<u>,</u> 98	=	Don knov		98

INTERVIEWER: You may change any code already ringed if, on reflection, a respondent wants to change his or her mind. Ensure that final entries are clear on grid and in scale booklet. If asked you may confirm that letter D is the middle box.

ASK ALL						
CARD I						
Using this card, please of these statements, or					h each	
READ OUT a-c AND CODE FOR	R EACH					
9= NA FOR EACH COLUM	A Strongly agree	Agree	Not sure either way 1	Disagree	Strongly disagree	
When someone is unemployed, it's usually his or her own fault?	1	2	3	4	5	8
The government should spend more money to create jobs?	1	2	3	4	5	8
Too many people these days like to rely on government handouts?	1	2	3	4	5	8
CARD J Please use this card to s						
Please use this card to s should not do the follows	ing thing					
Please use this card to s should not do the follows READ OUT are AND CODE FOR	ang thing: LEACH And Defin- itely	s, or doe Prob- ably	sn't it mat Doesn't matter	ter eithe Probably should	Defin- y itely should	-
Please use this card to s should not do the follows READ OUT are AND CODE FOR 9= N/A FOR EACH COLUM	ing thing: LEACH AdDefin-	s, or doe Prob- ably	sn't it mat Doesn't	ter eithe Probably should	Defin- v itely	(Don't know) 8
Please use this card to s should not do the follows READ OUT are AND CODE FOR 9= N/A FOR EACH COLUM Get rid of private education in Britain? Spend more money to	L EACH Defin- itely should	s, or doe Prob- ably should	sn't it mat Doesn't matter either way	ter eithe Probably should	Defin- vitely should not	know)
Please use this card to s should not do the follows READ OUT are AND CODE FOR 9= N/A FOR EACH COLLA Get rid of private education in Britain? Spend more money to get rid of poverty?	Ing thing: EACH A Defin- itely should 1	s, or doe Prob- ably should 2	sn't it mat Doesn't matter either way 3	ter eithe Probably should	Defin- vitely should not 5	know) 8
	EACH Control Control	s, or doe Prob- ably should 2 2	sn't it mat Doesn't matter either way 3 3	Probably should not 4 4	Defin- y itely should not 5 5	know) 8 8

ALL 25 Just to make sure about your views, 45a. are you generally in favour of ... READ OUT more <u>nationalisation</u> of companies by government, 515 1 ASK b. 9=NIA 2 more privatisation of companies by government, or, should things be left as they are now? 3 Other (WRITE IN) RECODE OR FINAL LIST WITH SNO GO TO Q46 45 8 (Don't know) TE SIS 1 OR 2 IF MORE NATIONALISATION OR PRIVATISATION (CODES 1 OR 2 AT a) A lot more nationalisation/privatisation or b. 516 a <u>little</u> more? A lot more 1 A-NA A little more 2 Don't know 8 ASK ALL CARD J AGAIN 46. Using this card, do you think the government should or should not do the following, or doesn't it matter either way? READ OUT AND CODE a-b Defin-9= N/A FOR EACH COLUMN Prob-Doesn't **Probably** itely. Definshould (Don't itely. ably matter should either way not not know) should should ... Introduce stricter а. laws to regulate the activities of trade 5 8 517 1 2 3 4 unions? ... Give workers more say in running the places where they 1 2 3 4 5 8 518 work? 62

۰.

26 CARD K 47. And using this card, please say whether you agree or disagree with each of these statements, or say if you are not sure either way. ... READ OUT a-f AND CODE FOR EACH 9= NA FOR EACH GTATEMENT Strongly Not sure (Don't D15either Strongly know) agree agree Agree disagree WAY ... Income and wealth should 8. be redistributed towards 519 2 3 4 5 8 ordinary working people? 1 ь. ... The government should give more aid to poor countries in Africa and 8 520 2 3 4 5 Asia? 1 _____ ... If you want to cut c. 521 5 8 1 2 3 4 crime, cut unemployment? \checkmark d. ... Britain should bring 2 3 5 8 522 back the death penalty? 1 \downarrow _____ ... People who break the ε. law should be given 3 5 8 523 stiffer sentences? 1 2 4 f. ... The middle classes and the working classes will always be on opposite 524 4 5 8 1 2 3 sides in politics? 48. Do you think that local councils ought to be controlled by central government more, less 525 or about the same amount as now? More 1 9 = N | ALess 2 About the same 3 (Don't know) 8 CARD L 49a. Now thinking about the poll tax, or Community Charge. Which of these statements comes closest to your view? TABIF ANY ANSWERS WRITTEN IN The poll tax was: 526 a good idea and should never have been abandoned 1 ALG=P 2 a good idea but was too unpopular to keep a bad idea and should never have been introduced 3 (Don't know) 8 NRW CODE H = OTHER ANSWER (FINAL MAT WITH & NO) When you were deciding about which party to vote for in the election, how important to you was the government's handling of the poll tax? Was it ... READ OUT ... 9= NIA ... extremely important, 527 1 quite important, 2 NEW CODE 7= DIDN'T NOTE not very important, 3 or, not at all important? 4 63 (Don't know) 8

CARD M 50. And now I want to ask about some changes that have been happening in Britain over the years. For each one I read out, please use this card to say whether you think it has gone too far or not gone far enough. READ OUT a-1 AND CODE FOR EACH 9. NIA FOR EACH STATE YEAGONE Çone Not gone Not gone much too far nearly far (Don't too About far right enough enough know) far First the welfare benefits a. that are available to 8 528 2 3 5 people today? 1 4 \checkmark How about attempts to b. give equal opportunities 5 8 529 1 2 3 4 to women in Britain? \checkmark The right to show nudity с. and sex in films and 1 2 3 4 5 8 530 magazines? \mathbf{V} d. The building of nuclear 8 3 5 531 1 2 4 power stations? Attempts to give equal е. opportunities to black people and Asians in 5 8 532 1 2 3 4 Britain? Allowing the sale of council houses to 1 2 3 4 5 8 533 tenants? _____ The availability of g٠ abortion on the National 8 Health Service? 5 534 1 2 3 4 Attempts to give equal h. opportunities to homosexuals - that is, 1 2 3 5 8 535 4 gays and lesbians? Privatisation of 1. 1 2 3 4 5 8 536 industries? Thinking now of trade unions and big business 51. in this country: First do you think that trade unions 8. ... READ OUT ... $9 = \sqrt{|A|}$... have too much power, 537 1 or not? 2 (Don't know) 8 Do you think that big business in this ь. country ... READ OUT ... 538 ... has too much power, 1 9=212 2 or not? (Don't know) 8

. .

```
28
        ALLY
     Looking back over the last year or so, would
52.
      you say that Britain's economy has ...
      ... READ OUT ...
                                                                                        539
                                             ... got stronger,
                                                                  1
                      9= NA
                                                                  2
                                                    got weaker,
                                    or, stayed about the same?
                                                                  3
                                                  (Don't know)
                                                                   8
      And looking back over the last ten years,
  ь.
      would you say that Britain's economy has
      ... READ OUT ...
                                                                                        540
                                             ... got stronger,
                                                                  1
                        9. NA
                                                    got weaker,
                                                                   3
                                    or, stayed about the same?
                                                                  2
                                                                  8
                                                  (Don't know)
     Looking back over the last year or so,
  с.
      would you say your household's
                                                                                        541
      income has ... READ OUT ... fallen behind prices,
                                                                  1
                    9=NIA
                                          kept up with prices,
                                                                  2
                                                                  3
                              or, gone up by more than prices?
                                                                  8
                                                  (Don't know)
     Compared with British families in general over
53a.
      the last 10 years, would you say your household's
      income has risen more than average, stayed about
      average or fallen more than average? IF RISEN
     MORE/FALLEN MORE: Has it risen/fallen much more than average or a little more?
                                                                                        542
                                  Risen much more than average
                                                                  1
                9= NA
                                                                  2
                              Risen a little more than average
                                                                  3
                                                                      ASK b.
                                          Stayed about average
                             Fallen a little more than average
                                                                  4
                                                                   5
                                 Fallen much more than average
                                                                  8
                                                  (Don't know)
                                                                      GO TO Q.54
      If Suzli-5
     Do you think this is ...
 ь.
     ... READ OUT ...
                       ... the result of government policies,
                                                                  1 NEW LODE
                                                                                        543
               9-NIA
                                                                  2 3 - BOTH
                                    or, for some other reason?
                                                  (Don't know)
                                                                  8
            TAB IF ANY ANSWERS WRITTEN IN AT 53C/6
```

54...
Compared with other parts of Britann over the last 10
Force,
$$\eta/n$$
 SCOTLAND: Scotland/in WALES: Hales) has
been gatting more prosperous than average in the set of
 $\eta = \lambda/A$ A lattle nore prosperous than average in the set of
 $\eta = \lambda/A$ A lattle more prosperous than average in the set of
 $\eta = \lambda/A$ A lattle more prosperous than average in the set of $\frac{1}{2}$ and λ is the set of prosperous than average in the set of $\frac{1}{2}$ and λ is the set of prosperous than average in the set of $\frac{1}{2}$ and λ is the set of prosperous than average in the set of $\frac{1}{2}$ and λ is the set of prosperous than average in the set of $\frac{1}{2}$ and λ is the set of prosperous than average in the set of λ and λ is the set of prosperous than average in the set of λ and λ is the set of prosperous than average in the set of λ and λ is the set of λ and λ

• ,

ч

,

ī

•••

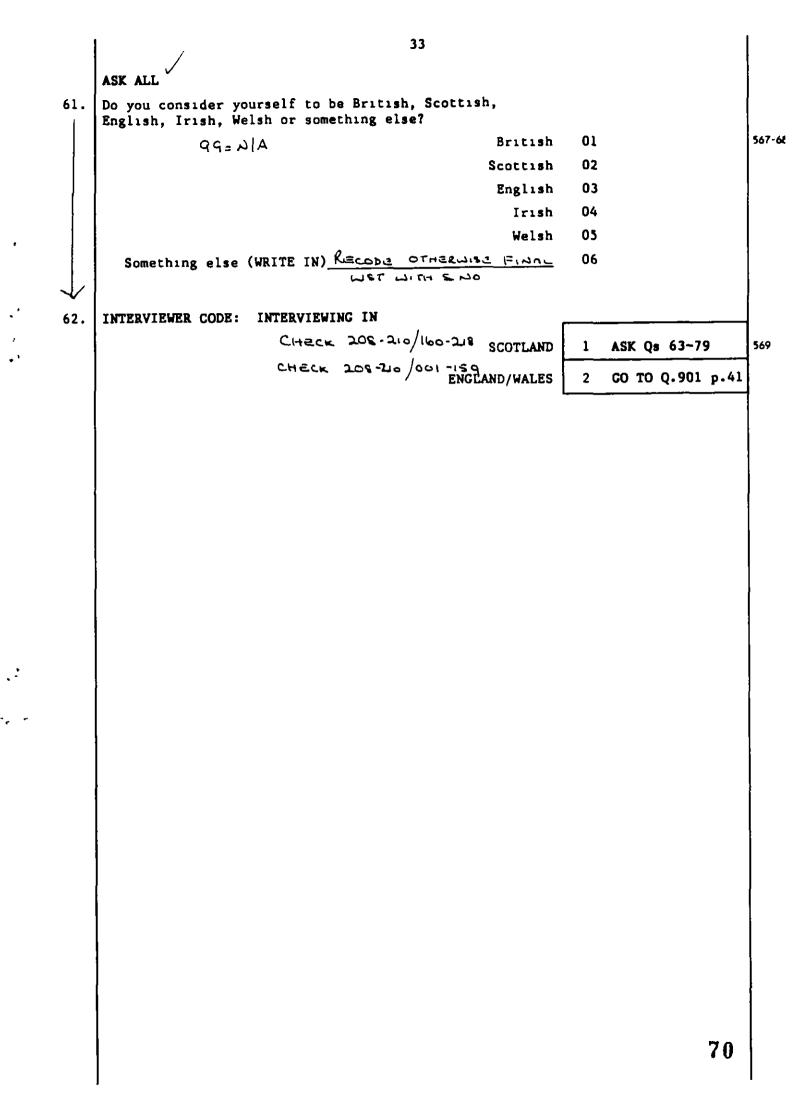
• ,

```
ASK ALL
     On the whole, do you think there is bound to
56a.
     be some conflict between different social
     classes, or do you think they can get along
     together without any conflict?
                                                                                     548
                                                                    ASK b.
                                         Bound to be conflict
                                                                1
                              A KA =P
                                                Can get along
                                                                2
                                                                    GO TO Q.57
                                                                8
                                                   Don't know
     IF BOUND TO BE CONFLICT (CODE 1 AT a.) IF Such
 b. A lot of conflict or just a little?
                                                                                     549
                                           A lot of conflict
                                                                1
                                  9=NIA
                                                                2
                                                Just a little
                                                 (Don't know)
                                                                8
                                    IF 208-210/160-218
     ASK Q.57 IN SCOTLAND ONLY
     IN ENGLAND AND WALES, GO TO Q.58
     INTERVIEWER - CHECK RESPONDENT'S CLASS FROM Qs 55a,b
57.
     Would you say you had more in common with
           (SAME CLASS) English people or __
     (OPPOSITE CLASS) Scottish people?
                                                                                     550
                                                                1
                                           Same class English
                          9=NA
                                      Opposite class Scottish
                                                                2
                                                                3
                                              (No preference)
                                  (Depends on the individual)
                                                                4
                                                 (Don't know)
                                                                8
        TAB IF ANY ANSWERS WRITTEN IN
```

31			
ASK ALL			
Here is a quick quiz. For each thing I say, tell m If you don't know, just say so and we will skip to			
9=NA FOR EACH COLUMN	True	False	(Don't know)
The leader of the Labour Party is Neil Kinnock	1	2	8
The number of members of parliament is about 100	1	2	8
The longest time allowed between general elections is four years	1	2	8
Britain's electoral system is based on proportional representation	1	2	88
MPs from different parties are on parliamentary committees	1	2	8
No-one is allowed to be on the electoral register in two different places	1	2	8
Britain has separate elections for the European parliament and the British parliament	1	22	88
Women are not allowed to sit in the house of Lords	1	2	8
British prime ministers are appointed by the Queen	1	2	8
No-one may stand for parliament unless they pay a deposit	1	2	8
Ministers of State are senior to Secretaries of State in the government	1	2	8
CARD N			
Please use this card to say how much you agree or disagree that READ OUT			
Britain should introduce proportional represent so that the number of <u>MPs</u> each party gets matches m closely the number of <u>votes</u> each party gets.		,	
9 = N A Agree str	ongly	1	
·	Agree	2	
Neither agree nor dis	_	3	
	agree	4	
Disagree str (Don't		5 8	
TAB IF ANY ANSWERS WRITTEN IN	KIIOM)	0	

, 4

32 ASK a. IN SCOTLAND AND ENGLAND ONLY IN WALES. GO TO b. CARD 0 IF (208-210/001 - 150) OR (208-210/160-218) 60a. An issue in Scotland is the question of an NEW Cope elected Assembly - a special parliament for COL ITS UP TO THE SOTS TO DELIDE Scotland dealing with Scottish affairs. Which of these statements comes closest to your view ... READ OUT ... ALC - PP ... Scotland should become independent, separate from 01 563-6 the UK and the European Community, Scotland should become independent, separate from 02 the UK but part of the European Community, Scotland should remain part of the UK but with its GO TO Q.61 own elected Assembly that has some taxation and 03 spending powers, or, there should be no change from the present system? 04 Other (WRITE IN) FINAL LAST WITH S NO 05 98 (Don't know) ASK IN WALES ONLY IF 208210 151-159 CARD P An issue in Wales is the question of an ь. elected Assembly - a special parliament for Wales dealing with Welsh affairs. Which of these statements comes 99=N)A closest to your view ... READ OUT Wales should become independent, separate from 565-01 the UK and the European Community, Wales should become independent, separate from D2 the UK but part of the European Community, Wales should remain part of the UK but with its own elected Assembly that has some taxation and 03 spending powers, or, there should be no change from the present system? 04 Other (WRITE IN) FINAL LIST WITH S NO 05 (Don't know) 98



34 SCOTTISH SECTION cd 06 ASK QS.63-79 IN SCOTLAND ONLY IF 569/1 AND 567-568/02 IF 'SCOTTISH' (CODE 02) AT Q.61; OTHERS GO TO Q.64 CARD SA 63. Looking at this card, what is it, do you think, that makes you feel you are Scottish? CODE ALL THAT APPLY I was born in Scotland 01 607-18 99=NIA (Cous 607 608) I live in Scotland 02 NEW CODES I just love Scotland 03 OT - SCOTTISH COUNTRY SIDE The Scottish culture 04 OR = NOTHING / NONE OF THESE 09= (ARENTS FAMILY ARE SCOTTISM I dislike the English 05 Something else (WRITE IN) TAB ALL OTHER ANSWERS 06 (Don't know) 98 ASK ALL IN SCOTLAND IF 569/1 CARD SB 64. We are interested in how people living in Scotland see themselves. Which of the statements on this card best describes how you see yourself? CODE ONE ONLY ' Scottish not British 1 619 9 = N/AMore Scottish than British 2 Equally Scottish and British 3 More British than Scottish 4 British not Scottish 5 (None of these) Û 71

	35			
CARD SC IF 5691				
Which of these statements, do you to closest to the view of the Conserva CODE ONE IN COLUMN a. $99=\lambda A $				
Which statement, do you think, come the view of the Labour Party? CODE ONE IN COLUMN b. $9A = N/A$	s closest to			
Which statement, do you think, come the view of the Liberal Democrats? CODE ONE IN COLUMN c. $99 = \sqrt{3}$	s closest to			
And which statement, do you think, to the view of the Scottish Nationa CODE ONE IN COLUMN d. $9G_{\pm} \ \ \ \ \ \ \ \ \ \ \ \ \ \ \ \ \ \ \$		L		d.
	e. Conservative	b. Labour	с. Lib.Dem.	SNP
Scotland should become independent, separate from the UK and the	620-21 01	622-23 01	624-25	626-27
European Community Scotland should become independent, separate from the UK but part of	02	02	01 02	01
the European Community Scotland should remain part of the UK but with its own elected Assembly that has some taxation	U2	02	UZ	ŲΖ
and spending powers	03	03	03	03
There should be no change from the present system	04	04	04	04
Other (WRITE IN) TAB ALL OTHER	05	05	05	05
(Don't know)	98	98	98	98

	A 569/1 36			
66.	I am now going to ask you some questions, Scotland being independent, and then about having a separate Assembly within the UK.			
a.	CARD SD Thinking first about Scotland being <u>independent</u> separate from the UK. Which one, if any, of these do you think we be the <u>most</u> important <u>advantage</u> of independent CODE ONE IN COLUMN a. $Q = \sqrt{ A }$	rould		
⊳.	CARD SD AGAIN Now thinking about Scotland remaining part UK, but with its own elected <u>Assembly</u> that some taxation and spending powers. Which, one if any, of these do you think w	has		
	be the most important <u>advantage</u> of a Scott Assembly? CODE ONE COLUMN b. $9 = \lambda A$		b. Assembly	
	It would mean more time for special Scottish laws	628 1	629 1	
	Scots could solve their own problems	2	2	
	It would help the Scottish economy	3	3	
	It would help protect Scotland's natural resources	4	4	
	It would mean more say in Scottish government	5	5	
	It is every nation's right	6	6	
	There would be no advantages	0	0	
	(Don't know)	8	8	
67a.	CARD SE Now thinking again about Scotland being <u>in</u> separate from the UK. Which one, if any, of these do you think we the <u>most</u> important <u>disadvantage</u> of indepen- CODE ONE IN COLUMN a. $q_{\pm} \sim A $	ould be		
у .	CARD SE AGAIN Now thinking about Scotland remaining part UK but with its own elected <u>Assembly</u> . Which one, if any, of these do you think we the most important <u>disadvantage</u> of a Scott Assembly? CODE ONE IN COLUMN b. $Q_{=}$ N/A	ould be	b.	
		Independence	Assembly	
	It would mean extra taxes for Scotland	630 1	631 1	
	It would create unnecessary extra	_		
	government The Scots would have less say in	2	2	
	the British parliament	3	3	
	It would harm the Scottish economy	4	4	
	It would lead to the break up of the United Kingdom	5	5	
	There would be no disadvantages	0	0	
	(Don't know)	8	8	1

.

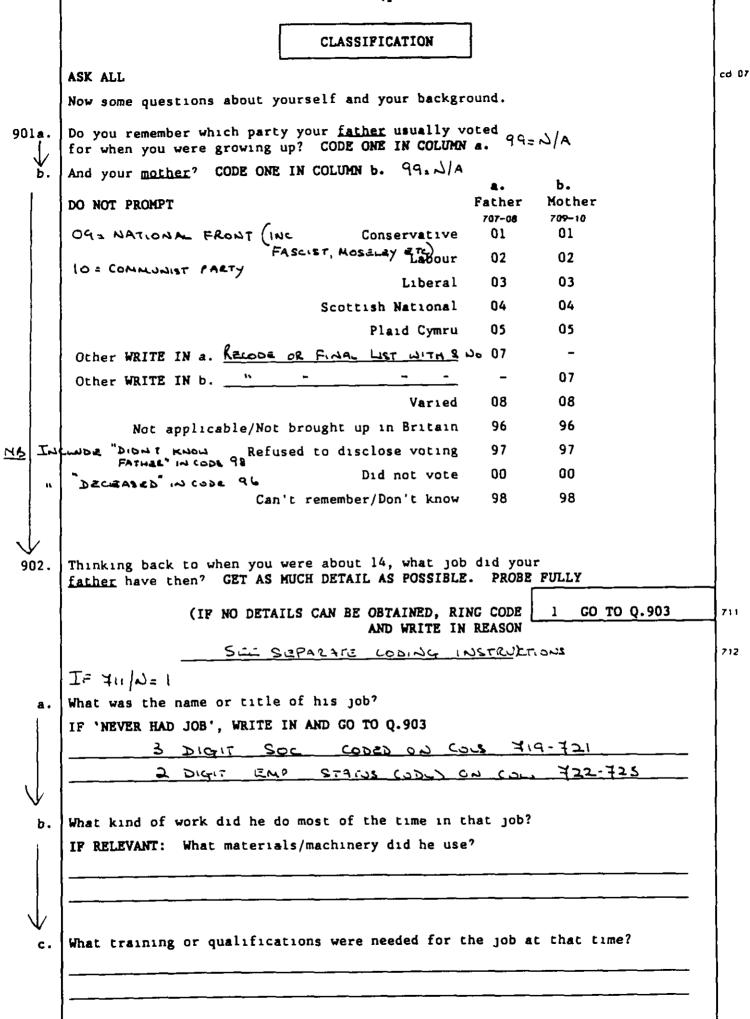
38 IF 569/1 CARD SG AGAIN 71b. How about you; how much would you say you like or dislike people in England? Like them a lot 9- NIA 1 638 Like them a little 2 Neither like nor dislike them 3 Dislike them a little 4 Dislike them a lot 5 (It varies/depends on the person) 6 (Don't know) 8 ž2. On the whole, do you think that England's economy benefits more from having Scotland in the UK, or that Scotland's economy benefits more from being part of the UK, or is it about equal? England benefits more 1 639 9=NIA Scotland benefits more 2 Equal 3 (Neither/Both lose) 4 (Don't know) 8 73a. Do you think it is possible for Scotland to be as well off as other parts of Britain or is this not possible? 9=N/A Possible GO TO 0.74 640 Not possible 2 ASK b. (Don't know) GO TO 0.74 8 IF 'NOT POSSIBLE' AT Q.73a IF 640/2 CARD SH Which one of these is the main reason why ь. it is not possible for Scotland to be as المتا لتها EL CODE OT = SNALLER COUNTRY /SMALLER POPULATION well off as other parts of Britain? CODE ONE ONLY Scotland is naturally a poor country 01 641-42 99= 2 A Scotland's industry is not as developed 02 03 Education is not as good in Scotland Too much of Scotland's wealth goes to England 04 Scotland is dominated by England 05 Some other reason (WRITE IN) TAB OTHER ANSWERS 06 (Don't know) 98

39 IF 569/1 ASK ALL IN SCOTLAND CARD SI Thinking now about Protestants and Catholics 74. in Scotland. Using a phrase from this card, how serious would you say conflict between them 1s? ALAEP Very serious conflict 1 643 Fairly serious conflict 2 3 Not very serious conflict There is no conflict 4 (Don't know) 8 75. On the whole, do you think that there should be separate schools in Scotland for Catholic children, or that this system should be phased out? Separate schools 1 644 9-NIA 2 Phase out (Don't know) 8 Now thinking about the Scottish National Party. 76. On the whole, do you think the Scottish National Party has been ... READ OUT ... 9 = N|A or, bad for Scotland? 1 645 2 (Neither or both) 3 (Don't know) 8 77. Generally speaking, do you think of the Scottish National Party as being closer to the Conservative Party or closer to the Labour Party? q = N A Closer to the Conservative Party 1 646 ASK b. 2 Closer to the Labour Party (No difference/neither) 3 GO TO Q.78 (Don't know) 8 IF CODE 1 OR 2 AT a. IF bub log 2 Now, considering everything the b. Scottish National Party and the (CLOSEST NAMED PARTY AT a.) stand for, would you say thatREAD OUT.... 9= NIA ... there is a great difference between them, 1 647 some difference, 2 or, not much difference? 3 (Don't know) 8

ę

```
40
      ASK ALL IN SCOTLAND JESLA
 78.
      Now thinking about the European Community.
      On the whole, do you think the European
      Community has been ... READ OUT...
                            9. DIA
                                        ...good for Scotland,
                                                                   1
                                                                                        648
                                         or, bad for Scotland?
                                                                   2
                                              (Neither or both)
                                                                   3
                                                  (Don't know)
                                                                   8
     CARD SJ
79a.
     Looking at this card, which one, if any,
     of these makes you most proud of Scotland?
     CODE ONE ONLY
                99: N/A The Scottish countryside and scenery
                                                                   01
                                                                                        649-50
                                           The Scottish people
                                                                   02
                                              Scottish history
                                                                   03
                                                                   04
                                Scottish sporting achievements
                                                                   05
                           Scottish art, music and literature
                                Scottish education and science
                                                                   06
                                                                  07
                                     The Scottish legal system
                                                                   80
                               Scotland's democratic tradition
                                                 None of these
                                                                   00
                                                  (Don't know)
                                                                   98
     CARD SK
     And which one, if any, of these makes
     you most proud of Britain?
     CODE ONE ONLY
                99= NA
                         The British countryside and scenery
                                                                   01
                                                                                        651-52
                                            The British people
                                                                  02
                                               British history
                                                                  03
                                British sporting achievements
                                                                  04
                            British art, music and literature
                                                                  05
                                British education and science
                                                                  06
                                      The British legal system
                                                                  07
                               Britain's democratic tradition
                                                                  08
                                                 None of these
                                                                  00
                                                  (Don't know)
                                                                  98
```

I



42 IF JULD=1 9997. 9997+ Did he supervise or was he responsible for the work 902d. 9998. DIK of any other people? 9999 = N/A Yes: WRITE IN NO: LL DIGUTS 713-16 IF YES: About how many: 0000 No: RING: Was he ... READ OUT ... e. 9=NA ... an employee, 717 1 or, self-employed? 2 What did (his employer) (IF SELF-EMPLOYED: he) f. make or do? SIC CODED ON COLS 728 729 2 DIGIT Roughly how many people were employed at the place where he worked? 718 No other employees 0 PROBE AS NECESSARY 9=JA Fewer than 10 1 8=DK 10-24 2 3 25-99 100-499 4 500 or more 5 OFFICE USE ONLY 0.0.0. SOC 719-21 FATHER'S OCCUPATIONAL DETAILS ES 722-23 SEG 724-25 SC/NM.M 726-27 728-29 SIC ĦG 730-31 **OC** 732-36 SPARE 737-39

ASK ALL CARD X1 Which of these descriptions applies to what you were doing 903a. last week, that is, in the seven days ending last Sunday? PROBE: Any others? CODE ALL THAT APPLY IN COLUMN I IF ONLY ONE CODE AT I, TRANSFER IT TO COLUMN II IF MORE THAN ONE AT I, TRANSFER HIGHEST ON LIST TO II 99=2/A COL COL II ECONOMIC PRIORITY CODING Ι POSITION DELETE ALPHA CODES In full-time education (not paid for by employer, GO TO Q. 90 + 740-41 including on vacation) 01 A On government training/employment programme (eg. ASK b. 02 Employment Training, Youth Training, etc.) B In paid work (or away temporarily) for at least 03 10 hours in the week C GO TO c. 04 D Waiting to take up paid work already accepted Unemployed and registered at a benefit office 05 Ε Unemployed, not registered, but actively looking F 06 for a job Unemployed, wanting a job (of at least 10 hrs ASK b. **N7** per week) but not actively looking for a job G Permanently sick or disabled Н 08 09 Wholly retired from work J 10 Looking after the home ĸ Doing something else (WRITE IN) KELDDE OR FINALLIST L 11 WITH SIN. IF CODE 02, OR 05-11 AT a. IF 740-741/02.05-11 How long ago did you last have a paid b. job (other than the government scheme you mentioned) of at least 10 hours a week, excluding Saturday or holiday jobs? Within past 12 months 1 742 9= NIA 2 Over 1, up to 5 years ago ASK c. 3 Over 5, up to 10 years ago Over 10, up to 20 years ago 4 Over 20 years ago 5 Never had paid job of 10+ hrs a week 0 GO TO Q.906 IF (440.441/03 or 04) Or (442/1-5 IF EVER HAD JOB (CODES 05-04 AT a. OR CODES 1-5 AT b.) Are you now a member of a trade $A = \lambda | \Lambda$ c. | Yes: trade union 743 1 union or staff association? GO TO Q.904 2 PROBE AS NECESSARY Yes: staff association IP CODED ()+(2) LACODE TO () 3 ASK d. No IF NO AT c. 14 743 3 d. Have you ever been a member q = N/AYes: trade union 744 1 of a trade union or staff Yes: staff association 2 association? PROBE AS 80 NECESSARY No 3 TE CODED (1+(2) LECODE TO (1)

IF(740-741/01,03,04) OR(742/1-5) INTERVIEWER: REFER TO ECONOMIJ POSITION OF RESPONDENT 904. (Q.903) CHECK JUD. JUI 03 RESPONDENT IS IN PAID WORK ASK Q.905 a.-1. 745 (CODE 03) 1 ABOUT PRESENT JOB CHECK 740.741/04 ASK 0.905 a.-1. RESPONDENT IS WAITING TO TAKE UP PAID WORK ABOUT 2 (CODE 04) FUTURE JOB ASK Q.905 a.-1. CHECK (+40-701/01) 02 ALL OTHERS (+00-701/02,05-11) ++2(1-5) CODES 01-02; 05-11) ALL OTHERS 3 ABOUT LAST JOB IF 745 1, 2023 Now I want to ask you about your (present/future/last) job. 905. CHANGE TENSES FOR (BRACKETED) WORDS AS APPROPRIATE. What (1s) your job? α. PROBE AS NECESSARY: What (1s) the name or title of the job? IF 'NEVER HAD JOB', WRITE IN AND GO TO Q.906 3 DIGIT SOC CODED ON COLS 755-754 IF MENER HAD JOB CODE 996 ON COLS 755 757 + then SKIP TO GI906 مہ دن ہے IF 755-757 N=996 2Dig. ENI STATUS ON COLS b. What kind of work (do) you do most of the time 758-759 IF RELEVANT. What materials/machinery (do) you use? What training or qualifications (are) needed for that job? c. 9997+ (Do) you directly supervise or (are) you directly **d**. responsible for the work of any other people? Yes: WRITE IN NO: 746-49 IF YES: How many? No: RING: 0000 Can I just check: (are) you ... READ OUT ... 9=1|A an employee, 1 ASK f. 750 GO TO g. 2 or. self-employed?

45 IF 4501 IF EMPLOYEE (CODE 1 AT e.) CARD X2 905f. Which of the types of organisation on this card (do) you work for? CODE FIRST TO APPLY Private firm or company 01 751-5 99=1/A 02 Nationalised industry/public corp. 03 Local Authority/Local Education Authority 04 Health Authority/Health Board/NHS hospital Central Government/Civil Service 05 Charity or Trust 06 Other (WRITE IN) RECODE OR FINAL LIST WITH SNO 07 ASK ALL WHO HAVE EVER WORKED IF 745/1,2023 What (does) your employer (IF SELF-EMPLOYED: you) make g٠ or do at the place where you usually (work) (from)? IF FARM, GIVE NO. OF ACRES DIGIT SIC CODED ON COUS FLUE-FLS Including yourself, how many people (are) employed at h. the place where you usually (work) (from)? IF SELF-EMPLOYED: (Do) you have any employees? (No employees) IF YES: How many? 0 753 Under 10 1 9= 2/1 8=DK 10 - 242 25-99 3 100-499 4 500 or more 5 (Is) the job ... READ OUT ... 1. 9= NA ... full time (30+ HOURS PER WEEK) 1 754 or, part-time (10-29 HOURS PER WEEK)? 2 OFFICE USE ONLY 0.0.0. **RESPONDENT'S OCCUPATIONAL DETAILS** SOC 755-ES 758-SEG 760-SC/NM.M 762-SIC 764-HG 766-00 768-

	/ 46		
	ASK ALL		cd 08
906a.	At present are you READ OUT		
	CODE FIRST TO APPLY $q=\sqrt{A}$ living as married, widowed, divorced or separated, or, not married?	2 ASK b. 3	807
	IF MARRIED OR LIVING AS MARRIED (CODES 1 OR 2 AT a.) CARD X3 IF Sodil or 2		
b.	Which of these descriptions applied to what your (husban was doing last week, that is the seven days ending last PROBE: Any others? CODE ALL THAT APPLY IN COL. I	d/wife/partner) Sunday ⁹	
	IF ONLY <u>ONE</u> CODE AT I, <u>TRANSFER IT TO COLUMN II</u> IF <u>MORE</u> THAN ONE AT I, <u>TRANSFER HICHEST ON LIST TO II</u>		
		COL II ECONOMIC POSITION	
	In full-time education (not paid for by employer, including on vacation) A	01 GO TO Q 907	808-0
	On government training/employment programme (eg. Employment Training, Youth Training, etc.) B	02 ASK c.	
	In paid work (or away temporarily) for at least 10 hours in the week C	03 GO TO d.	
	Waiting to take up paid work already accepted D	04)	
	Unemployed and registered at a benefit office E	05	
	Unemployed, <u>not</u> registered, but actively looking for a job F	06	
	Unemployed, wanting a job (of at least 10 hrs per week) but <u>not</u> actively looking for a job G	07 ASK c. 08	
	Permanently sick or disabled H Wholly retired from work J	09	
	Looking after the home K	10	
	Doing something else (WRITE IN) Record OR FINALLIST L WITH S No	11 /	
	IF CODE 02, OR 05-11 AT b. IF 808-809 02 OR 05-11		
с.	How long ago did your (husband/wife/partner) last have a paid job (other than the government scheme you mentioned) of at least 10 hours a week?		
-	9= A Within past 12 months	1	810
	Over 1, up to 5 years ago	2	
	Over 5, up to 10 years ago	3 ASK d.	
1	Over 10, up to 20 years ago	4	
	Over 20 years ago	<u>s/</u>	
{	Never had paid job of 10+ hours a week	6 СО ТО Q.909	
I		0	5

IF (808-809 (03-04) OR (810/1-5) IF EVER HAD JOB (CODES 03-04 AT D. OR CODES 1-5 AT C.) Is your (husband/wife/partner) now, or has (he/she) ever been a member of a trade union? 1 811 Yes, now 906d. 9 = N|A Yes, used to be 2 No 3 PROBE AS NECESSARY 8 Don't know 907. **INTERVIEWER:** REFER TO ECONOMIC POSITION OF SPOUSE/PARTNER (Q.906b) CHECK 808-809 03 SPOUSE/PARTNER IS IN PAID WORK ASK Q.908 a.-1. 612 (CODE 03) ABOUT 1 PRESENT JOB ASK Q.908 a.-1. CHECK 808.809 04 SPOUSE/PARTNER IS WAITING TO TAKE UP PAID WORK ABOUT 2 FUTURE JOB (CODE 04) ASK Q.908 a.-1. CHECK (SOS-809/01) OR (808-809/02,05-11 ALL OTHERS Aus 510/ (CODES 01-02; 05-11) 3 ABOUT LAST JOB IP 812/1.2003 Now I want to ask you about your (husband's/wife's/partner's) 908a. (present, future, last) job. CHANGE (BRACKETED) WORDS AS APPROPRIATE What (is) (his/her) job? PROBE AS NECESSARY: What (1s) the name or title of that job? IF 'NEVER HAD A JOB', WRITE IN AND GO TO Q.909 3 DIGIT SOC CODED ON COLS 822 824 IF NEVER HAD & JOB CODE 996 ON COLS 822 824 + Then SH IF 822 - 824/N=996 to Q909 What kind of work (does) (he/she) do most of the time? b. IF RELEVANT: What materials/machinery (does) (he/she) use? What training or qualifications (are) needed for that job? С 9993 + 21x 9993 + 21x 9993 - 21x (Does) (he/she) directly supervise or (is) (he/she) directly d. responsible for the work of any other people? فممع Yes: WRITE IN NO: 813-IF YES: How many? Ъ 0000 No: RING: Ψ. (Is) (he/she) ... READ OUT ... AIG = P ... an employee, <u>ASK f</u> 817 GO TO g. 2 or, self-employed? 8#

```
IF 817/1
                                              48
      IF SPOUSE/PARTNER IS EMPLOYEE (CODE 1 AT e.)
      CARD X4
908f. Which of the types of organisation on this
      card (does) (he/she) work for?
                                                                   01
                                        Private firm or company
         99= NIA
                                                                                         818-19
                       Nationalised industry/public corporation
                                                                   02
                      Local Authority/Local Education Authority
                                                                   03
                    Health Authority/Health Board/NHS hospital
                                                                   04
                               Central Government/Civil Service
                                                                   05
                                               Charity or Trust
                                                                   06
       Other (WRITE IN) KELODE OR FINAL LIST WITH SNO
                                                                   07
      ASK ALL WHOSE SPOUSE/PARTNER HAS EVER WORKED IF 812/1,2023
      What (does) the employer (IF SELF-EMPLOYED: (he/she) make
  g.
      or do at the place where (he/she) usually (works)?
      IF FARM, GIVE NO. OF ACRES
                    2 DIGIT SIC CODED ON COLS 831-832
      Including (him-/herself), roughly how many people
  h.
      (are) employed at the place where (he/she) usually
      (works) (from)?
      IF SELF-EMPLOYED: (Does) (he/she) have any employees?
     IF YES: How many?
                                                 (No employees)
                                                                   0
                                                                                         820
                                9=N/A
8= DK
                                                       Under 10
                                                                   1
                                                          10 - 24
                                                                   2
                                                          25-99
                                                                   3
                                                        100-499
                                                                   4
                                                    500 or more
                                                                   5
     (Is) the job ... READ OUT ...
 1.
                                full-time (30+ HOURS PER WEEK)
                                                                   1
                                                                                         821
                            . .
             9=NA
                         or, part-time (10-29 HOURS PER WEEK)?
                                                                   2
                                                                   OFFICE USE ONLY
     0.0.0.
     SPOUSE/PARTNER'S OCCUPATIONAL DETAILS
                                                                  SOC
                                                                                         822-24
                                                                  ES
                                                                                         825-26
                                                                  SEG
                                                                                         827-28
                                                                  SC/NM.M
                                                                                         829-30
                                                                 SIC
                                                                                         831-32
                                                                 HC
                                                                                         833-34
                                                                 OC.
                                                                                         835-39
                                                                                         SPARE
                                                                                      8 540-45
```

ASK ALL Do you, or does anyone in your household, 909a. own or have the use of a car or a van? IF YES, PROBE: One car/van or more than one? AIG=P Yes, one 1 846 Yes, two or more 2 3 No Are you, or is anyone in your household, covered Ъ. by a private health insurance scheme that allows you to get private medical treatment? IF YES, PROBE: Through a group (e.g. employer/ trade union) or as an individual? 1 847 Yes, through group ALG=P Yes, individually 2 NEW CODE LES BOTH 3 No 8 (Don't know) 910a. In recent years the government has privatised many industries by selling shares to the public. IF MULTI CODED, PRIORITY LODE Did you (or your husband/wife/partner buy any of these shares at the time they were being sold off? PROBE FOR CORRECT CATEGORY Yes - have shares now 1 (848 CODE 'GIVEN' AS BOUGHT ASK b. 2 Yes - bought but none owned now 9=NIA No - never bought any 3 4 GO TO c. (IF VOLUNTEERED: Applied for shares but none allocated) (Don't know) 8 IF YES AT a. IF Sus 1 or 2 When did you first buy shares from the ь. | government in one of the privatisations? Was it ... READ OUT before the 1987 general election, 1 849 9-NIA 2 or, since the 1987 general election? (Don't know) 8

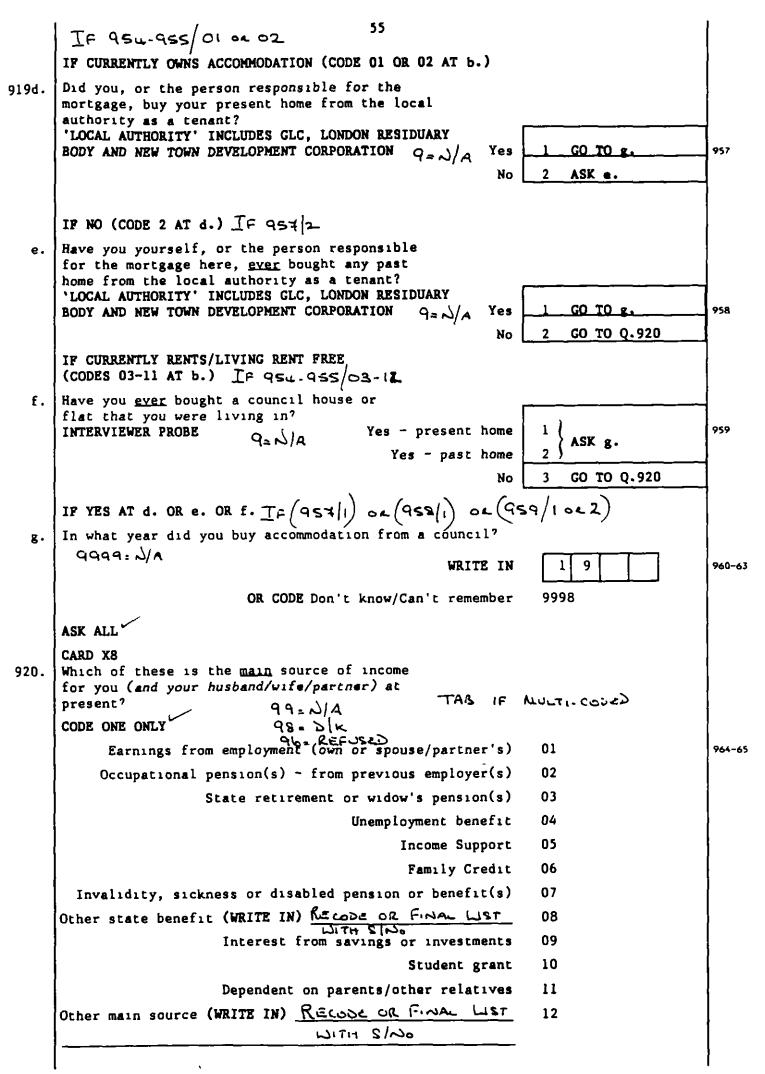
ц м л

```
ASK ALL
      CARD X6
      And have you passed any of the exams or got any
913a.
       of the qualifications on this card?
                                      9=N/A
                                                            Yes
                                                                      ASK b.
                                                                  1
                                                                                       843
                                                            No
                                                                  2
                                                                      GO TO Q.914
      IF YES AT a. TF 863 1
                                                                                       cd 09
      Which ones? Any others?
   ь.
      CODE ALL THAT APPLY 99=NA (GLS 907 908)
                     Recognised trade apprenticeship completed
                                                                  05
                                                                                       907-4
                  RSA/other clerical, commercial qualification
                                                                  06
      City & Guilds Certificate - Craft/Intermediate/Ordinary/
                                                SCOTVEC/Part I
                                                                  07
                                                                  80
            City & Guilds Certificate - Advanced/Final/Part II
       City & Guilds Certificate - Full technological/Part III
                                                                  09
                     _____
               General/Ordinary National Certificate (ONC) or
                                                 Diploma (OND)
                                                                  10
                     BEC/TEC/SCOTBEC/SCOTECH National/General
                                        Certificate or Diploma
            Higher National Certificate (HNC) or Diploma (HND)
                                                                  11
                BEC/TEC/SCOTBEC/SCOTECH Higher Certificate or
                                                Higher Diploma )
                                Teacher training qualification
                                                                  12
                                         Nursing qualification
                                                                  13
                                                                  14
                          University or CNAA degree or diploma
                                                                  15
         Other technical or business qualification/certificate
                                                                  16
        Other recognised academic or vocational qualification
         (WRITE IN) RECODE OR FINAL HIST WITH S/NO
      ASK ALL
      Did you go to a private, fee-paying primary
914a.
      or secondary school in Britain?
      IF YES: At primary level, secondary level, or both?
                        9=NIA
                                           Yes - primary level
                                                                  1
                                                                                       941
                                         Yes - secondary level
                                                                  2
                                                    Yes - both
                                                                  3
                                                  No - neither
                                                                  4
      Have you ever sent - or are you considering
  ъ.
      sending - any children in your care to a
      private, fee-paying primary or secondary
      school in Britain?
      PROBE FOR CORRECT CATEGORY
                                              Yes, in the past
                                                                  1
                                                                                       942
               9=2|A
                                                      Yes, now
                                                                  2
                                              Yes, considering
                                                                  3
                                                                  4
                                                            No
                                                                                   88
                             Never had any children in my care
                                                                  5
```

ASK ALL CARD X7 915a. To which of these groups do you consider 10 + MINED RACE you belong? 99=21 (HALF ASIAN (HALF WHITE) CODE ONE ONLY 98=D|K of African or Caribbean or other origin 01 Black: 943-44 of Indian origin 02 Asian: of Pakistani origin 03 of Bangladeshi origin 04 of Chinese origin 05 of other origin 06 TAB ALL CTHERS (WRITE IN) _ White: of British origin 07 of Irish origin 08 of other origin 09 (WRITE IN) TAB ALL OTHERS Refused 97 ь. INTERVIEWER: RECORD RESPONDENT'S SEX: Male 1 945 TAB IF BLANN Female 2 What was your age last birthday? 98- REFUSED WRITE IN: 946-47 c. 99= N/A

53 916. Do you regard yourself as belonging to any particular religion? IF YES: Which? CODE ONE ONLY - DO NOT PROMPT No religion 00 948-49 99= NA Christian - no denomination 01 Roman Catholic 02 Church of England/Anglican/Episcopal 03 Presbyterian/Church of Scotland 04 05 Methodist Baptist 06 United Reform Church (URC)/Congregational 07 Free Presbyterian 08 ASK Q.917 09 Brethren Other Protestant (WRITE IN) (SEE SEPARATE INSTRUCTION 10 Other Christian (WRITE IN) 11 Jewish 12 Hindu 13 Islam/Muslim 14 Sikh 15 Buddhist 16 Other non-Christian (WRITE IN) SEE SEPARATE INSTRUCT 4. 17 Refused/unwilling to say 97 GO TO 0.919 TF 948-949/00 - 17 In what religion, if any, were you brought up? 917. PROBE IF NECESSARY: What was your family's religion? CHECK Q.918 THEN GO TO Q.919 950-51 CODE ONE ONLY - DO NOT PROMPT No religion 00 Christian - no denomination 01 99=N/A Roman Catholic 02 Church of England/Anglican/Episcopal 03 Presbyterian/Church of Scotland 04 Methodist 05 06 Baptist United Reform Church (URC)/Congregational 07 08 Free Presbyterian Brethren 09 ASK Q.918 Other Protestant (WRITE IN) LSEE SEPARATE TNSTLUCTIONS10 1 Other Christian (WRITE IN) 11 Jewish 12 Hindu 13 Islam/Muslim 14 Sikh 15 Buddhist 16 Other non-Christian (WRITE IN) SEE SEPARATE INSTRUCT ,17 91 Refused/unwilling to say GO TO Q.919 97

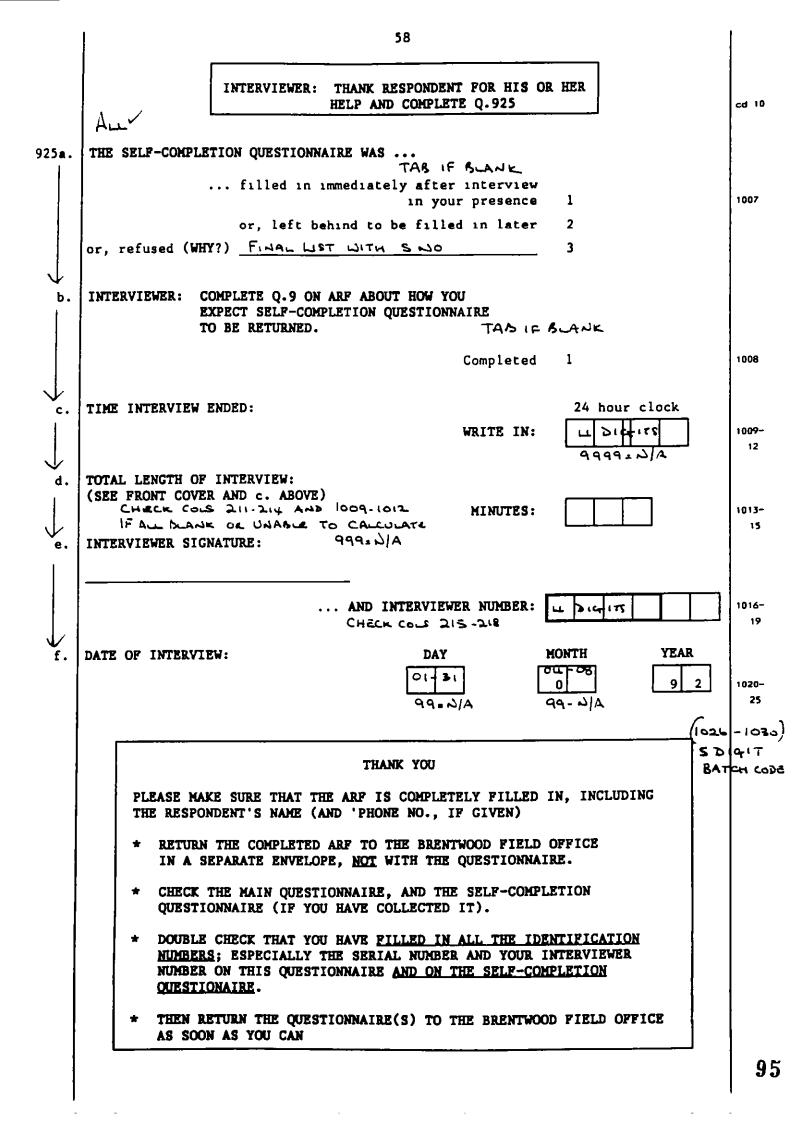
IF (948-949 01-17) or (950-9515401-17) IF ANY RELIGION AT Q.916 OR Q.917 ASK Q.918, OTHERS GO TO 0.919 918. Apart from such special occasions as weddings, funerals, baptisms and so on, how often nowadays do you attend services or meetings connected with your religion? Once a week or more 9-NA 1 952 Less often but at least once a month 2 Several times a year 3 At least once a year 4 Less often than once a year 5 Varies/Don't know 8 Never or practically never n ALL 919a. INTERVIEWER: FOR ALL RESPONDENTS: CODE WHETHER ACCOMMODATION IS 9= NIA ... Private household, ASK b. 953 OF INSTITUTION SPECIFY TYPE LEAVE AS OTHER 2 GO TO Q.920 IF PRIVATE HOUSEHOLD (CODE 1 AT a.) TE 953 Does your household own or rent this accommodation? Ъ. PROBE AS NECESSARY IF OWNS: Outright or on a mortgage? IF RENTS: From whom? Alh=PP OWNS: Own (leasehold/freehold) outright GO TO d. 954-01 98=DK 02 Buying (leasehold/freehold) on mortgage ASK c. **RENTS:** Local Authority 03 04 New Town Development Corporation NEW CODE 05 Housing Association 12 = TRUST HOUSING ALTION TRUET 06 Property company (INCLUSE THANESMERS) GO TO f. Employer 07 Other organisations 08 Relative 09 Other individual 10 **RENT FREE:** Rent free, squatting, etc. 11 IF BUYING ON A MORTGAGE (CODE 02 AT b.) IF 954-955/02 c. How are you and your household coping with your mortgage these days? Does it make things ... READ OUT ... 9=NAvery difficult, 956 1 a bit difficult, 2 or, not really difficult? 3 (Don't know) 8 91



	ALL		56			
	CARD X9					
921.	And which of th the <u>total</u> incom sources, before	e of your hous	his card represents ehold from <u>all</u>			
	NOTE: INCLUDES	INCOME FROM EAU	RNINGS, BENEFITS, SAV	INGS ET	r c.	
	CODE ONE ONLY	99. NA 98. DIK			House- hold income	
		94 = REFUSE	N	0 =	01	966
		110	/	Т=	02	
				C =	03	
				K =	04	
	}			L =	05	ļ
				_ B =	06	
				- Z =	07	
				М =	08	
1				 F =	09	
				J =	10	
				D =	11	
				H =	12	
				 C =	13	
[- G =	14	
				P =	15	}
\downarrow						
922.	May I just check general election do you remember or perhaps you d	 that is, th which party yo 	e one in <u>1987</u> - u voted for then,			
	DO NOT PROMPT	99. ~)A	Conserv	ative	01	968-
	081 NATIONAL FR		IONAL PARTY / BRITISH MA	abour	02	
	C9 + COMMUNIET	PARTY	SDP or Liberal or All	lance	03	
			Scottish National	Party	04	
	T		Plaid	Cymru	05	
			Green	•	06	
	Other (WRITE IN)	NECODE OR	FINAL LIST WITH S	No	07	
		1	Refused to disclose v	oting	97	
1			Did not	vote	00	
		Not e	eligible/Too young to	vote	96	
			Don't rem	ember	98	

1	57			1
	ALL			
923a.	Is there a telephone in (your part of)		<u> </u>	1
	this accommodation? $q_{\pm} N/A$ Yes		ASK b.	970
	No	2	GO TO c.	Į
	IF YES AT IF 970 !			
b.	A few interviews on any survey are checked by a supervisor to make sure that people are satisfied with the way the interview was carried out. In case my supervisor needs to contact you, it would be helpful if we could have your telephone number.			
	TAB IF BLANK			1
	IF NUMBER GIVEN WRITE ON THE ARF - NOT HERE! Number given	1		971
	Number refused	2		
	ASK ALL -			
с.	It would be helpful if you could give us			1
1	your postcode, if you know it. TAB IF BLANK			
	IF POSTCODE GIVEN			
	WRITE ON ARP Postcode given	1		972
	Postcode refused	2		
	Postcode not known	3		
924a.	When the next general election comes round - which is likely to be in 4 or 5 years' time - there may be another survey like this one. Would you be willing to take part in it again? $G_{\pm} \sim A$ Yes, willing		ASK b.	973
	No, not willing	2	GO TO Q.925	
b.	IF WILLING AT a. $J = 943 _{1}$ Suppose we call on you at this address after the next election and for some reason cannot get in touch with you. Is there another address or 'phone number you could give us of someone who would know your whereabouts? IF NECESSARY, PROMPT: Perhaps the address of a friend or relative who is unlikely to move?			
	IF 'STABLE ADDRESS' GIVEN WRITE ON THE ARF - NOT HERE!			
	$q_= \lambda A$ Another address/tel no. given	1		974
	No other address/tel. no. given	2		ļ
			9 <i>4</i>	

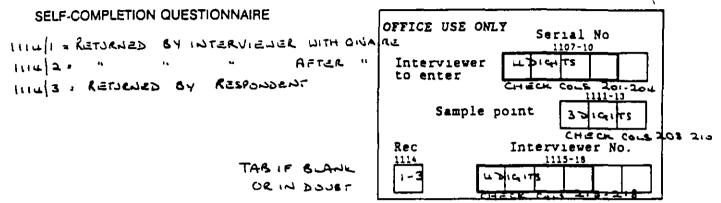
.`



Head Office 35 Northampton Square, London, EC1V 0AX Telephone 071-250 1866

BRITISH GENERAL ELECTION STUDY 1992 NEW SAMPLE

P 1151 England and Wales P 1185 Scotland



To the selected respondent:

Thank you very much for agreeing to take part in this important study of the British general election. This study is the ninth in the series which have taken place after every British general election since 1964. It consists of this self-completion questionnaire and the interview you have already completed. The results will be published in a book due out next year.

Completing the questionnaire

The questions inside cover a wide range of subjects, but each one can be answered simply by placing a tick ($\sqrt{}$)_in one or more of the boxes. No special knowledge is needed. We are sure that everyone will be able to take part, not just those with strong opinions or particular viewpoints. The questionnaire should not take long to complete, and we hope you will find it interesting and enjoyable. It should be filled in only by the person interviewed about the election. The answers you give will be treated as confidential and anonymous.

Returning the questionnaire

Your interviewer will arrange with you the most convenient way of returning the questionnaire. If the interviewer has arranged to call back for it, please fill it in and keep it safely until then. If not, please complete it and post it back to us in the pre-paid addressed envelope, as soon as you possibly can.

Thank you for your help

Social and Community Planning Research is an independent social research institute registered as a charitable trust. Its projects are funded by government departments, local authorities, universities and foundations to provide information on social issues in Britain. The latest British General Election study has been funded by the Sainsbury Family Charitable Trusts and the Economic and Social Research Council. Please contact us if you would like further information.

		1					1
ł	ALLY						
2 01	During the election campaign						ONLY
a	Did you go to hear any candida at a political meeting?			•			
	PLEASE TICK ONE BOX ONLY		N/A DK	(Yes No	2 2	ſ	1119
Ъ.	Did you read or glance at any election leaflets from any par	-		<u>(</u>	<u>/)</u>		
	PLEASE TICK ONE BOX ONLY	9.JA 8=DK 1	Yes - Yes - glanc	read read No	1 2 3		1120
					4		
2.02	Thinking now about the job of Parliament. In your view, how the following parts of an MP's	important					
0	PLEASE TICK ONE BOX ON BACE LINE = N/A FOR EACH COLUMN	17 a area	Quites	Not very	Not at all	Can't	
Т	ANT FOR EACH COLOMN	Very important	Quite important	-		choose	
a ,	Speaking in Parliament	1	2	3			1121
¥. ↓	Holding regular constituency surgeries	L	2	3			1122
с. 1	Attending local Party meetings	1	2	د ا			1123
ď.	Helping with individual problems		2				1124
₩ •	Supporting the Party leader	1	_2	3			1125
¥.	Speaking to the national press and TV		2			_	1125
¥.	Defending Party policy		2	3			1127

ł

7.	· · · · ·		-					1
2 03	Please tick one box on each show how much you agree or o the following explanations o so few women in parliament a	disagree of why (e with there ar	.6				OFFICE USE ONLY
۹ =	PLEASE TICK ONE BOX ON EACH LINE NA FOR EACH COLUMN	Strong] agree	-	Neith agree disagr	tor	Strongly ree disagree		
a ↓	Women don't come forward to be considered as candidates		2					1128
ь Ұ	Women lose votes	1	2	3			8	1129
E V	Women are not given the opportunities by political parties	1	2	3] [.] ,	•	1130
а , У	Women are not suited to the job of MP	1	2	,]]		1131
•	Women are not interested in politics		2	3]]		1132
2 04	Please tick one box for each show how much you agree or d							
	PLEASE TICK ONE BOX ON EACH LINE 9 = NJA FOR EACH COLUMN	-	ree	Agree	Neither Agree nor disagree		Disagree strongly	
a	Ordinary working people get their fair share of the nation's wealth	[1	2	د]	•	5	1133
Ъ	There is one law for the rich and one for the poor	[1	2	3	•		1134
• •	Unless the government contro private business, industrial will have too much influence	ists [1	2	3			1135
ď.	Young people today don't have enough respect for traditional British values	[1	2	[]		5	1138
	Censorship of films and magazines is necessary to uphold moral standards	[1	2	L J	•	٤	1137
↓ f.	There is no need for strong trade unions to protect employees' working conditions and wages	[1	2			5	1138
g.	Private enterprise is the best way to solve Britain's economic problems	[1	2	3		s	1139
h.	Major public services and industries ought to be in state ownership	[1	2	,			1140
					<i>P</i> 1	ase continu		
							9 8	I

L . .

.

.

A	·····	3				ſ	
2 05	i Please tick one box for each sta show how much you agree or disa PLEASE TICK ONE BOX גם כבאיד כא ON EACH LINE 9= NA FOR EACH נסבטאם	gree with i	it Lacn Cour	agree nor	Disagree	Disagree strongly	OFFIC USE ONLY
	There should be far greater equality of wage and salary levels in Britain		2	,		5	1141
ъ I	It is the government's responsibility to provide a job for everyone who wants one	5 ¹ 1	2	3	•	Ŀ	1142
	People should be allowed to organise public meetings to protest against the government	1	2	3	•	Ţ	1143
d.	Homosexual relations are always wrong	1	2	د ا	•		1144
¥.	People in Britain should be more tolerant of those who lead unconventional lives	_1	2	3	·		1145
Ē.	Management will always try to get the better of employees if it gets the chance	1	2	з		5	1146
g.	Political parties which wish to overthrow democracy should be allowed to stand in general elections	1	2	3	·	5	1147
2.06	Which of these two statements co <u>closest</u> to your own views? $B = \sum_{i=1}^{N} PLEASE TICK ONE BOX ONLY P_{i=1}$	د					1
a .	Industry should be preven to the countryside, even	if this so		leads	<u>}</u>		1148
	OR Industry should keep p]		
	sometimes causes da	INAGO CO EL	as count	ryside L	-		
Ъ.	And which of these two statement $\frac{closest}{PLEASE}$ to your own views? $S_{\perp} \supset K$ PLEASE TICK ONE BOX ONLY q_{\perp} N			G	١		
	The countryside should be protected even if this sometimes			pment,	1		1149
	OR						
	New jobs should be created, causes da	, even if t mage to th			1		

,)	1 Junit	4				
2 07	About how often do you watch or following television and radio n	listen to ews progra	the mmes ⁷			OFFICE USE ONLY
	PLEASE TICK ONE BOX ON EACH LINE	i de la constante de	One day a	2 - 3	4 or more	
	9= N/A FOR EACH COLUMN F=DM	Never	week or less often	days a week	days a week	
a	BBC1 9 o'clock News		2	, 		1150
¥	BBC1 6 o'clock News		2			1151
¥.	ITN News at Ten		2			1152
¥	ITN 5.40pm News					1153
¥	BBC2 Newsnight	<u> </u>	2			1154
¥£.	Channel 4 7 o'clock News		2			1155
8.	Radio 4 Today Programme	1	2	3		1156
\checkmark	CHECK IF ANY COLS 1150- THAT COLS 1158-1164 ALSO	-1156 (c) -1156 (c) -115	DED 1			
2 08	Leading up to a general election television news is spent on poli- campaign. How much attention do generally pay to these items.	tics and th	time on he election	(4)		
	PLEASE TICK ONE BOX					
	AIL-P	• • •	a great deal,			1157
			quite a bit,			ļ
			some,	3		ł
			a little,			
			or, none'	5		ĺ
			Can't choose)			
		(CEN C CHOUSE)	·i		

.

\ }

4

ľ

Δ.			5				
۲۹ 2 09	حم For each programme that you e to, please say whether you th favoured any one political pa election and, if so, which pa	ink the rty in t	programme the general	•			OFFICI USE ONLY
-	PLEASE TICK ONE BOX ON EACH LINE 9= NIA FOR EACH COLUMN 8= DK " " "	Never watch	Did not favour a political party	Favoured the Con- servative Party	Favoured the Labour Party	Favoure the Liberal Democrat	
ن <u>ب محرم</u> ن	BBC1 9 o'clock News BBC1 6 o'clock News ITN News at Ten ITN 5 40pm News BBC2 Newsnight		2 2 2 2 2 2 2 2 2 2 2 2 2 2 2 2 2 2 2 2	2		5	1158 1159 1160 1161 1162
	Channel 4 7 o'clock News Radio 4 Today Programme CROSS-CHECK COLS 1158	-1164	2	3	•	5	1163
2 10	AGAINST 1150-1156 About how often have you seen kinds of additional television about the election campaign?					٠	
	PLEASE TICK ONE BOI ON EACE LINE 9= NIA FOR EACH COLUMN 8= DK	-~~ N	ever	Once	Twice	More that twice	
۹.	Party election broadcasts	ĺ	1	2	3	•	1165
b.	Television interviews with John Major, Neil Kinnock or Paddy Ashdown	[2	3	•	1156

A	<u>ب</u>			ł	
2 11	From time to time, most people discuss important matters people We are interested in <u>any</u> matters that are import not just political matters Please think of the <u>two</u> peop important matters with most often	tant to	you,	, i	office USE Only
	Please answer the questions below about			[
	 the <u>first</u> person, that is the person you discuss important matters with <u>most often</u> 				
	- the <u>second</u> person, the person you discuss important matters with <u>next most often</u>	(√)			
l	IF YOU NEVER DISCUSS IMPORTANT MATTERS WITH Anyone, please tick this box		PLEASI TO Q. ON PAG	2.19	1167
IF	$1 \omega w = 1$				
2 12	Apart from these two people, is there anyone else who you talk to regularly about <u>politics</u> ? If there is more than one other person, please think about the one you talk to about politics most	(1)			
	PLEASE TICK ONE BOX ONLY 9= NA Yes	1			1158
	8=>*				
	No	لشسا			
		Yirst	Second		
	For the following questions it might be	person	person	person	
	helpful you copied the first names or initials of these three people here.]	
		•			
	Now we want to ask some questions about all three people you listed.				
z.13	On average, how often do you either see each person or speak to them on the telephone?	Tirst	Second person	Third person	
	PLEASE TICK ONE BOX FOR EACH PERSON	person 1169	1170	1171	
	9= JA FOR EACH COWMN	(4)	(/)		
	S= bk " " Every day or almost every day	1			
	7 = NO SECOND / THE PERSON At least once a week	2	2	2	
	(ONLY AT 1170-1171)				
	At least once a month				
	Less often			L-1	
				}	
¥ 2.14	How often do you talk about politics with each person?	First	Second	Third	
	PLEASE TICK ONE BOX FOR EACH PERSON	person 1172	person 1173	person 1174	
	9= N/A FOR EACH COWMN	(1)	<u>(1)</u>	<u>(1)</u>	
	8= DK " " Always when you meet this person	_1			
	7 = NO SECOND THIED PERSON				
	(ONLY AT 1173-1174) Sometimes	H			
	Seldom	느괵	느의		
	Never				
			continue	102	

,

ı.

,

	7				
	Again it might help to put their	First person	Second person		OFFICE USE ONLY
-	T= 1167 N=1				
_	It all the sources of the sources	-			cd 12
	PLEASE TICK ONE BOX FOR EACH PERSON 99-NIA FOR ISTIERSON 2nd REASON GIC.ETC. 98-DK 97: NO SECOND (THIRD PERSON (ONLY AT 1209-10 & 1211-12) Tarmer or farm manager Farm worker Skilled manual work (for example; plumber, electrician,	First person 1207-08 (1) 01 02	Second person 1205-10 (1) 01 02	Third person 1211-12 (/) 01 02	
	fitter, train driver, cook, hairdresser)	03	03	03	
	Semi-skilled or unskilled manual work (for example. machine operator, assembler, postman, waitress, cleaner, labourer)	04	04	04	
	Professional or technical work (for example: doctor, accountant, school teacher, social worker, computer programmer)	05	05	05	
	Manager or administrator (for example company director, manager, executive officer, local authority officer)	06	06	06	
	Clerical (for example: clerk, secretary, telephone operator)	07	07	07	
	Sales (for example: commercial traveller, shop assistant)	04	08	08	
	Other (Please describe) <u>Recode</u> OR Fina Lin	09	09		
\downarrow	(Never had a job)	00	00		
Ъ.	Are they self-employed or do they work for someone else as an employee?				
	(If they are not working now, please answer about their <u>last</u> job)				
	PLEASE TICK ONE BOX FOR EACH PERSON	First 1213 (/) 1 2 0	Second person 1214 (1) 1 2 0	Third person 1215 (/) 1 2 0	

_

<u>1</u>F – 1167/2=1 2 16 How are these persons connected to you? OFFICE **first** Second Third USE PLEASE TICK ALL THAT APPLY person ONLY person person FOR EACH PERSON Name or initial 9= NIA FOR IST PERSON, 2nd PERSON ETC ETC 1216-22 1223-28 1230-38 8.DK ٤., (\mathbf{I}) (1) (\mathbf{I}) 0 = NO SECOND / THIRD PERSON (UNLY AT 123-29 . 1230-36) Spouse or partner Other relative Someone at your work ł Member of the same church Member of the same club or voluntary organisation Neighbour Friend None of these 2.17 Which political party does each person generally support or feel closest to? PLEASE TICK ONE BOX FOR EACH PERSON Third Tirst Second person person person 1239 1237 1238 9. NIA FORISTPERSON, 2nd PERSON ETC ETC 1) (\mathbf{i}) 8.DK 7 : NO SECOND / THIRD PERSON None (ONLY AT 1238 . 1239) Conservative Party Labour Party Liberal Democrats Scottish National Party/Plaid Cymru Some other party Don't know When you discuss politics with this 2.18 person, how often do you disagree? PLEASE TICK ONE BOX FOR EACH PERSON Tirst Second Third person person Derson 9- NIA FOR Ist PERSON 2nd PERSON ETC ETC 1241 1242 1240 (1) (1) (7) 8=DK ... 7 NO SECOND | THIRD PERSON Often disagree (ONLY AT 1241 - 1242) Sometimes disagree Rarely disagree Never disagree Never discuss politics

_1

2 19	EVERIONE PLEASE ANSWER REST OF A Now just a few more questions of If you had to choose among the on the list below, which are the that seem most desirable to you	on differer items he <u>two</u>		of topic	5		OFFICE USE ONLY
	P LEASE TICK ONE BOX IN THE FIR AND ONE BOX IN THE SECOND	ST_ COLUMN		đ	Most lesirable (1243 (√)	Second most desirable 1244 (√)	
	Mainta	ining orde	r in the	nation		1	
2 20	Giving people more say in important political decisions 2 NEW CODE 7 ON 1243 ONLY = MORE THAN 2 CODES TICKED ON COLS 1243 & 1244 Protecting freedom of speech NB 1244 WILL BE BLANK (Can't choose) NA 9 9 20 Please tick one box for each statement to show how						
	much you agree or disagree with	much you agree or disagree with it.					
	PLEASE TICK ONE BOX ON EACH LINE Neither						
					-		
	PLEASE TICK ONE BOX ON EACH LIN 9= N/A FOR EACH COWMAN 8= DK	Agree strongly	Agree	Neithe agree n disagre	or	Disagrae strongly	
à	9= N/A FOR EACH COWMN	Agree	Agree	Agree D	or	÷ _	1245
a b	9=N/A FOR EACH COWMN 8=DK	Agree	Agree	Agree D	or	÷ _	
	9= N/A FOR EACH Command 8= DK	Agree	2	Agree D	or Disagree	÷ _	1245
Ъ	9=N/A FOR EACH COLUMN S=DK	Agree	2	Agree n disagre	or Disagree	÷ _	1245 1246
b c	9:N/A FOF EACH COLUMN S=DK	Agree	2	Agree h disagre	or Disagree	÷ _	1245 1246 1247

			10					I
A-								
2 21a	Many people lean toward a particular party for a long time. although they may occasionally vote for a different party How about you? Do you in general lean toward a particular party? If so, which?					OFFICE USE ONLY		
	PLEASE TICK ONE BOX ONLY		Conser	vative Part	y <u>1</u>			1250
	9=N/A		1	Labour Part	y 2			
	8-DK		Liber	al Democrat	.5			
		Scot	tish Na	tional Part	y [
				Plaid Cymr	. <u> </u>			
			_	Green Part				
			Ât	nother part				
	De			is any part				
		, HOL 186		is any part	,		i	
\mathbf{V}								
ъ.	Taken altogether, how strong do you lean toward this part.							
	PLEASE TICK ONE BOX ONLY							
	9=212		Vi	ery strongl	7			1251
	& = DK		Fair	rly strongl	7			
		Neither :	strongly	nor weakl	기			
			Pa	irly weakl	,			
				Very weakl	y <u>s</u>			
\checkmark								
2.22 Please tick one box to show how much you agree or disagree with the following statements								
	PLEASE TICK ONE BOI ON EACH LINE	Strongly		Weither agree nor	Discourse	Strongly		
, η	= NA FOR EACH COLUMN	Agres	Agree	disagree	DISSELSE	alssilee	CLOOSE	
' &.	It is a good thing for hospitals to be made to compete against each other for patients	1	2	3	•	5	•	1252
b .	It is a good thing for schools to be made to compute against each other for pupils		2	3		5		1253
					Plassa	continue	1.0.0	
						- 514 - 24144	106	

-

, *****

	11	I
IJ-		OFFICE
2 234	To help us plan better in future, please tell us about how long it took you to	USE
	PLEASE TICK ONE BOX ONLY	
	$Q_{=N_1A}$ Less than 15 minutes 1	1254
	Sabk Between 15 and 20 minutes 2	
	Between 21 and 30 minutes	
	Between 31 and 45 minutes	
	Between 46 and 60 minutes	
	Over one hour	
\checkmark		
Ъ	And on what date did you fill in the questionnaire?	1255-58
	PLEASE WRITE IN OI- 31 OF 08 1992	
	$\begin{array}{c} DAY & MONTH \\ QQ = \lambda \Lambda & QQ = \lambda \Lambda \end{array}$	
	(1259-1260	
	IF TWO ANSWERS ON EITHER COL 1243 OR 1244 COTHER	
	Col. BLANTE, CODES ARE To BE TRANSFERRED TO	
	THANK YOU VERY MUCH FOR YOUR HELP WILL BE BLANK)	
	Please keep the completed questionnaire for the interviewer if he or she has arranged to call for it. Otherwise, please post it <u>as soon as possible</u> in the pre-paid addressed envelope provided.	

SN:2981

Head Office 33 NORTHAMPTON SQUARE LONDON ECTV OAX Triphene (171 250 1866



Field and DP Office BRENTWOOD ESSEX Nonhern Full Office DARIJNGTON CO. DURHAM

BRITISH GENERAL ELECTION STUDY 1992 (NEW SAMPLE)

P.1151 (E & W)

ADDRESS RECORD FORM

April 1992

Serial No 101-04

P 1185 (SCOTLAND)

NAME AND ADDRESS

Telephone number

Card 105-06 Field area 107 Sample point 108-10 Standard Region 111-12 OPCS Constit No 113-15 Old OPCS Constit No 118-18 PA Constit No 119-21 Old PA Constit No 122-24 BLANK 125-27

Interviewer Name . .

- -- - -

-

.

	. (ind N	uzber		
Γ			I		128-31

		CALLS	RECOR	D (Not	e <u>all</u>	calls,	even	if no	reply;)		THC
CALL NUMBER	01	02	03	04	05	06	07	08	09	10	11	12
TIME OF DAY:								l				
Up to noon	1	1	1	1	1	1	1	1	1	1	1	1
1201-1400	2	2	2	2	2	2	2	2	2	2	2	2
1401-1700	3	3	3	3	3	3	3	3	3	3	3	3
1701-1900	4	4	4	4	4	4	4	4	4	4	4	4
1900 or later	5	5	5	5	5	5	5	5	5	5	5	5
DATE 1) Day (Mon = 1, Tues = 2 stc)												
ii) Date												
iii) Month	0	0	0	0	0	0	0	0	0	0	0	0
EXACT TIME OF Call												
NOTES			<u></u>									
												ľ

COMPLETE AS FAR AS FINAL OUTCOME RING FTHAL. IS THIS ADDRESS TRACEABLE, RESIDENTIAL AND OCCUPIED? 1. OUTCOME CODE Yes GO TO Q.3 No B ANSWER Q.2 134-35 IF NO AT Q.1 WHY NOT? Insufficient address (call office before returning) 2 01 Not traced (call office before returning) 02 END 03 Not yet built/not yet ready for occupation Derelict/demolished ٨ ATTEMPT TO TRACE В ELECTOR Empty CODE OUTCOME AT Q.6 C Other (please give details) IT TES AT Q.1 SEEK CONTACT WITH RESPONSIBLE ADULT AT ADDRESS 3. Contact made ANSWER Q.4 ۸ B Contact not made with responsible adult RING CODE -> 23* END IT CONTACT HADE INTRODUCE YOURSELF AND (TRY TO) LOCATE NAMED ELECTOR 4 Information obtained about named elector ANSWER Q.5 Information refused B RING CODE -> 24* END IT INFORMATION OBTAINED IS THE NAMED ELECTOR STILL AT THIS ADDRESS? 5 GO TO Q.7 Yes A В ANSWER Q.6 No IF NO AT Q.5 (OR CODES 04-08 AT Q.1) WHY IS NAMED ELECTOR NO LONGER AT ADDRESS? 6 Moved locally - new address/tel no. known GO TO Q.12 32) Moved away from area - new address/tel no. known 33 Moved - new address or area not known 34 Dead 35 Emigrated/permanently out of the country END No information as to named elector's whereabouts/not known at address. CODE Derelict/demolished 36 Empty 37 NB. NO SUBSTITUTE MAY BE TAKEN

7.	OUTCOME OF INTERVIEW ATTEMPTS ONE CODE OWLY	EING FIKAL OUTCOME CODE 134-35*
	<u>Interview obtained</u> - Full - Partial	1 5
	No interview obtained	
	- No contact with named elector after 4+ calls	71 ,
	- Personal refusal by named elector	72
	- Proxy refusal (on behalf of named elector)	73
	- Broken appointment, no recon act	74 ANSWER
	- Ill at home during survey period	75 > Q.8a-c
	~ Away/in hospital during survey period	76
	- Named elector senile/incapacitated	77
	- Inadequate English	78
i	Other reason (WRITE IN)	79 '
	MB. NO SUBSTITUTE MAY BE TAKEN	
	IF NO INTERVIEW OBTAINED	1
	GIVE FULL REASON FOR OUTCOME CODES 71-79	
8.		
		1
Ъ.	. AND RECORD WHAT INFORMATION YOU CAN ABOUT THE NON-RESPONDENT'S GENDER	136
	Man 1	
	Woman 2 ASK c) Couldn't find out 8	
		1
_		137
с.	. AND AGE. 18-34 1 35-64 2 COMPLETE	
	65+ 3 RESPONSE	
	Couldn't find out 8 FORM	
		1
		Í
]		
I	•	110

- -----

DNE CODE DNLY	. return it attached to the main questionnaire	
to c	collect it and return it separately from the main questionnaire	
	to ask the respondent to post it back to the office	ANSWER Q.10
	Not expected (SAY WHY NOT)	6
ENGTH OF MAIN IN WRITE IN FROM EN	NTERVIEW ND OF QUESTIONNAIRE)	Minutes Q.11
TABLE ADDRESS/A	DDITIONAL INFORMATION TO HELP WITH FUTUR	E CONTACTS
lease write in	below any information the respondent giv	es about a stable
contact him or h	the number, or any other information which ther in the future. (For instance, a related is likely to move.)	, may help to
contact him or h if the responden	le number, or any other information which ler in the future. (For instance, a rela	, may help to
contact him or h if the responden Contact person Relationship to	le number, or any other information which ler in the future. (For instance, a rela	, may help to
contact him or h if the responden Contact person. Relationship to named elector.	le number, or any other information which ler in the future. (For instance, a rela	, may help to
contact him or h if the responden Contact person Relationship to named elector	le number, or any other information which ler in the future. (For instance, a rela	, may help to
contact him or h if the responden Contact person Relationship to named elector	le number, or any other information which ler in the future. (For instance, a rela	, may help to
contact him or h if the responden Contact person Relationship to named elector	le number, or any other information which ler in the future. (For instance, a rela	, may help to
contact him or h if the responden Contact person Relationship to named elector	le number, or any other information which ler in the future. (For instance, a rela	, may help to
contact him or h if the responden Contact person Relationship to named elector Stable address	le number, or any other information which ler in the future. (For instance, a rela	, may help to
contact him or h if the responden Contact person Relationship to named elector Stable address Telephone No	le number, or any other information which ler in the future. (For instance, a rela	, may help to
contact him or h if the responden Contact person Relationship to named elector Stable address Telephone No Other	le number, or any other information which ler in the future. (For instance, a rela	, may help to

•

	ADDRESS	
	1	
	.AND/OR	
	NEW TEL.	
	NO	• PHONE NO
1	AND ANY	
	OTHER INFORMATION	
	L	
		ew address local), transfer sampled elector's name, address
		ew address local), transfer sampled elector's name, address ^{O.} to a new <u>pink</u> ARF and follow the person up <u>yourself</u> .
	and serial no	ew address local), transfer sampled elector's name, address
	and serial no IF CODE 32 (no	to a new <u>pink</u> ARF and follow the person up <u>yourself</u> .
	and serial no IF CODE 32 (no	w address local), transfer sampled elector's name, address to a new <u>pink</u> ARF and follow the person up <u>yourself</u> .
	and serial no IF CODE 32 (no	w address local), transfer sampled elector's name, address to a new <u>pink</u> ARF and follow the person up <u>yourself</u> .
	and serial no IF CODE 32 (no	w address local), transfer sampled elector's name, address to a new <u>pink</u> ARF and follow the person up <u>yourself</u> .
	and serial no IF CODE 32 (no	w address local), transfer sampled elector's name, address to a new <u>pink</u> ARF and follow the person up <u>yourself</u> .
	and serial no IF CODE 32 (no	w address local), transfer sampled elector's name, address to a new <u>pink</u> ARF and follow the person up <u>yourself</u> .
	and serial no IF CODE 32 (no controller as	aw address local), transfer sampled elector's name, address to a new <u>pink</u> ARF and follow the person up <u>yourself</u> . How address outside area), return this form to your field <u>soon as possible</u> .
	and serial no IF CODE 32 (no controller as What to do y	w address local), transfer sampled elector's name, address to a new <u>pink</u> ARF and follow the person up <u>yourself</u> . w address outside area), return this form to your field <u>soon as possible</u> .
	and serial no IF CODE 32 (no controller as What to do way If you ob	with the ARF
	and serial no IF CODE 32 (no controller as What to do w • If you ob in a sepan • If you do	with the ARF state envelope from the questionnaire(s) relating to this person on t obtain an interview with the named elector, complete all
	and serial no IF CODE 32 (no controller as What to do w • If you ob in a sepan • If you do you can ob	with the ARF state envelope from the questionnaire(s) relating to this person on to btain an interview with the named elector, complete all f the ARF and return it to the Field Office as soon as you
	and serial no IF CODE 32 (no controller as What to do w • If you ob in a sepan • If you do	with the ARF state envelope from the questionnaire(s) relating to this person on to btain an interview with the named elector, complete all f the ARF and return it to the Field Office as soon as you
	<pre>and serial no IF CODE 32 (nd controller as what to do w If you ob in a sepan If you do you can op possibly do </pre>	waddress local), transfer sampled elector's name, address to a new pink ARF and follow the person up yourself. waddress outside area), return this form to your field <u>soon as possible</u> . with the ARF otain an interview with the named elector please return the ARF rate envelope from the questionnaire(s) relating to this person o not obtain an interview with the named elector, complete all f the ARF and return it to the Field Office <u>as soon as you</u> <u>can</u> . UST BE RETURNED TO THE FIELD OFFICE IN ORDER FOR YOUR WORK TO

5

-

•

Coding instructions for British Election Studies - p.1151/1185/1155

p1151/1185/1155

Notes for coding newspapers at q. 2a,b

The following papers are all <u>daily morning</u> newspapers, and so should be coded '15', and final listed with serial numbers.

Please <u>delete</u> any mentions of evening newspapers (eg. Liverpool Echo) or free sheets. Please TAB any other newspapers that come up as 'Others', as they need to be checked to make sure that they are daily morning newspapers.

Birmingham Post Daily Post Dundee Courier Eastern Daily Press Liverpool Post Newcastle Journal Western Daily Press Western Mail Western Morning News Yorkshire Post

· 113 *

p1151/1185

. -

7b. Why respondent didn't (manage to) vote

Filter condition: 241/2

Up to five answers on cols. 242-51

Ol <u>Deliberately abstained</u> - ie. in protest eg. didn't like choices; all the same; no party/candidate worth voting for; unhappy with present policies/leadership of preferred party etc.; no party had issues or policies important to me/the country.

Mutually exclusive with code 07 which must reflect genuine <u>undecidedness</u>; code 01 refers to deliberate <u>decision</u> not to vote, as <u>protest</u>.

- 02 <u>Work prevented me</u> eg. shiftwork, worked late; long hours etc.
- 03 <u>Sickness prevented me respondent</u> was ill/in poor health

(Code 05 should be used where reason given is illness of other household members; 03 if for reasons of respondent's own ill-health)

04 <u>Away on election day</u> eg. on holiday; out of town; away on business; including didn't know/too late about arranging postal vote.

(Code 04 refers to <u>temporary</u> reasons for being absent on election day; cf. code 10 which relates to <u>movers</u>, ie. people who were no longer living at old address on election day)

05 Other commitments/no time eg. illness in household; child care; just too busy etc.

(cf. note at Code 03)

06 <u>Couldn't be bothered/not interested</u> eg. didn't care who won; makes no difference to respondent; doesn't help respondent personally.

(Whereas code 05 refers to people who thought they were objectively <u>too</u> <u>busy</u> to vote, code 06 refers to people being <u>uninterested</u> in voting, who didn't "make time" to vote)

07 <u>Couldn't decide between parties or candidates - ambivalent, undecided</u> eg. liked/disliked some policies of each/both parties; couldn't support usual party but couldn't bring self to vote for another party.

(cf. note at code 01)

08 <u>Vote wouldn't have affected who won</u> eg. already knew who would win; respondent's choice had no chance of winning (nationally or in constituency)

_

CONTINUED.

· 114 ~ `

PUS1/1185

~

- 3
- 09 <u>Religious reasons for not voting</u> eg. policy or particular religion not to vote (Jehovah's Witnesses etc); polling day was religious festival etc.
- 10 <u>Respondent had moved</u> including therefore not on (new area) electoral register; needed postal vote <u>because of moving</u> etc. (See note at code 04)
- 11 Polling card/polling station problem eg. didn't receive or lost polling card; went to usual polling station but not registered there etc.
- 12 <u>Never vote</u>/ have never voted in my life Must be explicit mention of respondent's <u>habitual</u> pattern of not voting. May be coded in addition to other codes, eg. if never votes because of lack of interest <u>both</u> codes 06 and 12 should be coded.
- 97 <u>Other answers</u> include "no particular reason" for not voting. TAB AND LIST WITH SERIAL NUMBER
- 98 Don't know
- Code only if no other code used
- 99 <u>Not answered</u>

⁷⁶ continued

p1151/1185 Qs. A35-39; B40-42

p1155 Qs. 23,27,28,31,32

Reasons why respondent did not complete scales

One code on column 380 (pl151/1185) / 541 (pl155)

- * Refers to general reasons for not completing <u>all</u> scales. <u>Not</u> to be used if only <u>particular</u> scales are not answered.
- * If column 380 / 541 is coded, all scale question columns should be blank
- 0 Bookiet incorrectly completed eq: multicoded
- 1 Wrong version of scale booklet used (ie. Scottish booklet in England or vice versa)
- 2 <u>Respondent partially sighted/unwell/too old</u> Scales not completed on <u>health</u> grounds, whether or not interviewer asked or just assumed.
- 3 <u>Respondent's English was not adequate</u> Does not include difficulties with <u>reading</u>, but with English language.
- 4 Respondent has reading difficulties: could not understand what he or she was supposed to do Scales not completed because respondent could not read, was mentally handicapped, could not understand nature of task etc. All mentions of inability to <u>understand</u> or <u>read</u>.
- 5 <u>Respondent "not capable"</u> All general mentions that respondent would be <u>unable</u> to do scales but where no specific reasons (codeable to 1, 2 or 3) were given.
- 6 <u>Respondent not asked scales</u> Mentions <u>not</u> codeable under 1-4 above, where interviewer made judgement not to ask respondent: due to lack of time, fear that respondent would terminate interview etc.
- 7 <u>Respondent refused/terminated interview etc</u> Refusals, 'cancellations' of interview etc.
- 8 <u>Other answer</u> Other reason given, but not codeable above
- 9 No reason given Scales are blank but no reason given by interviewer (check front of questionnaire, scale booklet etc.)

NB. If more than one reason given, code highest on list.

p1151/1185

•

Q.902 Reasons why no details of father's job obtained

- NB. 711/1 should be coded if no details of father's job
 - If 711 is blank and there are no details, please code 711/1

If 711/1 code one of the following on column 712. If necessary, transfer answer from Q.901.

Col. 712

- 1 No details of father's job, but <u>no reason given</u> by interviewer
- 2 Father <u>dead/deceased</u> when respondent aged 14
- 3 Parents <u>separated</u> / father <u>not living with family</u> (hence respondent did not know his job)
- 4 <u>Did not know father</u>
- 5 Father permanently sick hence no job; father never had a job
- 6 Father <u>retired</u>
- 7 Can't remember / Don't know
- 8 Other answers
- 9 Respondent <u>refused</u> to give details (ie. not blank, but note that respondent refused information)

p1151/1185 Q. 916, 917

p1155 Q. 314, 315

Notes for coding other religions (Codes 10, 11 and 17)

First, you need to distinguish between <u>Other Protestant</u> (code 10) and <u>Other</u> <u>Christian</u> (code 11).

<u>Other Protestant</u> should include members of any church that separated from the Catholic church in the 16th century, or any church, chapel or group that separated from a church that itself separated from the Catholic church in the 16th century. In practice, this means any <u>Western</u> christian church that is not Catholic.

Also included would be people who say 'Protestant', but do not name any specific church or denomination.

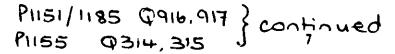
So included under 'Other Protestant' should be any of the following (which should also be listed with serial numbers):

Apostolic church Church of Christ Church of Nazarene Christadelphians Christian Scientist English Church Mission Evangelical; Evangelical Christian German Evangelist House Church Movement Independent Chapel Irish Free Church Jehovah's Witness Lutheran Moravian Mormon Non-conformist Pentecostal Salvation Army Society of Friends/Quakers Unitarian

NB. Please TAB any other answers so that we can add them to this list

Codes like 'Independent Methodist' should be coded under 'Methodist', code 05. Varieties of Presbyterian should be coded under 04 or 08.

continued ...



Other Christian (code 11) should include any of the ORTHODOX churches, that is churches which developed separately from the Catholic church, or split from it before the 16th Century, and are either the <u>Eastern</u> or <u>Greek</u> branches of Christianity.

So included in this category would be:

Greek Orthodox Russian Orthodox Serbian Orthodox

NB. Please TAB any other answers so that we can add them to this list. All other answers should be final listed with serial number.

The final category, <u>Other non-Christian</u> can include other clearly non-Christian religions. Examples include:

Baha'ı Believer in God, but not Christian Humanist Satanist Spirit worship Wicca, or white witchcraft

Again, please TAB any other answers so they can be added to this list. Final list all other answers with serial number.

NB. There is a code for Christian - no denomination - code Ol

•

BRITISH GENERAL ELECTION STUDY 1992

CROSS-SECTION NEW SAMPLE

<u>CODEBOOK</u>

June 1993

NOTES TO USERS OF THIS CODEBOOK

The 1992 British Election Study cross-section survey is a nationally representative probability sample interviewed following the 1992 General Election.

In 1992, the representation of Scottish electors in the sample was boosted substantially to enable more detailed investigation of voting behaviour in Scotland than is usually the case in BES surveys. In addition a Scottish module of questions particularly relevant to understanding political behaviour in Scotland was included in the questionnaire. This was made possible by an additional grant by the ESRC to Jack Brand and James Mitchell at the University of Strathclyde.

The issued sample contained 5,232 names drawn from the Electoral Registers; 3,816 in England and Wales, and 1,416 in Scotland. 3,534 respondents completed face-to-face interviews (2,577 in England and Wales, 957 in Scotland) and 3,304 returned the self-completion supplement (2,425 and 889 respectively).

The weighting variable WTFACTOR downweights the over-representation of Scots in the sample to a nationally representative *British* sample. The weighting variable also weights the number of respondents in each Standard Region to the proportions of registered electors in each Region. It is essential, therefore, in analysis to weight the sample using the variable WTFACTOR. The marginal distributions included in the Codebook are all weighted - and thus `British' - frequencies, with the exception of those in the section included for the separate ARF data file.

Users of the dataset should refer to *The British General Election Study 1992: Technical Notes* for further details about the survey, the dataset, weighting, variable names, and so on. Copies of the *Technical Notes* are available from the ESRC Data Archive. In addition, SCPR's *Technical Report* provides further information about the survey, data preparation and occupation coding.

This Codebook lists each of the variables on the 1992 BES cross-section SPSS system file, together with their card/column location on the ascii data file, the questions asked and response categories (in summary form where necessary), the response codes and the weighted marginal distributions. It begins with items from the Address Record Form, then the face-to-face interview questionnaire including the Scottish module and classification section, and finally the self-completion supplement. Included after this is a list of variables on the separate ARF datafile containing both unproductive and productive cases, with unweighted marginals. Appended to the end of the Codebook is a set of additional notes.

At various points in the survey, questions were asked of subsamples of respondents while others were routed past such questions. On a small number of variables more than one filter operated simultaneously. Cases which were filtered out (or skipped) are defined as -1 (or -2 or -3) and are labelled "Skip" and the reason for this skip given (as space permits).

A split-sample experiment was conducted to find out whether or not there was a question-order effect according to whether respondents were asked first about their vote and then about their party identification or vice versa (see Heath and Pierce, 1992). Respondents with even serial numbers were asked the question on party identification before being asked about their vote, whereas respondents with odd serial numbers were asked the question on party identification afterwards. Thus this series of questions appears twice in the questionnaire, with the following question numbers:

	Even serial numbers	Odd serial numbers	Derived variables
Party identification	Аба	B13a	PARTYID
[if no Party Id] closer to which party?	A6b	B13b	PTYCLS

Strength	of	Party	Id	Абс	B13c	IDSTRNG

Main aim of party A6d B13d COMPROM

The derived variables PARTYID and so on combine the responses of the two halfsamples. These derived variables should be used in analysis.

The two versions of the scale questions in the face-to-face interview questionnaire were likewise asked of split-halves of the sample. Questions A35 to A39, which have been asked in previous BES surveys, were asked of respondents with even serial numbers; the new international scale questions, B40 to B42, were asked of those with odd serial numbers.

There are a number of derived variables on the dataset. These are of two types. First, some variables have been added to the ascii data file which do not appear on the questionnaires; some of these have been derived from existing survey variables for the convenience of users, such a compressed versions of occupational classifications, a few others have been added to the dataset, such as the official turnout data as noted below. Second, some further derived variables are created in the SPSS set-up file.

Details of derived variables of the first type are included in this Codebook: column location, coding and labels. They appear in their logical order in the data, such as immediately after the survey variable of which they are a recode, rather than their actual location on the datafile. Their variable name is marked with an "*". For additional notes on these variables, in the order in which they appear in the data file, see Note C. For further details of their construction see the *Technical Report*.

A list of derived variables of the second type, those created in the SPSS set-up file, appears in Note D. For details of the method of their construction, see the set-up file.

Note that the variable TURNOUT is derived from data obtained independently of the survey from records held in the Lord Chancellor's Office.

The 1992 BGES is a collaborative venture between Nuffield College, Oxford, and Social and Community Planning Research. It was directed by Anthony Heath, Roger Jowell, John Curtice, Lindsay Brook, Bridget Taylor and Gillian Prior. It was funded jointly by the Economic and Social Research Council (grant numbers Y303253001 and Y304253011), the Sainsbury Family Charitable Trusts and the Joint Unit for the Study of Social Trends. This Codebook was prepared by Bridget Taylor and Joan Senior at Nuffield College.

CARD/ COLUMN NUMBER	QUESTION NUMBER/ VARIABLE NAME	QUESTION	CODES	WEIGHTED MARGINALS
NEW SAMP	LE: ADDRESS	RECORD FORM		
101-4	Serialno	Respondent Serial Number	As keyed	
107	ARFC	SCPR Field Area	1-9 Single digit entry	
111-12	ARFE	Registrar General's Standard Region	<pre>1 North 2 North-West 3 Yorkshire & Humbersid 4 West Midlands 5 East Midlands 6 East Anglia 7 South West 8 South East 9 Greater London 10 Wales 11 Scotland</pre>	161 321 257 270 208 106 245 546 330 149 264
113-15	ARFF	OPCS Constituency Number	As keyed	
116-18	ARFG	Old OPCS Constituency Number	As keyed	
119-21	ARFH	Press Association Constituency Number	As keyed	
122-24	ARFI	Old Press Association Constituency Number	As keyed	
132-33	ARFK	Number of calls at address	As keyed	
134-35	ARF1	Outcome code	51 Full interview obtained	2855
138	ARF9	How self-completion questionnaire is being returned	 Plan: with interview questionnaire Plan: interviewer collect later Plan: respondent post back later Actual: interviewer returned later Actual: respondent returned later Not expected 	2061 17 64 393 222 99
139-41	ARF10	Length of face-to-face interview	As keyed	
142	ARF12c	Respondent moved address ?	1 Respondent moved once	59
CARD/ COLUMN NUMBER	QUESTION NUMBER/ VARIABLE NAME	QUESTION	CODES	WEIGHTED MARGINALS
143-47	WtFactor*	Weighting factor	As keyed	

1/49 on ARF	Turnout*	Official turnout (Lord Chancellor's	1 Voted personally 2 Didn't vote, no	2274
data file	eOffice)		information	398
			3 Not on register	-
			4 Voted by proxy	2
			5 Dead	-
			6 Constituency register	
			unavailable	126
			7 PD/Ward register	
			unavailable	20
			8 Elector not identified	-
			9 Voted by post	36

FACE-TO-FACE INTERVIEW QUESTIONNAIRE

208-10	Area	Constituency of sample point	As keyed
208-10	Ward	Ward of sample point	As keyed
208-10	PollDist	Polling district of sample point	As keyed
211-14	Strttime	Time interview started	As keyed (24 hour clock)

I POLITICAL INTEREST

QUESTION

NUMBER/

VARIABLE NAME

CARD/

COLUMN

NUMBER

222	V1	How much did you care which party won the	1 Cared a good deal 2 Didn't care very	2169
		recent general	much	671
		election	9 Not answered	9
223	V2a	Do you regularly read	1 Yes	1894
		one or more daily	2 No	960
		morning newspapers ?	9 Not answered	1

224-25	V2b.1	(If V2a Code 1)
		Which daily morning
		newspaper do you read
		<u>most often</u> ?

QUESTION

2 No 9 Not answered	960 1
-1 Skip, not read paper 1 (Scottish) Daily	960
Express	179
2 Daily Mail	258
3 Daily Mirror/Record	467
4 Daily Star	64
5 The Sun	380
6 Today	52
7 Daily Telegraph	164
8 Financial Times	7
9 The Guardian	70
10 The Independent	77
CODES	WEIGHTED

MARGINALS

The Times	49 11
The Glasgow Herald	16
Press and Journal	16
Other Scottish/Welsh	
regional or local daily	
morning paper (write in)	78
Other (write in)	1
More than one	
	The Scotsman The Glasgow Herald Press and Journal Other Scottish/Welsh regional or local daily morning paper (write in) Other (write in)

			paper named 99 Not answered	5 3
226-27	V2b.2	(If V2a Code 1) Which do you read <u>next most</u> often ?	 -1 Skip, not read paper 1 (Scottish) Daily Express 2 Daily Mail 3 Daily Mirror/Record 4 Daily Star 5 The Sun 6 Today 7 Daily Telegraph 8 Financial Times 9 The Guardian 10 The Independent 11 The Times 12 The Scotsman 13 The Glasgow Herald 14 Press and Journal 15 Other Scottish/Welsh regional or local daily morning paper (write in) 16 Other (write in) 17 More than one named 0 No second paper named 9 Not answered 	960 61 78 113 44 118 23 58 14 33 48 22 5 10 5 30 3 5 601 624
228	V3a	(If V2a Code 1) How often do you read (newspaper read <u>most</u> <u>often</u>) ?	 -1 Skip, not read paper 1 Every day 2 4 or 5 days a week 3 2 or 3 days a week 4 1 day a week or less 5 More than one named at Q2 9 Not answered 	960 1475 219 159 27 5 10
229	V3b	(If V2b.2 01-17) How often do you read (newspaper read <u>next</u> <u>most</u> often) ?	 -2 Skip, no second paper -1 Skip, not read paper 1 Every day 2 4 or 5 days a week 3 2 or 3 days a week 4 1 day a week or less 	601 960 204 93 207 148
CARD/ COLUMN NUMBER	QUESTION NUMBER/ VARIABLE NAME	QUESTION	5 More than one CODES	WEIGHTED MARGINALS
			named at Q2 9 Not answered	5 636
230	V3c	(If V2a Code 1) Which political party	-1 Skip, not read paper 0 Did not favour	960
		did (newspaper read <u>most</u> often) favour	a political party 1 Favoured the	319
		in this election ?	Conservative Party 2 Favoured the Labour Party	933 467
			3 Favoured the Liberal Democrats	407
			4 Favoured the SNP/Plaid Cymru	10
			5 More than one named at Q2	5
				5

			7 Favoured another party 8 Don't know 9 Not answered	2 139 4
231	V3d	(If V2b.2 01-17) Which political party did (newspaper read <u>next most</u> often) favour in this election ?	 -2 Skip, no second paper -1 Skip, not read paper 0 Did not favour a political party 1 Favoured the Conservative Party 2 Favoured the 	601 960 89 306
			Labour Party 3 Favoured the Liberal Democrats 4 Favoured the	125 7
			SNP/Plaid Cymru 5 More than one	6
			named at Q2 7 Favoured another party 8 Don't know 9 Not answered	5 1 115 639
232	V3e	(If V2a Code 1) Leading up to a general election, how much attention do you pay to articles about politics and the election campaign ?	<pre>-1 Skip, not read paper 1 A great deal 2 Quite a bit 3 Some 4 A little 5 None 8 Don't know 9 Not answered</pre>	960 164 322 542 551 310 2 4
233	V4	Which do you think would generally be better for Britain nowadays: to have a government by one	 A government formed by one political party on its own A government formed by two political parties 	1678
CARD/ COLUMN NUMBER	QUESTION NUMBER/ VARIABLE NAME	party or a coalition ? QUESTION		965 WEIGHTED IARGINALS
			8 Don't know 9 Not answered	200 13
II	VOTING/PAR	TY PREFERENCE		
234	V5	Serial number: even/ odd (interviewer code)	1 Even, ask A version 2 Odd, ask B version	1428 1428
235-6	VA6a	(Even serial nos.) Generally speaking, what do you think yourself as (political parties) ?	01 Conservative 02 Labour 03 Liberal Democrat 04 Scottish National Party 05 Plaid Cymru 06 Green Party 07 Other 08 National Front/BNP/ British Movement 09 Communist Party 10 Socialist 11 Floating voter	611 450 172 26 1 5 1 - - 1

7

			00 None/No 97 Refused to disclose 98 Don't know 99 Not answered	137 3 17 3
237-38	VA6b	(Even serial nos.) (If VA6a 00 or 98) Do you think of yourself as closer to one party ? Which ?	<pre>-1 Skip, party identifier 01 Conservative 02 Labour 03 Liberal Democrat 04 Scottish National Party 05 Plaid Cymru 06 Green Party 07 Other 08 National Front/BNP/ British Movement 09 Communist Party 10 Socialist 11 Floating voter 00 None/No 97 Refused to disclose 98 Don't know 99 Not answered</pre>	1266 37 28 12 1 - - 2 - - - - - - - - - - - - - -
239	VA6c	(Even serial nos.) (If VA6a 01-10 or VA6b 01-10) How strong (name party at a or b) are you ?	-1 Skip, no party/refused 1 Very strong 2 Fairly strong 3 Not very strong 8 Don't know	74 255 634 449 4
CARD/ COLUMN NUMBER	QUESTION NUMBER/ VARIABLE NAME	QUESTION	CODES WEI MARG	GHTED SINALS
			9 Not answered	12
240	VA6d	(Even serial nos.) (If VA6a 01-10 or VA6b 01-10) Which of these two statements comes closest to your own view (name party at a or b) ?	-1 Skip, no party/refused 1 Main aim of (party) should be to win votes, even if it compromises what it stands for 2 Main aim or (party) should be to campaign for what it stands for even if it loses votes 3 Other 4 In between/bit of both 5 Depends 6 Neither 8 Don't know 9 Not answered	74 165 1113 7 3 2 - 49 14
241	V7a	Did you manage to vote in the general election?	1 Yes 2 No 9 Not answered	2498 356 2
	V7b	(If V7a Code 2) Why was that ? Any other reason ?		
1307	V7b.1	Why didn't vote: Deliberately abstained	-1 Skip, voted 1 Reason didn't vote 0 Not reason didn't vote 99 Not answered	2498 35 317 6

1308	V7b.2	Why didn't vote: Work prevented me	-1 Skip, voted 1 Reason didn't vote 0 Not reason didn't vote 99 Not answered	2498 26 325 6
1309	V7b.3	Why didn't vote: Sickness prevented me	-1 Skip, voted 1 Reason didn't vote 0 Not reason didn't vote 99 Not answered	2498 56 295 6
1310	V7b.4	Why didn't vote: Away on election day	-1 Skip, voted 1 Reason didn't vote 0 Not reason didn't vote 99 Not answered	2498 76 276 6
1311	V7b.5	Why didn't vote: Other commitments/ no time	-1 Skip, voted 1 Reason didn't vote 0 Not reason didn't vote 99 Not answered	2498 29 322 6
CARD/ COLUMN NUMBER	QUESTION NUMBER/ VARIABLE NAME	QUESTION	CODES	WEIGHTED MARGINALS
1312	V7b.6	Why didn't vote: Not bothered/not interested	-1 Skip, voted 1 Reason didn't vote 0 Not reason didn't vote 99 Not answered	2498 61 291 6
1313	V7b.7	Why didn't vote: Undecided which party	-1 Skip, voted 1 Reason didn't vote 0 Not reason didn't vote 99 Not answered	2498 24 328 6
1314	V7b.8	Why didn't vote: Vote wouldn't affect who won	-1 Skip, voted 1 Reason didn't vote 0 Not reason didn't vote 99 Not answered	2498 26 326 6
1315	V7b.9	Why didn't vote: Religious reasons	-1 Skip, voted 1 Reason didn't vote 0 Not reason didn't vote 99 Not answered	2498 9 242 6
1316	V7b.10	Why didn't vote: Had moved from where registered	-1 Skip, voted 1 Reason didn't vote 0 Not reason didn't vote 99 Not answered	2498 10 342 6
1317	V7b.11	Why didn't vote: Polling card/station problem	-1 Skip, voted 1 Reason didn't vote 0 No reason didn't vote 99 Not answered	2498 14 338 6
1318	V7b.12	Why didn't vote: Never vote	-1 Skip, voted 1 Reason didn't vote 0 Not reason didn't vote 99 Not answered	2498 11 341 6
1319	V7b.13	Why didn't vote: Other answers	-1 Skip, voted 1 Reason didn't vote	2498 15

			0 Not reason didn't vote 99 Not answered	337 6
252	V8	(If V7a Code 1) How long ago did you decide to vote the way you did ?	 -1 Skip, didn't vote 1 A long time ago 2 Sometime last year 3 Sometime this year 4 During the election campaign 8 Don't know 9 Not answered 	358 1486 167 240 595 1 8
253 CARD/ COLUMN NUMBER	V9a QUESTION NUMBER/ VARIABLE	(If V7a Code 1) Which party did you vote for in the general election ? QUESTION		358 1106 830 415 WEIGHTED MARGINALS
	NAME		<pre>04 Scottish National Party 05 Plaid Cymru 06 Green Party 07 Other 08 National Front/BNP/ British Movement 97 Refused to disclose 98 Don't know 99 Not answered</pre>	52 5 8 6 1 62 12
254-55	V9b	(If V9a Code 01-08) During the election campaign did you <u>seriously think</u> you might vote for another party ?	 -2 Skip, refused to disclose vote -1 Skip, didn't vote 1 Yes 2 No 9 Not answered 	62 358 600 1721 114
256-57	V9c	(If V9a Code 01-08) If <u>two</u> votes, which party would you have put as your second choice ?	 -2 Skip, refused to disclose vote -1 Skip, didn't vote 01 Conservative 02 Labour 03 Liberal Democrat 04 Scottish National Party 05 Plaid Cymru 06 Green Party 07 Other 08 National Front/BNP/ British Movement 00 None 97 Refused to disclose 98 Don't know 99 Not answered 	62 358 298 256 1215 60 16 95 18 18 1 263 108 106
258	V10a	(If V7a Code 1) Which of the following comes <u>closest</u> to the main reason you voted for the party you chose ? (Card)	 Skip, didn't vote Always vote that way Thought it was the best party Preferred another party which had no chance of winning this constituency 	358 595 1605 208

			<pre>4 Other (write in) 5 Against party/ candidate 6 Candidate, not party 7 Tactical voting 8 None of these/ don't know 9 Not answered</pre>	23 18 9 8 25 7
CARD/ COLUMN NUMBER	QUESTION NUMBER/ VARIABLE NAME	QUESTION		WEIGHTED IARGINALS
259-60	V10b	(If V10a Code 3) Which was the party you <u>really</u> preferred ?	 -2 Skip, not preferred party no chance -1 Skip, didn't vote 01 Conservative 02 Labour 03 Liberal Democrat 04 Scottish National Party 05 Plaid Cymru 06 Green Party 07 Other 08 National Front/BNP/ British Movement 97 Refused 98 Don't know 99 Not answered 	2290 358 34 59 86 5 2 8 5 - 2 3 4
261	V11	Which view comes <u>closer</u> to your own - voting system should be changed to allow smaller parties to get fairer share of MPs, or, should keep present system to produce effective government	<pre>1 Should change voting system 2 Keep it as it is 8 Don't know 9 Not answered ; ?</pre>	928 1710 211 6
262	V12	Serial number: even/odd (Interviewer code)	1 Even, ask A version 2 Odd, ask B version	1428 1428
263/4	VB13a	(Odd serial nos.) Generally speaking, what do you think of yourself as (political parties) ?	<pre>01 Conservative 02 Labour 03 Liberal Democrat 04 Scottish National Party 05 Plaid Cymru 06 Green Party 07 Other 08 National Front/BNP/ British Movement 09 Communist Party 10 Socialist 11 Floating voter 00 None/No 97 Refused to disclose 98 Don't know 99 Not answered</pre>	593 440 163 26 3 4 3 - 2 3 4 133 10 31 13
265/6	VB13b	(Odd serial nos.) (If VB13a 00 or 98) Which of the following parties do you feel a little closer to ?	 -1 Skip, party identifier 01 Conservative 02 Labour 03 Liberal Democrat 04 Scottish National Party 	1237 30 16 21 1

			06 Green Party	2
CARD/ COLUMN NUMBER	QUESTION NUMBER/ VARIABLE NAME	QUESTION	CODES	WEIGHTED MARGINALS
			07 Other 08 National Front/BNP/ British Movement 09 Communist Party 10 Socialist 11 Floating voter 00 None 97 Refused to disclose 98 Don't know 99 Not answered	- - 1 74 1 9 36
267	VB13c	(Odd serial nos.) (If VB13a 01-10 or VB13b 01-10) How strong (name party at a or b) are you ?	-1 Skip, no party 1 Very strong 2 Fairly strong 3 Not very strong 8 Don't know 9 Not answered	94 282 615 397 4 36
268	VB13d	(Odd serial nos.) (If VB13a 01-10 or VB13b 01-10) Which of these two statements comes closest to your own view (name party at a or b) ?	-1 Skip, no party 1 Main aim of (party) should be to win votes even if it compromises what it stands for 2 Main aim of (party) should be to campaign what it stands for even if it loses votes 3 Other 4 In between/bit of both 5 Depends 6 Neither 8 Don't know 9 Not answered	en 1067 4
269	VB14a	How do you feel about the Conservative Party? (Card)	 Strongly in favour In favour Neither in favour nor against Against Strongly against Don't know Not answered 	421 913 572 494 419 24 12
270	VB14b	How do you feel about the Labour Party? (Card)	 Strongly in favour In favour Neither in favour nor against Against Strongly against Don't know Not answered 	358 621 558 798 478 29 14
CARD/ COLUMN NUMBER	QUESTION NUMBER/ VARIABLE NAME	QUESTION	CODES	WEIGHTED MARGINALS

05 Plaid Cymru

_

271	VB14c	How do you feel about the Liberal Democrats? (Card)	 Strongly in favour In favour Neither in favour nor against Against Strongly against Don't know Not answered 	155 748 1370 383 96 93 12
272	VB14d	How do you feel about the Green Party? (Card)	 Strongly in favour In favour Neither in favour nor against Against Strongly against Don't know Not answered 	72 550 1123 551 250 281 27
273	VB14e	(Scotland) How do you feel about the Scottish National Party ? (Card)	 -1 Skip, not Scottish 1 Strongly in favour 2 In favour 3 Neither in favour nor against 4 Against 5 Strongly against 8 Don't know 9 Not answered 	2591 40 79 63 47 30 4 2
274	VB14f	(Wales) How do you feel about Plaid Cymru ? (Card)	 -1 Skip, not Welsh 1 Strongly in favour 2 In favour 3 Neither in favour nor against 4 Against 5 Strongly against 8 Don't know 9 Not answered 	2706 6 23 45 39 13 19 4
275	V15a	Do you think of the Liberal Democrats as being closer to the Conservative Party or the Labour Party ?	 Closer to Conservatives Closer to Labour No difference/neither Don't know Not answered 	1109 945 447 349 6
276	V15b	Considering everything the Conservative and Labour Parties stand for, would you say that there is	 A great difference between them Some difference Not much difference Don't know Not answered 	1567 886 341 57 4
CARD/ COLUMN NUMBER	QUESTION NUMBER/ VARIABLE NAME	QUESTION	CODES	WEIGHTED MARGINALS
277	V15c	Do you think there is <u>more</u> difference now between the Conservative and Labour Parties than there was at the <u>1987</u> election, <u>less</u> difference or about the <u>same</u> amount ?	1 More now 2 Same 3 Less now 8 Don't know 9 Not answered	672 962 934 282 5

III PARTY/LEADERSHIP IMAGES

307	V16a	Would you describe the Conservative Party nowadays as	1 Extreme 2 Moderate 3 Neither or both 8 Don't know 9 Not answered	843 1739 106 160 7
308	V16b	And the Labour Party nowadays, is it	1 Extreme 2 Moderate 3 Neither or both 8 Don't know 9 Not answered	833 1739 114 160 9
309	V16c	And the Liberal Democrats, are they	1 Extreme 2 Moderate 3 Neither or both 8 Don't know 9 Not answered	181 2134 167 363 10
310	V16d	(Scotland) And the Scottish National Party, is it	-1 Skip, not Scottish 1 Extreme 2 Moderate 3 Neither or both 8 Don't know 9 Not answered	2591 133 92 11 26 1
311	V17a	And would you describe the Conservative Party nowadays as	1 United 2 Divided 3 Neither or both 8 Don't know 9 Not answered	1902 728 71 149 6
312	V17b	And the Labour Party nowadays, is it	1 United 2 Divided 3 Neither or both 8 Don't know 9 Not answered	846 1772 78 152 7
313	V17c	And the Liberal Democrats, are they	1 United 2 Divided 3 Neither or both 8 Don't know 9 Not answered	1966 383 107 394
CARD/ COLUMN NUMBER	QUESTION NUMBER/ VARIABLE NAME	QUESTION	CODES	7 WEIGHTED MARGINALS
314	V17d	(Scotland) And the Scottish National Party, is it	-1 Skip, not Scottish 1 United 2 Divided 3 Neither or both 8 Don't know 9 Not answered	2591 170 51 9 33 2
315	V18a	On the whole, would you describe the Conservative Party nowadays as	1 Good for one class 2 Good for all classes 3 Neither or both 8 Don't know 9 Not answered	1560 1096 118 76 5
316	V18b	And the Labour Party	1 Good for one class	1539

		nowadays, is it	2 Good for all classes 3 Neither or both 8 Don't know 9 Not answered	991 193 123 9
317	V18c	And the Liberal Democrats, are they	1 Good for one class 2 Good for all classes 3 Neither or both 8 Don't know 9 Not answered	278 1860 215 495 7
318	V18d	(Scotland) And the Scottish National Party, is it	-1 Skip, not Scottish 1 Good for one class 2 Good for all classes 3 Neither or both 8 Don't know 9 Not answered	2591 78 127 20 38 2
319	V19a	And on the whole, would you describe the Conservative Party nowadays as	 Capable of being a strong government Not capable of being a strong government Neither or both Don't know Not answered 	2380 351 36 83 6
320	V19b	And the Labour Party nowadays, is it	 Capable of being a strong government Not capable of being a strong government Neither or both Don't know Not answered 	1087 1577 52 133 8
321	V19c	And the Liberal Democrats, are they	 Capable of being a strong government Not capable of being a strong government 	700 1596
CARD/ COLUMN NUMBER	QUESTION NUMBER/ VARIABLE NAME	QUESTION	3 Neither or both CODES	120 WEIGHTED MARGINALS
			8 Don't know 9 Not answered	430 10
322	V19d	(Scotland) And the Scottish	-1 Skip, not Scottish 1 Capable of being a	2591
		National Party, is it	strong government 2 Not capable of being a strong government 3 Neither or both 8 Don't know 9 Not answered	80 145 10 27 2
323	V20a	And on the whole, would you describe the Conservative Party nowadays as	1 Caring 2 Uncaring 3 Neither or both 8 Don't know 9 Not answered	1334 1187 230 99 6
324	V20b	And the Labour Party nowadays, is it	1 Caring 2 Uncaring 3 Neither or both	2002 485 229

			8 Don't know 9 Not answered	132 7
325	V20c	And the Liberal Democrats, are they	1 Caring 2 Uncaring 3 Neither or both 8 Don't know 9 Not answered	2069 218 189 373 7
326	V20d	(Scotland) And the Scottish National Party, is it	 -1 Skip, not Scottish 1 Caring 2 Uncaring 3 Neither or both 8 Don't know 9 Not answered 	2591 173 42 14 33 2
327	V21	(Scotland) On the whole, would you describe the SNP nowadays as	-1 Skip, not Scottish 1 Left wing 2 Right wing 3 Neither or both 8 Don't know 9 Not answered	2591 110 40 48 65 2
328	V22a	Would you describe John Major as	1 Extreme 2 Moderate 3 Neither or both 8 Don't know 9 Not answered	416 2270 66 97 6

CARD/ COLUMN NUMBER	QUESTION NUMBER/ VARIABLE NAME	QUESTION	CODES	WEIGHTED MARGINALS
329	V22b	And Neil Kinnock, would you describe him as	1 Extreme 2 Moderate 3 Neither or both 8 Don't know 9 Not answered	1148 1484 103 113 7
330	V22c	And Paddy Ashdown, would you describe him as	1 Extreme 2 Moderate 3 Neither or both 8 Don't know 9 Not answered	377 2122 97 250 8
331	V23a	And on the whole, would you say John Major	<pre>1 Looks after one class 2 Looks after all classes 3 Neither or both 8 Don't know 9 Not answered</pre>	1154 1532 74 87 9
332	V23b	And Neil Kinnock, would you say he	<pre>1 Looks after one class 2 Looks after all classes 3 Neither or both 8 Don't know 9 Not answered</pre>	1394 1192 123 138 8
333	V23c	And Paddy Ashdown, would you say he	1 Looks after one class 2 Looks after all	297

			classes 3 Neither or both 8 Don't know 9 Not answered	1973 156 420 9
334	V24a	And would you describe John Major as	 Capable of being a leader Not capable of being a strong leader Neither or both Don't know Not answered 	2024 687 41 97 6
335	V24b	And Neil Kinnock, would you describe him as	 Capable of being a strong leader Not capable of being	1282 1431 38 96 8
336	V24c	And Paddy Ashdown, would you describe him as	1 Capable of being a strong leader 2 Not capable of being a strong leader	1715 755
CARD/ COLUMN NUMBER	QUESTION NUMBER/ VARIABLE NAME	QUESTION	CODES	WEIGHTED MARGINALS
			3 Neither or both 8 Don't know 9 Not answered	62 316 8
337	V25a	On the whole, would you describe John Major as	1 Caring 2 Uncaring 3 Neither or both 8 Don't know 9 Not answered	2106 566 95 82 6
338	V25b	And Neil Kinnock, would you describe him as	1 Caring 2 Uncaring 3 Neither or both 8 Don't know 9 Not answered	2128 504 111 105 7
339	V25c	And Paddy Ashdown, would you describe him as	1 Caring 2 Uncaring 3 Neither or both 8 Don't know 9 Not answered	2297 198 93 260 7
IV	CAMPAIGN IS	SUES AND IDEOLOGY		
340	V26a	Since the last general election in June 1987, would you say that prices have increased or fallen ? (Card)	1 Increased a lot 2 Increased a little 3 Stayed the same 4 Fallen a little 5 Fallen a lot 8 Don't know 9 Not answered	1911 814 57 34 7 29 3
2/1	W26h	Since the last general	1 Ingroaded a lot	2126

341V26bSince the last general1 Increased a lot2136

		election in June 1987, would you say that unemployment has increased or fallen ? (Card)	2 Increased a little 3 Stayed the same 4 Fallen a little 5 Fallen a lot 8 Don't know 9 Not answered	468 98 75 35 38 5
342	V26c	Since the last general election in June 1987, would you say that taxes have increased or fallen ? (Card)	1 Increased a lot 2 Increased a little 3 Stayed the same 4 Fallen a little 5 Fallen a lot 8 Don't know 9 Not answered	610 891 460 563 65 261 7

CARD/ COLUMN NUMBER	QUESTION NUMBER/ VARIABLE NAME	QUESTION	CODES	WEIGHTED MARGINALS
343	V26d	Since the last general election in June 1987, would you say that the standard of the health service has increased or fallen ? (Card)	1 Increased a lot 2 Increased a little 3 Stayed the same 4 Fallen a little 5 Fallen a lot 8 Don't know 9 Not answered	184 452 627 626 824 139 3
344	V26e	Since the last general election in June 1987, would you say that crime has increased or fallen ? (Card)	1 Increased a lot 2 Increased a little 3 Stayed the same 4 Fallen a little 5 Fallen a lot 8 Don't know 9 Not answered	2082 573 102 28 33 33 5
345	V26f	Since the last general election in June 1987, would you say that the quality of education has increased or fallen ? (Card)	1 Increased a lot 2 Increased a little 3 Stayed the same 4 Fallen a little 5 Fallen a lot 8 Don't know 9 Not answered	78 326 615 808 657 359 13
346	V26g	Since the last general election in June 1987, would you say that Britain's safety from the threat of war has increased or fallen ? (Card)	1 Increased a lot 2 Increased a little 3 Stayed the same 4 Fallen a little 5 Fallen a lot 8 Don't know 9 Not answered	458 519 830 506 360 169 12
347	V26h	Since the last general election in June 1987, would you say that strikes have increased or fallen ? (Card)	1 Increased a lot 2 Increased a little 3 Stayed the same 4 Fallen a little 5 Fallen a lot 8 Don't know 9 Not answered	62 116 329 785 1476 74 13
348	V26i	Since the last general election in June 1987,	1 Increased a lot 2 Increased a little	248 724

		would you say that your <u>own</u> standard of living has increased or fallen ? (Card)	3 Stayed the same 4 Fallen a little 5 Fallen a lot 8 Don't know 9 Not answered	1053 435 373 21 2
349	V26j	Since the last general election in June 1987, would you say that the <u>general</u> standard of living has increased	1 Increased a lot 2 Increased a little 3 Stayed the same 4 Fallen a little 5 Fallen a lot	115 743 675 826 388
CARD/ COLUMN NUMBER	QUESTION NUMBER/ VARIABLE NAME	QUESTION	CODES	WEIGHTED MARGINALS
		or fallen ? (Card)	8 Don't know 9 Not answered	106 3
350	V27	Do you think Britain should continue to be a member of the European Community, or withdraw ?	1 Continue 2 Withdraw 8 Don't know 9 Not answered	2035 629 171 21
351	V28	On the whole, do you think Britain's interests are better	1 Closer links with Western Europe 2 Closer links with	1515
		served by	America 3 Both equally	501 444
			4 Neither	112 279
			8 Don't know 9 Not answered	279 4
352	V29a	Do you think Britain's long-term policy	1 Leave the EC 2 Stay in the EC and try	289
		should be (Card)	to <u>reduce</u> its powers 3 Leave things as	840
			they are 4 Stay in the EC and try	
			to <u>increase</u> its powers 5 Work for the formation of a single European	
			government	277
			8 Don't know 9 Not answered	212 3
353	V29b	Which <u>one</u> of these statements comes	1 <u>Replace</u> the £ by a single currency	602
		closest to your view about the future of	2 Use <u>both</u> the £ and a new European currency	600
		the £ in the EC ? (Card)	in Britain 3 Keep the £ as the <u>only</u>	600
			currency for Britain 8 Don't know 9 Not answered	1526 126 2
354	V30a	Agree/disagree : If we stay in the EC	1 Agree strongly 2 Agree	341 1076
		we will lose control over decisions that	3 Neither agree nor disagree	415
		affect Britain	4 Disagree	774
		(Card)	5 Disagree strongly 8 Don't know 9 Not anguard	95 154
			9 Not answered	1

355	V30b	Agree/disagree : Competition from other EC countries is making Britain more	1 Agree strongly 2 Agree 3 Neither agree nor disagree	69 1279 498
CARD/ COLUMN NUMBER	QUESTION NUMBER/ VARIABLE NAME	QUESTION	CODES	WEIGHTED MARGINALS
		modern and efficient (Card)	4 Disagree 5 Disagree strongly 8 Don't know 9 Not answered	731 74 201 3
356	V30c	Agree/disagree : Lots of good British traditions will have to be given up if we stay in the EC (Card)	 Agree strongly Agree Neither agree nor disagree Disagree strongly 	210 942 333 1078 143
			8 Don't know 9 Not answered	146 3
357	V31a	Government should/ should not : Pull British troops out of Northern Ireland	1 Definitely should 2 Probably should 3 Doesn't matter either way	717 560 86
		immediately ? (Card)	4 Probably should not 5 Definitely should not 8 Don't know 9 Not answered	698 661 132 2
358	V31b	Government should/ should not : Spend less on	1 Definitely should 2 Probably should 3 Doesn't matter	375 780
		defence ? (Card)	either way 4 Probably should not 5 Definitely should not 8 Don't know 9 Not answered	170 851 606 64 10
359	V32	Which of the following statements comes closest to what you yourself feel should be done ? (Card)	 Britain should keep her own nuclear weapon independent of other countries Britain should have puglear weapong only 	ns, 971
			nuclear weapons only as part of a Western defence system 3 Britain should have nothing to do with	1313
			nuclear weapons 8 No opinion/don't know 9 Not answered	377 189 6
360	V33a	Do you think the long-term policy for Northern Ireland should	1 Remain part of the United Kingdom 2 Reunify with the	842
		be	rest of Ireland 3 Other 4 NI independent state 5 NI should be split	1485 27 22
CARD/ COLUMN	QUESTION NUMBER/	QUESTION	5 NI should be split CODES	WEIGHTED MARGINALS

NUMBER	VARIABLE NAME			
			into two 6 Up to Irish to decide 8 Don't know 9 Not answered	103 374 2
361	V33b	(If V33a Code 1) How important do you think it is that Northern Ireland should remain part of the UK ?	 -1 Skip, not remain part of UK 1 Very important 2 Quite important 3 Not very important 4 Not at all important 8 Don't know 9 Not answered 	2013 279 413 110 22 10 9
362	V33c	(If V33a Code 2) How important do you think it is that Northern Ireland should reunify with the rest of Ireland ?	 -1 Skip, not reunify with Ireland 1 Very important 2 Quite important 3 Not very important 4 Not at all important 8 Don't know 9 Not answered 	1370 548 709 144 35 25 25
363	V34	Serial number: even/odd (Interviewer code)	 Even Odd Odd but A35-A39 answered Even but B40-B42 answered 	1423 1418 10 4
380	Noscales*	Why respondent did not complete scales	 -1 Skip, completed scales 0 Incorrectly completed 1 Wrong version scales used 2 Partially sighted/ unwell/old 3 Inadequate English 4 Reading/understanding difficulties 5 Not capable 6 Not asked scales 7 Refused/cancelled interview 8 Other reason 9 No reason given 	2813 11 4 7 3 6 1 - 8 2 -
364-5	VA35a	(V34 1 or 3) (SCALE) Unemployment/inflation: Which comes closest to your own view ?	See Note A	
CARD/ COLUMN NUMBER	QUESTION NUMBER/ VARIABLE NAME	QUESTION	CODES	WEIGHTED MARGINALS
366-7	VA35b	(V34 1 or 3) (SCALE) Unemployment/inflation: Which comes closest to the v of the <u>Conservative Party</u> ?	See Note A views	

368-9	VA35c	(V34 1 or 3) (SCALE) Unemployment/inflation: Which comes closest to the vi of the <u>Labour Party</u> ?	See Note A .ews	
370-1	VA35d	(V34 1 or 3) (SCALE) Unemployment/inflation: Which comes closest to the vi of the <u>Liberal Democrats</u> ?		
372-3	VA35e	(V34 1 or 3) (SCALE) (Scotland) Unemployment/inflation: Which comes closest to the vi of the <u>Scottish National Part</u>		
374	VA35g	(V34 1 or 3) Unemployment/inflation: When you were deciding about voting, how important was this issue to you ?	<pre>1 Extremely important 2 Important 3 Not very important 4 Not at all important 8 Don't know/ did not vote 9 Not answered</pre>	433 649 161 40 99 50
407-8	VA36a	(V34 1 or 3) (SCALE) Taxation/services: Which comes closest to <u>your own</u> views ?	See Note A	
409-10	V36b	(V34 1 or 3) (SCALE) Taxation/services: Which comes closest to the views of the <u>Conservative Par</u>	See Note A <u>cty</u> ?	
411-12	VA36c	(V34 1 or 3) (SCALE) Taxation/services: Which comes closest to the views of the <u>Labour Party</u> ?	See Note A	
413-14	VA36d	(V34 1 or 3) (SCALE) Taxation/services: Which comes closest to the views of the <u>Liberal Democrat</u>	See Note A	
415-16	VA36e	(V34 1 or 3) (SCALE) (Scotland) Taxation/services: Which comes closest to the vi	See Note A	
CARD/ COLUMN NUMBER	QUESTION NUMBER/ VARIABLE NAME	QUESTION	CODES	WEIGHTED MARGINALS
		of the <u>Scottish National Part</u>	zy ?	
417	VA36g	(V34 1 or 3) (SCALE) Taxation/services: When you were deciding about voting, how important was this issue to you ?	<pre>1 Extremely important 2 Important 3 Not very important 4 Not at all important 8 Don't know/ did not vote 9 Not answered</pre>	357 723 170 27 105 51
418-19	VA37a	(V34 1 or 3) (SCALE)		

		Nationalisation/ privatisation: Which comes closest to <u>your own views</u> ?	See Note A	
420-21	VA37b	(V34 1 or 3) (SCALE) Nationalisation/ privatisation: Which comes closest to the views of the <u>Conservative Party</u> ?	See Note A	
422-23	VA37c	(V34 1 or 3) (SCALE) Nationalisation/ privatisation: Which comes closest to the views of the <u>Labour Party</u> ?	See Note A	
424-25	VA37d	(V34 1 or 3) (SCALE) Nationalisation/ privatisation: Which comes closest to the views of the Liberal Democrats ?	See Note A	
426-27	VA37e	(V34 1 or 3) (SCALE) (Scotland) Nationalisation/ privatisation: Which comes closest to the views of the <u>Scottish National Party</u> ?	See Note A	
428	VA37g	(V34 1 or 3) Nationalisation/ privatisation: When you were deciding about voting, how important was this issue to you ?	<pre>1 Extremely important 2 Important 3 Not very important 4 Not at all important 8 Don't know/ did not vote 9 Not answered</pre>	136 409 556 160 111 61
429-30	VA38a	(V34 1 or 3) (SCALE) Redistribution: Which comes closest to <u>your own</u> view	See Note A vs ?	
CARD/ COLUMN NUMBER	QUESTION NUMBER/ VARIABLE NAME	QUESTION C	CODES	WEIGHTED MARGINALS
431-32	VA38b	(V34 1 or 3) (SCALE) Redistribution: Which comes closest to the views of the <u>Conservative Party</u> ?	See Note A	
433-34	VA38c	(V34 1 or 3) (SCALE) Redistribution: Which comes closest to the views of the <u>Labour Party</u> ?	See Note A	
435-36	VA38d	(V34 1 or 3) (SCALE) Redistribution: Which comes closest to the views of the <u>Liberal Democrats</u> ?	See Note A	
437-38	VA38e	(V34 1 or 3) (SCALE) (Scotland) Redistribution: Which	See Note A	

		statement comes closest to views of the <u>Scottish Natic</u> <u>Party</u> ?		
439	VA38g	(V34 1 or 3) Redistribution: When you were deciding about voting, how important was this issue to you?	<pre>1 Extremely important 2 Important 3 Not very important 4 Not at all important 8 Don't know/ Did not vote 9 Not answered</pre>	158 547 438 124 107 59
440-41	VA39a	(V34 1 or 3) (SCALE) European Community: Which comes closest to <u>your own</u> views ?	See Note A	
442-43	VA39b	(V34 1 or 3) (SCALE) European Community: Which comes closest to the of the <u>Conservative Party</u> ?		
444-45	VA39c	(V34 1 or 3) (SCALE) European Community: Which comes closest to the of the <u>Labour Party</u> ?	See Note A views	
446-47	VA39d	(V34 1 or 3) (SCALE) European Community: Which comes closest to the of the <u>Liberal Democrats</u> ?	See Note A views	
CARD/ COLUMN NUMBER	QUESTION NUMBER/ VARIABLE NAME	QUESTION	CODES	WEIGHTED MARGINALS
COLUMN	NUMBER/ VARIABLE	QUESTION (V34 1 or 3) (SCALE) (Scotland) European Community: Which comes closest to the of the <u>Scottish National Pa</u>	See Note A views	
COLUMN NUMBER	NUMBER/ VARIABLE NAME	(V34 1 or 3) (SCALE) (Scotland) European Community: Which comes closest to the	See Note A views	
COLUMN NUMBER 448-49	NUMBER/ VARIABLE NAME VA39e	<pre>(V34 1 or 3) (SCALE) (Scotland) European Community: Which comes closest to the of the <u>Scottish National Pa</u> (V34 1 or 3) European Community: When you were deciding about voting, how important was this</pre>	See Note A views arty ? 1 Extremely important 2 Important 3 Not very important 4 Not at all important 8 Don't know/ Did not vote 9 Not answered See Note B	MARGINALS 120 486 519 129 113
COLUMN NUMBER 448-49 450	NUMBER/ VARIABLE NAME VA39e VA39g	<pre>(V34 1 or 3) (SCALE) (Scotland) European Community: Which comes closest to the of the <u>Scottish National Pa</u> (V34 1 or 3) European Community: When you were deciding about voting, how important was this issue to you ? (V34 2 or 4) (SCALE) Defence: Where would you</pre>	See Note A views arty ? 1 Extremely important 2 Important 3 Not very important 4 Not at all important 8 Don't know/ Did not vote 9 Not answered See Note B Le ? See Note B	MARGINALS 120 486 519 129 113

		place the <u>Labour Party</u> on this scale ?		
457-58	VB40d	(V34 2 or 4) (SCALE) Defence: Where would you place the <u>Liberal Democrats</u> on this scale ?	See Note B	
459-60	VB40e	(V34 2 or 4) (SCALE) (Scotland) Defence: Where would you place the <u>Scottish National</u> <u>Party</u> on this scale ?	See Note B	
461-62	VB41a	(V34 2 or 4) (SCALE) Welfare: Where would you place yourself on this scale	See Note B ?	
463-64	VB41b	(V34 2 or 4) (SCALE) Welfare: Where would you place the <u>Conservative Party</u> on this scale ?	See Note B	
465-66	VB41c	(V34 2 or 4) (SCALE) Welfare: Where would you place the <u>Labour Party</u> on this scale ?	See Note B	
CARD/ COLUMN NUMBER	QUESTION NUMBER/ VARIABLE NAME	QUESTION	CODES	WEIGHTED MARGINALS
467-68	VB41d	(V34 2 or 4) (SCALE) Welfare: Where would you place the <u>Liberal Democrats</u> on this scale ?	See Note B	
469-70	VB41e	(V34 2 or 4) (SCALE) (Scotland) Welfare: Where would you place the <u>Scottish National</u> <u>Party</u> on this scale ?	See Note B	
471-72	VB42a	(V34 2 or 4) (SCALE) Women's rights: Where would you place yourself on this scale ?	See Note B	
473-74	VB42b	(V34 2 or 4) (SCALE) Women's rights: Where would you place the <u>Conservative Party</u> on this scale ?	See Note B	
475-76	VB42c	(V34 2 or 4) (SCALE) Women's rights: Where would you place the <u>Labour P</u> on this scale ?	See Note B Party	
477-78	VB42d	(V34 2 or 4) (SCALE) Women's rights: Where would you place the <u>Liberal</u> <u>Democrats</u> on this scale ?	See Note B	

479-80	VB42e	(V34 2 or 4) (SCALE) (Scotland) Women's rights: Where would you place the <u>Scottish</u> <u>National Party</u> on this scale		
507	V43a	Agree/disagree: When someone is unemployed it's usually his or her own fault ? (Card)	1 Strongly agree 2 Agree 3 Not sure either way 4 Disagree 5 Strongly disagree 8 Don't know 9 Not answered	18 117 259 1560 871 21 10
508	V43b	Agree/disagree: The government should spend more money to create jobs ? (Card)	1 Strongly agree 2 Agree 3 Not sure either way 4 Disagree 5 Strongly disagree 8 Don't know 9 Not answered	756 1620 228 211 6 26 9
CARD/ COLUMN NUMBER	QUESTION NUMBER/ VARIABLE NAME	QUESTION	CODES	WEIGHTED ARGINALS
509	V43c	Agree/disagree: Too many people these days like to rely on government handouts ? (Card)	1 Strongly agree 2 Agree 3 Not sure either way 4 Disagree 5 Strongly disagree 8 Don't know 9 Not answered	430 1263 334 616 160 43 9
510	V44a	Government should/ should not : Get rid of private education in Britain ? (Card)	 Definitely should Probably should Doesn't matter either way Probably should not Definitely should not Bon't know Not answered 	161 317 550 930 831 55 10
511	V44b	Government should/ should not : Spend more money to get rid of poverty ? (Card)	<pre>1 Definitely should 2 Probably should 3 Doesn't matter either way 4 Probably should not 5 Definitely should not 8 Don't know 9 Not answered</pre>	1531 1075 69 106 28 31 16
512	V44c	Government should/ should not : Encourage the growth of private medicine ? (Card)	<pre>1 Definitely should 2 Probably should 3 Doesn't matter either way 4 Probably should not 5 Definitely should not 8 Don't know 9 Not answered</pre>	227 639 465 877 555 78 15
513	V44d	Government should/ should not : Put more money into the National Health Service ?	1 Definitely should 2 Probably should 3 Doesn't matter either way	1814 808 85

		(Card)	4 Probably should not 5 Definitely should not 8 Don't know 9 Not answered	91 22 22 13
514	V44e	Government should/ should not : Spend more money on education ? (Card)	 Definitely should Probably should Doesn't matter either way Probably should not Definitely should not Bon't know Not answered 	1796 821 87 68 24 46 13
CARD/ COLUMN NUMBER	QUESTION NUMBER/ VARIABLE NAME	QUESTION	CODES	WEIGHTED MARGINALS
515	V45a	Are you generally in favour of	 More nationalisation of companies by government More privatisation of companies by government Leave things as they are now Other (write in) Don't know Not answered 	632 628 1365 57 160 13
516	V45b	A <u>lot</u> more nationalisation/ privatisation or a <u>little</u> more ?	-1 Skip, not more nationalisation/ privatisation 1 A lot more 2 A little more 8 Don't know 9 Not answered	1595 464 770 16 10
517	V46a	Government should/ should not : Introduce stricter laws to regulate the activities of trade unions ? (Card)	 Definitely should Probably should Doesn't matter either way Probably should not Definitely should not Bon't know Not answered 	339 670 572 752 323 188 12
518	V46b	Government should/ should not : Give workers more say in running the places where they work ? (Card)	 Definitely should Probably should Doesn't matter either way Probably should not Definitely should not Bon't know Not answered 	730 1432 211 303 76 91 13
519	V47a	Agree/disagree : Income and wealth should be redistributed towards ordinary working people ? (Card)	1 Strongly agree 2 Agree 3 Not sure either way 4 Disagree 5 Strongly disagree 8 Don't know 9 Not answered	310 1026 561 722 150 71 16

520	V47b	Agree/disagree : Government should give more aid to poor countries in Africa and Asia ? (Card)	1 Strongly agree 2 Agree 3 Not sure either way 4 Disagree 5 Strongly disagree 8 Don't know 9 Not answered	149 877 549 933 297 41 9
CARD/ COLUMN NUMBER	QUESTION NUMBER/ VARIABLE NAME	QUESTION	CODES	WEIGHTED MARGINALS
521	V47c	Agree/disagree : If you want to cut crime, cut unemployment ? (Card)	1 Strongly agree 2 Agree 3 Not sure either way 4 Disagree 5 Strongly disagree 8 Don't know 9 Not answered	540 1402 246 526 89 33 19
522	V47d	Agree/disagree : Britain should bring back the death penalty? (Card)	1 Strongly agree 2 Agree 3 Not sure either way 4 Disagree 5 Strongly disagree 8 Don't know 9 Not answered	535 753 426 594 498 33 17
523	V47e	Agree/disagree : People who break the law should be given stiffer sentences ? (Card)	1 Strongly agree 2 Agree 3 Not sure either way 4 Disagree 5 Strongly disagree 8 Don't know 9 Not answered	930 1350 324 194 19 24 14
524	V47f	Agree/disagree : The middle classes and the working classes will always be on opposite sides in politics ? (Card)	1 Strongly agree 2 Agree 3 Not sure either way 4 Disagree 5 Strongly disagree 8 Don't know 9 Not answered	251 1066 343 1010 100 67 18
525	V48	Do you think <u>local</u> <u>councils</u> ought to be controlled by <u>central government</u> more, less or about the same amount as now ?	1 More 2 Less 3 About the same 8 Don't know 9 Not answered	525 857 1233 224 16
526	V49a	Community Charge : Which statement comes <u>closest</u> to your view of the poll tax ? (Card)	 A good idea and should never have been been abandoned A good idea but was too unpopular to keep A bad idea and should never have been introduced Other answer Don't know Not answered 	184 782 1832 8 36 14

CARD/ COLUMN NUMBER	QUESTION NUMBER/ VARIABLE NAME	QUESTION	CODES	WEIGHTED MARGINALS
527	V49b	When you were deciding about which party to vote for in the election, how important to you was the government's handling of the poll tax ?	1 Extremely important 2 Quite important 3 Not very important 4 Not at all important 7 Didn't vote 8 Don't know 9 Not answered	533 859 773 549 22 79 39
528	V50a	Gone too far/ not gone far enough: The <u>welfare</u> benefits that are available to people today ? (Card)	<pre>1 Gone much too far 2 Gone too far 3 About right 4 Not gone far enough 5 Not gone nearly far enough 8 Don't know 9 Not answered</pre>	67 377 1001 1081 147 171 12
529	V50b	Gone too far/ not gone far enough: Attempts to give equal opportunities to women in Britain ? (Card)	<pre>1 Gone much too far 2 Gone too far 3 About right 4 Not gone far enough 5 Not gone nearly far enough 8 Don't know 9 Not answered</pre>	17 111 1070 1364 203 82 9
530	V50c	Gone too far/ not gone far enough: The right to show nudity and sex in films and magazines ? (Card)	<pre>1 Gone much too far 2 Gone too far 3 About right 4 Not gone far enough 5 Not gone nearly far enough 8 Don't know 9 Not answered</pre>	517 1145 960 126 13 80 14
531	V50d	Gone too far/ not gone far enough: The building of nuclear power stations ? (Card)	<pre>1 Gone much too far 2 Gone too far 3 About right 4 Not gone far enough 5 Not gone nearly far enough 8 Don't know 9 Not answered</pre>	282 957 1086 191 14 313 12
532	V50e	Gone too far/ not gone far enough: Attempts to give equal opportunities to black people and Asians in Britain ? (Card)	<pre>1 Gone much too far 2 Gone too far 3 About right 4 Not gone far enough 5 Not gone nearly far enough 8 Don't know 9 Not answered</pre>	165 525 1096 803 100 154 11
CARD/ COLUMN NUMBER	QUESTION NUMBER/ VARIABLE NAME	QUESTION	CODES	WEIGHTED MARGINALS
533	V50f	Gone too far/ not gone far enough:	1 Gone much too far 2 Gone too far	151 516

		Allowing the sale of council houses to tenants ? (Card)	<pre>3 About right 4 Not gone far enough 5 Not gone nearly far enough 8 Don't know 9 Not answered</pre>	1619 412 44 93 19
534	V50g	Gone too far/ not gone far enough: The availability of abortion on the National Health Service ? (Card)	1 Gone much too far 2 Gone too far 3 About right 4 Not gone far enough 5 Not gone nearly far enough 8 Don't know 9 Not answered	146 401 1512 333 26 426 12
535	V50h	Gone too far/ not gone far enough: Attempts to give equal opportunities to homosexuals - that is, gays and lesbians ? (Card)	<pre>1 Gone much too far 2 Gone too far 3 About right 4 Not gone far enough 5 Not gone nearly far enough 8 Don't know 9 Not answered</pre>	404 742 971 347 39 337 14
536	V50i	Gone too far/ not gone far enough: Privatisation of industries ? (Card)	1 Gone much too far 2 Gone too far 3 About right 4 Not gone far enough 5 Not gone nearly far enough 8 Don't know 9 Not answered	295 952 1084 325 17 168 15
537	V51a	Do you think trade unions in this country have	1 Too much power 2 (or) not 8 Don't know 9 Not answered	865 1690 287 13
538	V51b	Do you think big business in this country has	1 Too much power 2 (or) not 8 Don't know 9 Not answered	1826 680 337 12
539	V52a	Looking back over the <u>last year</u> or so, would you say that Britain's economy has	1 Got stronger 2 Got weaker 3 Stayed about the same 8 Don't know 9 Not answered	341 1511 865 126 12
CARD/ COLUMN NUMBER	QUESTION NUMBER/ VARIABLE NAME	QUESTION	CODES	WEIGHTED MARGINALS
540	V52b	Looking back over the last <u>ten years</u> , would you say that Britain's economy has	1 Got stronger 2 Got weaker 3 Stayed about the same 8 Don't know 9 Not answered	897 541 1175 227 15
541	V52c	Looking back over the <u>last year</u> or so, would you say your house-	1 Fallen behind prices 2 Kept up with prices 3 Gone up by more	1303 1126

		hold's income has	than prices3458 Don't know679 Not answered13
542	V53a	Compared with British families in general over the last <u>ten years</u> has your household's income risen more than average, stayed about average, or fallen more than average ?	<pre>1 Risen much more than average 182 2 Risen a little more than average 371 3 Stayed about average 1372 4 Fallen a little more than average 494 5 Fallen much more than average 315 8 Don't know 105 9 Not answered 16</pre>
543	V53b	(If V53a Code 1-5) Why do think this is	1 The result of government policies 1250 2 For some other reason 1281 3 Both 9 8 Don't know 188 9 Not answered 127
544	V54a	Over the last <u>ten years</u> , compared with other parts of Britain, would you say that (this part of Britain) has been getting more prosperous than average, stayed about average, or been getting less prosperous than average ?	<pre>1 Much more prosperous than average 191 2 A little more prosperous than average 464 3 Stayed about average 903 4 A little less prosperous than average 694 5 Much less prosperous than average 446 8 Don't know 145 9 Not answered 13</pre>
545	V54b	Do you think this is	1 The result of government policies 1555 2 Some other reason 925 3 Both 8 8 Don't know 202 9 Not answered 166
CARD/ COLUMN NUMBER	QUESTION NUMBER/ VARIABLE NAME	QUESTION	CODES WEIGHTED MARGINALS
546	V55a	Do you ever think of yourself as belonging to any particular class ? (IF YES) Which class is that ?	1 Yes, middle class4572 Yes, working class8113 Yes, other (write in)194 No15238 Don't know329 Not answered13
547	V55b	(If V55a 3, 4 or 8) If you <u>had</u> to make a choice, would you call yourself	-1 Skip, belongs to a class 1269 1 Middle class 526 2 Working class 861 7 Refused 54 8 Don't know 125 9 Not answered 20
548	V56a	Do you think there is	1 Bound to be conflict 1536

		<u>bound</u> to be some con- flict between different social classes, or can they get along together without any conflict ?	2 Can get along 8 Don't know 9 Not answered	1185 120 14
549	V56b	(If V56a Code 1) A lot of conflict or just a little ?	 -1 Skip, not bound to be conflict/don't know/ not answered 1 A lot of conflict 2 Just a little 8 Don't know 9 Not answered 	1319 475 1041 20 -
1322	Conflict*	Respondent view - conflict between social classes - derived	1 A lot of conflict 2 Just a little 3 Can get along 4 Don't know 5 Not answered	475 1041 1185 140 14
550	V57	(Scotland) Would you say you had more in common with (same class) English people, or, (opposite class) Scottish people ?	 -1 Skip, not Scottish 1 Same class English 2 Opposite class Scottish 3 No preference 4 Depends on the individual 8 Don't know 9 Not answered 	2591 71 118 32 13 26 4
551	V58a	Quiz (true/false): The leader of the Labour Party is Neil Kinnock	1 True 2 False 8 Don't know 9 Not answered	2462 337 34 23
CARD/ COLUMN NUMBER	QUESTION NUMBER/ VARIABLE NAME	QUESTION	CODES	WEIGHTED MARGINALS
COLUMN	NUMBER/ VARIABLE	QUESTION Quiz (true/false): The number of members of parliament is about 100	CODES 1 True 2 False 8 Don't know 9 Not answered	
COLUMN NUMBER	NUMBER/ VARIABLE NAME	Quiz (true/false): The number of members of parliament is about	1 True 2 False 8 Don't know	MARGINALS 307 1933 600
COLUMN NUMBER 552	NUMBER/ VARIABLE NAME V58b	Quiz (true/false): The number of members of parliament is about 100 Quiz (true/false): The longest time allowed between general	1 True 2 False 8 Don't know 9 Not answered 1 True 2 False 8 Don't know	MARGINALS 307 1933 600 15 1010 1696 134
COLUMN NUMBER 552 553	NUMBER/ VARIABLE NAME V58b V58c	Quiz (true/false): The number of members of parliament is about 100 Quiz (true/false): The longest time allowed between general elections is 4 years Quiz (true/false): Britain's electoral system is based on proportional	1 True 2 False 8 Don't know 9 Not answered 1 True 2 False 8 Don't know 9 Not answered 1 True 2 False 8 Don't know	MARGINALS 307 1933 600 15 1010 1696 134 16 512 1831 493

		No-one is allowed to be on the electoral register in two different places	2 False 8 Don't know 9 Not answered	340 223 19
557	V58g	Quiz (true/false): Britain has separate elections for the European parliament and the British parliament	1 True 2 False 8 Don't know 9 Not answered	2047 229 559 21
558	V58h	Quiz (true/false): Women are not allowed to sit in the House of Lords	1 True 2 False 8 Don't know 9 Not answered	436 2038 365 16
559	V58i	Quiz (true/false): British prime ministers are appointed by the Queen	1 True 2 False 8 Don't know 9 Not answered	925 1696 216 19
560	V58j	Quiz (true/false): No-one may stand for parliament unless they pay a deposit	1 True 2 False 8 Don't know 9 Not answered	2033 418 387 18
561 CARD/ COLUMN NUMBER	V58k QUESTION NUMBER/ VARIABLE NAME	Quiz (true/false): Ministers of State are senior to Secretaries of State in the QUESTION	1 True 2 False 8 Don't know 9 Not answered CODES	966 797 1074 18 WEIGHTED MARGINALS
		government		
1323-24	Polquiz*	Summary - number of correct answers to political knowledge	0 No correct answers 1 One correct answer	49 119
		quiz V58b-k - derived	2 3 4 5 6 7 8 9 10 Ten correct answers 98 Don't know to all	197 273 331 364 429 518 365 152 40 5
562	V59	quiz V58b-k - derived	3 4 5 6 7 8 9 10 Ten correct answers 98 Don't know to all 99 Not answered	273 331 364 429 518 365 152 40
562	V59		3 4 5 6 7 8 9 10 Ten correct answers 98 Don't know to all	273 331 364 429 518 365 152 40 5 14
562	V59 V60a	quiz V58b-k - derived Agree/disagree: Britain should introduce proportional represent- ation, so that the number of <u>MPs</u> each party gets matches more closely the number of <u>votes</u> each party gets	3 4 5 6 7 8 9 10 Ten correct answers 98 Don't know to all 99 Not answered 1 Agree strongly 2 Agree 3 Neither agree nor disagree 4 Disagree 5 Disagree strongly 8 Don't know	273 331 364 429 518 365 152 40 5 14 429 919 451 581 184 277

		to your view Scotland should (Card)	02 Become independent, separate from the UK but part of the EC 237 03 Remain part of the UK but with its own elected Assembly that has some taxation and spending powers 1396 04 There should be no change from the present system 754 05 Other 12 06 Up to Scots to decide 10 98 Don't know 126 99 Not answered 58
565-66	V60b	(Wales only) Which of these state- ments comes closest to your view Wales should (Card)	 -2 Skip, not Welsh 2706 01 Become independent, separate from the UK and the EC - 02 Become independent, separate from the UK but part of the EC 19 03 Remain part of the UK but
CARD/ COLUMN NUMBER	QUESTION NUMBER/ VARIABLE NAME	QUESTION	CODES WEIGHTED MARGINALS
567-68	V61	Do you consider	<pre>with its own elected Assembly that has some taxation and spending powers 57 04 There should be no change from the present system 65 05 Other - 98 Don't know 3 99 Not answered 5 01 British 1649</pre>
507-08	V01	yourself to be British, Scottish, English, Irish, Welsh or something else ?	01British104902Scottish21403English78204Irish3105Welsh10206Something else5698Don't know-99Not answered22
569	V62	Interviewing in (Interviewer code)	1 Scotland2642 England/Wales2591
607-18	V63.a	(Scotland) What makes you feel you are Scottish ? First reason	-1 Skip, not Scottish259101 I was born in Scotland16802 I live in Scotland803 The Scottish culture405 I dislike the English106 Something else-98 Don't know-99 Not answered1
607-18	V63.b	(Scotland) What makes you feel you are Scottish ? Second reason	-1 Skip, not Scottish2591-3 No further reason15902 I live in Scotland8103 I just love Scotland1504 The Scottish culture605 I dislike the English2

			09 Parents/family are Scottish 1
607-18	V63.c	(Scotland) What makes you feel you are Scottish ? Third reason	-1 Skip, not Scottish2591-3 No further reason20003 I just love Scotland5004 The Scottish culture1105 I dislike the English209 Parents/family are Scottish1
607-18	V63.d	(Scotland) What makes you feel you are Scottish ? Fourth reason	-1 Skip, not Scottish2591-3 No further reason23104 The Scottish culture3205 I dislike the English1
CARD/ COLUMN NUMBER	QUESTION NUMBER/ VARIABLE NAME	QUESTION	CODES WEIGHTED MARGINALS
607-18	V63.e	(Scotland) What makes you feel you are Scottish ? Fifth reason	-1 Skip, not Scottish2591-3 No further reason25805 I dislike the English6
619	V64	(Scotland) Which of the following statements best describes how you see yourself ? (Card)	-1 Skip, not Scottish25911 Scottish not British512 More Scottish512 More Scottish1063 Equally Scottish874 More British874 More British95 British not Scottish70 None of these39 Not answered2
620-21	V65a	(Scotland) Which comes closest to the view of the <u>Conservative Party</u> ? (Card)	-1 Skip, not Scottish259101 Scotland should become independent, separate from the UK and the EC302 Scotland should become independent, separate from the UK but part of the EC903 Scotland should remain part of the UK, with its own elected Assembly that has some taxation and spending powers4804 There should be no change from the present system18805 Other (write in)298 Don't know1399 Not answered1
622-23	V65b	(Scotland) Which comes closest to the view of the <u>Labour Party</u> ? (Card)	-1 Skip, not Scottish 2591 01 Scotland should become independent, separate from the UK and the EC 10 02 Scotland should become independent, separate from the UK

CARD/ COLUMN NUMBER	QUESTION NUMBER/ VARIABLE NAME	QUESTION	but part of the EC 25 03 Scotland should remain part of the UK, with its own elected Assembly that has some taxation and spending powers 164 04 There should be no change from the present system 41 05 Other (write in) 1 CODES WEIGHTED MARGINALS
			98 Don't know2299 Not answered1
624-25	V65c	(Scotland) Which comes closest to the view of the	-1 Skip, not Scottish 2591 01 Scotland should become independent, separate
		<u>Liberal Democrats</u> ? (Card)	from the UK and the EC 7 02 Scotland should become independent, separate from the UK
			but part of the EC 25 03 Scotland should remain part of the UK, with its own elected Assembly
			that has some taxation and spending powers 121 04 There should be no change from the
			present system 44 05 Other (write in) 1
			98 Don't know6599 Not answered2
626-27	V65d	(Scotland) Which comes closest to the view of the	-1 Skip, not Scottish 2591 01 Scotland should become independent, separate
		<u>Scottish National</u> <u>Party</u> ? (Card)	from the UK and the EC 98 02 Scotland should become independent,
			separate from the UK but part of the EC 130 03 Scotland should remain part of the UK, with
			its own elected Assembly that has some taxation and spending powers 14
			04 There should be no change from the present system 4
			05 Other (write in)-98 Don't know1899 Not answered1
628	V66a	(Scotland) Which would be the most important	-1 Skip, not Scottish 2591 1 It would mean more time for special
		<u>advantage</u> of Scotland being independent	Scottish laws 10 2 Scots could solve
		from the UK ? (Card)	their own problems 47 3 It would help the
			Scottish economy 38 4 It would help

CARD/ COLUMN NUMBER	QUESTION NUMBER/ VARIABLE NAME	QUESTION	protect Scotland's natural resources 24 CODES WEIGHTED MARGINALS
			5 It would mean more say in Scottish government 74 6 It is every nation's right 17 0 There would be no advantages 44 8 Don't know 9 9 Not answered 1
629	V66b	(Scotland) Which would be the most important <u>advantage</u> of a Scottish Assembly ? (Card)	-1 Skip, not Scottish25911 It would mean more time for special Scottish laws202 Scots could solve their own problems443 It would help the Scottish economy464 It would help protect Scotland's natural resources215 It would mean more say in Scottish government856 It is every nation's right40 There would be no advantages288 Don't know15
630	V67a	(Scotland) Which would be the <u>most</u> important <u>disadvantage</u> of <u>independence</u> ? (Card)	<pre>9 Not answered 1 -1 Skip, not Scottish 2591 1 It would mean extra taxes for Scotland 58 2 It would create unnecessary extra government 15 3 The Scots would have less say in the British parliament 35 4 It would harm the Scottish economy 34 5 It would lead to the break up of the United Kingdom 74 0 There would be no disadvantages 31 8 Don't know 16 9 Not answered 1</pre>
631 CARD/ COLUMN NUMBER	V67b QUESTION NUMBER/ VARIABLE NAME	(Scotland) Which would be the most important <u>disadvantage</u> of a Scottish <u>Assembly</u> ? QUESTION	-1 Skip, not Scottish 2591 1 It would mean extra taxes for Scotland 42 2 It would create unnecessary extra CODES WEIGHTED MARGINALS

		(Card)	government 3 The Scots would have logg gav in the	50
			have less say in the British parliament 4 It would harm the	58
			Scottish economy 5 It would lead to the break up of the	19
			United Kingdom 0 There would be no	26
			disadvantages 8 Don't know	41 26
			9 Not answered	20
632	V68a	(Scotland) Would independence	-1 Skip, not Scottish 1 Better off	2591 83
		make Scotland better	2 Worse off	112
		off than now, worse	3 No difference	46
		off, or would it make no difference ?	8 Don't know 9 Not answered	23 1
633	V68b	(Scotland)	-1 Skip, not Scottish	2591
		Would independence make <u>you</u> <u>personally</u>	1 Better off 2 Worse off	34 66
		better off than now,	3 No difference	128
		worse off, or would it	8 Don't know	36
		make no difference ?	9 Not answered	1
634	V69	(Scotland)	-1 Skip, not Scottish	2591 19
		How serious would you say is the conflict	1 Very serious conflict 2 Fairly serious conflict	19 61
		between the <u>Scots</u> and	3 Not very serious	
		the <u>English</u> ? (Card)	conflict 4 There is no conflict	132 49
		(Card)	8 Don't know	49
			9 Not answered	1
635	V70a	(Scotland)	-1 Skip, not Scottish	2591
		Over the next year or so, do you think that	1 Get stronger 2 Get weaker	56 65
		Scotland's economy will	3 Stay about the same	125
			8 Don't know	17
			9 Not answered	1
636	V70b	(Scotland) In the next year or so,	-1 Skip, not Scottish 1 Get stronger	2591 94
		do you think that	2 Get weaker	48
		Britain's economy will	3 Stay about the same	102
		••••	8 Don't know 9 Not answered	19 1
				_
CARD/	QUESTION	QUESTION	CODES	WEIGHTED
COLUMN	NUMBER/	2	Γ	MARGINALS
NUMBER	VARIABLE NAME			
637	V71a	(Scotland)	-1 Skip, not Scottish	2591
		How much would you say people in Scotland	1 Like them a lot 2 Like them a little	7 30
		generally like or	3 Neither like nor	
		dislike people in England ? (Card)	dislike them 4 Dislike them a little	99 78
		- <u>j</u>	5 Dislike them a lot	33

			6 It varies/depends on the person 14 8 Don't know 2 9 Not answered 1
638	V71b	(Scotland) How much would you say <u>you</u> like or dislike people in England ? (Card)	-1 Skip, not Scottish25911 Like them a lot432 Like them a little413 Neither like nor1204 Dislike them1204 Dislike them a little275 Dislike them a lot106 It varies/depends0on the person222 Depite here1
			8 Don't know 1 9 Not answered 1
639	V72	(Scotland) Do you think that England's economy benefits more from having Scotland in the UK, or Scotland's economy benefits more from being part of the UK, or is it about equal ?	-1 Skip, not Scottish25911 England benefits more1292 Scotland benefits more373 Equal854 Neither/both lose28 Don't know119 Not answered1
640	V73a	(Scotland) Is it possible for Scotland to be as well off as other parts of Britain, or not possible ?	-1 Skip, not Scottish25911 Possible1882 Not possible608 Don't know159 Not answered1
641-2	V73b	(Scotland) (If V73a Code 2) Which <u>one</u> of these is the <u>main</u> reason why it is not possible for Scotland to be as well off as other parts of Britain ?	<pre>-2 Skip, possible Scotland as well off 188 -1 Skip, not Scottish 2591 1 Scotland is naturally a poor country 3 02 Scotland's industry is not as developed 19 03 Education is not as good in Scotland 1 04 Too much of Scotland's wealth goes to England</pre>
CARD/ COLUMN NUMBER	21 QUESTION NUMBER/ VARIABLE NAME	QUESTION	05 Scotland is CODES WEIGHTED MARGINALS
			dominated by England906 Some other reason (write in)407 Small country/ population198 Don't know199 Not answered-
643	V74	(Scotland) (If V73a Code 2) How serious would you say is the conflict between <u>Protestants</u>	-1 Skip, not Scottish25911 Very serious conflict232 Fairly serious663 Not very serious66

		and <u>Catholics</u> in Scotland ? (Card)	conflict 4 There is no conflict 8 Don't know 9 Not answered	131 38 6 1
644	V75	(Scotland) Do you think there should be separate schools in Scotland for Catholic children, or should this system be phased out ?	-1 Skip, not Scottish 1 Separate schools 2 Phase out 8 Don't know 9 Not answered	2591 53 201 9 1
645	V76	(Scotland) Scottish National Party: Do you think it has been	-1 Skip, not Scottish 1 Good for Scotland 2 Bad for Scotland 3 Neither or both 8 Don't know 9 Not answered	2591 133 56 50 23 1
646	V77a	(Scotland) Do you think of the Scottish National Party as closer to the Conservative Party, or the Labour Party ?	 -1 Skip, not Scottish 1 Closer to the Conservative Party 2 Closer to the Labour Party 3 No difference/neither 8 Don't know 9 Not answered 	2591 37 165 36 25 1
647	V77b	(Scotland) (If V77a 1 or 2) Considering what the SNP and the (closest named party at a) stand for, would you say that	 -1 Skip, not Scottish 1 There is a great difference between the 2 Some difference 3 Not much difference 8 Don't know 9 Not answered 	2591 m 30 113 56 2 62
CARD/ COLUMN NUMBER	QUESTION NUMBER/ VARIABLE NAME	QUESTION	CODES	WEIGHTED MARGINALS
648	V78	(Scotland) On the whole, do you think the European Community has been	-1 Skip, not Scottish 1 Good for Scotland 2 Bad for Scotland 3 Neither or both 8 Don't know 9 Not answered	2591 137 38 44 44 1
649-650	V79a	(Scotland) Which <u>one</u> , if any, of the following makes you <u>most</u> proud of Scotland ? (Card)	 -1 Skip, not Scottish 01 Scottish country- side and scenery 02 Scottish people 03 Scottish history 04 Scottish sporting achievements 05 Scottish art, music and literature 06 Scottish education and science 07 Scottish legal system 08 Scotland's democratic 	2591 80 91 27 2 4 24 9

08 Scotland's democratic

			tradition 16 00 None of these 7 98 Don't know 2 99 Not answered 1
649-650	V79b	(Scotland) Which <u>one</u> , if any, of the following makes you <u>most</u> proud of Britain ? (Card)	-1Skip, not Scottish259101British country- side and scenery3602British people5703British history3304British sporting achievements1005British art, music and literature806British education and science1607British legal system1708Britain's democratic tradition5400None of these2698Don't know699Not answered1
707-08	V901a	Which party did your <u>father</u> usually vote for when you were growing up ?	01 Conservative75902 Labour125503 Liberal13504 Scottish National Party905 Plaid Cymru-07 Other1008 Varied1109 National Front-10 Communist Party296 Not applicable/not brought
CARD/ COLUMN NUMBER	QUESTION NUMBER/ VARIABLE NAME	QUESTION	CODES WEIGHTED MARGINALS
			up in Britain/deceased 79 97 Refused to disclose voting 18 00 Did not vote 41 98 Can't remember/ don't know 529 99 Not answered 7
709-10	V901b	And your mother ?	01 Conservative 804
			02 Labour116603 Liberal17004 Scottish National Party805 Plaid Cymru207 Other1008 Varied1709 National Front-10 Communist Party196 Not applicable/not brought1709 Refused to disclose7298 Can't remember/7299 Not answered18

		14, what job did your <u>father</u> have then ?	2 Details obtained	2584
712	V902b	Father's job: reason for no information	 -1 Skip, details obtained 1 No reason given 2 Father dead when R 14 3 Parents separated 4 Did not know father 5 Father sick/never had job 6 Father retired 7 Can't remember/ Don't know 8 Other answers 9 R refused to give details 	2584 18 127 33 14 37 5 21 8 8
713-16	V902d	Did your father supervise or was he responsible for the work of any other people ? About how many ?	<pre>(4 digit code) -1 Skip, no information father's job 0000 No 9997 9997+ 9998 Don't know 9999 Not answered</pre>	271 1252 1 279 26
CARD/ COLUMN NUMBER	QUESTION NUMBER/ VARIABLE NAME	QUESTION	CODES	WEIGHTED MARGINALS
717	V902e	Was he	-1 Skip, no information father's job1 An employee2 Self-employed9 Not answered	271 2109 460 15
718	V902g	Roughly how many people were employed at the place where he worked ?	<pre>-1 Skip, no information father's job 0 No other employees 1 Fewer than 10 2 10-24 3 25-99 4 100-499 5 500 or more 8 Don't know 9 Not answered</pre>	271 126 412 239 358 563 576 282 28
719-21	V902.h	Father's SOC (Standard Occupational Classification 1990)	 -1 Skip, no information on father's job As keyed, 3 digit code 997 Insufficient informat unclassifiable 998 Not answered 999 All others, miscellaneous 	
722-23	V902.i	Father's employment status	 -1 Skip, no information on father's job 1 Self-employed, 25+ employees 2 Self-employed, 1-24 employees 3 Self-employed, no employees 	271 24 261 128

			4Self-employed, no details on employees225Manager, 25+ employees1506Manager, 1-24 employees927Manager, no information on size168Foreman supervisor1689Other employee169310Employee, unclassified1811NA, insufficient information11
724-25	V902.j	Father's socio-economic group	-1 Skip, no information on father's job 271 1 Employer (large establishment) 22 2 Manager (large establishment) 138 2 Employer (small
CARD/ COLUMN NUMBER	QUESTION NUMBER/ VARIABLE NAME	QUESTION	3 Employer (small CODES WEIGHTED MARGINALS
			establishment) 177
			4 Manager (small establishment) 99
			5 Professional (self- employed) 26 6 Professional (employee) 88 7 Intermediate non-manual
			ancillary 97 8 Intermediate non-manual
			foreman 31
			9 Junior non-manual 185 10 Personal services 12
			11 Manual foreman/ supervisor 127
			12 Skilled manual 806
			13 Semi-skilled manual28414 Unskilled manual156
			15 Own account
			non-professional 106 16 Farmers (employers
			and managers) 64
			17 Farmers (own account) 27
			18 Agricultural workers6219 Armed forces49
			20 Not answered/inadequate description 27
726	V902.k	Father's social class	
120	V902.K	Father's Social Class	-1 Skip, no information on father's job 271
			1 I Professional 116
			2 II Managerial & technical 528
			3 IIIN Skilled non-
			manual 238 4 IIIM Skilled manual 1091
			5 IV Partly skilled 368
			6 V Unskilled 167
			7 Armed forces498 Inadequate description27
728-29	V902.m	Father's Standard Ind-	-1 Skip, no information

		ustrial Classification	on father's job 271 As keyed
730-31	V902.n	Father's Goldthorpe- Heath Class	-1 Skip, no information on father's job 271 1 Professional & managerial: high grade 290 2 Professional & managerial: low grade 227 3 Routine office 134 4 Sales & personnel 12 5 Small petty bourgeoisie
CARD/ COLUMN NUMBER	QUESTION NUMBER/ VARIABLE NAME	QUESTION	CODES WEIGHTED MARGINALS
			with employees1736 Small petty bourgeoisie887 Farmers958 Manual foremen, etc.1999 Skilled manual62010 Semi & unskilled60211 Agricultural employees5799 Insufficient5511 formation85
1343-44	FINDDIV*	Father's industrial division - derived	<pre>0 Skip, never had a job 271 1 Agriculture 171 2 Energy/water 258 3 Metal extraction & chemicals 159 4 Metal goods & engineering 300 5 Other manufacturing 292 6 Construction 261 7 Distribution 286 8 Transport & communications 249 9 Banking & finance 98 10 Other services 396 98 Not classifiable 113</pre>
740-41	V903a	Which of these descriptions applies to what you were doing last week, that is, in the seven days ending last Sunday ? (Card)	01In full-time education6402On government training/ employment programme1003In paid work for at least 10 hours in the week159004Waiting to take up paid work805Unemployed and registered14006Unemployed, not registered1907Unemployed, not actively looking for a job1608Permanently sick or disabled10209Wholly retired from work52310Looking after the home368

10 Looking after the home36811 Doing something else
(write in)16

_

CARD/ COLUMN NUMBER	QUESTION NUMBER/ VARIABLE NAME	QUESTION	CODES	WEIGHTED MARGINALS
742	V903b	(If V903a 02 or 05-11) How long ago did you last have a paid job of at least 10 hours a week ?	 -3 Skip, waiting to take up job -2 Skip, in paid work -1 Skip, in full-time education 1 Within past 12 months 2 Over 1, up to 5 years ago 3 Over 5, up to 10 year ago 4 Over 10, up to 20 year ago 5 Over 20 years ago 0 Never had paid job of 10+ hrs/week 9 Not answered 	1590 64 55 5 265 55 258
743	V903c	(If V903a 03-04 or V903b 1- Are you <u>now</u> a member of a trade union or staff association ?	 -5) -2 Skip, never had paid job -1 Skip, full-time education 1 Yes, trade union 2 Yes, staff association 3 No 9 Not answered 	53 64 539 2081 9
744	V903d	(If V903c Code 3) Have you <u>ever</u> been a member of a trade union or staff association ?	 -3 Skip, is now member of trade union/staff association -2 Skip, never had paid job -1 Skip, full-time education 1 Yes, trade union 2 Yes, staff association 3 No 9 Not answered 	648 53 64 855 0n 85 1114 36
745	V904	<pre>Interviewer Code : Respondent's economic position Now I want to ask about your present/future/ last job.</pre>	 -2 Skip, never had paid job 1 In paid work 2 Waiting to take up paid work 3 All others 9 Not answered 	53 1591 8 1202 1
CARD/ COLUMN	QUESTION NUMBER/	QUESTION	CODES	WEIGHTED MARGINALS

NUMBER	VARIABLE NAME			
746-49	V905d	Do you directly supervise or are you directly responsible for the work of any other people ? If yes, how many ?	(4 digit code) -1 Skip, never had paid job 0000 No 9998 Don't know 9999 Not answered	53 1728 5 15
750	V905e	Can I just check, are you	-1 Skip, never had a job 1 An employee 2 Self-employed 9 Not answered	86 2476 285 8
751-52	V905£	(If V905e Code 1) Which of the types of organisation on this card do you work for ? (Card)	 -2 Skip, self-employed -1 Skip, never had a job 01 Private firm or company 02 Nationalised industry/ public corporation 03 Local Authority/Local Education Authority 04 Health Authority/Health Board/NHS hospital 05 Central Government/ Civil Service 06 Charity or Trust 07 Other (write in) 09 Not answered 	285 86 1609 170 346 161 116 48 20 8
753	V905h	<pre>(All who have ever worked) Including yourself, how many people are employed at the place where you usually work from ? If self-employed: Do you have any employees? If yes, how many ?</pre>	-1 Skip, never had a job 0 No employees 1 Under 10 2 10-24 3 25-99 4 100-499 5 500 or more 8 Don't know 9 Not answered	86 143 535 401 566 622 461 19 21
754	V905i	Is the job	 -1 Skip, never had a job 1 Full-time (30+ hours per week) 2 Part-time (10-29 hours per week) 9 Not answered 	86 2176 567 26
755-57	V905.j	Respondent's SOC (Standard Occupational Classification 1990)	<pre>(As keyed) 997 Insufficient information/ unclassifiable 998 Not answered 999 All others, miscellaneous</pre>	8 5 1
CARD/ COLUMN NUMBER	QUESTION NUMBER/ VARIABLE NAME	QUESTION		GHTED INALS
758-59	V905.k	Respondent's employment status	-1 Skip, never had job 1 Self-employed, 25+ employees 2 Self-employed,	86 9

				-24 employees	121
				elf-employed,	1 - 1
				o employees	131
				elf-employed, no detai	3
				n employees anager, 25+ employees	182
				anager, 1-24	102
				mployees	122
				anager, no information	
				n size	1
				oreman supervisor	158
				ther employee	2031
				mployee, unclassified	2
				A, insufficient	
			iı	nformation	9
					0.5
760-61	V905.1	Respondent's socio-		kip, never had job	86
		economic group		mployer (large	0
				stablishment)	9
				anager (large stablishment)	181
				mployer (small	101
				stablishment)	92
				anager (small	
				stablishment)	122
				rofessional	122
				self-employed)	24
				rofessional (employee)	90
				ntermediate non-manual	
				ncillary	328
				ntermediate non-manual	
				oreman	50
			9 J1	unior non-manual	612
			10 Pe	ersonal services	130
			11 Ma	anual foreman/	
			SI	upervisor	70
			12 Sł	cilled manual	379
				emi-skilled manual	325
				nskilled manual	200
				wn account non-	
			-	rofessional	106
				armers (employers &	_
				anagers)	7
				armers (own account)	3
				gricultural workers rmed forces	22 5
				ot answered/	J
				nadequate description	14
			1.	nadequate acbeription	11
CARD/	QUESTION	QUESTION	CODES	5	WEIGHTED
COLUMN	NUMBER /			1	MARGINALS
NUMBER	VARIABLE				
	NAME				
762	V905.m	Bogmondont La costal	1 01	tin notion had tab	86
102	v905.[[]	Respondent's social class		kip, never had job Professional	86 114
		CIADD		I Managerial &	114
				echnical	701
				IIN Skilled non-	701
				anual	677
				IIM Skilled manual	585
				V Partly skilled	465
				Unskilled	207
				rmed forces	5

7 Armed forces58 Inadequate description14

764-65	V905.o	Respondent's Standard Industrial Classification	-1 Skip, never had job As keyed	86
766-67	V905.p	Respondent's Goldthorpe- Heath Class	 -1 Skip, no information on father's job 1 Professional & Managerial: high grade 2 Professional & Managerial: low grade 3 Routine office 4 Sales & personal 5 Small petty bourgeoisie with employees 6 Small petty bourgeoisie without employees 7 Farmers 8 Manual forement, etc. 9 Skilled manual 10 Semi & unskilled manual 11 Agricultural employees 99 Insufficient information 	86 320 449 455 209 86 97 13 132 298 668 21 22
1345-46	RINDDIV*	Respondent's industrial division - derived	<pre>0 Skip, never had a job 1 Agriculture 2 Energy/water 3 Metal extraction & chemicals 4 Metal goods & engineering 5 Other manufacturing 6 Construction 7 Distribution 8 Transport & communications 9 Banking & finance 10 Other services 98 Not classifiable</pre>	86 43 73 95 263 315 155 500 145 265 874 41
CARD/ COLUMN NUMBER	QUESTION NUMBER/ VARIABLE NAME	QUESTION	CODES WEIGH MARGIN	
807	V906a	At present, are you	1 Married 1 2 Living as married 3 Widowed 4 Divorced or separated 5 Not married 9 Not answered	1844 117 246 169 478 2
808-9	V906b	(If V906a 1 or 2) Which of these descriptions applied to what your husband/ wife/partner was doing last week, that is the seven days ending last Sunday ? (Card)	 -1 Skip, not (living as) married 01 In full-time education 02 On government training/ employment programme 03 In paid work for at least 10 hours in the week 04 Waiting to take up paid work 05 Unemployed and registered 	892 11 3 1161 4 64

			06	Unemployed, <u>not</u>	9
			07	registered Unemployed, <u>not</u> actively	9
			07	looking for a job	6
			08	Permanently sick or	0
				disabled	65
			09	Wholly retired from	
				work	313
				Looking after the home	317
			11	Doing something else	_
			0.0	(write in)	5
			99	Not answered	2
810	V906c	(If V906b 02, or 05-11 at b)			
		How long ago did your		Skip, waiting to take	
		husband/wife/partner		up paid work	4
		last have a paid job		Skip, in paid work	1161
		of at least 10 hours	-3	Skip, in full-time	
		a week ?	-	education	11
			- T	Skip, not (living as) married	892
			1	Within past 12 months	104
				Over 1, up to 5 years	101
			_	ago	205
			3	Over 5, up to 10 years	
				ago	171
			4	Over 10, up to 20 years	
			_	ago	164
				Over 20 years ago	102
			6	Never had paid job of 10+ hours a week	36
			۵	Not answered	30 5
			9	NOC ALLEWELEA	J

CARD/ COLUMN NUMBER	QUESTION NUMBER/ VARIABLE NAME	QUESTION	CODES	WEIGHTED MARGINALS
811	V906d	(If V906b 03-04 or V906c 1- Is your husband/wife/ partner now, or has he/she ever been a member of a trade union ?	 5) -3 Skip, in full-time education -2 Skip, never had paid job -1 Skip, not (living as) married 1 Yes, now 2 Yes, used to be 3 No 8 Don't know 9 Not answered 	11 36 892 394 470 929 95 28
812	V907	Interviewer code: Spouse/partner's economic position	 -2 Skip, never had paid job -1 Skip, not (living as) married 1 In paid work 2 Waiting to take up paid work 3 All others 9 Not answered 	36 892 1161 757 5
		Now I want to ask you about your husband/		

		wife/partner's present/ future/last job.		
813-16	V908d	Does he/she directly supervise or is he/she directly responsible for the work of any other people ? If yes, how many ?	<pre>(4 digit code) -2 Skip, never had paid job -1 Skip, not (living as) married 0000 No 1 9998 Don't know 9999 Not answered</pre>	36 892 210 37 22
817	V908e	Is he/she	 -2 Skip, never had a job -1 Skip, not (living as) married 1 An employee 2 Self-employed 9 Not answered 	36 892 660 251 16
818-19	V908f	(If V908e Code 1) Which of the following types of organisation does he/she work for ? (Card)	02 Nationalised industry/ public corporation	251 36 892 .066 118
CARD/ COLUMN NUMBER	QUESTION NUMBER/ VARIABLE NAME	QUESTION	03 Local Authority/Local CODES WEIGH MARGIN	
			Education Authority 04 Health Authority/Health Board/NHS hospital 05 Central Government/ Civil Service 06 Charity or Trust 07 Other (write in) 99 Not answered	229 107 102 25 9 21
820	V908h	Including him/herself roughly how many people are employed at the place where he/she usually works from ? If self-employed: Does he/she have any employees ? If yes: How many ?	-2 Skip, never had a job -1 Skip, not (living as) married 0 No employees 1 Under 10 2 10-24 3 25-99 4 100-499 5 500 or more 8 Don't know 9 Not answered	33 892 114 296 211 355 318 243 42 351
821	V908i	Is the job	<pre>-2 Skip, never had a job -1 Skip, not (living as) married 1 Full-time (30+ hours per week) 1 2 Part-time (10-29 hours per week) 9 Not answered</pre>	36 892 484 390 54
822-24				

		Classification 1990)	married 996 Never had a job 997 Insufficient information/	892 36
			997 Insufficient information/ unclassifiable 998 Not answered 999 All others,	12 14
			miscellaneous	2
825-26	V908.k	Spouse/partner's	-2 Skip, never had job	36
		employment status	-1 Skip, not (living as) married	892
			1 Self-employed, 25+ employees	15
			2 Self-employed, 1-24 employees	99
			3 Self-employed, no employees	118
			4 Self-employed, no	-
			details on employees 5 Manager, 25+ employees	6 152
CARD/	QUESTION	QUESTION	6 Manager, 1-24 employees CODES WE	80 IGHTED
COLUMN NUMBER	NUMBER/ VARIABLE NAME		MAR	GINALS
			7 Manager, no information	_
			on size 8 Foreman supervisor	7 117
			9 Other employee 10 Employee, unclassified	1312 6
			<pre>11 NA, insufficient information</pre>	18
827-28	V908.1	Spouse/partner's	-2 Skip, never had job	36
		socio-economic group	-1 Skip, not (living as) married	892
			1 Employer (large establishment)	12
			2 Manager (large establishment)	150
			3 Employer (small establishment)	76
			4 Manager (small	
			establishment) 5 Professional	87
			(self-employed) 6 Professional (employee)	20 71
			7 Intermediate non-manual ancillary	198
			8 Intermediate non-manual foreman	24
			9 Junior non-manual	413
			10 Personal services 11 Manual foreman/	87
			supervisor 12 Skilled manual	65 234
			13 Semi-skilled manual 14 Unskilled manual	219 118
			15 Own account	102
			non-professional 16 Farmers (employers &	_
			managers) 17 Farmers (own account)	6 4
			18 Agricultural workers	10

			20 Not answered/inadequate	7
829	V908.m	Spouse/partner's social class	-1 Skip, not (living as) married 89	2
CARD/ COLUMN NUMBER	QUESTION NUMBER/ VARIABLE NAME	QUESTION	4 IIIM Skilled manual 42 5 IV Partly skilled 30 CODES WEIGHTE MARGINAL	9 D
				9 7 5
831-32	V908.o	Spouse/partner's Standard Industrial Classification	-2 Skip, never had job 3 -1 Skip, not (living as) married 89 As keyed	6
833-34	V908.p	Spouse/partner's Goldthorpe-Heath Class	-2Skip, never had job3-1Skip, not (living as) married891Professional & managerial: high grade262Professional & managerial: low grade293Routine office294Sales & personal125Small petty bourgeoisie with employees76Small petty bourgeoisie without employees97Farmers18Manual foreman, etc.119Skilled manual1810Semi & unskilled manual4211Agricultural employees999Insufficient11	1 8 9 0 6 1 0 6
1347-48	SINDDIV*	Spouse/partner's industrial division - - derived	-1 Skip, not (living as) married 89 0 Skip, never had a job/ not answered 4 1 Agriculture 2 2 Energy/water 5 3 Metal extraction &	

chemicals 71 4 Metal goods & engineering 181 5 Other manufacturing 214 6 Construction 144 7 Distribution 326 8 Transport &

communications	114
9 Banking & finance	187
10 Other services	570
98 Not classifiable	39

CARD/ COLUMN NUMBER	QUESTION NUMBER/ VARIABLE NAME	QUESTION	CODES	WEIGHTED MARGINALS
846	V909a	Do you, or does anyone in your household, own or have the use of a car or a van ?	l Yes, one 2 Yes, two or more 3 No 9 Not answered	1333 905 613 3
847	V909b	Are you, or is anyone in your household, covered by a private health insurance scheme that allows you to get private medical treatment ?	1 Yes, through group 2 Yes, individually 3 No 4 Yes, both 8 Don't know 9 Not answered	443 178 2196 8 27 3
848	V910a	In recent years the gov- ernment has privatised many industries by selling shares to the public. Did you (or your husband/wife/ /partner) buy any of these shares at the time they were being sold off ?	 Yes, have shares now Yes, bought but none owned now No, never bought any Applied for shares but none allocated Don't know Not answered 	576 187 2080 1 5 7
849	V910b	(If V910a 1 or 2) When did you first buy shares from the government in one of the privatisations ?	 -1 Skip, not bought shares 1 Before the 1987 general election 2 Since the 1987 general election 8 Don't know 9 Not answered 	2092 323 350 85 5
850	V910c	And do you (or your husband/wife/partner) own any <u>other</u> shares quoted on the stock exchange including unit trusts ?	1 Yes 2 No 9 Not answered	622 2220 13
851	V910d	(If V910c Code 1 and V910a 1 Which shares did you buy first - the shares in privatised companies or the other shares ?	 or 2) -1 Skip, do not own both 1 Privatised shares bought first 2 Other shares bought first 3 Both at same time 9 Not answered 	2512 124 210 1 8
852-53	V911	How old were you when you completed your continuous full-time education ?	<pre>(2 digit code) 97 Still in full-time education 00 Had no schooling at a 99 Not answered</pre>	59 11 5 12

CARD/ COLUMN NUMBER	QUESTION NUMBER/ VARIABLE NAME	QUESTION	CODES	WEIGHTED MARGINALS
854	V912a	Have you passed any of the examinations on this card ? (Card)	l Yes 2 No 9 Not answered	1470 1377 8
1349-50	V912b.01	Qualification obtained: CSE 2-5, GCE D-E, GCSE D-G, etc.	 -1 Skip, no school qualifications 0 Does not have 1 Has qualification 98 Don't know 99 Not answered 	1385 799 667 3 2
1351-52	V912b.02	Qualification obtained: CSE 1, GCE A-C, GCSE A-C, etc.	 -1 Skip, no school qualifications 0 Does not have 2 Has qualification 98 Don't know 99 Not answered 	1385 400 1065 3 2
1353-54	V912b.03	Qualification obtained: GCE A' Level, S' Level, Highers, etc.	 -1 Skip, no school qualifications 0 Does not have 3 Has qualification 98 Don't know 99 Not answered 	1385 974 491 3 2
1355-56	V912b.04	Qualification obtained: Overseas school leaving exam/certificate	 -1 Skip, no school qualifications 0 Does not have 4 Has qualification 98 Don't know 99 Not answered 	1385 1438 27 3 2
863	V913a	And have you passed any of the exams or got any of the qualifications on <u>this</u> card ? (Card)	1 Yes 2 No 9 Not answered	1383 1468 4
1357-58	V913b.01	Qualification obtained: trade apprenticeship	 -1 No post-school qualifications 0 Does not have 5 Has qualification 98 Don't know 99 Not answered 	1471 1166 214 3 2
1359-60	V913b.02	Qualification obtained: RSA clerical, etc.	 -1 No post-school qualifications 0 Does not have 6 Has qualification 98 Don't know 99 Not answered 	1471 1070 310 3 2
CARD/ COLUMN NUMBER	QUESTION NUMBER/ VARIABLE NAME	QUESTION	CODES	WEIGHTED MARGINALS
1361-62	V913b.03	Qualification obtained: City & Guilds craft/	-1 No post-school qualifications	1471

		intermediate/ordinary	0 Does not have 7 Has qualification 98 Don't know 99 Not answered	1128 251 3 2
1363-64	V913b.04	Qualification obtained: City & Guilds advanced	 -1 No post-school qualifications 0 Does not have 8 Has qualification 98 Don't know 99 Not answered 	1471 1278 102 3 2
1365-66	V913b.05	Qualification obtained: City & Guilds full technological	 -1 No post-school qualifications 0 Does not have 9 Has qualification 98 Don't know 99 Not answered 	1471 1320 60 3 2
1367-68	V913b.06	Qualification obtained: ONC, OND, BEC, TEC General, etc.	 -1 No post-school qualifications 0 Does not have 10 Has qualification 98 Don't know 99 Not answered 	1471 1247 133 3 2
1369-70	V913b.07	Qualification obtained: HNC, HND, BEC, TEC Higher, etc.	 -1 No post-school qualifications 0 Does not have 11 Has qualification 98 Don't know 99 Not answered 	1471 1277 102 3 2
1371-72	V913b.08	Qualification obtained: teacher training	 -1 No post-school qualifications 0 Does not have 12 Has qualification 98 Don't know 99 Not answered 	1471 1262 118 3 2
1373-74	V913b.09	Qualification obtained: nursing qualification	 -1 No post-school qualifications 0 Does not have 13 Has qualification 98 Don't know 99 Not answered 	1471 1156 89 3 2
1375-76	V913b.10	Qualification obtained: University/CNAA degree/ diploma	-1 No post-school qualifications 0 Does not have 14 Has qualification	1471 1156 224
CARD/ COLUMN NUMBER	QUESTION NUMBER/ VARIABLE NAME	QUESTION	CODES	WEIGHTED MARGINALS
			98 Don't know 99 Not answered	3 2
1377-78	V913b.11	Qualification obtained: other technical/ business qualification	-1 No post-school qualifications 0 Does not have 15 Has qualification 98 Don't know 99 Not answered	1471 1202 178 3 2

1379-80	V913b.12	Qualification obtained: other academic/ vocational qualification	-1 No post-school qualifications 0 Does not have 16 Has qualification 98 Don't know 99 Not answered	1471 1192 188 3 2
1325	HEDQUAL*	Respondent highest educational qual- ification - derived	 Degree Higher education below degree A' level or equivalent O' level or equivalent CSE or equivalent Foreign or other No qualifications Don't know/not answered 	224 417 304 539 313 44 1010 5
941	V914a	Did you go to a private, fee-paying primary or secondary school in Britain ? At primary level, secondary level, or both ?	1 Yes, primary level 2 Yes, secondary level 3 Yes, both 4 No, neither 9 Not answered	42 181 131 2494 7
942	V914b	Have you ever sent - or are you considering sending - any children in your care to a private, fee-paying primary or secondary school in Britain ?	1 Yes, in the past 2 Yes, now 3 Yes, considering 4 No 5 Never had any children in my care 9 Not answered	182 56 108 1953 540 16
943-44	V915a	To which of these groups do you consider you belong ? (Card)	 01 Black African/Caribbean or other origin 02 Asian Indian origin 03 Asian Pakistani origin 04 Asian Bangladeshi origin 05 Asian Chinese origin 06 Asian Other origin (write in) 07 White British origin 08 White Irish origin 09 White Other origin 	42 33 11 - 7 5 2626 68
CARD/ COLUMN NUMBER	QUESTION NUMBER/ VARIABLE NAME	QUESTION	09 White Other origin CODES M	WEIGHTED IARGINALS
			(write in) 10 Mixed race 97 Refused 98 Don't know 99 Not answered	53 3 1 5
945	V915b	Interviewer Code: Respondent's Sex	1 Male 2 Female	1335 1520
946-7	V915c	What was your age last birthday ?	(2 digit code) 98 Refused 99 Not answered	6 34
1326	RAGECAT*	Respondent age, banded - derived	1 18-24 2 25-34 3 35-44	290 551 540

			4 45-54 5 55-59 6 60-64 7 65+ 8 Refused/not answered	469 206 215 545 39
1327-28	RSEXAGE*	Respondent age within gender - derived	<pre>1 Male 18-24 2 Male 25-34 3 Male 35-44 4 Male 45-54 5 Male 55-59 6 Male 60-64 7 Male 65+ 8 Male refused/not answered 9 Female 18-24 10 Female 25-34 11 Female 35-44 12 Female 45-54 13 Female 55-59 14 Female 60-64 15 Female 65+ 16 Female refused/not answered</pre>	139 262 253 223 114 100 229 15 151 289 287 245 92 115 316 24
948-9	V916	Do you regard yourself as belonging to any particular religion ? Which ?	<pre>00 No religion 01 Christian - no denomination 02 Roman Catholic 03 Church of England/ Anglican/Episcopal 04 Presbyterian/Church of Scotland 05 Methodist 06 Baptist 07 United Reform Church/ Congregational</pre>	883 97 284 1156 140 104 42
CARD/ COLUMN NUMBER	QUESTION NUMBER/ VARIABLE NAME	QUESTION	Congregational CODES	24 WEIGHTED MARGINALS
			<pre>08 Free Presbyterian 09 Brethren 10 Other Protestant (write in) 11 Other Christian (write in) 12 Jewish 13 Hindu 14 Islam/Muslim 15 Sikh 16 Buddhist 17 Other non-Christian (write in) 97 Refused/unwilling to sa 99 Not answered</pre>	2 3 42 9 9 8 22 15 1 1 8 2 7
1329	Religsum*	Respondent religious affiliation - derived	 Church of England, Anglican Church of Scotland, Presbyterian Roman Catholic Other Christian Non-Christian 	1156 140 284 324 59

			6 No religion 8 Don't know/not answered	883 9
950-51	V917	In what religion, if any, were you brought up ? What was your family's religion ?	-1 Skip, refused religion 00 No religion 01 Christian - no denomination	2 229 83
			02 Roman Catholic 03 Church of England/	354
			Anglican/Episcopal 04 Presbyterian/Church of Scotland	1546 195
			05 Methodist 06 Baptist	188 62
			07 United Reform Church/ Congregational 08 Free Presbyterian	38 8
			09 Brethren 10 Other Protestant	5
			(write in) 11 Other Christian (write in)	50 7
			12 Jewish 13 Hindu	11 11
			14 Islam/Muslim 15 Sikh	22 16
			16 Buddhist 17 Other non-Christian	4
	OTTECTTON	OTTECTION	(write in) 97 Refused/unwilling to say	
CARD/ COLUMN NUMBER	QUESTION NUMBER/ VARIABLE NAME	QUESTION		IGHTED GINALS
			99 Not answered	25
1330	Famrlsum*	Respondent religion in which brought up - derived	1 Church of England/ Anglican 2 Church of Scotland/	1546
			Presbyterian 3 Roman Catholic 4 Other Christian	195 354 441
			5 Non-Christian 6 No religion	65 229
			8 Don't know/not answered	27
952	V918	(If any religion at V916 or Apart from such special occasions as weddings,	-3 Skip, no (family) religion	229
		funerals, baptisms, etc. how often nowadays do you attend	-1 Skip, refused religion 1 Once a week or more 2 Less often, but at	2 356
		services or meetings connected with your religion ?	least once a month 3 Several times a year 4 At least once a year	167 261 224
			<pre>5 Less often than once a year 8 Varies/don't know 0 Nover(prostigally)</pre>	120 45
			<pre>0 Never/practically never 9 Not answered</pre>	1391 60
953	V919a	Interviewer Code:	1 Private household	2839

		Accommodation is	2 Institution (specify) 14 9 Not answered 2
954-55	V919b	(If V919a Code 1) Does your household own or rent this accommodation ? If owns: Outright or on mortgage ? If rents: From whom ?	-1 Skip, institution 14 01 Owns: (leasehold/freehold) outright 752 02 Owns: Buying (leasehold/ freehold) on mortgage 1298 03 Rents: Local Authority 547 04 Rents: New Town Development Corporation 4 05 Rents: Housing Association 64 06 Rents: Property company 16 07 Rents: Employer 17 08 Rents: Other organisations 18 09 Rents: Relative 19 10 Rents: Other individual 68 11 Rent free, squatting etc. 21 12 Rents: Trust/Housing Action Trust 7 98 Don't know -
CARD/ COLUMN NUMBER	QUESTION NUMBER/ VARIABLE NAME	QUESTION	CODES WEIGHTED MARGINALS 99 Not answered 12
1331	TENURE2*	Respondent's house- hold tenure, compressed - derived	<pre>-1 Skip, institution/ not answered 16 1 Owned/being bought with mortgage 2050 2 Rented (Local Authority/ New Town Development Corporation) 551 3 Rented (Housing Association/Housing Action Trust) 70 4 Rented (Other - employer, relative, other individual etc.) 137 5 Rent free/squatting 21 9 No information 9</pre>
956	V919c	(If V919b Code 02) How are you and your household coping with your mortgage these days ? Does it make things	-2 Skip, no mortgage 1546 1 Very difficult 137 2 A bit difficult 328 3 Or, not really difficult 790 8 Don't know 32 9 Not answered 23
957	V919d	(If V919b 01 or 02) Did you, or the person responsible for the mortgage, buy your present home from the local authority as a tenant	-2 Skip, not owner 794 1 Yes 250 2 No 1798 9 Not answered 14 ?
958	V919e	(If V919d Code 2) Have you yourself, or the person responsible	-3 Skip, bought home 250 -2 Skip, not owner 805 1 Yes 52

		for the mortgage here,	2 No	1733
		<u>ever</u> bought any past home from the local authority as a tenant ?	9 Not answered	14
959	V919f	(If V919b 03-11) Have you <u>ever</u> bought a council house or flat that you were living in ?	 -2 Skip, doesn't rent -1 Skip, institution 1 Yes, present home 2 Yes, past home 3 No 9 Not answered 	2050 14 9 763 19
1332	EVRBYLA*	Ever bought a home from a Local Authority ? Derived	-1 Skip, institution/not answered0 Never bought from LA1 Bought from LA	16 2527 312
CARD/ COLUMN NUMBER	QUESTION NUMBER/ VARIABLE NAME	QUESTION	CODES	WEIGHTED MARGINALS
960-63	V919g	(If yes at d, e, or f) In what year did you buy accommodation from a council ?	(4 digit code) 9998 Don't know/can't remember 9999 Not answered	19 13
964-65	V920	Which of these is the <u>main</u> source of income for you (and your husband/wife/partner) at present ? (Card)	<pre>01 Earnings from</pre>	1769 203 425 60 164 3 106 1 36 32 33
			12 Other main source (write in) 96 Refused 98 Don't know 99 Not answered	8 9 - 6
966-67	V921	Which of the letters on this card represents the <u>total</u> income of your household from <u>all</u> sources, before tax ? (Card)	01 £3,999 or less 02 £4,000-5,999 03 £6,000-7,999 04 £8,000-9,999 05 £10,000-11,999 06 £12,000-14,999 07 £15,000-17,999 08 £18,000-19,999 09 £20,000-22,999	244 313 195 167 177 214 232 133 156

			10 £23,000-25,999 11 £26,000-25,999 12 £29,000-31,999 13 £32,000-34,999 14 £35,000-37,000 15 £38,000 or more 97 Refused 98 Don't know 99 Not answered	139 108 85 66 55 187 121 216 48
CARD/ COLUMN NUMBER	QUESTION NUMBER/ VARIABLE NAME	QUESTION	CODES	WEIGHTED MARGINALS
1333	HHIncQua*	Household income quartile - derived	<pre>1 Under £5,999 2 £6,000-11,999 3 £12,000-19,999 4 £20,000+ 7 Refused 8 Don't know 9 Not answered</pre>	557 539 579 769 121 216 48
968-69	V922	At the <u>last</u> general election (1987), which party did you vote for then ?	<pre>01 Conservative 02 Labour 03 SDP or Liberal or Alliance 04 Scottish National Party 05 Plaid Cymru 06 Green Party 07 Other (write in) 08 National Front 09 Communist Party 00 Did not vote 96 Not eligible/too young to vote 98 Don't remember 97 Refused to disclose 99 Not answered</pre>	1102 768 300 32 5 11 1 - 1 339 194 57 41 5
970	V923a	Is there a telephone in your part of this accommodation ?	1 Yes 2 No 9 Not answered	2575 271 9
971	V923b	In case my supervisor needs to contact you, could we please have your telephone number ?	-1 Skip, no telephone 1 Number given 2 Number refused	281 2345 230
972	V923c	It would be helpful if you could give us your postcode, if you know it.	1 Postcode given 2 Postcode refused 3 Postcode not known	2736 17 102
973	V924a	When the next general election comes round (likely to be in 4/5 years time), would you be willing to take part in a similar survey ?	1 Yes, willing 2 No, not willing 9 Not answered	2491 361 4

974 CARD/ COLUMN NUMBER	V924b QUESTION NUMBER/ VARIABLE NAME	After the next general election, if we fail to make contact with you at the address given, is there another address/'phone number of someone who would QUESTION	 -1 Skip, unwilling to give address 1 Another address/ tel. no. given 2 No other address/ tel. no. given 9 Not answered CODES 	365 1162 1279 51 WEIGHTED MARGINALS
		know your whereabouts ?		
1007	V925a	This self-completion questionnaire was	 Filled in immediately after interview in your presence Or, left behind to be filled in later Or, refused 	1893 862 100
1009-12	V925c	Time interview ended	(4 digit code) 9999 Not answered	6
1013-15	V925d	Total length of inter- view	(3 digit code) 999 Not answered	5
1016-19	V925e	Interviewer number	(4 digit code)	
1020-25	V925f	Date of interview	(day 2 digits month 2 digits year (92) 2 digits) 999992 Not answered	1
1020-21	V925f.D	Day of month of interview	(2 digit code) 99 Not answered	б
1022-23	V925f.M	Month of interview	(2 digit code) 99 Not answered	1
1024-25	V925f.Y	Year of interview	(2 digit code)	

CARD/ COLUMN NUMBER	QUESTION NUMBER/ VARIABLE NAME	QUESTION	CODES	WEIGHTED MARGINALS
CROSS-SE	CTION (NEW S	AMPLE): SELF-COMPLETION QUES	TIONNAIRE	
1114	REC11	How self-completion questionnaire was actually returned	 By interviewer with face-to-face q'aire By interviewer after face-to-face By respondent 	2061 393 222
1119	V201a	During the election campaign: Did you go to hear any candidate at a political meeting ?	1 Yes 2 No 8 Don't know 9 Not answered	101 2560 _ 15
1120	V201b	During the election campaign: Did you read or glance at any election leaflets from any party ?	1 Yes, read 2 Yes, glanced at 3 No 8 Don't know 9 Not answered	1214 988 456 _ 18
1121	V202a	How important are the following parts of an MP's job : Speaking in Parliament ?	<pre>1 Very important 2 Quite important 3 Not very important 4 Not at all important 8 Can't choose 9 Not answered</pre>	1024 1139 339 49 71 54
1122	V202b	How important are parts of an MP's job : Holding regular constituency surgeries?	<pre>1 Very important 2 Quite important 3 Not very important 4 Not at all important 8 Can't choose 9 Not answered</pre>	1529 857 143 19 86 41
1123	V202c	How important are parts of an MP's job : Attending local Party meetings ?	<pre>1 Very important 2 Quite important 3 Not very important 4 Not at all important 8 Can't choose 9 Not answered</pre>	1083 1168 261 45 58 61
1124	V202d	How important are parts of an MP's job : Helping with individual problems ?	<pre>1 Very important 2 Quite important 3 Not very important 4 Not at all important 8 Can't choose 9 Not answered</pre>	1454 956 145 27 38 56
CARD/ COLUMN NUMBER	QUESTION NUMBER/ VARIABLE NAME	QUESTION	CODES	WEIGHTED MARGINALS
1125	V202e	How important are parts of an MP's job :	1 Very important 2 Quite important	1317 882

		Supporting the Party leader ?	<pre>3 Not very important 4 Not at all important 8 Can't choose 9 Not answered</pre>	286 61 53 77
1126	V202f	How important are parts of an MP's job : Speaking to the national press and TV ?	1 Very important 2 Quite important 3 Not very important 4 Not at all important 8 Can't choose	467 912 882 287 58
1127	V202g	How important are parts of an MP's job : Defending Party policy?	<pre>9 Not answered 1 Very important 2 Quite important 3 Not very important 4 Not at all important 8 Can't choose 9 Not answered</pre>	69 1176 991 297 87 78 46
1128	V203a	Agree/disagree: Why there are so few women in parliament at the present time: Women don't come forward to be considered as candidates	 Strongly agree Agree Neither agree nor disagree Disagree Strongly disagree Can't choose Not answered 	240 1100 652 487 55 105 37
1129	V203b	Agree/disagree: Why there are so few women in parliament at the present time: Women lose votes	 Strongly agree Agree Neither agree nor disagree Disagree Strongly disagree Can't choose Not answered 	76 336 557 1177 398 87 44
1130	V203c	Agree/disagree: Why there are so few women in parliament at the present time: Women are not given the opportunities by political parties	 Strongly agree Agree Neither agree nor disagree Disagree Strongly disagree Can't choose Not answered 	351 1059 590 483 68 85 40
CARD/ COLUMN NUMBER	QUESTION NUMBER/ VARIABLE NAME	QUESTION	CODES	WEIGHTED MARGINALS
1131	V203d	Agree/disagree: Why there are so few women in parliament at the present time: Women are not suited to the job of an MP	 Strongly agree Agree Neither agree nor disagree Disagree Strongly disagree Can't choose Not answered 	62 108 327 1287 808 43 39

1132	V203e	Agree/disagree: Why there are so few women in parliament at the present time: Women are not interested in politics	 Strongly agree Agree Neither agree nor disagree Disagree Strongly disagree Can't choose Not answered 	35 156 338 1300 762 49 36
1133	V204a	Agree/disagree: Ordinary working people get their fair share of the nation's wealth	 Agree strongly Agree Neither agree nor disagree Disagree Disagree strongly Can't choose Not answered 	69 485 630 1146 324 1 21
1134	V204b	Agree/disagree: There is one law for the rich and one for the poor	 Agree strongly Agree Neither agree nor disagree Disagree Disagree strongly Can't choose Not answered 	601 917 452 593 98 - 14
1135	V204c	Agree/disagree: Unless the government controls private business, industrialists will have too much influence	 Agree strongly Agree Neither agree nor disagree Disagree Disagree strongly Can't choose Not answered 	274 917 789 571 83 9 33
1136	V204d	Agree/disagree: Young people today don't have enough respect for traditional British values	 Agree strongly Agree Neither agree nor disagree Disagree Disagree strongly Can't choose 	544 1172 485 411 43
CARD/ COLUMN NUMBER	QUESTION NUMBER/ VARIABLE NAME	QUESTION	9 Not answered CODES	21 WEIGHTED MARGINALS
1137	V204e	Agree/disagree: Censorship of films and magazines is necessary to uphold moral standards	 Agree strongly Agree Neither agree nor disagree Disagree Disagree strongly Can't choose Not answered 	630 1185 407 364 67 4 18
1138	V204f	Agree/disagree: There is no need for strong trade unions to protect employees' working conditions and wages	 Agree strongly Agree Neither agree nor disagree Disagree Disagree strongly Can't choose 	122 598 579 1074 276 6

			9 Not answered	20
1139	V204g	Agree/disagree: Private enterprise is the best way to solve Britain's economic problems	 Agree strongly Agree Neither agree nor disagree Disagree Disagree strongly Can't choose Not answered 	196 771 867 654 156 11 20
1140	V204h	Agree/disagree: Major public services and industries ought to be in state ownership	 Agree strongly Agree Neither agree nor disagree Disagree Disagree strongly Can't choose Not answered 	326 703 727 748 144 9 18
1141	V205a	Agree/disagree: There should be far greater equality of wage and salary levels in Britain	 Agree strongly Agree Neither agree nor disagree Disagree Disagree strongly Can't choose Not answered 	546 1170 464 442 31 3 20
1142	V205b	Agree/disagree: It is the government's responsibility to provide a job for everyone who wants one	<pre>1 Agree strongly 2 Agree 3 Neither agree nor disagree 4 Disagree 5 Disagree strongly 8 Can't choose 9 Not answered</pre>	439 922 509 718 69 _ 19
CARD/ COLUMN NUMBER	QUESTION NUMBER/ VARIABLE NAME	QUESTION	CODES	WEIGHTED MARGINALS
1143	V205c	Agree/disagree: People should be allowed to organise public meetings to protest against the government	 Agree strongly Agree Neither agree nor disagree Disagree Disagree strongly Can't choose Not answered 	373 1293 626 310 39 3 30
1144	V205d	Agree/disagree: Homosexual relations are always wrong	 Agree strongly Agree Neither agree nor disagree Disagree Disagree strongly Can't choose Not answered 	332 386 959 736 225 6 31
1145	V205e	Agree/disagree: People in Britain should be more tolerant of those who lead unconventional lives	1 Agree strongly 2 Agree 3 Neither agree nor disagree 4 Disagree	209 1087 942 341

			5 Disagree strongly 8 Can't choose 9 Not answered	59 5 32
1146	V205f	Agree/disagree: Management will always try to get the better of employees if it gets the chance	 Agree strongly Agree Neither agree nor disagree Disagree Disagree strongly Can't choose Not answered 	379 1042 556 605 65 5 23
1147	V205g	Agree/disagree: Political parties which wish to overthrow democracy should be allowed to stand in general elections	<pre>1 Agree strongly 2 Agree 3 Neither agree nor disagree 4 Disagree 5 Disagree strongly 8 Can't choose 9 Not answered</pre>	69 460 692 939 475 10 30
1148	V206a	Which of these two statements comes <u>closest</u> to your own views ? Industry should	 Be prevented from causing damage to the countryside, even if this sometimes leads to higher prices Keep prices down, even if this sometimes causes damage to the 	2361
CARD/ COLUMN NUMBER	QUESTION NUMBER/ VARIABLE NAME	QUESTION	CODES WI MAJ	EIGHTED RGINALS
			countryside 8 Don't know 9 Not answered	255 20 40
1149	V206b	Which of these two statements comes <u>closest</u> to your own views ?	 The countryside should be protected from development, even if this sometimes leads to fewer new jobs New jobs should be created, even if this sometimes causes damage to the countryside Don't know Not answered 	1818 788 26 45
1150	V207a	How often do you watch/ listen to the following television/radio news programme: BBC1 9 o'clock News	 Never One day a week or less often 2-3 days a week 4 or more days a week 8 Don't know 9 Not answered 	287 507 916 867 _ 99
1151	V207b	How often do you watch/ listen to the following television/radio news programme: BBC1 6 o'clock News ?	<pre>1 Never 2 One day a week or less often 3 2-3 days a week 4 4 or more days a week</pre>	586 602 558 790

			8 Don't know 9 Not answered	140
1152	V207c	How often do you watch/ listen to the following	1 Never 2 One day a week	386
		television/radio news programme: ITN News at Ten ?	or less often 3 2-3 days a week 4 4 or more days a week 8 Don't know	694 786 672
			9 Not answered	138
1153	V207d	How often do you watch/ listen to the following	1 Never 2 One day a week	1219
		television/radio news programme: ITN 5.40 pm News ?	or less often 3 2-3 days a week 4 4 or more days a week 8 Don't know	566 280 385
			9 Not answered	226
1154	V207e	How often do you watch/ listen to the following television/radio news	1 Never 2 One day a week or less often	1443 705
CARD/ COLUMN NUMBER	QUESTION NUMBER/ VARIABLE NAME	programme: QUESTION	3 2-3 days a week CODES	245 WEIGHTED MARGINALS
		BBC2 Newsnight ?	4 4 or more days a week	97
			8 Don't know 9 Not answered	- 185
1155	V207f	How often do you watch/ listen to the following	1 Never 2 One day a week	1918
		television/radio news programme: Channel 4 7 o'clock	or less often 3 2-3 days a week 4 4 or more days a week	375 131 63
		News ?	8 Don't know 9 Not answered	188
1156	V207g	How often do you watch/ listen to the following	1 Never 2 One days a week	1984
		television/radio news	or less often	178
		programme: Radio 4 Today Programme?	3 2-3 days a week 4 4 or more days a week	108 258
		Radio i foddy ffogfamme.	8 Don't know 9 Not answered	148
1157	V208	Leading up to a general	1 A great deal	297
110,	1200	election, a lot of time	2 Quite a bit	608
		on television news is spent on politics and	3 Some 4 A little	790 662
		the election campaign.	5 None	290
		How much attention do you generally pay to these items ?	8 Can't choose 9 Not answered	9 19
1158	V209a	Please say whether you	1 Never watch	298
		think this programme favoured any one	2 Did not favour a political party	1514
		political party in the general election and,	3 Favoured the Conservative Party	391
		if so, which party it favoured:	4 Favoured the Labour Party	260
		BBC1 9 o'clock News	5 Favoured the	

			Liberal Democrats 8 Don't know 9 Not answered	8 38 167
1159	V209b	Please say whether you think this programme	1 Never watch 2 Did not favour	599
		favoured any one political party in the	a political party 3 Favoured the	1308
		general election and, if so, which party it	Conservative Party 4 Favoured the	293
		favoured: BBC1 6 o'clock News	Labour Party 5 Favoured the	216
			Liberal Democrats 8 Don't know 9 Not answered	8 34 218
CARD/ COLUMN NUMBER	QUESTION NUMBER/ VARIABLE NAME	QUESTION	CODES	WEIGHTED MARGINALS
1160	V209c	Please say whether you think this programme	1 Never watch 2 Did not favour	397
		favoured any one political party in the	a political party 3 Favoured the	1596
		general election and, if so, which party it	Conservative Party 4 Favoured the	242
		favoured: ITN News at Ten	Labour Party 5 Favoured the	162
			Liberal Democrats 8 Don't know	20 35
			9 Not answered	224
1161	V209d	Please say whether you think this programme	1 Never watch 2 Did not favour	1239
		favoured any one political party in the	a political party 3 Favoured the	936
		general election and, if so, which party it	Conservative Party 4 Favoured the	122
		favoured: ITN 5.40 pm News	Labour Party 5 Favoured the	88
			Liberal Democrats 8 Don't know	9 28
1160		-1	9 Not answered	254
1162	V209e	Please say whether you think this programme	1 Never watch 2 Did not favour	1455
		favoured any one political party in the	a political party 3 Favoured the	721
		general election and, if so, which party it	Conservative Party 4 Favoured the	114
		favoured: BBC2 Newsnight	Labour Party 5 Favoured the	125
			Liberal Democrats 8 Don't know 9 Nat angeward	7 12 242
1100	112005	Dloogo gov thather are	9 Not answered	242
1163	V209f	Please say whether you think this programme	1 Never watch 2 Did not favour a	1932
		favoured any one political party in the	political party 3 Favoured the	435
		general election and, if so, which party it	Conservative Party 4 Favoured the	29
		favoured: Channel 4 7 o'clock	Labour Party 5 Favoured the	44

		News		Liberal Democrats Don't know Not answered	13 16 208
1164 CARD/ COLUMN NUMBER	V209g QUESTION NUMBER/ VARIABLE NAME	Please say whether you think this programme favoured any one political party in the general election and, QUESTION	2 3	Never watch Did not favour a political party Favoured the Conservative Party DES	1994 397 38 WEIGHTED MARGINALS
		if so, which party it favoured: Radio 4 Today Programme	5 8	Favoured the Labour Party Favoured the Liberal Democrats Don't know Not answered	76 3 7 160
1165	V210a	How often have you seen additional television programmes about the election campaign ? Party election broadcasts	2 3 4 8	Never Once Twice More than twice Don't know Not answered	455 407 431 1346 - 37
1166	V210b	How often have you seen additional television programmes about the election campaign ? Interviews with John Major, Neil Kinnock or Paddy Ashdown	2 3 4 8	Never Once Twice More than twice Don't know Not answered	472 517 403 1255 29
1167	V211	In <u>any</u> matters, not just political ones, please think of the <u>two</u> people you discuss matters with most often. Please answer the questions below about: the <u>first</u> perso (the one you discuss importa matters with <u>most often</u>), th <u>second</u> person (the one you discuss important matters wi <u>next most often</u>)	2 on ant ie	Never discuss important matters with anyone (skip to Q219) Discusses	834 1842
1168	V212	Apart from these two people, is there anyone else you talk to regularly about <u>politics</u> ? If there is more than one other person, please think about the one you talk to about politics most.	2 8 9	Yes No Don't know Not answered Skip, never discuss	839 997 - 6 834
1169	V213.P1	How often, on average, do you see or speak (by telephone) to the <u>first person</u> on your list ?	2 3 4	Every day or almost every day At least once a week At least once a month Less often Don't know	1473 252 45 54

CARD/ COLUMN NUMBER	QUESTION NUMBER/ VARIABLE NAME	QUESTION	9 Not answered -2 Skip, never discuss CODES	18 834 WEIGHTED MARGINALS
1170	V213.P2	How often, on average, do you see or speak (by telephone) to the <u>second person</u> ?	<pre>1 Every day or almost every day 2 At least once a week 3 At least once a month 4 Less often 7 No second person 8 Don't know 9 Not answered -2 Skip, never discuss</pre>	624 712 146 70 260 29 834
1171	V213.P3	How often, on average, do you see or speak (by telephone) to the <u>third person</u> ?	<pre>1 Every day or almost every day 2 At least once a week 3 At least once a month 4 Less often 7 No third person 8 Don't know 9 Not answered -2 Skip, never discuss</pre>	248 355 149 80 989 19 834
1172	V214.P1	How often do you talk about politics with the <u>first person</u> ?	1 Always when you meet 2 Sometimes 3 Seldom 4 Never 8 Don't know 9 Not answered -2 Skip, never discuss	142 1242 324 117
1173	V214.P2	How often do you talk about politics with the <u>second person</u> ?	1 Always when you meet 2 Sometimes 3 Seldom 4 Never 7 No second person 8 Don't know 9 Not answered -2 Skip, never discuss	87 898 482 97 260 18 834
1174	V214.P3	How often do you talk about politics with the <u>third person</u> ?	1 Always when you meet 2 Sometimes 3 Seldom 4 Never 7 No third person 8 Don't know 9 Not answered -2 Skip, never discuss	69 472 236 59 989 - 16 834
1207-8	V215a.P1	Which <u>best</u> describes the sort of work the <u>first person</u> does ? (If the person is not working now, what did he/she do in his/her	 Farmer or farm manager Farm worker Skilled manual work Semi-skilled or unskilled manual work Professional or 	3 290 329
CARD/ COLUMN NUMBER	QUESTION NUMBER/ VARIABLE NAME	<u>last</u> job ?) QUESTION	technical work CODES	407 WEIGHTED MARGINALS

9 Not answered

			<pre>6 Manager or administrator 7 Clerical 8 Sales 9 Other 00 Never had a job 98 Don't know 99 Not answered -2 Skip, never discuss</pre>	307 236 91 21 41 105 834
1209-10	V215a.P2	Which <u>best</u> describes the sort of work the <u>second person</u> does ? (If the person is not working now, what did he/she do in his/her <u>last</u> job ?)	<pre>1 Farmer or farm manager 2 Farm worker 3 Skilled manual work 4 Semi-skilled or unskilled manual work 5 Professional or technical work 6 Manager or administrator 7 Clerical 8 Sales 9 Other 00 Never had a job 97 No second person 98 Don't know 99 Not answered -2 Skip, never discuss</pre>	10 7 196 260 369 217 201 78 27 75 260 2 138 834
1211-12	V215a.P3	Which <u>best</u> describes the sort of work the <u>third person</u> does ? (If the person is not working now, what did he/she do in his/her <u>last</u> job ?)	<pre>1 Farmer or farm manager 2 Farm worker 3 Skilled manual work 4 Semi-skilled or unskilled manual work 5 Professional or technical work 6 Manager or administrator 7 Clerical 8 Sales 9 Other 00 Never had a job 97 No third person 98 Don't know 99 Not answered -2 Skip, never discuss</pre>	10 3 111 97 236 124 91 58 11 40 989 3 67 834
1213	V215b.P1	Is the <u>first person</u> self-employed or does he/she work for some- one ? (If not working now, what did he/she do in <u>last</u> job ?)	1 Self-employed 2 Employee 0 Never had a job 8 Don't know 9 Not answered -2 Skip, never discuss	257 1453 60 1 71 834
CARD/ COLUMN NUMBER	QUESTION NUMBER/ VARIABLE NAME	QUESTION	CODES	WEIGHTED MARGINALS
1214	V215b.P2	Is the <u>second person</u> self-employed or does he/she work for some- one ? (If not working now, what did he/she do in <u>last</u> job ?)	1 Self-employed 2 Employee 0 Never had a job 7 No second person 8 Don't know 9 Not answered -2 Skip, never discuss	205 1194 105 261 4 72 834

1215	V215b.P3	Is the <u>third person</u> self-employed or does he/she work for some- one ? (If not working now, what did he/she do in <u>last</u> job ?)	1 Self-employed 2 Employee 0 Never had a job 7 No third person 8 Don't know 9 Not answered -2 Skip, never discuss	120 635 54 989 2 41 834
1261	V216.Pla	How is the <u>first person</u> connected to you ? Spouse or partner	l Yes 10 No -2 Skip, never discuss	1176 666 834
1262	V216.P1b	How is the <u>first person</u> connected to you ? Other relative	2 Yes 10 No -2 Skip, never discuss	292 1549 834
1263	V216.Plc	How is the <u>first person</u> connected to you ? Someone at your work	3 Yes 10 No -2 Skip, never discuss	105 1736 834
1264	V216.P1d	How is the <u>first person</u> connected to you ? Member of the same church	4 Yes 10 No -2 Skip, never discuss	17 1825 834
1265	V216.Ple	How is the <u>first person</u> connected to you ? Member of the same club/ voluntary organisation	5 Yes 10 No -2 Skip, never discuss	16 1825 834
1266	V216.Plf	How is the <u>first person</u> connected to you ? Neighbour	6 Yes 10 No -2 Skip, never discuss	19 1822 834
1267	V216.Plg	How is the <u>first person</u> connected to you ? Friend	7 Yes 10 No -2 Skip, never discuss	217 1624 834
1268	V216.P2a	How is the <u>second</u> <u>person</u> connected to you ? Spouse or partner	1 Yes 10 No -3 No second person -2 Skip, never discuss	81 1500 260 834
CARD/ COLUMN NUMBER	QUESTION NUMBER/ VARIABLE NAME	QUESTION	CODES	WEIGHTED MARGINALS
1269	V216.P2b	How is the <u>second</u> <u>person</u> connected to you ? Other relative	2 Yes 10 No -3 No second person -2 Skip, never discuss	772 809 260 834
1270	V216.P2c	How is the <u>second</u> <u>person</u> connected to you ? Someone at your work	3 Yes 10 No -3 No second person -2 Skip, never discuss	248 1334 260 834
1271	V216.P2d	How is the <u>second</u> <u>person</u> connected to you ? Member of the same	4 Yes 10 No -3 No second person -2 Skip, never discuss	25 1557 260 834

1272	V216.P2e	How is the <u>second</u> <u>person</u> connected to you ? Member of the same club/ voluntary organisation	5 Yes 10 No -3 No second person -2 Skip, never discuss	30 1551 260 834
1273	V216.P2f	How is the <u>second</u> <u>person</u> connected to you ? Neighbour	6 Yes 10 No -3 No second person -2 Skip, never discuss	44 1537 260 834
1274	V216.P2g	How is the <u>second</u> <u>person</u> connected to you ? Friend	7 Yes 10 No -3 No second person -2 Skip, never discuss	381 1201 260 834
1275	V216.P3a	How is the <u>third person</u> connected to you ? Spouse or partner	l Yes 10 No -3 No third person -2 Skip, never discuss	31 821 260 834
1276	V216.P3b	How is the <u>third person</u> connected to you ? Other relative	2 Yes 10 No -3 No third person -2 Skip, never discuss	297 555 260 834
1277	V216.P3c	How is the <u>third person</u> connected to you ? Someone at your work	3 Yes 10 No -3 No third person -2 Skip, never discuss	201 651 260 834
1278	V216.P3d	How is the <u>third person</u> connected to you ? Member of the same church	4 Yes 10 No -3 No third person -2 Skip, never discuss	13 839 260 834
CARD/ COLUMN NUMBER	QUESTION NUMBER/ VARIABLE NAME	QUESTION	CODES	WEIGHTED MARGINALS
1279	V216.P3e	How is the <u>third person</u> connected to you ? Member of the same club/ voluntary organisation	5 Yes 10 No -3 No third person -2 Skip, never discuss	28 824 260 834
1280	V216.P3f	How is the <u>third person</u> connected to you ? Neighbour	6 Yes 10 No -3 No third person -2 Skip, never discuss	20 833 260 834
1175	V216.P3g	How is the <u>third person</u> connected to you ? Friend	7 Yes 10 No -3 No third person -2 Skip, never discuss	270 582 260 834
1237	V217.P1	Which political party does the <u>first person</u> generally support or feel closest to ?	0 None 1 Conservative Party 2 Labour Party 3 Liberal Democrats 4 Scottish National/ Plaid Cymru	52 838 519 231 29

			5 Some other party 8 Don't know 9 Not answered -2 Skip, never discuss	14 132 27 834
1238	V217.P2	Which political party does the <u>second person</u> generally support or feel closest to ?	<pre>0 None 1 Conservative Party 2 Labour Party 3 Liberal Democrats 4 Scottish National/ Plaid Cymru 5 Some other party 7 No second person 8 Don't know 9 Not answered</pre>	33 599 489 199 21 11 260 202 28
			-2 Skip, never discuss	834
1239	V217.P3	Which political party does the <u>third person</u> generally support or feel closest to ?	<pre>0 None 1 Conservative Party 2 Labour Party 3 Liberal Democrats 4 Scottish National/ Plaid Cymru 5 Some other party 7 No third person 8 Don't know 9 Not answered -2 Skip, never discuss</pre>	15 322 253 94 10 4 989 139 15 834

CARD/ COLUMN NUMBER	QUESTION NUMBER/ VARIABLE NAME	QUESTION	CODES	WEIGHTED MARGINALS
1240	V218.P1	When you discuss politics with the <u>first person</u> , how often do you disagree?	 1 Often disagree 2 Sometimes disagree 3 Rarely disagree 4 Never discuss politics 5 Never discuss politics 8 Don't know 9 Not answered -2 Skip, never discuss 	219 775 579 140 107 - 22 834
1241	V218.P2	When you discuss politics with the <u>second person</u> , how often do you disagree?	 Often disagree Sometimes disagree Rarely disagree Never disagree Never discuss politics No second person Don't know Not answered Skip, never discuss 	199 660 467 112 118 260 - 26 834
1242	V218.P3	When you discuss politics with the <u>third person</u> , how often do you disagree?	<pre>1 Often disagree 2 Sometimes disagree 3 Rarely disagree 4 Never disagree 5 Never discuss politics 7 No third person 8 Don't know 9 Not answered -2 Skip, never discuss</pre>	162 344 222 41 69 989 - 15 834

1243	V219a	Which item on this list seems <u>most</u> desirable to you ?	<pre>1 Maintaining order in the nation 1110 2 Giving people more say in important political decisions 31 3 Fighting rising prices 57 4 Protecting freedom of speech 289 7 More than one ticked 110 8 Can't choose 113 9 Not answered 97</pre>	7 4 9 6 8
1244	V219b	Which item on this list seems the <u>second</u> most desirable to you ?	<pre>1 Maintaining order in the nation 480 2 Giving people more say in important political decisions 399 3 Fighting rising prices 72' 4 Protecting freedom of speech 50' 8 Can't choose 183 9 Not answered 210</pre>	9 7 2
CARD/ COLUMN NUMBER	QUESTION NUMBER/ VARIABLE NAME	QUESTION	CODES WEIGHTEI MARGINAL	
1245	V220a	Agree/disagree: I think I am better informed than most people about politics and government	2 Agree 38 3 Neither agree 122 4 Disagree 77 5 Disagree strongly 16	8 5 4 1
1246	V220b	Agree/disagree: People like me have no say in what the government does	<pre>1 Agree strongly 26 2 Agree 91 3 Neither agree 57 4 Disagree 81 5 Disagree strongly 5 8 Don't know 2 9 Not answered 4</pre>	.7 9 5 2 1
1247	V220c	Agree/disagree: Councillors and MPs don't care much what people like me think	1 Agree strongly 194 2 Agree 803 3 Neither agree 609 4 Disagree 965 5 Disagree strongly 65 8 Don't know 79 9 Not answered 43	1 9 1 1 3
1248	V220d	Agree/disagree: Sometimes politics and government seem so complicated that a person like me cannot really understand what is going on	1 Agree strongly2542 Agree10433 Neither agree1043nor disagree4744 Disagree7635 Disagree strongly998 Don't know339 Not answered43	2 4 3 0 1

1250 V221a CARD/ QUESTION NUMBER/ VARIABLE NAME 1251 V221b	Do you in general lean toward a particular party ? If so, which ?	1 Conservative Party	
COLUMN NUMBER/ NUMBER VARIABLE NAME		<pre>2 Labour Party 3 Liberal Democrats 4 Scottish National Party 5 Plaid Cymru 6 Green Party 7 Another party 9 Demot Leon towards</pre>	1165 835 308 43 6 19 4
1251 V221b	QUESTION		GHTED INALS
1251 V221b		any party 8 Don't know 9 Not answered	248 1 45
	How strongly, or weakly do you lean toward this particular party ?	 Very strongly Fairly strongly Neither strongly nor weakly Fairly weakly Very weakly Don't know Not answered 	635 1167 575 84 50 1 164
1252 V222a	Agree/disagree: It is a good thing for hospitals to be made to compete against each other for patients	 Strongly agree Agree Neither agree nor disagree Disagree Strongly disagree Can't choose Not answered 	98 410 318 1000 767 59 24
1253 V222b	Agree/disagree: It is a good thing for schools to be made to compete against each other for pupils	 Strongly agree Agree Neither agree nor disagree Disagree Strongly disagree Can't choose Not answered 	130 589 323 892 648 68 26
1254 V223a	How long did it take you to complete this questionnaire ?	1 Less than 15 mins. 2 Between 15 and 20 mins. 3 Between 21 and 30 mins. 4 Between 31 and 45 mins. 5 Between 46 and 60 mins. 6 Over 1 hour 9 Not answered	1389 818 287 107 35 30 9

fill in the questionnaire ?

1256-57	V223b.D	Day of month	(2 digits)
1258	V223b.M	Month	(1 digit)

CARD/ COLUMN NUMBER	QUESTION NUMBER/ VARIABLE NAME	QUESTION	CODES (1	MARGINALS JNWEIGHTED)
NEW SAMP		RECORD FORM TIVE AND UNPRODUCTIVE CASES)		
1/1-4	Serialno	Respondent Serial Number	As keyed	
1/7	ARFC	Field Area	1-9 Single digit entry	
1/11-12	ARFE	Registrar General's Standard Region	<pre>1 North 2 North-West 3 Yorkshire & Humbersid 4 West Midlands 5 East Midlands 6 East Anglia 7 South West 8 South East 9 Greater London 10 Wales 11 Scotland</pre>	e 240 480 408 312 144 360 792 504 216 1416
1/13-15	ARFF	OPCS Constituency Number	3 digit code	
1/16-18	ARFG	Old OPCS Constituency Number	3 digit code	
1/19-21	ARFH	Press Association Constituency Number	3 digit code	
1/22-24	ARFI	Old Press Association Constituency Number	3 digit code	
1/32-33	ARFK	Calls record - number of calls at address	As keyed	
1/34-35	ARF1	Final outcome code	<pre>1 Insufficient address 2 Not traced 3 Not yet built 23 No contact with responsible adult 24 Information refused 32 Moved, new address known 33 Moved, new address no known 34 Dead 35 Emigrated 36 Derelict/demolished 37 Empty 38 R aged under 18 51 Productive: interview obtained 70 Partial, not producti 71 No contact 4+ calls 72 Personal refusal</pre>	228 45 30 27 22 3 3534
CARD/ COLUMN NUMBER	QUESTION NUMBER/ VARIABLE NAME	QUESTION	CODES (1 73 Proxy refusal	MARGINALS JNWEIGHTED) 104
			74 Broken appointment	46

74 Broken appointment 46

			75 Ill at home 76 Away in hospital 77 Senile/incapacitated 78 Inadequate English 79 Other reason 80 R only 17 81 Refusal to office 82 Lost in post	28 61 78 20 12 2 7 1
1/36	ARF8b	Non-respondent's gender	1 Man 2 Woman 8 Couldn't find out 9 Not answered	536 636 4 16
1/37	ARF8c	Non-respondent's age	1 18-34 2 35-64 3 65+ 8 Couldn't find out 9 Not answered	223 472 309 124 54
1/38	ARF9	How is self-completion questionnaire being returned	 Plan: return with questionnaire Plan: collect s-c later Plan: R to post back Actual: interviewer returned later Actual: R returned later Not expected 	2473 25 93 516 319 131
1/39-41	ARF10	Length of face-to-face interview	As keyed	
1/42	ARF12c	Respondent moved	1 Respondent moved once	96
1/43-47	WtFactor	Weighting variable	As keyed	
1/49	Turnout	Official turnout (Lord Chancellor's Office)	<pre>0 Under 18 on polling day 1 Voted personally 2 Didn't vote, no information 3 Not on register 4 Voted by proxy 5 Dead 6 Constituency register unavailable 7 Polling District/Ward Register unavailable 8 Elector not identified</pre>	1 3493 969 - 4 2 672 26
			9 Voted by post	65

NOTE A

Codes for A scale questions (A35-A39)

A	01
В	02
C	03
D	04
E	05
F	06
G	07
Н	08
I	09
J	10
K	11
Left of A	95
Right of K	96
Refused	97
Don't know	98
Not answered	99
No scale questions completed	-1

NOTE B

Codes for B scale questions (B40-B42)

A	01
В	02
C	03
D	04
E	05
F	06
G	07
Left of A	08
Right of G	09
Refused	97
Don't know	98
Not answered	99
Skip, no scale questions completed	-1

NOTE C

Notes on variables added to the datafile

1/43-47	WtFactor	Weighting factor (to downweight Scottish sample to a representative British sample). See <i>Technical Notes</i> .
1/49	Turnout	Official turnout - data added from study of turnout at Lord Chancellor's Office. Variable added to SPSS system file of productive cases from system file of ARF data for all cases. See <i>Technical Notes</i> .
3/80	Noscales	Why respondent did not complete any of the scale questions. Interviewer-coded from additional instructions.
1322	Conflict	Respondent view of conflict between social classes, derived from V55a and b.
1323-24	Polquiz	Summary - number of correct answers to 'political knowledge' quiz, derived from Q58b - k (excluding Q58a).
1343-44	FINDDIV	Father's industrial division. Derived from V902.m.
1345-46	RINDDIV	Respondent's industrial division. Derived from V905.o.
1347-48	SINDDIV	Spouse/partner's industrial division. Derived from V908.o.
1325	HEDQUAL	Respondent highest educational qualification obtained. Derived from V912b.01 - 04 and V913b.01 - 12.
1326	RAGECAT	Respondent age, banded. Derived from V915c.
1327-28	RSEXAGE	Respondent age banded within gender. Derived from V915b and V915c.
1329	Religsum	Respondent religious affiliation, compressed. Derived from V916.
1330	Famrulsum	Respondent religion in which brought up, compressed. Derived from V917.
1331	Tenure2	Respondent household tenure, compressed. Derived from V919b.
1332	EVRBYLA	Ever bought a home from a Local Authority. Derived from Q919d - f.
1333	HHIncQua	Respondent household income in (approximate) quartiles. Derived from V921.

NOTE D

SPSS Derived Variables

PTYAFF	Respondent's party affiliation. A(6a) and B(13a) versions combined
PTYCLS	Respondent closer to a political party. A(6b) and B(13b) versions combined
IDSTRNG	Respondent strength of party identification. $A(6c)$ and $B(13c)$ combined
COMPROM	Party compromise or lose votes. A(6d) and B(13d) combined
NATPRVST	Respondent's view a little/a lot more nationalisation/privatisation, Q45a and b combined
FMINGRP	Father Registrar General's constituent minor group (1990 Standard Occupational Classification (SOC))
FSMAJGRP	Father Registrar General's sub-major group (1990 SOC)
FMAJGRP	Father Registrar General's major group (1990 SOC)
RMINGRP	Respondent Registrar General's constituent minor group (1990 SOC)
SMINGRP	Spouse/partner Registrar General's constituent minor group (1990 SOC)
RSMAJGRP	Respondent Registrar General's sub-major group (1990 SOC)
SSMAJGRP	Spouse/partner Registrar General's sub-major group (1990 SOC)
RMAJGRP	Respondent Registrar General's major group (1990 SOC)
SMAJGRP	Spouse/partner Registrar General's major group (1990 SOC)